MICHIGAN DEPARTMENT OF CORRECTIONS 2009 STATISTICAL REPORT

Jennifer M. Granholm, Governor

Patricia L. Caruso, Director Michigan Department of Corrections

2009 STATISTICAL REPORT

INTRODUCTION

Since the 2000 edition of the MDOC Statistical Report, bound paper copies have no longer been produced and distributed. Instead, these annual statistical reports are published only on the official MDOC web site on the Internet. The MDOC home page web address is http://www.michigan.gov/corrections, and the Statistical Reports are located under the *Publications & Information* link.

The crime breakdowns in the core tables of the first three sections of the report regarding felony court dispositions, prison intake, and prison population are all based on the longer 10-character offense codes, as was first shown in the 1999 report. They are also sorted by offense code rather than by crime frequency or maximum term. Since the new sort order keeps sequential offense codes together, similar crimes that have identical maximum penalties are no longer consolidated. This new level of detail provides much richer information than in the past.

However, the additional detail also makes the crime tables much longer; the reader must be careful to watch for related offense codes when attempting to examine the data for a particular type of crime. For example, several separate offense codes now appear for the crime of first degree criminal sexual conduct (750.520B--) in each crime table because each code represents a specific characteristic of the offense.

Summary narrative reflecting on the Department's observations about what the data show has again been kept to a minimum, as the Department now produces a separate Annual Report for that purpose.

Section Overview

This report is divided into ten major sections (A-J).

- Section A, Court Dispositions, contains data on statewide felony court dispositions broken down by offense, sentencing jurisdiction, and type of disposition.
- Section B, Prison Commitments, provides prison intake data by the number and characteristics of new prisoners received by the Department.
- Section C, Prisoner Population, presents descriptions of Michigan's correctional facilities and statistics regarding the characteristics of the prisoner population.
- Section D, Parole Board, summarizes data on offender movement to parole and Parole Board activity and decisions, and examines the parole outcomes.
- Section E, Probation and Parole Supervision contains data and information regarding the community supervision programs and functions of the Department's Field Operations Administration (FOA).
- Section F, Department Operations, contains data and information about a variety of Department programs and administrative functions/

operations. Section F contains the following subsections:

- Prisoner Program, Misconduct and Litigation Statistics
- Michigan State Industries
- Bureau of Health Care Services
- Department Expenditures and Personnel Summaries
- Section *G, Michigan Prisoner ReEntry Initiative (MPRI)*, was a new section in 2005 and reflects the development of the statewide initiative by several stakeholders, one of whom is MDOC. The first year that prisoners were paroled to the community under this initiative was in 2005.
- Section H, Community ReEntry Programs, brings the remainder of the Community Residential Program under the umbrella of the Michigan Prisoner ReEntry Initiative, along with the Residential ReEntry Program, and the Intensive Detention ReEntry Program.
- Section I, Special Alternative Incarceration Program (SAI) is administered by the Correctional Facilities Administration with Cooper Street Correctional Facility serving administratively as the parent institution. SAI has been redesigned to operate under MPRI principles.
- Section J, Office of Community Corrections provides data regarding the utilization of community sanctions and services for non-violent offenders in order to reduce admissions to prison.

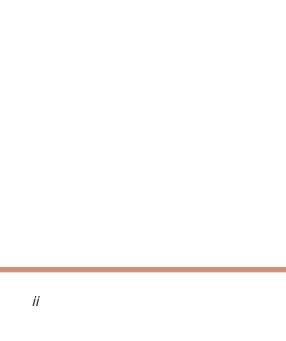


Table of Contents

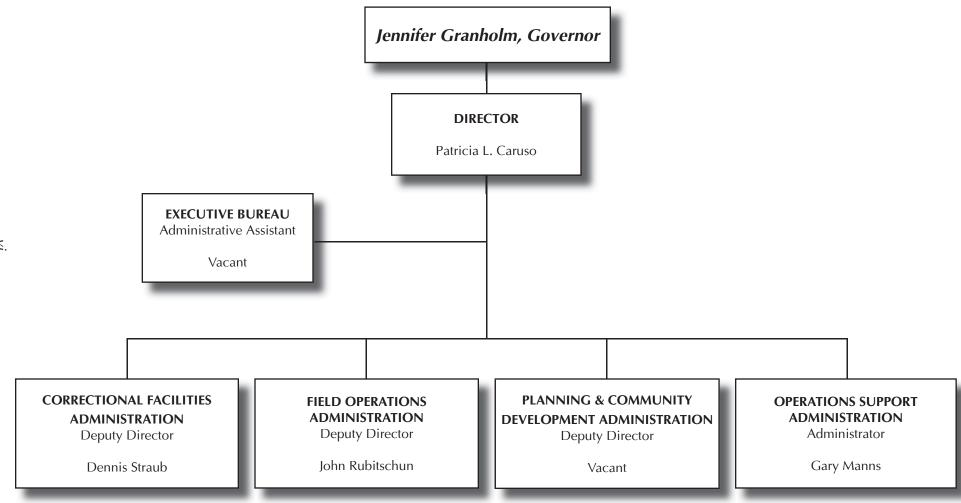
	RODUCTION			
	LE OF CONTENTS			
DEPA	ARTMENT ORGANIZATIONAL CHART	vi		
A.	COURT DISPOSITIONS			
	Statewide Prison Commitment Rates, 1995 - 2009	Α	-	2
	2009 Criminal Court Dispositions (Offenders) by FOA Region and Circuit Number			
	— All Offenses	Α	-	3
	— Non-Assaultive Offenses	Α	-	4
	— Drug Offenses	Α	-	5
	— Assaultive Offenses	Α	_	6
	2009 Criminal Court Dispositions by Offense and Type of Disposition			
	— All Offenses	Α	-	7
	— Non-Assaultive Offenses	Α	-	29
	— Drug Offenses	Α	-	41
	— Assaultive Offenses	Α	-	44
B.	PRISON COMMITMENTS	В	_	1
	Annual Prison Intake, 1995 - 2009	В	_	2
	Reported Index Crimes and Prison Intake, 2002 - 2009	В	-	3
	2009 Commitments by Age, Race and Gender			
	2009 Commitments by Race and Gender			
	Commitments by Race for Men, 1990 - 2009			
	Commitments by Race for Women, 1990 - 2009			
	Commitments by Age for Men, 1990 - 2009			
	Commitments by Age for Women, 1990 - 2009			
	Commitments by Type, 1990 - 2009			
	Commitments by Major Crime Types, 1990 - 2009			
	2009 Commitments by Minimum Term Distribution	_		_
	— All Offenses	В	_	9
	— Non-Assaultive Offenses			
	— Drug Offenses			
	Assaultive Offenses			
	2009 Commitments by Minimum Term Distribution for Women — All Offenses			
C.	PRISONER POPULATION			
	— Map of Correctional Facilities by Region as of December 31, 2009			
	— 2009 Facility Descriptions			
	Net Operating Capacity by Security Level as of December 31, 2009			
	Year-End Prison Population (Institutions and Camps), 1995 - 2009			
	Total Prisoner Population, Prison Commitments and Michigan Census: 1950 - 2009	С	-	16
	Trends in Prisoner Population, Prison Commitments and Michigan Census: 1950 - 2009	С	-	17

C. PRISONER POPULATION CONT'D.

	2009 Total Prisoner Population by Minimum Term Distribution			
	— All Offenses	C	-	18
	Non-Assaultive Offenses	C	-	41
	— Drug Offenses	. C	-	52
	— Assaultive Offenses	. C	-	55
	2009 Prisoner Population by Minimum Term Distribution for Women			
	— All Offenses	C	-	66
	Age Breakdown of Prisoner Population by Location			
	— Total Prisoner Population	C	-	76
	— White Prisoner Population	C	-	78
	— Non-White Prisoner Population			
	2009 Prisoner Movement Summary: Institutions and Camps Only	C	-	82
	Escapes From Secure DOC Custody, Calendar Years 2002 - 2009	C	-	83
D.	PAROLE AND COMMUTATION BOARD	D	_	1
	Annual Movements to Parole, Calendar Years 1995 - 2009	D	_	2
	Parole and Commutation Board Activity, Calendar Years 1989 - 2009			
	2009 Parole and Commutation Board Action			
	Three-Year Follow-Up Outcomes of Offenders Who Paroled in 1998 to 2006 by Year			
	(Flat Three-Year Follow-Up Regardless of Parole Status)	D	-	5
Ξ.	PROBATION AND PAROLE SUPERVISION	E	_	1
	 Map of Field Operations Administration Regions and Areas as of December 31, 2009 			
	Violations of Parole Supervision 2000 - 2009			
	2009 Personnel and Funds Distribution			
	2009 Work Distribution	E	-	5
	Number of Pre-Sentence Investigations 2000 - 2009	E	_	6
	Average Number of <i>Parolees</i> Supervised 2000 - 2009			
	Average Number of <i>Probationers</i> Supervised 2000 - 2009	Е	-	8
₹.	DEPARTMENT OPERATIONS	F	_	1
	PRISONER PROGRAM, MISCONDUCT AND LITIGATION STATISTICS			
	2009 Prisoner Faith Preferences	F	_	4
	Institutional Academic and Vocational Program Statistics, FY 2008 - FY 2009			
	2009 Major Misconduct Statistics: Calendar Year Totals			
	Litigation Statistics, 2006 - 2009			
	MICHIGAN STATE INDUSTRIES			
	Industries Seven-Year History of Total Sales and Net Margin, FY 2003 - FY 2009			
	Comparison of Total Sales and Net Margin From Factory Operations FY 2008 - FY 2009			
	2009 Hourly Pay Schedule			12

F. DEPARTMENT OPERATIONS CONT'D.

	BUREAU OF HEALTH CARE SERVICES	F - 13
	Health Care Expenditures Profile, FY 2000 - FY 2009	F - 14
	Trend of Per Prisoner Health Care Expenditures Under Direct Control of MDOC	
	FY 2000 - F 2009	F - 15
	DEPARTMENT EXPENDITURES AND PERSONNEL SUMMARIES	F - 17
	Gross Expenditures and Encumbrances Excluding Capital Outlay - FY 2009	F - 18
	FY 2009 Corrections Operating Expenditures	
	Number of Employees as of December 26, 2009	F - 20
	Corrections Officers as of December 26, 2009	F - 21
G.	MICHIGAN PRISONER REENTRY INITIATIVE	G - 1
	Map of MPRI Round One Pilot Sites	G - 4
	— Map of MPRI Round Two Pilot Sites	G - 5
	— Map of MPRI Statewide Implementation	G - 6
	— Map of MPRI Sites and In-Reach Prisons	G - 7
	Transition Accountability Plan MPRI Process Flowchart	G - 8
	Monthly Status/Recidivism Levels of Released MPRI-Related Participants	G - 9
	Crime Groups for MPRI-Related Participants Released	G - 10
Н.	COMMUNITY ReENTRY PROGRAM	H - 1
	New Community ReEntry Program Participants Monthly by Program Site	H - 2
	Community ReEntry Program Terminations Monthly by Program Site	H - 3
	End-of-Month Community ReEntry Program Populations by Program Site	H - 4
	New Electronic Monitoring Participants Monthly by Offender Type	H - 5
	Monthly Electronic Monitoring Terminations by Offender Type	H - 6
	End of Month Electronic Monitoring Populations by Offender Type	H - 7
	Monthly GPS Electronic Tether Program Activity (Calendar Year 2009)	
Ι.	SPECIAL ALTERNATIVE INCARCERATION PROGRAM (SAI)	I - 1
	2009 SAI <i>Prisoner</i> Intake by Offense	I - 2
	2009 SAI Probationer Intake by Offense	I - 4
	2007 -2009 Comparison of SAI Probationer Intake	
	(By Field Operations Administration Regions)	I - 5
	SAI Phase I <i>Prisoner</i> Program Performance 2007 - 2009	I - 6
	SAI Phase I Probationer Program Performance 2007 - 2009	I - 6
	Table—SAI Phase I <i>Prisoner</i> Post-Program Performance 1993 - 2009	I - 7
	Chart—SAI Phase I <i>Prisoner</i> Post-Program Performance 1993 - 2009	I - 7
J.	OFFICE OF COMMUNITY CORRECTIONS (OCC)	J - 1
	Offenders Enrolled in P.A. 511 Community Corrections Programs in FY 2009	J - 2
	Grants Awarded in FY 2009	J - 3
	2000 Probation Posidontial Sorvices	Ι 1



≤.

Court Dispositions



This section contains data on statewide felony court dispositions broken down by offense, sentencing jurisdiction and type of disposition. Offenders may have committed multiple offenses that the felony courts handle as a single court disposition or sentencing event. Both offender-based data and offense-based data have distinct uses that are not interchangeable, therefore, offender-based data is presented in the tables on pages A-2 through A-6 and offensebased data is presented in the tables begining on pages A-7, A-29, A-41 and A-44.

The tables on pages A-2 through A-6 aggregate multiple offenses and/or disposition (sentencing) dates into offenders. In other words, offenders with multiple offenses and/or multiple dispositions, from the same sentencing county, were reported as follows:

- Offenses/Dispositions for the same offender that occurred three or more months apart were reported as separate disposition events. (It is possible that these separate events were combination events, as discussed in the next bullet.)
- Offenses/Dispositions for the same offender that occurred less than three months apart were aggregated together into one disposition event using the following sequence in order to report the most severe details for the disposition event:
- The most severe disposition was

- reported (e.g., a disposition to prison was reported over a disposition to jail).
- If the dispositions were of equal severity, then the disposition with the longest minimum term was reported.
- If the dispositions and minimum terms were of equal severity, then the disposition with the longest maximum term was reported. (Minimum term is used as the first severity tiebreaker, since it represents the minimum penalty imposed by the judge based on the mitigating/ aggravating facts of the offender's current criminal activity, whereas the maximum term represents the Legislature's statutory limitations on judicial discretion for the current criminal activity.)

The table on beginning on page A-2, shows the state-wide prison commitment rates of offenders for the current year and the previous fourteen years.

The table on page A-3 shows the court dispositions of offenders broken down by disposition type and by sentencing county circuit within each of the two Field Operations Administration (FOA) regions. The tables on pages A-4 through A-6 show the information in the table on page A-3 broken down by major crime categories (i.e., non-assaultive, drug and assaultive offenses). The series of tables on pages A-3 through A-6 are based on offenders, so multiple offenses/dispositions for the same offender

are aggregated and reported per the above sequence.

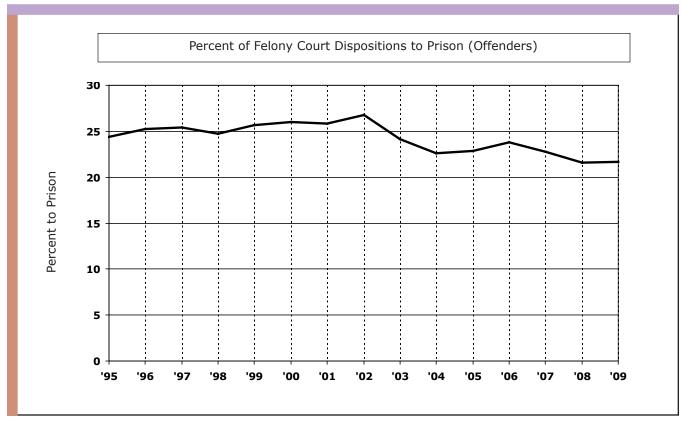
The table beginning on page A-7 "2009 Criminal Court Dispositions by Offense and Type of Disposition — All Offenses," shows the court dispositions of offenses broken down by disposition type and offense. This series continues by breaking down the information into three subcategories: ". . . — Non-Assaultive Offenses" beginning on page A-29; "... — Drug Offenses" beginning on page A-41; and ". . . Assaultive Offenses" beginning on page A-44. This series of tables is based on all offenses, so multiple offenses/dispositions for the same offender are reported individually by offense.

The crimes in the above series of tables starting on page A-7 are sorted by Michigan Compiled Law (MCL) numbers and Prosecuting Attorney's Coordinating Council (PACC) codes (the sort order used since 1999). Since this sort order keeps related codes together, similar crimes that have identical maximum penalties are not consolidated. This level of detail provides much richer information, but the reader must be careful to watch for related codes when attempting to examine the frequency and disposition pattern for a particular type of crime. For example, several separate offense codes appear for the crime of first degree criminal sexual conduct (750.520B--) because each code represents a specific characteristic of the offense.

Statewide Prison Commitment Rates

Calendar Years 1995 - 2009

Year	Total Felony Dispositions (Offenders)	Percent of Total Felony Disposition to Prison
1995	38,805	24.4
1996	38,749	25.2
1997	39,340	25.4
1998	40,016	24.7
1999	38,178	25.7
2000	38,359	26.0
2001	41,835	25.8
2002	45,147	26.8
2003	47,229	24.1
2004	48,263	22.6
2005	49,467	22.9
2006	52,031	23.8
2007	52,719	22.8
2008	50,693	21.6
2009	47,243	21.7



Source: Basic Information Reports (BIR).

2009 Criminal Court Dispositions (Offenders) by FOA Region and Circuit Number — All Offenses

							Perd	ents	
			Proba-	Jail/	Jail/		Proba-	Jail/	 Jail/
	Total	Prison	tion*	Probation	Fine**	Prison	tion*	Probation	Fine**
STATE TOTALS	47,243	10,273	13,293	15,243	8,434	21.7	28.1	32.3	17.9
FOA METROPOLITAN REGION TOTALS	21,911	4,504	9,196	5,130	3,081	20.6	42.0	23.4	14.1
03 Wayne	12,101	2,596	6,600	1,912	993	21.5	54.5	15.8	8.2
06 Oakland	4,613	1,045	965	1,556	1,047	22.7	20.9	33.7	22.7
16 Macomb	4,231	590	1,296	1,495	850	14.0	30.6	35.3	20.1
22 Washtenaw FOA OUTSTATE REGION TOTALS	966 25,332	273 5,769	335 4,097	167 10,113	191 5,353	28.2 22.8	34.7 16.2	17.3 39.9	19.8 21.1
01 Hillsdale	109	51	5	46	7	46.8	4.6	42.2	6.4
02 Berrien	1,351	362	123	456	410	26.8	9.1	33.8	30.3
04 Jackson	863	248	60	384	171	28.7	7.0	44.5	19.8
05 Barry	171	18	7	133	13	10.5	4.1	77.8	7.6
07 Genesee	1,718	415	503	530	270	24.2	29.3	30.8	15.7
08 Ionia, Montcalm	502	175	5	261	61	34.9	1.0	52.0	12.1
09 Kalamazoo	1,797	289	534	396	578	16.1	29.7	22.0	32.2
10 Saginaw 11 Alger, Luce, Schoolcraft	1,269 72	354 16	444	295 36	176 20	27.9 22.2	35.0	23.2 50.0	13.9 27.8
12 Baraga, Houghton, Keweenaw	68	18	6	25	19	26.5	8.8	36.8	27.9
13 Antrim, Grand Traverse, Leelanau	282	115	5	135	27	40.8	1.8	47.8	9.6
14 Muskegon	1,197	423	68	517	189	35.3	5.7	43.2	15.8
15 Branch	153	49	3	61	40	32.0	2.0	39.9	26.1
17 Kent	3,220	820	659	1,007	734	25.4	20.5	31.3	22.8
18 Bay	590	110	146	250	84	18.7	24.7	42.4	14.2
19 Benzie, Manistee	103	25	17	61	222	24.3	16.5	59.2	27.7
20 Ottawa 21 Isabella	835 496	75 51	240 11	298 352	222 82	9.0 10.3	28.7 2.2	35.7 71.0	26.6 16.5
23 Tosco, Oscoda	94	19	3	51	21	20.2	3.2	54.3	22.3
24 Sanilac	96	19	3	53	21	19.8	3.1	55.2	21.9
25 Marquette	178	25	44	86	23	14.1	24.7	48.3	12.9
26 Alpena, Alcona, Montmorency, Presque Isle	301	83	59	103	56	27.6	19.6	34.2	18.6
27 Newago, Oceana	306	48	13	192	53	15.7	4.3	62.7	17.3
28 Missaukee, Wexford	165	45	4	112	4	27.3	2.4	67.9	2.4
29 Clinton, Gratiot	260	90	2	140	28	34.6	0.8	53.8	10.8
30 Ingham 31 St. Clair	1,122 819	148 132	31 105	637 341	306 241	13.2 16.1	2.7 12.8	56.8 41.7	27.3 29.4
32 Gogebic, Ontonagon	47	21	4	16	6	44.7	8.5	34.0	12.8
33 Charlevoix	80	18	<u>'</u>	36	26	22.5	0.0	45.0	32.5
34 Roscommon, Arenac, Ogemaw	308	70	53	131	54	22.7	17.2	42.6	17.5
35 Shiawassee	207	43	21	138	5	20.8	10.1	66.7	2.4
36 VanBuren	390	52	40	167	131	13.3	10.3	42.8	33.6
37 Calhoun	750	127	264	116	243	16.9	35.2	15.5	32.4
38 Monroe	591 236	157 89	24 32	330 104	80 11	26.6 37.7	4.1 13.5	55.8 44.1	13.5 4.7
39 Lenawee 40 Lapeer	315	47	32	153	112	14.9	1.0	48.6	35.5
41 Dickinson, Iron, Menominee	220	30	22	128	40	13.6	10.0	58.2	18.2
42 Midland	292	72	81	85	54	24.7	27.7	29.1	18.5
43 Cass	277	65	23	92	97	23.5	8.3	33.2	35.0
44 Livingston	589	133	126	233	97	22.6	21.4	39.5	16.5
45 St. Joseph	338	69	3	124	142	20.4	0.9	36.7	42.0
46 Otsego, Kalkaska, Crawford	294	61	29	113	91	20.7	9.9	38.4	31.0
47 Delta 48 Allegan	99 394	13	1 47	48	37 66	13.1 28.7	1.0	48.5	37.4 16.8
48 Allegan 49 Mecosta, Osceola	394	113 43	47 10	168 217	66 34	14.1	11.9 3.3	42.6 71.4	11.2
50 Mackinac, Chippewa	199	50	12	87	50	25.1	6.1	43.7	25.1
51 Lake, Mason	161	38	1	108	14	23.6	0.6	67.1	8.7
52 Huron	64	15	1	33	15	23.4	1.6	51.6	23.4
53 Cheboygan	104	34	12	37	21	32.7	11.5	35.6	20.2
54 Tuscola	310	86	56	137	31	27.7	18.1	44.2	10.0
55 Clare, Gladwin	238	34	65 15	136	3	14.3	27.3	57.1	1.3
56 Eaton 57 Emmet	291 97	33 33	15 52	209 9	34	11.3 34.0	5.2 53.6	71.8 9.3	11.7 3.1
J/ LIIIIIGI	91	33	52	ا ع	ა	34.0	J3.0	7.3	ა. I

2009 Criminal Court Dispositions (Offenders) by FOA Region and Circuit Number — Non-Assaultive Offenses

							Perd	ents	
			Proba-	Jail/	Jail/		Proba-	Jail/	 Jail/
	Total	Prison	tion*	Probation	Fine**	Prison	tion*	Probation	Fine**
STATE TOTALS	24,094	4,604	6,929	8,315	4,246	19.1	28.8	34.5	17.6
METRO REGION TOTALS	10,840	2,023	4,721	2,594	1,502	18.7	43.5	23.9	13.9
03 Wayne	6,255	1,149	3,563	1,056	487	18.3	57.0	16.9	7.8
06 Oakland 16 Macomb	2,571 1,540	480 264	600 399	897 549	594 328	18.7 17.1	23.3 25.9	34.9 35.7	23.1 21.3
22 Washtenaw	474	130	159	92	93	27.4	33.6	19.4	19.6
OUTSTATE REGION TOTALS	13,254	2,581	2,208	5,721	2,744	19.5	16.6	43.2	20.7
01 Hillsdale	52	26	3	20	3	50.0	5.8	38.4	5.8
02 Berrien	627	144	83	202	198	23.0	13.2	32.2	31.6
04 Jackson	479 103	117	31 7	251 78	80 8	24.4 9.7	6.5 6.8	52.4 75.7	16.7
05 Barry 07 Genesee	938	10 199	264	319	156	21.2	28.2	34.0	7.8 16.6
08 Ionia, Montcalm	283	88	5	152	38	31.1	1.8	53.7	13.4
09 Kalamazoo	815	95	246	206	268	11.6	30.2	25.3	32.9
10 Saginaw	599	137	222	156	84	22.9	37.1	26.0	14.0
11 Alger, Luce, Schoolcraft	34	7	_	17	10	20.6	40.0	50.0	29.4
12 Baraga, Houghton, Keweenaw 13 Antrim, Grand Traverse, Leelanau	41 172	10 58	5 5	17 91	9 18	24.4 33.7	12.2 2.9	41.5 52.9	21.9 10.5
14 Muskegon	620	195	46	291	88	31.5	7.4	46.9	14.2
15 Branch	55	14		24	17	25.5	7	43.6	30.9
17 Kent	1,779	345	408	623	403	19.4	22.9	35.0	22.7
18 Bay	344	59	83	157	45	17.2	24.1	45.6	13.1
19 Benzie, Manistee	57	13	11	33	405	22.8	19.3	57.9	07.5
20 Ottawa 21 Isabella	509 199	33 23	129 4	212 131	135 41	6.5 11.6	25.3 2.0	41.7 65.8	26.5 20.6
23 Iosco, Oscoda	49	8	3	27	11	16.3	6.1	55.1	22.5
24 Sanilac	47	12	, and the second	26	9	25.5		55.3	19.2
25 Marquette	93	18	18	44	13	19.4	19.4	47.2	14.0
26 Alpena, Alcona, Montmorency, Presque Isle	131	40	21	46	24	30.6	16.0	35.1	18.3
27 Newago, Oceana	161	21	10	104	26	13.0	6.2	64.6	16.2
28 Missaukee, Wexford 29 Clinton, Gratiot	90 151	30 50	1	58 86	2 14	33.3 33.1	0.7	64.5 56.9	2.2 9.3
30 Ingham	578	48	21	353	156	8.3	3.6	61.1	27.0
31 St. Clair	455	60	52	215	128	13.2	11.4	47.3	28.1
32 Gogebic, Ontonagon	12	4	1	4	3	33.3	8.4	33.3	25.0
33 Charlevoix	36	11		14	11	30.6		38.8	30.6
34 Roscommon, Arenac, Ogemaw 35 Shiawassee	156 105	30 26	21 12	82	23 1	19.2 24.8	13.5 11.4	52.6 62.9	14.7 0.9
36 VanBuren	191	16	19	66 90	66	8.4	9.9	47.1	34.6
37 Calhoun	352	44	139	59	110	12.4	39.5	16.8	31.3
38 Monroe	289	73	15	167	34	25.2	5.2	57.8	11.8
39 Lenawee	105	30	18	51	6	28.6	17.1	48.6	5.7
40 Lapeer	206	26	3	103	74	12.6	1.5	50.0	35.9
41 Dickinson, Iron, Menominee 42 Midland	135 171	17 41	14 44	81 47	23 39	12.6 24.0	10.4 25.7	60.0 27.5	17.0 22.8
43 Cass	138	23	13	55	47	16.7	9.4	39.9	34.0
44 Livingston	317	77	61	130	49	24.3	19.2	41.0	15.5
45 St. Joseph	124	12	3	51	58	9.7	2.4	41.1	46.8
46 Otsego, Kalkaska, Crawford	176	37	18	65	56	21.0	10.2	37.0	31.8
47 Delta	51 185	7	1	28 88	15	13.7	2.0	54.9	29.4
48 Allegan 49 Mecosta, Osceola	176	41 17	25 5	132	31 22	22.2 9.7	13.5 2.8	47.6 75.0	16.7 12.5
50 Mackinac, Chippewa	118	32	5	57	24	27.1	4.2	48.3	20.4
51 Lake, Mason	99	26	1	67	5	26.3	1.0	67.7	5.0
52 Huron	32	7		18	7	21.9		56.2	21.9
53 Cheboygan	51	14	4	22	11	27.5	7.8	43.1	21.6
54 Tuscola 55 Clare, Gladwin	183 139	51 21	31 38	85 79	16 1	27.9 15.1	16.9 27.4	46.5 56.8	8.7 0.7
56 Eaton	197	20	14	137	26	10.2	7.1	69.5	13.2
57 Emmet	49	18	25	4	2	36.7	51.0	8.2	4.1

2009 Criminal Court Dispositions (Offenders) by FOA Region and Circuit Number — Drug Offenses

	ug o						Pero	ents	
			Proba-	Jail/	Jail/	Proba- Jail/ Jail/			Jail/
	Total	Prison	tion*	Probation	Fine**	Prison	tion*	Probation	Fine**
STATE TOTALS	12,734	1,472	4,497	4,076	2,689	11.6	35.3	32.0	21.1
FOA METROPOLITAN REGION TOTALS	6,394	536	3,190	1,559	1,109	8.4	49.9	24.4	17.3
03 Wayne	3,239	280	2,092	500	367	8.7	64.6	15.4	11.3
06 Oakland	1,004	143	237	333	291	14.2	23.6	33.2	29.0
16 Macomb 22 Washtenaw	1,934	83	763 98	689 37	399	4.3	39.5	35.6	20.6
22 Washtenaw FOA OUTSTATE REGION TOTALS	217 6,340	30 936	1,307	2,517	52 1,580	13.8 14.8	45.2 20.6	17.0 39.7	24.0 24.9
01 Hillsdale	35	18	1,307	15	2	51.4	20.0	42.9	5.7
02 Berrien	453	106	17	187	143	23.4	3.7	41.3	31.6
04 Jackson	205	50	23	82	50	24.4	11.2	40.0	24.4
05 Barry	40	2		35	3	5.0		87.5	7.5
07 Genesee	395	39	183	103	70	9.9	46.3	26.1	17.7
08 Ionia, Montcalm	66	19		40	7	28.8		60.6	10.6
09 Kalamazoo	653	95	222	114	222	14.5	34.0	17.5	34.0
10 Saginaw 11 Alger, Luce, Schoolcraft	286 13	35	141	62 7	48	12.2	49.3	21.7 53.8	16.8 46.2
11 Alger, Luce, Schoolcraft 12 Baraga, Houghton, Keweenaw	13	3	1	4	6	21.4	7.1	28.6	46.2 42.9
13 Antrim, Grand Traverse, Leelanau	48	18	'	26	4	37.5	'.'	54.2	8.3
14 Muskegon	239	55	18	103	63	23.0	7.5	43.1	26.4
15 Branch	61	16	3	27	15	26.2	4.9	44.3	24.6
17 Kent	667	114	161	179	213	17.1	24.2	26.8	31.9
18 Bay	125	9	45	46	25	7.2	36.0	36.8	20.0
19 Benzie, Manistee	24	3	6	15		12.5	25.0	62.5	
20 Ottawa	145	4	70	31	40	2.7	48.3	21.4	27.6
21 Isabella 23 Iosco, Oscoda	205 27	9 4	5	164 16	27 7	4.4 14.8	2.4	80.0 59.3	13.2 25.9
24 Sanilac	30	4	2	20	8	14.0	6.7	66.7	26.6
25 Marquette	56	1	24	27	4	1.8	42.9	48.2	7.1
26 Alpena, Alcona, Montmorency, Presque Isle	113	15	33	40	25	13.3	29.2	35.4	22.1
27 Newago, Oceana	83	9		60	14	10.8		72.3	16.9
28 Missaukee, Wexford	35	2	3	30		5.7	8.6	85.7	
29 Clinton, Gratiot	47	6	1	33	7	12.8	2.1	70.2	14.9
30 Ingham	276	12	6	176	82	4.3	2.2	63.8	29.7
31 St. Clair	206 19	25 3	40 3	76 10	65 3	12.1 15.8	19.4 15.8	36.9 52.6	31.6 15.8
32 Gogebic, Ontonagon 33 Charlevoix	27	2	3	15	10	7.4	15.6	55.6	37.0
34 Roscommon, Arenac, Ogemaw	77	8	21	29	19	10.4	27.3	37.6	24.7
35 Shiawassee	62	4	6	50	2	6.5	9.7	80.6	3.2
36 VanBuren	119	18	14	45	42	15.1	11.8	37.8	35.3
37 Calhoun	191	15	70	23	83	7.9	36.6	12.0	43.5
38 Monroe	190	39	6	118	27	20.5	3.2	62.1	14.2
39 Lenawee	45	14	10	18	3	31.1	22.2	40.0	6.7
40 Lapeer 41 Dickinson, Iron, Menominee	51 47	1 4	4	24 28	26 11	2.0 8.5	8.5	47.0 59.6	51.0 23.4
41 Dickinson, from Menominee 42 Midland	53	5	22	18	8	9.4	41.5	34.0	23.4 15.1
43 Cass	95	28	9	30	28	29.5	9.5	31.5	29.5
44 Livingston	144	11	52	56	25	7.6	36.1	38.9	17.4
45 St. Joseph	130	35		49	46	26.9		37.7	35.4
46 Otsego, Kalkaska, Crawford	71	10	9	31	21	14.1	12.7	43.6	29.6
47 Delta	33	2		15	16	6.1	.	45.4	48.5
48 Allegan	104	25	15	49	15	24.1	14.4	47.1	14.4
49 Mecosta, Osceola 50 Mackinac, Chippewa	65 36	8	5 7	49 14	3 12	12.3 8.3	7.7 19.5	75.4 38.9	4.6 33.3
51 Lake, Mason	26	4	'	20	2	0.3 15.4	17.5	76.9	33.3 7.7
52 Huron	22	1	1	14	6	4.5	4.5	63.7	27.3
53 Cheboygan	33	12	4	11	6	36.4	12.1	33.3	18.2
54 Tuscola	42	11	13	15	3	26.2	31.0	35.7	7.1
55 Clare, Gladwin	50		19	29	2		38.0	58.0	4.0
56 Eaton	42	1	1	36	4	2.4	2.4	85.7	9.5
57 Emmet	19	3	12	3	1	15.8	63.1	15.8	5.3

2009 Criminal Court Dispositions (Offenders) by FOA Region and Circuit Number — Assaultive Offenses

							Pero	ents	
			Proba-	Jail/	Jail/		Proba-	Jail/	 Jail/
	Total	Prison	tion*	Probation	Fine**	Prison	tion*	Probation	Fine**
STATE TOTALS	10,409	4,197	1,864	2,849	1,499	40.3	17.9	27.4	14.4
FOA METROPOLITAN REGION TOTALS	4,674	1,945	1,282	977	470	41.6	27.4	20.9	10.1
03 Wayne	2,604	1,167	942	356	139	44.8	36.2	13.7	5.3
06 Oakland	1,038	422	128	326	162	40.7	12.3	31.4	15.6
16 Macomb	757	243	134	257	123	32.1	17.7	34.0	16.2
22 Washtenaw	275	113	78	38	46	41.1	28.4	13.8	16.7
FOA OUTSTATE REGION TOTALS 01 Hillsdale	5,735	2,252	582	1,872	1,029	39.3 31.8	10.2 9.1	32.6 50.0	17.9 9.1
02 Berrien	271	112	23	67	69	41.3	8.5	24.7	25.5
04 Jackson	179	81	6	51	41	45.2	3.4	28.5	22.9
05 Barry	28	6		20	2	21.4		71.4	7.2
07 Genesee	385	177	56	108	44	46.0	14.5	28.1	11.4
08 Ionia, Montcalm	153	68		69	16	44.4		45.1	10.5
09 Kalamazoo	329	99	66	76	88	30.1	20.1	23.1	26.7
10 Saginaw	384	182	81	77	44	47.4	21.1	20.0	11.5
11 Alger, Luce, Schoolcraft 12 Baraga, Houghton, Keweenaw	25 13	9 5		12 4	4 4	36.0 38.4		48.0 30.8	16.0 30.8
13 Antrim, Grand Traverse, Leelanau	62	39		18	5	62.9		29.0	8.1
14 Muskegon	337	173	4	122	38	51.3	1.2	36.2	11.3
15 Branch	37	19		10	8	51.4		27.0	21.6
17 Kent	774	361	90	205	118	46.6	11.6	26.5	15.3
18 Bay	121	42	18	47	14	34.7	14.9	38.8	11.6
19 Benzie, Manistee	22	9		13		40.9		59.1	
20 Ottawa	181	38	41	55	47	21.0	22.6	30.4	26.0
21 Isabella	92	19	2	57	14	20.6	2.2	62.0	15.2
23 Iosco, Oscoda 24 Sanilac	18 19	7 7	1	8 7	3 4	38.9 36.8	5.3	44.4 36.8	16.7 21.1
25 Marquette	29	6	2	15	6	20.7	6.9	51.7	20.7
26 Alpena, Alcona, Montmorency, Presque Isle	57	28	5	17	7	49.1	8.8	29.8	12.3
27 Newago, Oceana	62	18	3	28	13	29.0	4.8	45.2	21.0
28 Missaukee, Wexford	40	13	1	24	2	32.5	2.5	60.0	5.0
29 Clinton, Gratiot	62	34		21	7	54.8		33.9	11.3
30 Ingham	268	88	4	108	68	32.8	1.5	40.3	25.4
31 St. Clair	158	47	13	50	48	29.8	8.2	31.6	30.4
32 Gogebic, Ontonagon 33 Charlevoix	16 17	14 5		7	5	87.5 29.4		12.5 41.2	29.4
34 Roscommon, Arenac, Ogemaw	75	32	11	20	12	42.7	14.6	26.7	16.0
35 Shiawassee	40	13	3	22	2	32.5	7.5	55.0	5.0
36 VanBuren	80	18	7	32	23	22.5	8.8	40.0	28.7
37 Calhoun	207	68	55	34	50	32.8	26.6	16.4	24.2
38 Monroe	112	45	3	45	19	40.2	2.7	40.2	16.9
39 Lenawee	86	45	4	35	2	52.3	4.7	40.7	2.3
40 Lapeer	58	20 9	1	26	12	34.5	10.0	44.8	20.7
41 Dickinson, Iron, Menominee 42 Midland	37 68	26	4 15	18 20	6 7	24.3 38.2	10.8 22.1	48.7 29.4	16.2 10.3
43 Cass	44	14	1	7	22	31.8	2.3	15.9	50.0
44 Livingston	128	45	13	47	23	35.2	10.1	36.7	18.0
45 St. Joseph	83	22		23	38	26.5		27.7	45.8
46 Otsego, Kalkaska, Crawford	47	14	2	17	14	29.8	4.2	36.2	29.8
47 Delta	15	4		5	6	26.7		33.3	40.0
48 Allegan	105	47	7	31	20	44.8	6.7	29.5	19.0
49 Mecosta, Osceola 50 Mackinac, Chippewa	63 45	18 15		36 16	9	28.6 33.3		57.1 35.6	14.3 31.1
50 Mackinac, Cnippewa 51 Lake, Mason	36	8		21	14 7	33.3 22.2		58.3	19.5
51 Lake, Mason 52 Huron	10	7		1	2	70.0		10.0	20.0
53 Cheboygan	20	8	4	4	4	40.0	20.0	20.0	20.0
54 Tuscola	85	24	12	37	12	28.3	14.1	43.5	14.1
55 Clare, Gladwin	49	13	8	28		26.5	16.3	57.2	
56 Eaton	52	12		36	4	23.1		69.2	7.7
57 Emmet	29	12	15	2		41.4	51.7	6.9	

Page 1 of 22

			VIOLATIONS
			ATTEMPTS
Co	mpiled Laws	Offense	Max. Penalty
	1.154	Public Officer Embezzle/Divert Tax/ Public Moneys	5 ATTEMPTS
2	8.2931	State ID Card - False Application	5 ATTEMPTS
2	8.2951B-A	State ID Card - Alter/Forge/Use to	5
		Commit Felony or Misd	ATTEMPTS
2	8.2952-A	State ID Card - Alter/Forge Intent t	o 5
		Deliver/Posess 2 or Moregjyp	ATTEMPTS
2	8.425B3	Weapons/Pistols - False Info on	4
		CCW Permit	ATTEMPTS
2	8.729	Sex Offender - Fail to Register	4 ATTEMPTS
	0.7004.5	Con Office day Fall 1 D	ATTEMPTS
2	8.7291A	Sex Offender - Fail to Register	4 ATTEMPTS
2	8.7291B	Sex Offender - Fail to Register	7
		2nd Offense	ATTEMPTS
2	8.7291C	Sex Offender - Fail to Register 3rd Offense	10 ATTEMPTS
2	8.7292C	Sex Offender - Fail to Report 3rd	4
	0.72720	Tail to Report 3rd	ATTEMPTS
2	8.7342B	Student Safety Zone - Work/Loiter	2
	0.7544	2nd Offense	ATTEMPTS
	8.7541	False Report of Child Abduction	4 ATTEMPTS
16	8.932E	Election Law - Absentee Ballot Tam	pering 5 ATTEMPTS
16	8.932F	Election Law - Possess Absentee Ba	llot 5
			ATTEMPTS
16	8.932H	Election Law - Attempt to Influence	5
		Absentee Voter	ATTEMPTS
20	5.27	Taxes - Defraud/Evade Payment of	15 ATTEMPTS
20	5.271A	Taxes - Fail to File/False Return	5
			ATTEMPTS
20	5.271C	Taxes - Make/Permit False Returns	5
			ATTEMPTS
20	5.4282-A	Tobacco Products Tax Act Violations	
-	F. 4006	Sell w/o Tax Stamp	ATTEMPTS
20	5.4282	Tobacco Products Tax Act Violations Felony	5 ATTEMPTS
20	5.4286	Tobacco Products Tax Act	10
		Unauthorized Tax Stamps	ATTEMPTS
20	5.509	Possess & Transport Untaxed	5
		Cigarettes	ATTEMPTS
25	7.233A6	Motor Vehicles - Odometer Tamperi	ng 5 ATTEMPTS
25	7.254	MV Code - Intent to Pass False Title	10
			ATTEMPTS

Total Prison 25% 48% 18% 18% 9% 10,685 5,168 7,303 614 4,288 1,437 964 Jail* 9% 5,168 5,168 964 1 1 1 1 1 964 1	DISPOSITIONS								
61,134 16,574 28,707 10,685 5,168 7,303 614 4,288 1,437 964 1 1 1 1 1 9 1 4 4 4 2 2 3 2 1	Total								
7,303 614 4,288 1,437 964 1 1 1 1 9 1 4 4 2 2 1 1 2 1 1 1 503 104 193 199 7 5 72 55 5 5 1 4 4 42 9 17 16 14 8 1 5 12 2 2 2 2 1 1 1 1 1 1 1 1 1 1 1 1 1 1 1 1 1 1 1 1 1 2 2 2 1 1 1 1 1 1 1 1 1 1 1 1 2 2 2 1 1 1 1 1 1 1 2 2									
1 1 1 9 1 4 4 2 1 1 1 1 1 503 104 193 199 7 55 72 55 5 5 1 4 4 42 9 17 16 14 8 1 5 1 1 1 1 18 1 5 12 2 2 1 1 1 1 1 1 1 1 1 1 1 1 1 1 2 2 1 1 1 1 1 1 2 2 2 1 1 1 1 1 2 2 2 1 1 1 1 1 2 2 2 1 1 1 1 1 2 2 <	61,134	16,574	28,707						
9 1 4 4 4 1 1 1 1 1 1 1 1 1 1 1 1 1 1 1	7,303	614	4,288	1,437	964				
9 1 4 4 4 1 1 1 1 1 1 1 1 1 1 1 1 1 1 1									
2 2 1 3 2 1 2 1 1 1 1 1 503 104 193 199 7 132 5 72 55 5 5 1 4 4 42 9 17 16 14 8 1 5 12 2 2 1 1 1 1 1 18 1 5 12 2 1 <td>1</td> <td></td> <td>1</td> <td></td> <td></td>	1		1						
3 2 1 2 1 1 1 1 1 503 104 193 199 7 5 5 72 55 7 5 1 4 4 42 9 17 16 14 8 1 5 1 1 1 1 1 1 1 1 1 1 1 1 1 1 1 1 1 1 1 1 2 2 1 1 1 1 1 1 2 2 2 1 1 1 1 1 2 2 2 1 1 1 1 1 2 2 1 1 1 1 1 1 2 2 1 1 1 1 1 1 2		1	l	4					
1 1 1 503 104 193 199 7 132 5 72 55 7 5 1 4 4 4 4 4 4 4 4 4 4 4 4 4 5 1	3	2		1					
503 104 193 199 7 132 5 72 55 7 5 1 4 4 4 42 9 17 16 16 14 8 1 5 12 2 1	2	1			1				
132 5 72 55 5 1 4 42 9 17 16 14 8 1 5 1 1 1 12 2 2 1 1 1 1 1 1 1 1 1 1 1 1 1 1 2 2 2 1 1 1 1 1 2 2 2 1 1 1 1 1 8 8 6 1 1 8 8 6 1 1 1 1 1 1 1 1 1 1 1 1 3 2 1 1 1 42 11 14 8 9	1		1						
5 1 4 42 9 17 16 14 8 1 5 1 1 1 12 2 2 1 1 1 1 1 1 1 1 1 1 1 1 1 1 2 2 1 1 1 1 1 1 2 2 1 1 1 1 1 1 2 2 1 1 1 1 1 1 8 8 6 1 1 2 2 1 1 1 3 2 1 1 42 11 14 8 9	503	104	193	199	7				
42 9 17 16 14 8 1 5 1 1 1 1 18 1 5 12 2 2 1 1 1 1 1 1 1 1 1 1 2 2 1 1 1 1 1 1 2 2 1 1 1 1 1 1 8 8 6 1 1 2 2 1 1 1 3 2 1 1 42 11 14 8 9		5							
14 8 1 5 18 1 5 12 2 2 1 1 1 1 1 1 1 1 1 1 1 1 1 2 2 1 1 1 1 2 2 1 1 1 1 8 8 6 1 1 2 2 1 1 1 3 2 1 1 42 11 14 8 9	5		1	4					
1 1 1 12 2 1	42	9	17	16					
18 1 5 12 2 1 1 1 1 1 1 1 1 1 1 1 1 1 1 2 2 1 1 1 1 2 2 1 1 1 1 8 8 6 1 1 2 2 1 1 1 2 2 1 1 1 3 2 1 1 42 11 14 8 9			1	5					
2 2 1 1 1 1 1 1 1 1 1 1 1 1 1 1 2 2 1 1 1 1 1 1 8 8 8 6 1 1 2 2 1 1 2 2 1 1 3 2 42 11 14 8			5	12					
1 1 1 1 1 1 1 1 1 1 1 1 1 1 2 2 1 1 1 1 1 1 8 8 8 6 1 1 2 2 1 1 2 1 3 2 1 42 11 14 8 9				l					
1 1 4 3 1 1 1 1 2 2 1 1 1 1 1 1 1 1 8 8 8 6 1 1 2 2 1 1 2 2 1 1 3 2 42 11 14 8			1						
4 3 1 1 1 1 2 2 1 1 1 1 1 1 1 1 1 1 8 8 6 1 1 2 2 1 1 1 1 1 1 3 2 1 42 11 14 8 9	1		1						
4 3 1 1 1 1 2 2 1 1 1 1 1 1 1 1 1 1 8 8 6 1 1 2 2 1 1 1 1 1 1 3 2 1 42 11 14 8 9	1		1						
1 1 1 1 1 1 1 1 1 1 1 1 1 1 1 1 1 1 1				1					
2 2 1 1 1 1 1 1 1 1 1 1 1 1 1 1 1 1 1 1	1		1						
1 1 1 1 1 1 8 8 8 6 1 1 2 2 1 1 1 1 3 2 1 42 11 14 8 9	1			1					
1 1 1 1 8 8 8 6 1 1 2 2 1 1 1 1 3 2 1 42 11 14 8 9			2						
8 8 8 6 1 1 1 1 3 2 42 11 14 8 9		1	1						
8 8 8 6 1 1 1 1 3 2 42 11 14 8 9			4						
8 6 1 1 2 2 1 1 1 1 3 2 1 42 11 14 8 9									
2 2 1 1 1 3 2 1 42 11 14 8 9				1	1				
1 1 1 1 3 2 42 11 14 8 9	2		2		· ·				
3 2 1 42 11 14 8 9	1								
42 11 14 8 9	1			1					
	3		2	1					
	42 3	11	14 3	8	9				

Page 2 of 22

			VIOLATIONS
			ATTEMPTS
	Compiled Laws	Offonso	Max. Penalty
	•		
	257.257	License Documents/Plates Forgery	5
			ATTEMPTS
	257.3107A	Driver License-Forge w/Int Commit	
		Max 10 yrs or More	ATTEMPTS
	257.3107B	DriverLicense-Forge w/Int Commit	
		Max 6 mos - < 10 yrs	ATTEMPTS
	257.3109	Driver License-Forge Poss 2 or More	e 5
			ATTEMPTS
	257.3291	Insurance Certificates - Possess/Sa	le 5
		Stolen/Counterfeit	ATTEMPTS
	257.602A2	Police Officer - Flee - 4th Degree	2
		Vehicle Code	ATTEMPTS
	257.602A3-A	Police Officer - Flee - 3rd Degree	5
		Vehicle Code	ATTEMPTS
	257.602A3	Police Officer - Flee - 3rd Degree	4
		Vehicle Code	ATTEMPTS
	257.602A4-A	Police Officer - Flee - 2nd Degree	10
		Vehicle Code	ATTEMPTS
	257.602A4	Police Officer - Flee - Vehicle Code	4
	207.002711	Serious Body Injury	ATTEMPTS
	257.617	Fail to Stop Serious Accident	5
	207.017	Impairment/Death	ATTEMPTS
	257.6173	Fail to Stop Accident - At Fault	15
	207.0170	Death Result	ATTEMPTS
	257.6251	Drive M.V. Addict or Intox	15
	237.0231	Brive W. V. Addlet of Titlex	ATTEMPTS
	257.62510C	Operate - OWI, 3rd Offense	1
	237.023100	Operate - OWI, 3rd Offense	ATTEMPTS
	257.6254	OWI - Cause Death	15
	257.0254	OWI - Cause Deatif	ATTEMPTS
	257.6254A	OWI - Cause Death	
	257.0254A	OWI - Cause Death	15 ATTEMPTS
	257 (255 4	OWI Cause Serious Internet	
	257.6255-A	OWI - Cause Serious Injury	5 ATTEMPTS
	057 (055	01411 0 1 1 1 1 1 1	ATTEMPTS
	257.6255	OWI - Cause Incapacitating Injury	5 ATTEMPTS
	057 (05)	044	ATTEMPTS
	257.6256	OWI - Impaired, 3rd Felony	5
			ATTEMPTS
	257.6256D	OWI - Impaired w/Contr. Sub,	5
		3rd Offense	ATTEMPTS
	257.6257A2	OWI - w/Occupant Less Than 16,	5
		2nd+ Offense	ATTEMPTS
	257.626C	Driving - Felonious	2
			ATTEMPTS
	257.653A4	Emergency Vehicle - Careless Pass	15
		Death Result	ATTEMPTS
	257.903	Motor Vehicle Code - False Certifica	
			ATTEMPTS
_			

	D	ISPOSITIO	NS.	
Total	Prison	Probation	Jail*	Other**
	25%	48%	18%	9%
61,134	16,574	28,707	10,685	5,168
7,303	614	4,288	1,437	964
, , , , ,		.,	,	
54	3	33	17	1
26		19	4	3
9	4	4	1	
10	1	3	6	
1		1		
6	2	3	1	
22		18	3	1
3		2		1
329	43	168	107	11
705	04.4	004	4.40	
785	214	394	149	28
33	3	24	5	1
1	1	٥٦		
76	48	25	3	
1	1			
57	32	24	1	
1		1		
10	10			
1	1			
6		5	1	
20		20		
30		28	2	
38	32	6		
2	1	1		
1	1			
.	•			
117	40	69	7	1
6	1	5		
1	1			
1			1	
3,801	695	2,792	313	1
5	073	5	313	'
83	6	69	8	
1	U	1		
32	11	17	4	
			<u> </u>	
1		1		
33	1	21	11	
4		3	1	

Page 3 of 22

		VIOLATIONS
		ATTEMPTS
Compiled Laws		Max. Penalty
257.9044	Operate-Lic Susp/Revok to Operate Death	15 ATTEMPTS
257.9045	Operate-Lic Susp/Revok to Operate Serious Injury	5 ATTEMPTS
287.3232	Animals - Dangerous Animal Cause	4
007.7444	Serious Injury	ATTEMPTS
287.7441	Animal Industry Act - Felony Violati	ons 5 ATTEMPTS
324.1608	Resist/Obstruct Conservation Office	ers 2 ATTEMPTS
324.31152A	Water Resources Protection Violation	n 2
224.00472	Marina Cafatu Naulius - 0	ATTEMPTS
324.80172	Marine Safety, Negligence Cause Injury/Death	2 ATTEMPTS
324.80173	Marine Safety, Felonious Operation	2
		ATTEMPTS
324.801764	Marine Safety, OUIL Cause Death	15 ATTEMPTS
324.801765	Marine Safety, OUIL Cause Serious	Injury 5 ATTEMPTS
324.82126C2	Snowmobiles - Felonious Operation Serious Impairment	Cause 2 ATTEMPTS
328.2321	· · · · · · · · · · · · · · · · · · ·	
320.2321	Funeral Contracts - Conversion	5 ATTEMPTS
333.16294	Health Profession-Unauthorized Pra Felony	ctice 4 ATTEMPTS
333.17766C1	Contr. Sub - Ephedrine/Pseudoephe	
333.5210	Poss Over 12 Grams AIDS - Sexual Penetration w/Uninfo	ATTEMPTS ormed 4
333.3210	Partner	ATTEMPTS
333.73413	Contr. Sub - Imitation Mfg/Distribut	ion 2 ATTEMPTS
333.74012A	Contr. Sub - Delivery/Manufacture	LIFE
222 7401241	(Narcotic or Cocaine) Contr. Sub - Del/Mfg (Narc. or Coca	ATTEMPTS
333.74012A1	1,000 or More Grams	nine) LIFE ATTEMPTS
333.74012A2	Contr. Sub - Del/Mfg (Narc. or Coca	nine) 30
	450 - 999 Grams	ATTEMPTS
333.74012A3	Contr. Sub - Del/Mfg (Narc. or Coca 50 - 449 Grams	nine) 20 ATTEMPTS
333.74012A4	Contr. Sub - Del/Mfg (Narc. or Coca Under 50 Grams	nine) 20 ATTEMPTS
333.74012B-A	Contr. Sub - Del/Mfg (Schedules 1-	3), 7
333.74012B-B	Except Marijuana Contr. Sub - Del/Mfg (Subs added	ATTEMPTS 7
333.74U1ZB-B	Schedules 1-3 by Rule)	ATTEMPTS
333.74012B	Contr. Sub - Del/Mfg (Schedules 1-	3), 20
	Meth/Ecstasy	ATTEMPTS

		ICDOCITIO	VIC.	
	D	ISPOSITIO	V2	
Total	Prison	Probation	Jail*	Other**
	25%	48%	18%	9%
61,134	16,574	28,707	10,685	5,168
7,303	614	4,288	1,437	964
,		.,	,	
8	5	3		
1	1			
26	10	13	2	1
20	10	2	_	'
1	1			
'	'			
1		1		
'		'		
5		3	2	
5		3	2	
		1	2	
3		Į į	2	
		1		
1		1		
	1			
1	1			
1		1		
1		1		
1		1		
8	1		7	
3	1	2		
2			2	
11	1	5	5	
11	7	3	1	
117	15	54	41	7
2			2	
31	29		2	
2	2			
21	21			
140	121	17	2	
9	3	5		1
2,452	620	1,277	509	46
668	75	387	81	125
390	54	226	59	51
38	1	30	6	1
8		8		
1		1		
2		1	1	
_				
		l .		

Page 4 of 22

			VIOLATIONS
			ATTEMPTS
	Compiled Laws	s Offense	Max. Penalty
ľ	•	Contr. Sub - Del/Mfg Meth/Ecstasy	20
	333.7401261	Conti. Sub - Del/Mig Meth/Ecstasy	ATTEMPTS
	333.74012C-A	Contr. Sub - Del/Mfg (Schedule 4)	4
	333.74012C-A	Conti. Sub - Del/Mig (Schedule 4)	ATTEMPTS
	333.74012C-B	Contr. Sub - Del/Mfg (Added to Sch	
	333.74012C-B	4 by Board Rule)	ATTEMPTS
	333.74012C	Contr. Sub - Del/Mfg (Schedule 4, c	
	333.740120	Added by Rule)	ATTEMPTS
	333.74012D	Contr. Sub - Del/Mfg (Schedule 5)	2
	333.74012D	Conti. Sub - Del/Mig (Schedule 3)	ATTEMPTS
	333.74012D1	Contr. Sub - Del/Mfg 45 or More Kill	
	333.7401201	Marijuana	ATTEMPTS
	333.74012D2	Contr. Sub - Del/Mfg 5 - < 45 Kilo	7
	333.74012D2	Marijuana	ATTEMPTS
	333.74012D3		4
	333.74012D3	Conti. Sub - Dei/Mig Manjuana	ATTEMPTS
	333.74012F	Prescription Forms - Del/Mfg/Intent	
	333.74012F	Prescription Forms - Dei/wig/Intent	ATTEMPTS
	222 7401020	Canta Cula Dassass CDI	
	333.7401B3B	Contr. Sub - Possess GBL	2 ATTEMPTS
	222.7401024	Contra Culta Operato (Meintein A Lei	
	333.7401C2A	Contr. Sub - Operate/Maintain A Lal	
	222 7401020	Canta Cula Operata/Maintain Lah	ATTEMPTS
	333.7401C2B	Contr. Sub - Operate/Maintain Lab	20 ATTEMPTS
	222 7401020	Near Minor	
	333.7401C2C	Contr. Sub - Operate/Maintain Lab	20 ATTEMPTS
	222 7401020	Involve Hazardous Waste	
	333.7401C2D	Contr. Sub - Operate/Maintain Lab	20 ATTEMPTS
	222 7401025	Near Specified Places	
	333.7401C2F	Contr. Sub - Operate/Maintain Lab	20
	222 740224	Involve Meth	ATTEMPTS
	333.74022A	Contr. Sub - Create/Del/Counterfeit	Sub 10 ATTEMPTS
	222 74022	(Narc/Meth/Ecstasy)	
	333.74022B	Contr. Sub - Create/Del/Counterfeit	
	200 740000	(Schedules 1-3)	ATTEMPTS
	333.74022C	Contr. Sub - Create/Del/Counterfeit	
		(Schedule 4)	ATTEMPTS
	333.74022D	Contr. Sub - Create/Del/Counterfeit	
	000 710557	(Schedule 5)	ATTEMPTS
	333.74022E	Contr. Sub - Create/Del/Analogue	15
	000 7:05		ATTEMPTS
	333.7403	Contr. Sub - Possession	LIFE
			ATTEMPTS
	333.74032A	Contr. Sub - Poss (Narcotic or Cocal	
			ATTEMPTS
	333.74032A1	Contr. Sub - Poss (Narcotic/Cocaine	-
		1,000 or More Grams	ATTEMPTS
	333.74032A2	Contr. Sub - Poss (Narcotic/ Cocaine	-
		450 - 999 Grams	ATTEMPTS

		D	ISPOSITIO	NS	
	Total	Prison	Probation	Jail*	Other**
		25%	48%	18%	9%
	61,134	16,574	28,707	10,685	5,168
	7,303	614	4,288	1,437	964
	163	84	51	13	15
	35	9	19	2	5
	114	8	57	31	18
	8		6	2	
П	20	3	13	1	3
	1		1		
	2	1		1	
	14		8	4	2
	161	13	125	22	1
	5		3	2	
	15	14		1	
	1	045	1 1 1 1 1 1 1 1 1 1 1 1 1 1 1 1 1 1 1 1		F0.
	3,365	315	1,832	624	594
-	557	9	373	80	95
	21	2	15	4	
-	1 1		1	1	
	ı			1	
	53	17	22	14	
	4	2	1	1	
	3		3		
L					
	9	8	1		
-					
	6	3	3		
ŀ	1	4.44	1		
	233	141	80	9	3
	8	2	4	2	1
	14	2	9	2	1
	2	1	1		
	1	'	1		
	5		3		2
	-				
	4	1		2	1
	6	1	4	1	
	1		1		
	1		1		
	6	6			
	2	2			

Page 5 of 22

VIOLATIONS ATTEMPTS Max. Penalty				
Compiled Laws Offense				
Compiled Laws Offense				
Compiled Laws Offense				
Compiled Laws Offense				
Compiled Laws Offense Max. Penalty 333.74032A3 Contr. Sub - Poss (Narcotic/ Cocaine) 20 50 - 449 Grams ATTEMPTS 333.74032A4 Contr. Sub - Poss (Narcotic/ Cocaine) 4 25 - 49 Grams ATTEMPTS 333.74032B5 Contr. Sub - Poss (Narcotic/Cocaine) 4 Under 25 Grams ATTEMPTS 333.74032B-A Contr. Sub - Poss Analogues or Schedules 1-4 ATTEMPTS 333.74032B-B Contr. Sub - Poss (Sub Added to Sched. 1-4 by Rule) ATTEMPTS 333.74032B1 Contr. Sub - Poss Meth/Ecstasy 10 333.74032B1 Contr. Sub - Poss Meth/Ecstasy 10 333.7405D Contr. Sub - Maintain a Drug House 2 333.74071A Contr. Sub - Maintain a Drug House 2 333.74071B Contr. Sub - Licensee Distribute 4 4 Number ATTEMPTS 333.74071C Contr. Sub - Obtain by Fraud 4 4 Number ATTEMPTS 333.74071C Contr. Sub - Obtain by Fraud 4 4 Number ATTEMPTS 333.74071A				
333.74032A3 Contr. Sub - Poss (Narcotic/ Cocaine)				ATTEMPTS
S0 - 449 Grams		Compiled Laws	Offense N	lax. Penalty
S0 - 449 Grams		333 7 <i>1</i> 032 0 3	Contr. Sub Poss (Narcotic/ Cocaine)	20
333.74032A4 Contr. Sub - Poss (Narcotic/ Cocaine) 25 - 49 Grams ATTEMPTS		333.74032713	-	
25 - 49 Grams	-	222 740224		
333.74032A5 Contr. Sub - Poss (Narcotic/Cocaine) Under 25 Grams		333.74U32A4		
Under 25 Grams	ŀ			ATTEMPTS
333.74032B-A Contr. Sub - Poss (Sub Added to Schedules 1-4 STEMPTS		333.74032A5		-
Schedules 1-4 ATTEMPTS				ATTEMPTS
333.74032B-B Contr. Sub - Poss (Sub Added to Sched. 1-4 by Rule) ATTEMPTS		333.74032B-A	Contr. Sub - Poss Analogues or	2
Sched. 1-4 by Rule ATTEMPTS			Schedules 1-4	ATTEMPTS
333.74032B Contr. Sub - Poss (Analogues/Meth/ Ecstasy or Sched. 1-4) ATTEMPTS		333.74032B-B	Contr. Sub - Poss (Sub Added to	2
333.74032B Contr. Sub - Poss (Analogues/Meth/ Ecstasy or Sched. 1-4) ATTEMPTS			Sched. 1-4 by Rule)	ATTEMPTS
Ecstasy or Sched. 1-4)		333.74032B	•	2
333.74032B1 Contr. Sub - Poss Meth/Ecstasy 10 ATTEMPTS		- 55OOLD		_
333.7405D Contr. Sub - Maintain a Drug House 2 ATTEMPTS	ŀ	222 74022D1		
333.7405D Contr. Sub - Maintain a Drug House 2 ATTEMPTS		333.74U3ZDT	Comi. Sub - Poss Meth/Ecstasy	
333.74071A Contr. Sub - Licensee Distribute W/o Order Form ATTEMPTS 333.74071B Contr. Sub - Use Fictitious Licensee ATTEMPTS 333.74071C Contr. Sub - Obtain by Fraud ATTEMPTS 333.74071G Contr. Sub - Counterfeit Prescription Form ATTEMPTS 333.74071G Contr. Sub - Deliver to Minor (Sched. 4 8 and Marijuana) ATTEMPTS 333.74101-D Contr. Sub - Del School/Library Prop 60 (Narc/Cocaine) < 50 Grams ATTEMPTS 333.74103 Contr. Sub - Poss w/Int Del Sch/Library 40 (Narc/Cocaine) < 50 Grams ATTEMPTS 333.74104-A Contr. Sub - Poss on Sch/Library Prop 8 (Narc/Cocaine) < 25 Grams ATTEMPTS 333.74104-B Contr. Sub - Poss on Sch/Library 40 ATTEMPTS 333.74104-B Contr. Sub - Poss on Sch/Library 40 ATTEMPTS 333.74104-B Contr. Sub - Poss on Sch/Library 40 ATTEMPTS 333.74104-B Contr. Sub - Poss on Sch/Library 40 ATTEMPTS 333.74104-B Contr. Sub - Poss on Sch/Library 40 ATTEMPTS 333.74104-B Contr. Sub - Poss on Sch/Library 40 ATTEMPTS 333.74104-B Contr. Sub - Poss on Sch/Library 40 ATTEMPTS 333.74104-B Contr. Sub - Poss Marijuana on Sch/ 2 Library Property ATTEMPTS 333.74104-B Contr. Sub - Poss Marijuana on Sch/ 2 ATTEMPTS 333.74104-B Fraud - Welfare (Fail to Inform) \$500 or 4 ATTEMPTS 338.1053A Security Guards - No Lic/Permission 4 Connect Security Alarm ATTEMPTS 400.602-B Fraud - Welfare (Fail to Inform) \$500 or 4 ATTEMPTS		000 7:05-	0 1 0 1 1 1 1 1 1 1 1 1 1 1 1 1 1 1 1 1	
333.7405E Contr. Sub - Maintain a Drug House 2 ATTEMPTS		333.7405D	Contr. Sub - Maintain a Drug House	_
ATTEMPTS 333.74071A Contr. Sub - Licensee Distribute W/o Order Form ATTEMPTS 333.74071B Contr. Sub - Use Fictitious License ATTEMPTS ATTEMPTS ATTEMPTS 333.74071C Contr. Sub - Obtain by Fraud ATTEMPTS ATTEMPTS ATTEMPTS 333.74071G Contr. Sub - Counterfeit Prescription Form ATTEMPTS ATTEMPTS				ATTEMPTS
333.74071A Contr. Sub - Licensee Distribute W/O Order Form ATTEMPTS		333.7405E	Contr. Sub - Maintain a Drug House	2
W/o Order Form				ATTEMPTS
333.74071B Contr. Sub - Use Fictitious License Number ATTEMPTS		333.74071A	Contr. Sub - Licensee Distribute	4
333.74071B Contr. Sub - Use Fictitious License Number ATTEMPTS			w/o Order Form	ATTEMPTS
Number ATTEMPTS 333.74071C Contr. Sub - Obtain by Fraud 4 ATTEMPTS 333.74071G Contr. Sub - Counterfeit Prescription 4 Form ATTEMPTS 333.74101-D Contr. Sub - Deliver to Minor (Sched. 4 8 and Marijuana) ATTEMPTS 333.74102-A Contr. Sub - Del School/Library Prop 60 (Narc/Cocaine) < 50 Grams ATTEMPTS 333.74103 Contr. Sub - Poss w/Int Del Sch/Library 40 (Narc/Cocaine) < 50 Grams ATTEMPTS 333.74104-A Contr. Sub - Poss on Sch/Library Prop 8 (Narc/Cocaine) < 25 Grams ATTEMPTS 333.74104-B Contr. Sub - Poss on Sch/Library 4 Property (Sched.1-4) ATTEMPTS 333.74104-D Contr. Sub - Poss Marijuana on Sch/ 2 Library Property ATTEMPTS 333.7410A Contr. Sub - Deliver/Poss in Park 2 ATTEMPTS 333.7410A Contr. Sub - Deliver/Poss in Park 2 ATTEMPTS 338.1053A Security Guards - No Lic/Permission 4 Connect Security Alarm ATTEMPTS 400.601-B Fraud - Welfare - Over \$500 4 ATTEMPTS 400.602 Fraud - Welfare (Fail to Inform) \$500 or 4 More ATTEMPTS		333.74071B		4
333.74071C Contr. Sub - Obtain by Fraud ATTEMPTS 333.74071G Contr. Sub - Counterfeit Prescription Form ATTEMPTS 333.74101-D Contr. Sub - Deliver to Minor (Sched. 4 and Marijuana) 333.74102-A Contr. Sub - Del School/Library Prop (Narc/Cocaine) < 50 Grams ATTEMPTS 333.74103 Contr. Sub - Poss w/Int Del Sch/Library 40 (Narc/Cocaine) < 50 Grams ATTEMPTS 333.74104-A Contr. Sub - Poss on Sch/Library Prop (Narc/Cocaine) < 25 Grams ATTEMPTS 333.74104-B Contr. Sub - Poss on Sch/Library Property (Sched.1-4) ATTEMPTS 333.74104-D Contr. Sub - Poss Marijuana on Sch/ 2 Library Property ATTEMPTS 333.7410A Contr. Sub - Deliver/Poss in Park 2 ATTEMPTS 333.7410A Contr. Sub - Deliver/Poss in Park 2 ATTEMPTS 338.1053A Security Guards - No Lic/Permission 4 ATTEMPTS 400.601-B Fraud - Welfare - Over \$500 4 ATTEMPTS 400.602-B Fraud - Welfare (Fail to Inform) \$500 or 4 More ATTEMPTS		00017 107 12		-
ATTEMPTS 333.74071G Contr. Sub - Counterfeit Prescription Form ATTEMPTS 333.74101-D Contr. Sub - Deliver to Minor (Sched. 4 8 and Marijuana) ATTEMPTS 333.74102-A Contr. Sub - Del School/Library Prop 60 (Narc/Cocaine) < 50 Grams ATTEMPTS 333.74103 Contr. Sub - Poss w/Int Del Sch/Library 40 (Narc/Cocaine) < 50 Grams ATTEMPTS 333.74104-A Contr. Sub - Poss on Sch/Library Prop 8 (Narc/Cocaine) < 25 Grams ATTEMPTS 333.74104-B Contr. Sub - Poss on Sch/Library Property (Sched.1-4) ATTEMPTS 333.74104-D Contr. Sub - Poss Marijuana on Sch/Library Property Sub - Poss Marijuana on Sch/Library Property ATTEMPTS 333.7410A Contr. Sub - Deliver/Poss in Park 2 ATTEMPTS 333.7410A Contr. Sub - Deliver/Poss in Park 2 ATTEMPTS 333.7410A Contr. Sub - Deliver/Poss in Park 2 ATTEMPTS 338.1053A Security Guards - No Lic/Permission 4 ATTEMPTS 400.601-B Fraud - Welfare - Over \$500 4 ATTEMPTS 400.602-B Fraud - Welfare (Fail to Inform) \$500 or 4 More ATTEMPTS		333 7/0710		
333.74101-D Contr. Sub - Counterfeit Prescription Form ATTEMPTS 333.74101-D Contr. Sub - Deliver to Minor (Sched. 4 8 and Marijuana) ATTEMPTS 333.74102-A Contr. Sub - Del School/Library Prop (Narc/Cocaine) < 50 Grams ATTEMPTS 333.74103 Contr. Sub - Poss w/Int Del Sch/Library 40 (Narc/Cocaine) < 50 Grams ATTEMPTS 333.74104-A Contr. Sub - Poss on Sch/Library Prop (Narc/Cocaine) < 25 Grams ATTEMPTS 333.74104-B Contr. Sub - Poss on Sch/Library 4 ATTEMPTS 333.74104-B Contr. Sub - Poss on Sch/Library 4 ATTEMPTS 333.74104-D Contr. Sub - Poss Marijuana on Sch/ 2 Library Property (Sched.1-4) ATTEMPTS 333.7410A Contr. Sub - Deliver/Poss in Park 2 ATTEMPTS 333.7410A Security Guards - No Lic/Permission 4 Connect Security Alarm ATTEMPTS 400.601-B Fraud - Welfare - Over \$500 4 ATTEMPTS 400.602-B Fraud - Welfare (Fail to Inform) \$500 or 4 ATTEMPTS 400.602 Fraud - Welfare (Fail to Inform)		333.740710	Ochti. Sub Obtain by Fraud	
Form ATTEMPTS 333.74101-D Contr. Sub - Deliver to Minor (Sched. 4 8 and Marijuana) ATTEMPTS 333.74102-A Contr. Sub - Del School/Library Prop 60 (Narc/Cocaine) < 50 Grams ATTEMPTS 333.74103 Contr. Sub - Poss w/Int Del Sch/Library 40 (Narc/Cocaine) < 50 Grams ATTEMPTS 333.74104-A Contr. Sub - Poss on Sch/Library Prop 8 (Narc/Cocaine) < 25 Grams ATTEMPTS 333.74104-B Contr. Sub - Poss on Sch/Library Property (Sched.1-4) ATTEMPTS 333.74104-D Contr. Sub - Poss Marijuana on Sch/ 2 Library Property ATTEMPTS 333.7410A Contr. Sub - Deliver/Poss in Park 2 ATTEMPTS 333.7410A Contr. Sub - Deliver/Poss in Park 2 ATTEMPTS 338.1053A Security Guards - No Lic/Permission 4 ATTEMPTS 400.601-B Fraud - Welfare - Over \$500 4 ATTEMPTS 400.602-B Fraud - Welfare (Fail to Inform) \$500 or 4 More ATTEMPTS	-	222 740710	Contr Sub Counterfeit Procerintion	
333.74101-D Contr. Sub - Deliver to Minor (Sched. 4 8 and Marijuana) 333.74102-A Contr. Sub - Del School/Library Prop 60 (Narc/Cocaine) < 50 Grams ATTEMPTS 333.74103 Contr. Sub - Poss w/Int Del Sch/Library 40 (Narc/Cocaine) < 50 Grams ATTEMPTS 333.74104-A Contr. Sub - Poss on Sch/Library Prop 8 (Narc/Cocaine) < 25 Grams ATTEMPTS 333.74104-B Contr. Sub - Poss on Sch/Library Property (Sched.1-4) ATTEMPTS 333.74104-D Contr. Sub - Poss Marijuana on Sch/ 2 Library Property ATTEMPTS 333.7410A Contr. Sub - Deliver/Poss in Park 2 ATTEMPTS 333.7410A Contr. Sub - Deliver/Poss in Park 2 ATTEMPTS 338.1053A Security Guards - No Lic/Permission 4 Connect Security Alarm ATTEMPTS 400.601-B Fraud - Welfare - Over \$500 4 ATTEMPTS 400.602-B Fraud - Welfare (Fail to Inform) \$500 or 4 ATTEMPTS 400.602 Fraud - Welfare (Fail to Inform)		333.74071G	-	
and Marijuana) 333.74102-A Contr. Sub - Del School/Library Prop (Narc/Cocaine) < 50 Grams ATTEMPTS 333.74103 Contr. Sub - Poss w/Int Del Sch/Library (Narc/Cocaine) < 50 Grams ATTEMPTS 333.74104-A Contr. Sub - Poss on Sch/Library Prop (Narc/Cocaine) < 25 Grams ATTEMPTS 333.74104-B Contr. Sub - Poss on Sch/Library Property (Sched.1-4) ATTEMPTS 333.74104-D Contr. Sub - Poss Marijuana on Sch/ Library Property ATTEMPTS 333.7410A Contr. Sub - Deliver/Poss in Park Contr. Sub - Deliver/Poss in Park ATTEMPTS 338.1053A Security Guards - No Lic/Permission Connect Security Alarm ATTEMPTS 400.601-B Fraud - Welfare - Over \$500 ATTEMPTS 400.602 Fraud - Welfare (Fail to Inform) \$500 or AMore ATTEMPTS	ŀ			
333.74102-A Contr. Sub - Del School/Library Prop (Narc/Cocaine) < 50 Grams ATTEMPTS		333.74101-D		
(Narc/Cocaine) < 50 Grams ATTEMPTS 333.74103 Contr. Sub - Poss w/Int Del Sch/Library 40 (Narc/Cocaine) < 50 Grams ATTEMPTS 333.74104-A Contr. Sub - Poss on Sch/Library Prop 8 (Narc/Cocaine) < 25 Grams ATTEMPTS 333.74104-B Contr. Sub - Poss on Sch/Library 4 Property (Sched.1-4) ATTEMPTS 333.74104-D Contr. Sub - Poss Marijuana on Sch/Library Property ATTEMPTS 333.7410A Contr. Sub - Deliver/Poss in Park 2 ATTEMPTS 333.7410A Contr. Sub - Deliver/Poss in Park 2 ATTEMPTS 338.1053A Security Guards - No Lic/Permission 4 Connect Security Alarm ATTEMPTS 400.601-B Fraud - Welfare - Over \$500 4 ATTEMPTS 400.602-B Fraud - Welfare (Fail to Inform) \$500 or 4 ATTEMPTS 400.602 Fraud - Welfare (Fail to Inform)				
333.74103 Contr. Sub - Poss w/Int Del Sch/Library 40 (Narc/Cocaine) < 50 Grams ATTEMPTS 333.74104-A Contr. Sub - Poss on Sch/Library Prop 8 (Narc/Cocaine) < 25 Grams ATTEMPTS 333.74104-B Contr. Sub - Poss on Sch/Library 4 Property (Sched.1-4) ATTEMPTS 333.74104-D Contr. Sub - Poss Marijuana on Sch/ 2 Library Property ATTEMPTS 333.7410A Contr. Sub - Deliver/Poss in Park 2 ATTEMPTS 333.7410A Security Guards - No Lic/Permission 4 Connect Security Alarm ATTEMPTS 400.601-B Fraud - Welfare - Over \$500 4 ATTEMPTS 400.602-B Fraud - Welfare (Fail to Inform) \$500 or 4 More ATTEMPTS		333.74102-A	Contr. Sub - Del School/Library Prop	60
(Narc/Cocaine) < 50 Grams ATTEMPTS 333.74104-A Contr. Sub - Poss on Sch/Library Prop 8 (Narc/Cocaine) < 25 Grams ATTEMPTS 333.74104-B Contr. Sub - Poss on Sch/Library 4 Property (Sched.1-4) ATTEMPTS 333.74104-D Contr. Sub - Poss Marijuana on Sch/ 2 Library Property ATTEMPTS 333.7410A Contr. Sub - Deliver/Poss in Park 2 ATTEMPTS 338.1053A Security Guards - No Lic/Permission 4 Connect Security Alarm ATTEMPTS 400.601-B Fraud - Welfare - Over \$500 4 ATTEMPTS 400.602-B Fraud - Welfare (Fail to Inform) \$500 or 4 More ATTEMPTS				
(Narc/Cocaine) < 50 Grams ATTEMPTS 333.74104-A Contr. Sub - Poss on Sch/Library Prop 8 (Narc/Cocaine) < 25 Grams ATTEMPTS 333.74104-B Contr. Sub - Poss on Sch/Library 4 Property (Sched.1-4) ATTEMPTS 333.74104-D Contr. Sub - Poss Marijuana on Sch/ 2 Library Property ATTEMPTS 333.7410A Contr. Sub - Deliver/Poss in Park 2 ATTEMPTS 338.1053A Security Guards - No Lic/Permission 4 Connect Security Alarm ATTEMPTS 400.601-B Fraud - Welfare - Over \$500 4 ATTEMPTS 400.602-B Fraud - Welfare (Fail to Inform) \$500 or 4 More ATTEMPTS		333.74103	Contr. Sub - Poss w/Int Del Sch/Libra	ary 40
333.74104-A Contr. Sub - Poss on Sch/Library Prop 8 (Narc/Cocaine) < 25 Grams ATTEMPTS 333.74104-B Contr. Sub - Poss on Sch/Library 4 Property (Sched.1-4) ATTEMPTS 333.74104-D Contr. Sub - Poss Marijuana on Sch/ 2 Library Property ATTEMPTS 333.7410A Contr. Sub - Deliver/Poss in Park 2 ATTEMPTS 338.1053A Security Guards - No Lic/Permission 4 Connect Security Alarm ATTEMPTS 400.601-B Fraud - Welfare - Over \$500 4 ATTEMPTS 400.602-B Fraud - Welfare (Fail to Inform) \$500 or 4 More ATTEMPTS			(Narc/Cocaine) < 50 Grams	ATTEMPTS
(Narc/Cocaine) < 25 Grams		333.74104-A		р 8
333.74104-B Contr. Sub - Poss on Sch/Library Property (Sched.1-4) ATTEMPTS				
Property (Sched.1-4) 333.74104-D Contr. Sub - Poss Marijuana on Sch/ Library Property 333.7410A Contr. Sub - Deliver/Poss in Park Contr. Sub - Deliver/Poss in Park 400.601-B Fraud - Welfare - Over \$500 Fraud - Welfare (Fail to Inform) \$500 or 4 More 400.602 Fraud - Welfare (Fail to Inform) 4 ATTEMPTS 400.602 Fraud - Welfare (Fail to Inform)		333 7/10/∟B		
333.74104-D Contr. Sub - Poss Marijuana on Sch/ 2 Library Property ATTEMPTS 333.7410A Contr. Sub - Deliver/Poss in Park 2 ATTEMPTS 338.1053A Security Guards - No Lic/Permission 4 ATTEMPTS 400.601-B Fraud - Welfare - Over \$500 4 ATTEMPTS 400.602-B Fraud - Welfare (Fail to Inform) \$500 or 4 More ATTEMPTS		555.74104-D	_	<u> </u>
Library Property ATTEMPTS 333.7410A Contr. Sub - Deliver/Poss in Park 2 ATTEMPTS 238.1053A Security Guards - No Lic/Permission Connect Security Alarm 4 400.601-B Fraud - Welfare - Over \$500 4 400.602-B Fraud - Welfare (Fail to Inform) \$500 or 4 More 4 400.602 Fraud - Welfare (Fail to Inform) 4		222 74404 5		
333.7410A Contr. Sub - Deliver/Poss in Park 2 ATTEMPTS 338.1053A Security Guards - No Lic/Permission 4 Connect Security Alarm ATTEMPTS 400.601-B Fraud - Welfare - Over \$500 4 ATTEMPTS 400.602-B Fraud - Welfare (Fail to Inform) \$500 or 4 More ATTEMPTS 400.602 Fraud - Welfare (Fail to Inform) 4		333./4104-D		
ATTEMPTS 338.1053A Security Guards - No Lic/Permission 4 Connect Security Alarm ATTEMPTS 400.601-B Fraud - Welfare - Over \$500 4 ATTEMPTS 400.602-B Fraud - Welfare (Fail to Inform) \$500 or 4 More ATTEMPTS 400.602 Fraud - Welfare (Fail to Inform) 4				
338.1053A Security Guards - No Lic/Permission Connect Security Alarm ATTEMPTS 400.601-B Fraud - Welfare - Over \$500 4 ATTEMPTS 400.602-B Fraud - Welfare (Fail to Inform) \$500 or 4 More ATTEMPTS 400.602 Fraud - Welfare (Fail to Inform) 4		333.7410A	Contr. Sub - Deliver/Poss in Park	
Connect Security Alarm ATTEMPTS 400.601-B Fraud - Welfare - Over \$500 4 ATTEMPTS 400.602-B Fraud - Welfare (Fail to Inform) \$500 or 4 More ATTEMPTS 400.602 Fraud - Welfare (Fail to Inform) 4				ATTEMPTS
400.601-B Fraud - Welfare - Over \$500 4 ATTEMPTS 400.602-B Fraud - Welfare (Fail to Inform) \$500 or 4 More ATTEMPTS 400.602 Fraud - Welfare (Fail to Inform) 4		338.1053A	Security Guards - No Lic/Permission	4
400.601-B Fraud - Welfare - Over \$500 4 ATTEMPTS 400.602-B Fraud - Welfare (Fail to Inform) \$500 or 4 More ATTEMPTS 400.602 Fraud - Welfare (Fail to Inform) 4			Connect Security Alarm	ATTEMPTS
ATTEMPTS 400.602-B Fraud - Welfare (Fail to Inform) \$500 or 4 More ATTEMPTS 400.602 Fraud - Welfare (Fail to Inform) 4		400.601-B		4
400.602-B Fraud - Welfare (Fail to Inform) \$500 or 4 More ATTEMPTS 400.602 Fraud - Welfare (Fail to Inform) 4		-		•
More ATTEMPTS 400.602 Fraud - Welfare (Fail to Inform) 4		400 602-B	Fraud - Welfare (Fail to Inform) \$500	
400.602 Fraud - Welfare (Fail to Inform) 4		100.002-0		
		400 602		
ATTEMPTS		400.002	riauu - wellare (Fall to Inform)	
				ALLEMPIS

		ICDOCITIO	VIC.	
		ISPOSITIO		
Total	Prison	Probation	Jail*	Other**
	25%	48%	18%	9%
61,134	16,574	28,707	10,685	5,168
7,303	614	4,288	1,437	964
18	13	5		
1	1			
52	6	34	9	3
5,067	369	3,093	1,450	155
416	4	306	70	36
1,313	54	908	256	95
, , , ,				
61		43	16	2
				_
3		3		
702	110	415	151	26
60	9	37	9	5
817	48	499	182	88
3		1		2
				_
1		1		
1		1		
327	19	217	79	12
89	1	66	18	4
21	1	16	4	
21		10		
7	2	4	1	
ĺ í	_			
11	8	1	2	
		'	_	
2	2			
7		4	1	2
2		1	'	1
9		4	4	1
1			1	'
50	1	33	5	11
30	'		J	''
1		1		
· '		'		
2		1	1	
49	1	42	7	
30		27	3	
251		244	7	
32	1	244	5	
1	1	20		
'	'			

Page 6 of 22

			VIOLATIONS
	0 " 11	220	ATTEMPTS
-	Compiled Laws		lax. Penalty
	400.6071	Medicaid Fraud - False Claim	4 ATTEMPTS
L	432.2181	Gambling Operations - Felony Violation	ons 10 ATTEMPTS
	432.2182	Gambling Activities - Felony Violation	ns 10 ATTEMPTS
Ī	432.30	Lottery - Forge/Counterfeit a Ticket	5 ATTEMPTS
	436.17012	Alcohol - Sell/Furnish to Minor Cause Death	10 ATTEMPTS
-	440.95016	File False/Fraudulent Financial	5
		Statement	ATTEMPTS
	445.4083	Second Hand Dealer - Buy/Sell Stole	n 5
		Utility Co. Scrap Metal	ATTEMPTS
ſ	445.4332	Buy/Sell Stolen Non Ferrous Metals,	5 ATTEMPTS
-	445 4021	1st Offense (Attempt)	ATTEMPTS
	445.4831	Precious Gem/Metal - Doing Business	S 2 ATTEMPTS
ŀ	445.65	w/o Registration Identity Theft	5
L	445.05	ridentity mert	ATTEMPTS
	445.67	Identity Theft - Obtain/Poss/Transfer w/Intent	ID 5 ATTEMPTS
-	500.45111	Insurance - Fraudulent Acts	4
_			ATTEMPTS
L	500.45112	Insurance Fraud - Conspiracies	10 ATTEMPTS
	565.371	Real Property - Record Fraud Convey	ance 3 ATTEMPTS
Ī	570.111010C	Contractor - False Sworn Statements \$1,000 - < \$20,000	5 ATTEMPTS
ľ	570.111010D1	Contractor - False Sworn Statements \$20,000 or More	
-	570.152	Contractor - Fraudulent Use of Buildi	
-		Contract Fund	ATTEMPTS
	722.675	Distribute Obscene Matter to Children	n 2 ATTEMPTS
	750.10A	Sexually Delinquent Person	LIFE ATTEMPTS
	750.110-A	B & E - Unoccupied Bldg. w/Intent	10 ATTEMPTS
	750.110A2	Home Invasion - 1st Degree	20 ATTEMPTS
	750.110A3	Home Invasion - 2nd Degree	15 ATTEMPTS
1	750.110A4	Home Invasion - 3rd Degree	5 ATTEMPTS
-	750.111	B & E - Entry w/o Breaking w/Intent	5 ATTEMPTS
			ALILIVIFIS

Total					
61,134 16,574 28,707 10,685 5,168 7,303 614 4,288 1,437 964 5 2 2 1 2 2 2 1 2 2 2 1 3 8 8 6 4 1 1 1 1 1 1 1 1 1 1 1 1 1 1 1 1 1 1 1 1 1 1 1 1 1 1 1 1 1 1 1 407 83 229 70 25 21 1 1 7 3 74 25 31 14 4 1 1 1 1 1 1 1 1 1 1 1 1		D	ISPOSITIO	NS	
61,134 16,574 28,707 10,685 5,168 7,303 614 4,288 1,437 964 5 2 2 1 2 2 2 2 8 8 8 5 5 1 4 4 1 1 1 1 14 1 4 9 4 1 2 1 1 1 1 1 1 1 1 1 1 1 1 1 407 83 229 70 25 21 1 7 3 74 25 31 14 4 1 1 1 1 1 1 1 1 1 1 1 1 1 1 1 1 1 1 1 1	Total	Prison	Probation	Jail*	Other**
7,303 614 4,288 1,437 964 5 2 2 1 2 2 2 2 8 8 8 8 5 1 4 9 1 1 1 1 1 1 1 1 1 1 1 1 1 1 1 1 1 1 1 1 1 1 1 1 407 83 229 70 25 21 11 7 3 74 25 31 14 4 1 1 9 2 5 4 41 9 1 11 9 2 1 5 4 1 1 1 1 1 1 1 1 1 1 1 1 1 1 1 1 1 1 1 1 <td></td> <td>25%</td> <td>48%</td> <td>18%</td> <td>9%</td>		25%	48%	18%	9%
5 2 2 1 2 2 2 1 8 8 8 5 1 4 1 </td <td>61,134</td> <td>16,574</td> <td>28,707</td> <td>10,685</td> <td>5,168</td>	61,134	16,574	28,707	10,685	5,168
5 2 2 1 2 2 2 1 8 8 8 5 1 4 1 </td <td>7,303</td> <td>614</td> <td>4,288</td> <td>l</td> <td>964</td>	7,303	614	4,288	l	964
2					
2	5		2	2	1
8 5 1 4 1 1 1 1 1 1 1 1 1 1 1 1 1 1 1 1 1 1 1 1 1 1 1 1 1 1 1 1 407 83 229 70 25 21 11 7 3 74 25 31 14 4 1 1 1 1 1 55 4 41 9 1 11 9 2 2 1 5 4 1 1 1 1 1 1 1 1 1 1 1 1 1 1 1 1 1 1 1 1 1 1 1 1 1 1 1 1 1 1 1 1 1 <td></td> <td></td> <td>_</td> <td>_</td> <td>·</td>			_	_	·
8 5 1 4 1 1 1 1 1 1 1 1 1 1 1 1 1 1 1 1 1 1 1 1 1 1 1 1 1 1 1 1 407 83 229 70 25 21 11 7 3 74 25 31 14 4 1 1 1 1 1 55 4 41 9 1 11 9 2 2 1 5 4 1 1 1 1 1 1 1 1 1 1 1 1 1 1 1 1 1 1 1 1 1 1 1 1 1 1 1 1 1 1 1 1 1 <td></td> <td></td> <td></td> <td></td> <td></td>					
5 1 4 4 1	2		2		
1 1 1 1 1 1 1 1 4 9 4 1 2 1 1 1 1 1 1 1 1 1 1 1 1 1 407 83 229 70 25 21 11 7 3 74 25 31 14 4 1 1 1 1 1 55 4 41 9 1 11 9 2 1 1 1 1	8		8		
1 1 4 9 4 1 2 1 1 1 1 1 1 1 1 1 1 1 1 1 1 1 1 1 407 83 229 70 25 21 11 7 3 74 25 31 14 4 1 1 1 1 1 55 4 41 9 1 1 1 1 1 1 1 1 1 1 1 1 1 1 1 1 1 1 1 1 1 1 1 1 1 1 1 1 1 1 1 1 1 1 1 1 1 1 1 1 1 1 1 1 1 1 1 1 1 <td>5</td> <td>1</td> <td>4</td> <td></td> <td></td>	5	1	4		
1 1 4 9 4 1 2 1 1 1 1 1 1 1 1 1 1 1 1 1 1 1 1 1 407 83 229 70 25 21 11 7 3 74 25 31 14 4 1 1 1 1 1 55 4 41 9 1 1 1 1 1 1 1 1 1 1 1 1 1 1 1 1 1 1 1 1 1 1 1 1 1 1 1 1 1 1 1 1 1 1 1 1 1 1 1 1 1 1 1 1 1 1 1 1 1 <td></td> <td></td> <td></td> <td></td> <td></td>					
14 1 4 9 4 1 2 1 1 1 1 1 1 1 1 1 1 1 1 1 1 1 1 1 407 83 229 70 25 21 11 7 3 74 25 31 14 4 1 1 1 1 1 55 4 41 9 1 1 1 1 1 1 1 1 1 1 1 1 1 1 1 1 1 1 1 1 1 1 1 1 1 1 1 1 1 1 1 1 1 1 1 1 1 1 1 1 1 1 1 1 1 1 1 1 1 <td>1</td> <td></td> <td>1</td> <td></td> <td></td>	1		1		
4 1 2 1 1 1 1 1 1 1 1 1 1 1 1 1 1 1 1 407 83 229 70 25 21 11 7 3 74 25 31 14 4 1 1 1 1 1 55 4 41 9 1 1 1	1	1			
4 1 2 1 1 1 1 1 1 1 1 1 1 1 1 1 1 1 1 407 83 229 70 25 21 11 7 3 74 25 31 14 4 1 1 1 1 1 55 4 41 9 1 1 1					
1 1 1 1 1 1 1 1 1 1 1 1 407 83 229 70 25 21 11 7 3 74 25 31 14 4 1 1 1 1 1 55 4 41 9 1 1 1	14	1	4	9	
1 1 1 1 1 1 1 1 1 1 1 1 407 83 229 70 25 21 11 7 3 74 25 31 14 4 1 1 1 1 1 55 4 41 9 1 1 1			_	_	
1 1 1 1 1 1 1 1 407 83 229 70 25 21 11 7 3 74 25 31 14 4 1 1 1 1 1 55 4 41 9 1 1 1 1 1 1 1 1 1 1 1 1 1 1 1 1 1 1 10 2 7 1		1	I	1	
1 1 1 407 83 229 70 25 21 11 7 3 74 25 31 14 4 1 1 1 1 55 4 41 9 1 11 9 2 1 5 4 1 1 1 1 1 1 1 1 1 1 1 1 1 1 1 1 1 1 1 1 1 1 1 1 1 1 1 1 1 1 1 1 1 1 1 1 1 1 1 1 1 1 1 1 1 1 1 1 1 1 1 1 1 1 1 1 1 1 1 1 1					
1 1 1 407 83 229 70 25 21 11 7 3 74 25 31 14 4 1 1 1 1 1 55 4 41 9 1 1 1 <td< td=""><td></td><td></td><td>I .</td><td></td><td></td></td<>			I .		
407 83 229 70 25 21 11 7 3 74 25 31 14 4 1 1 1 1 1 55 4 41 9 1 1 1 1 1 1 1 1 1 1 1 1 1 1 1 1 1 10 2 7 1 1 1 1 13 4 5 3 1 1 6 5 1					
21 11 7 3 74 25 31 14 4 1 1 1 1 55 4 41 9 1 11 9 2 5 4 1 1 1 1 1 1 1 1 1 1 1 1 1 1 1 1 1 1 1 1 1 1 1 1 1 1 1 1 1 1 1 1 1 1 1 1 1 1 1 1 1 1 1 1 1 1 1 1 1 1 1 1 1 1 1 1 1 1 1 1 1 1 1 1 1 1 1 1 1 1 <tr< td=""><td>1</td><td></td><td>1</td><td></td><td></td></tr<>	1		1		
21 11 7 3 74 25 31 14 4 1 1 1 1 55 4 41 9 1 11 9 2 5 4 1 1 1 1 1 1 1 1 1 1 1 1 1 1 1 1 1 1 1 1 1 1 1 1 1 1 1 1 1 1 1 1 1 1 1 1 1 1 1 1 1 1 1 1 1 1 1 1 1 1 1 1 1 1 1 1 1 1 1 1 1 1 1 1 1 1 1 1 1 1 <tr< td=""><td>407</td><td>00</td><td>000</td><td>7.0</td><td>0.5</td></tr<>	407	00	000	7.0	0.5
74 25 31 14 4 1 1 1 1 55 4 41 9 1 11 9 2 5 4 1 1 1 1 1 1 1 1 1 1 1 1 1 1 1 1 1 1 1 1 1 1 1 1 1 1 1 1 1 1 1 1 1 1 1 1 1 1 1 1 1 1 1 1 1 1 1 1 1 1 1 1 1 1 1 1 1 1 1 1 1 1 1 1 1 1 1 1 1 1 1 1 1 1		83	I .		
1 1 55 4 41 9 1 11 9 2 5 4 1 1 1 1 1					
55 4 41 9 1 11 9 2 5 4 1 1 1		25	31		4
11 9 2 5 4 1 1 1 1					
5 4 1 1 1 1		4	1		1
1 1 1					
1 1 1			l '	1	
1 1 1 1 1 1 1 1 1 10 2 7 1 1 1 1 13 4 5 3 1 6 5 1 1,843 659 683 243 258 369 75 172 66 56 705 471 91 18 125 128 33 55 25 15 1,923 834 546 148 395 217 42 109 28 38 561 131 290 98 42 50 6 27 16 1 167 37 69 27 34					
1 1 1 1 1 1 1 1 1 1 1 1 1 1 1 1 1 1 1 1 1 1 1 1 1 2 1 1 1 1 1 1 1 2 1 1 1 2 1 2 1 2 1 2 1 2 1 2 1 2 1 2 1 2 1 2 1 2 1 2 1 2 1 2 1 2 1 2 1 2 1 2 1 2 2 3 3	'		ļ		
1 1 1 1 1 1 1 1 1 1 1 1 1 1 1 1 1 1 1 1 1 1 1 1 1 2 1 1 1 1 1 1 1 2 1 1 1 2 1 2 1 2 1 2 1 2 1 2 1 2 1 2 1 2 1 2 1 2 1 2 1 2 1 2 1 2 1 2 1 2 1 2 1 2 2 3 3	1		1		
1 1 10 2 7 1 1 1 1 13 4 5 3 1 6 5 1 1,843 659 683 243 258 369 75 172 66 56 705 471 91 18 125 128 33 55 25 15 1,923 834 546 148 395 217 42 109 28 38 561 131 290 98 42 50 6 27 16 1 167 37 69 27 34			1		
10 2 7 1 1 1 1 13 4 5 3 1 6 5 1 1,843 659 683 243 258 369 75 172 66 56 705 471 91 18 125 128 33 55 25 15 1,923 834 546 148 395 217 42 109 28 38 561 131 290 98 42 50 6 27 16 1 167 37 69 27 34					
1 1 13 4 5 3 1 6 5 1 1,843 659 683 243 258 369 75 172 66 56 705 471 91 18 125 128 33 55 25 15 1,923 834 546 148 395 217 42 109 28 38 561 131 290 98 42 50 6 27 16 1 167 37 69 27 34					
1 1 13 4 5 3 1 6 5 1 1,843 659 683 243 258 369 75 172 66 56 705 471 91 18 125 128 33 55 25 15 1,923 834 546 148 395 217 42 109 28 38 561 131 290 98 42 50 6 27 16 1 167 37 69 27 34	10	2	7	1	
13 4 5 3 1 6 5 1 1,843 659 683 243 258 369 75 172 66 56 705 471 91 18 125 128 33 55 25 15 1,923 834 546 148 395 217 42 109 28 38 561 131 290 98 42 50 6 27 16 1 167 37 69 27 34		_			
6 5 1 1,843 659 683 243 258 369 75 172 66 56 705 471 91 18 125 128 33 55 25 15 1,923 834 546 148 395 217 42 109 28 38 561 131 290 98 42 50 6 27 16 1 167 37 69 27 34		4		3	1
1,843 659 683 243 258 369 75 172 66 56 705 471 91 18 125 128 33 55 25 15 1,923 834 546 148 395 217 42 109 28 38 561 131 290 98 42 50 6 27 16 1 167 37 69 27 34					
369 75 172 66 56 705 471 91 18 125 128 33 55 25 15 1,923 834 546 148 395 217 42 109 28 38 561 131 290 98 42 50 6 27 16 1 167 37 69 27 34	6	5	1		
369 75 172 66 56 705 471 91 18 125 128 33 55 25 15 1,923 834 546 148 395 217 42 109 28 38 561 131 290 98 42 50 6 27 16 1 167 37 69 27 34					
705 471 91 18 125 128 33 55 25 15 1,923 834 546 148 395 217 42 109 28 38 561 131 290 98 42 50 6 27 16 1 167 37 69 27 34				l	
128 33 55 25 15 1,923 834 546 148 395 217 42 109 28 38 561 131 290 98 42 50 6 27 16 1 167 37 69 27 34		75	172		
1,923 834 546 148 395 217 42 109 28 38 561 131 290 98 42 50 6 27 16 1 167 37 69 27 34				l	
217 42 109 28 38 561 131 290 98 42 50 6 27 16 1 167 37 69 27 34				25	
561 131 290 98 42 50 6 27 16 1 167 37 69 27 34					
50 6 27 16 1 167 37 69 27 34	217	42	109	28	38
167 37 69 27 34	561	131	290	98	42
	50	6	27	16	
12 9 1 2	167	37	69	27	34
	12		9	1	2

Page 7 of 22

			VIOLATIONS
		0.55	ATTEMPTS
	Compiled Laws	Offense	Max. Penalty
7	750.116	Burglar's Tools - Possess	10
			ATTEMPTS
7	750.117	Public Officer - Bribery	4
		,	ATTEMPTS
7	750.120	Bribery - Jurors/Others Accepting	4
'	00.120	bribery surers recepting	ATTEMPTS
	750.121	Bribe Public Officer to Influence	4
'	30.121		ATTEMPTS
		Contract	
/	750.1227A	Witness - Bribe/Intimidate/Interfere	
			ATTEMPTS
7	750.1227B	Witness - Bribe/Intimidate/ Interfer	
		Max > 10 yrs	ATTEMPTS
7	750.1227C	Witness - Intimidate/Threaten to	15
		Kill or Injure	ATTEMPTS
7	750.1228	Witness - Retaliate Against	10
		3	ATTEMPTS
	750.1313B2	Check - NSF \$100 - < \$500,	2
'	30.131302	3rd+ Offense	ATTEMPTS
	750 10100		
_ ′	750.1313C	Check - NSF \$500 or More	2
			ATTEMPTS
_ ′	750.131A	Check - No Account or Insufficient	2
		Funds	ATTEMPTS
7	750.131A1	Check - No Account	2
_			ATTEMPTS
7	750.131A2	Check - NSF - 3 Within 10 Days	2
			ATTEMPTS
7	750.135	Children - Abandonment	10
			ATTEMPTS
7	750.136B2	Child Abuse - 1st Degree	15
			ATTEMPTS
7	750.136B3	Child Abuse - 2nd Degree	4
		3	ATTEMPTS
-	750.136B4	Child Abuse - 3rd Degree	2
– ′	30.130D4	orma Abase Sta Degree	ATTEMPTS
	750 145A A	Accest Children for Immeral Durnes	
'	750.145A-A	Accost Children for Immoral Purpos	es 4 ATTEMPTS
	750 1 455 2	Asset Obligation 6	
1	750.145BA	Accost Children for Immoral Purpos	
		2nd+ Offense	ATTEMPTS
7	750.145C2	Child Sexually Abusive Activity	20
			ATTEMPTS
7	750.145C3	Child Sexually Abusive Activity,	7
		Promote or Distribute	ATTEMPTS
7	750.145C4-A	Child Sexually Abusive Material,	4
		Possess	ATTEMPTS
7	750.145D2	Computer/Internet-Comm w/Other	20
	- J	to Commit Crime	ATTEMPTS
-	750.145D2B	Computer/Internet-Plan Crime w/O	
'	JU. 143DZD	-	ATTEMPTS
		Max 1 - < 2 yrs	ALILIVIPIO

	D	ISPOSITIO	VIS.	
Total	Prison	Probation	Jail*	Other**
	25%	48%	18%	9%
61,134	16,574	28,707	10,685	5,168
7,303	614	4,288	1,437	964
,,,,,,,		.,	.,	
122	52	41	10	19
11	5	4	2	
3	1		2	
5	1	۾ ا	1	1
	ı	2	1	ı
1		1		
1		1		
28	10	14	4	
1	-	1		
13	7	5	1	
5	2	2	1	
17	11	3	<u>'</u>	3
	11			3
1	3	1	1	1
6	3	'	1	'
1		1		
129	13	93	21	2
12/	10	/5	21	_
2		2		
402	67	189	135	11
402	07	109	133	' '
92	2	73	17	
72	2	/ 3	17	
2		1	1	
		'	ı	
27	٦٢	12		
37	25			
14	7	7		
87	19	55	10	3
5		4	1	
112	8	82	20	2
81	24	41	8	8
6	1	2	2	1
1	1			
73	64	7	1	1
1		1		
19	9	6	1	3
134	44	81	8	1
5	1	4		
1			1	
2		2		

Page 8 of 22

VIOLATIONS ATTEMPTS				
Compiled Laws Offense Max. Penalty 750.145D2C Computer/Internet-Plan Crime w/Other 4 Max 2 - < 4 yrs ATTEMPTS 750.145D2D Computer/Internet-Plan Crime w/Other 10 Max 4 - < 10 yrs ATTEMPTS 750.145D2F Computer/Internet-Plan Crime w/Other 20 Max 15+ yrs ATTEMPTS 750.145N1 Vulnerable Adult Abuse - 1st Degree 15 ATTEMPTS 750.145N2 Vulnerable Adult Abuse - 2nd Degree 4 ATTEMPTS 750.145N3 Vulnerable Adult Abuse - 3rd Degree 2 Funds/Obstruct Inv. ATTEMPTS 750.145P1 Vulnerable Adult-Caregiver Commingle 2 Funds/Obstruct Inv. ATTEMPTS 750.147B Ethnic Intimidation 2 Funds/Obstruct Inv. ATTEMPTS 750.157A Compounding Offenses 5 ATTEMPTS 750.157B2 Homicide - Solicitation of Murder LIFE ATTEMPTS 750.157N Financial Transaction Device-Steal/ AEtain/Poss ATTEMPTS 750.157N1 Financial Transaction Device-Steal/ AEtain/Poss ATTEMPTS 750.157N2 Financial Transaction Device-Steal/ AEtain/Poss ATTEMPTS 750.157N2 Financial Transaction Device-Possess Fraudulent One ATTEMPTS 750.157P Financial Transaction Device-Possess WIntent to Use/Sell ATTEMPTS 750.157P Financial Transaction Device-Possess ATTEMPTS 750.157P Financial Transaction Device-Postel ATTEMPTS 750.157P Financial Transaction Device-Postel of ATTEMPTS 750.157P Financial Transaction Device-Sale of ATTEMPTS 750.157P Financial Transaction Device-Sale of ATTEMPTS 750.157PU Financial Transaction Device-Sale of ATT				
Compiled Laws Offense Max. Penalty 750.145D2C Computer/Internet-Plan Crime w/Other 4 Max 2 - < 4 yrs ATTEMPTS 750.145D2D Computer/Internet-Plan Crime w/Other 10 Max 4 - < 10 yrs ATTEMPTS 750.145D2F Computer/Internet-Plan Crime w/Other 20 Max 15+ yrs ATTEMPTS 750.145N1 Vulnerable Adult Abuse - 1st Degree 15 ATTEMPTS 750.145N2 Vulnerable Adult Abuse - 2nd Degree 2 ATTEMPTS 750.145N3 Vulnerable Adult Abuse - 3rd Degree 3 ATTEMPTS 750.145N1 Vulnerable Adult Abuse - 3rd Degree 4 ATTEMPTS 750.145N3 Vulnerable Adult Abuse - 3rd Degree 2 Funds/Obstruct Inv. ATTEMPTS 750.145P1 Vulnerable Adult-Caregiver Commingle 2 Funds/Obstruct Inv. ATTEMPTS 750.147B Ethnic Intimidation 2 ATTEMPTS 750.157A Compounding Offenses 5 ATTEMPTS 750.157AB Conspiracy - Gamble Illegally 5 ATTEMPTS 750.157N2 Financial Transaction Device-Steal/ 4 Retain/Poss ATTEMPTS 750.157N1 Financial Transaction Device-Steal/ 4 Retain/Poss ATTEMPTS 750.157N2 Financial Transaction Device-Steal/ 4 Retain w/o Consent ATTEMPTS 750.157N2 Financial Transaction Device-Possess Fraudulent One ATTEMPTS 750.157N2 Financial Transaction Device-Possess W/Intent to Use/Sell ATTEMPTS 750.157Q Financial Transaction Device-Forge/ Alter/Counterfeit ATTEMPTS 750.157S1C Financial Transaction Device-Forge/ Alter/Counterfeit ATTEMPTS 750.157S1C Financial Transaction Device-Sale of ATTEMPTS 750.157S1C Financial Transaction Device-Obtain 2 and ATTEMPTS 750.157S1C Financial Transaction Device-Sale of ATTEMPTS 750.157V Financial Transaction Device-Sale of ATTEMPTS 750.157V Financial Transaction Device-Sale of ATTEMPTS 750.157V Financial Transaction Device-Forge/ Alter/Counterfeit ATTEMPTS 750.157V Financial Transaction Device-Forge/ ATTEMPTS 750.157W Financial Transaction Device-Forge/ ATTE				
Compiled Laws Offense Max. Penalty 750.145D2C Computer/Internet-Plan Crime w/Other 4 Max 2 - < 4 yrs ATTEMPTS 750.145D2D Computer/Internet-Plan Crime w/Other 10 Max 4 - < 10 yrs ATTEMPTS 750.145D2F Computer/Internet-Plan Crime w/Other 20 Max 15+ yrs ATTEMPTS 750.145N1 Vulnerable Adult Abuse - 1st Degree 15 ATTEMPTS 750.145N2 Vulnerable Adult Abuse - 2nd Degree 2 ATTEMPTS 750.145N3 Vulnerable Adult Abuse - 3rd Degree 3 ATTEMPTS 750.145N1 Vulnerable Adult Abuse - 3rd Degree 4 ATTEMPTS 750.145N3 Vulnerable Adult Abuse - 3rd Degree 2 Funds/Obstruct Inv. ATTEMPTS 750.145P1 Vulnerable Adult-Caregiver Commingle 2 Funds/Obstruct Inv. ATTEMPTS 750.147B Ethnic Intimidation 2 ATTEMPTS 750.157A Compounding Offenses 5 ATTEMPTS 750.157AB Conspiracy - Gamble Illegally 5 ATTEMPTS 750.157N2 Financial Transaction Device-Steal/ 4 Retain/Poss ATTEMPTS 750.157N1 Financial Transaction Device-Steal/ 4 Retain/Poss ATTEMPTS 750.157N2 Financial Transaction Device-Steal/ 4 Retain w/o Consent ATTEMPTS 750.157N2 Financial Transaction Device-Possess Fraudulent One ATTEMPTS 750.157N2 Financial Transaction Device-Possess W/Intent to Use/Sell ATTEMPTS 750.157Q Financial Transaction Device-Forge/ Alter/Counterfeit ATTEMPTS 750.157S1C Financial Transaction Device-Forge/ Alter/Counterfeit ATTEMPTS 750.157S1C Financial Transaction Device-Sale of ATTEMPTS 750.157S1C Financial Transaction Device-Obtain 2 and ATTEMPTS 750.157S1C Financial Transaction Device-Sale of ATTEMPTS 750.157V Financial Transaction Device-Sale of ATTEMPTS 750.157V Financial Transaction Device-Sale of ATTEMPTS 750.157V Financial Transaction Device-Forge/ Alter/Counterfeit ATTEMPTS 750.157V Financial Transaction Device-Forge/ ATTEMPTS 750.157W Financial Transaction Device-Forge/ ATTE				
Compiled LawsOffenseMax. Penalty750.145D2CComputer/Internet-Plan Crime w/Other Max 2 - < 4 yrs				VIOLATIONS
750.145D2C Computer/Internet-Plan Crime w/Other Max 2 - < 4 yrs ATTEMPTS 750.145D2D Computer/Internet-Plan Crime w/Other 10 Max 4 - < 10 yrs				ATTEMPTS
750.145D2C Computer/Internet-Plan Crime w/Other Max 2 - < 4 yrs ATTEMPTS 750.145D2D Computer/Internet-Plan Crime w/Other 10 Max 4 - < 10 yrs		Compiled Laws	Offense N	Max. Penalty
Max 2 - < 4 yrs	ľ	·		
750.145D2D Computer/Internet-Plan Crime w/Other Max 4 - < 10 yrs		750.145D2C		
Max 4 - < 10 yrs ATTEMPTS 750.145D2F Computer/Internet-Plan Crime w/Other 20 Max 15+ yrs ATTEMPTS 750.145N1 Vulnerable Adult Abuse - 1st Degree ATTEMPTS 15 ATTEMPTS 750.145N2 Vulnerable Adult Abuse - 2nd Degree ATTEMPTS 4 ATTEMPTS 750.145N3 Vulnerable Adult Abuse - 3rd Degree ATTEMPTS 2 ATTEMPTS 750.145N3 Vulnerable Adult-Caregiver Commingle 2 Funds/Obstruct Inv. ATTEMPTS ATTEMPTS 750.145P1 Vulnerable Adult-Caregiver Commingle 2 Funds/Obstruct Inv. ATTEMPTS ATTEMPTS 750.147B Ethnic Intimidation 2 ATTEMPTS 2 ATTEMPTS 750.157A Compounding Offenses 5 ATTEMPTS 5 ATTEMPTS 750.157AB Conspiracy - Gamble Illegally 5 ATTEMPTS 5 ATTEMPTS 750.157B2 Homicide - Solicitation of Murder ATTEMPTS LIFE ATTEMPTS 750.157N1 Financial Transaction Device-Steal/ ATTEMPTS 4 ATTEMPTS 750.157N2 Financial Transaction Device-Possess ATTEMPTS 4 ATTEMPTS 750.157N2 Financial Transaction Device-Possess WIntent to Use/Sell ATTEMPTS 4 ATTEMPTS 750.157Q Financial Transaction Device-Forge/ AITEMPTS 4 ATTEMPTS 75	ŀ	750 1/5D2D	Computer/Internet-Plan Crime w/Oth	
750.145D2F Computer/Internet-Plan Crime w/Other ATTEMPTS 20 Max 15 + yrs ATTEMPTS 750.145N1 Vulnerable Adult Abuse - 1st Degree ATTEMPTS 15 ATTEMPTS 750.145N2 Vulnerable Adult Abuse - 2nd Degree ATTEMPTS 4 ATTEMPTS 750.145N3 Vulnerable Adult Abuse - 3rd Degree ATTEMPTS 2 ATTEMPTS 750.145P1 Vulnerable Adult-Caregiver Commingle Punds/Obstruct Inv. 2 ATTEMPTS 750.147B Ethnic Intimidation Ethnic Intimidation ATTEMPTS 2 ATTEMPTS 750.157A Compounding Offenses ATTEMPTS 5 ATTEMPTS 750.157AB Conspiracy - Gamble Illegally ATTEMPTS 5 ATTEMPTS 750.157B2 Homicide - Solicitation of Murder ATTEMPTS LIFE ATTEMPTS 750.157N1 Financial Transaction Device-Steal/ Retain/Poss ATTEMPTS 4 ATTEMPTS 750.157N1 Financial Transaction Device-Possess ATTEMPTS 4 ATTEMPTS 750.157N2 Financial Transaction Device-Possess ATTEMPTS 4 ATTEMPTS 750.157D Financial Transaction Device-Possess ATTEMPTS 4 ATTEMPTS 750.157D Financial Transaction Device-Forge/ AITEMPTS 4 ATTEMPTS 750.157STC Financial Transaction Device-Forge/ AITEMPTS		750.145020		
Max 15+ yrsATTEMPTS750.145N1Vulnerable Adult Abuse - 1st Degree ATTEMPTS15 ATTEMPTS750.145N2Vulnerable Adult Abuse - 2nd Degree ATTEMPTS4 ATTEMPTS750.145N3Vulnerable Adult Abuse - 3rd Degree Funds/Obstruct Inv.2 ATTEMPTS750.145P1Vulnerable Adult-Caregiver Commingle Funds/Obstruct Inv.2 ATTEMPTS750.147BEthnic Intimidation ATTEMPTS2 ATTEMPTS750.157ACompounding Offenses ATTEMPTS5 ATTEMPTS750.157ABConspiracy - Gamble Illegally ARTEMPTS5 ATTEMPTS750.157B2Homicide - Solicitation of Murder Retain/PossLIFE ATTEMPTS750.157N1Financial Transaction Device-Steal/ Retain w/o Consent4 ATTEMPTS750.157N2Financial Transaction Device-Possess Fraudulent One4 ATTEMPTS750.157PFinancial Transaction Device-Possess W/Intent to Use/Sell4 ATTEMPTS750.157QFinancial Transaction Device-Forge/ Alter/Counterfeit4 ATTEMPTS750.157S1CFinancial Transaction Device-Forge/ Alter/Counterfeit4 ATTEMPTS750.157TFinancial Transaction Device-Sale of Goods \$500 or More4 ATTEMPTS750.157UFinancial Transaction Device-Sale of Goods or Services4 ATTEMPTS750.157VFinancial Transaction Device, False ID4 ATTEMPTS750.157WC1Financial Transaction Device-Fraud False ID5 ATTEMPTS750.157WC1Financial Transaction Device-Fraud False ID5 ATTEMPTS750.158 </th <th>ľ</th> <th>750 145D2F</th> <th></th> <th></th>	ľ	750 145D2F		
750.145N1 Vulnerable Adult Abuse - 1st Degree 15 750.145N2 Vulnerable Adult Abuse - 2nd Degree 4 750.145N3 Vulnerable Adult Abuse - 3rd Degree 2 750.145N3 Vulnerable Adult Abuse - 3rd Degree 2 ATTEMPTS 750.145N3 Vulnerable Adult-Caregiver Commingle 2 Funds/Obstruct Inv. ATTEMPTS 750.147B Ethnic Intimidation 2 ATTEMPTS 2 750.157A Compounding Offenses ATTEMPTS 750.157A Compounding Offenses ATTEMPTS 750.157B2 Homicide - Solicitation of Murder LIFE ATTEMPTS 750.157NB Financial Transaction Device-Steal/ Retain/Poss 4 ATTEMPTS 750.157N1 Financial Transaction Device-Steal/ Retain w/o Consent 4 ATTEMPTS 750.157N2 Financial Transaction Device-Possess Fraudulent One ATTEMPTS 750.157D2 Financial Transaction Device-Possess W/Intent to Use/Sell ATTEMPTS 750.157Q Financial Transaction Device-Forge/ Alter/Counterfeit A ATTEMPTS 750.157S1C Financial Transa		700.110021	-	
750.145N2 Vulnerable Adult Abuse - 2nd Degree ATTEMPTS 750.145N3 Vulnerable Adult Abuse - 3rd Degree 2 ATTEMPTS 750.145N3 Vulnerable Adult Abuse - 3rd Degree 2 ATTEMPTS 750.145N3 Vulnerable Adult-Caregiver Commingle 2 Funds/Obstruct Inv. ATTEMPTS 750.147B Ethnic Intimidation 2 ATTEMPTS 750.157A Compounding Offenses 5 ATTEMPTS 750.157AB Conspiracy - Gamble Illegally 5 ATTEMPTS 750.157AB Conspiracy - Gamble Illegally 5 ATTEMPTS 750.157B2 Homicide - Solicitation of Murder LIFE ATTEMPTS 750.157N1 Financial Transaction Device-Steal/ Retain/Poss ATTEMPTS 750.157N1 Financial Transaction Device-Steal/ A ATTEMPTS 750.157N2 Financial Transaction Device-Possess 4 Fraudulent One ATTEMPTS 750.157P Financial Transaction Device-Possess 4 WIntent to Use/Sell ATTEMPTS 750.1570 Financial Transaction Device-Illegal A Sale/Use AITEMPTS 750.157S1C Financial Transaction Device-Forge/ Alter/Counterfeit ATTEMPTS 750.157T Financial Transaction Device-Obtain 2 Goods \$500 or More ATTEMPTS 750.157T Financial Transaction Device-Sale of Goods or Services ATTEMPTS 750.157U Financial Transaction Device-Sale of Goods or Services ATTEMPTS 750.157V Financial Transaction Device-Forge/ ATTEMPTS 750.157V Financial Transaction Device-Fraud ATTEMPTS 750.157W Financial Transaction Device-Fraud 5 False ID ATTEMPTS 750.157W1C1 Financial Transaction Device-Fraud 5 \$1,000 - < \$20,000 ATTEMPTS 750.158		750.145N1		
750.145N2 Vulnerable Adult Abuse - 2nd Degree ATTEMPTS 750.145N3 Vulnerable Adult Abuse - 3rd Degree Eunds/Obstruct Inv. 2 ATTEMPTS 750.145P1 Vulnerable Adult-Caregiver Commingle 2 Funds/Obstruct Inv. 2 ATTEMPTS 750.147B Ethnic Intimidation 2 ATTEMPTS 750.157A Compounding Offenses 5 ATTEMPTS 750.157AB Conspiracy - Gamble Illegally 5 ATTEMPTS 750.157B2 Homicide - Solicitation of Murder ATTEMPTS 750.157N Financial Transaction Device-Steal/ Retain/Poss ATTEMPTS 750.157N1 Financial Transaction Device-Steal/ Retain w/o Consent ATTEMPTS 750.157N2 Financial Transaction Device-Possess Fraudulent One ATTEMPTS 750.157P Financial Transaction Device-Possess W/Intent to Use/Sell ATTEMPTS 750.157Q Financial Transaction Device-Forge/ Alter/Counterfeit ATTEMPTS 750.157S1C Financial Transaction Device-Forge/ Alter/Counterfeit ATTEMPTS 750.157T Financial Transaction Device-Sale of Goods or Services ATTEMPTS 750.157U Financial Transaction Device-Sale of Goods or Services ATTEMPTS 750.157V Financial Transaction Device-Fraud False ID ATTEMPTS 750.157W1C1 Financial Transaction Device-Fraud Shoot Services ATTEMPTS		700.110111	valiforable Maart Mouse 13t Dogree	
T50.145N3 Vulnerable Adult Abuse - 3rd Degree 2 ATTEMPTS 750.145P1 Vulnerable Adult-Caregiver Commingle 2 Funds/Obstruct Inv. ATTEMPTS 750.147B Ethnic Intimidation 2 ATTEMPTS 750.157A Compounding Offenses 5 ATTEMPTS 750.157AB Conspiracy - Gamble Illegally 5 ATTEMPTS 750.157B2 Homicide - Solicitation of Murder ATTEMPTS 750.157N Financial Transaction Device-Steal/ Retain/Poss ATTEMPTS 750.157N1 Financial Transaction Device-Steal/ Retain w/o Consent ATTEMPTS 750.157N2 Financial Transaction Device-Possess 4 Fraudulent One ATTEMPTS 750.157P Financial Transaction Device-Possess 4 WIntent to Use/Sell ATTEMPTS 750.157Q Financial Transaction Device-Illegal Sale/Use ATTEMPTS 750.157S1C Financial Transaction Device-Forge/ Alter/Counterfeit ATTEMPTS 750.157S1C Financial Transaction Device-Obtain Goods \$500 or More ATTEMPTS 750.157T Financial Transaction Device-Sale of Goods Services ATTEMPTS 750.157U Financial Transaction Device-Sale of Goods Services ATTEMPTS 750.157V Financial Transaction Device, 4 Overcharging ATTEMPTS 750.157V Financial Transaction Device, 4 False ID ATTEMPTS 750.157W1C1 Financial Transaction Device-Fraud \$1,000 - < \$20,000 ATTEMPTS 750.158 Sodomy 15	ľ	750 145N2	Vulnerable Adult Abuse - 2nd Degree	
TSO.145P1 Vulnerable Adult-Caregiver Commingle 2 Funds/Obstruct Inv. ATTEMPTS 750.147B Ethnic Intimidation 2 ATTEMPTS 750.157A Compounding Offenses 5 ATTEMPTS 750.157AB Conspiracy - Gamble Illegally 5 ATTEMPTS 750.157B2 Homicide - Solicitation of Murder LIFE ATTEMPTS 750.157N Financial Transaction Device-Steal/ Retain/Poss ATTEMPTS 750.157N1 Financial Transaction Device-Steal/ Retain w/o Consent ATTEMPTS 750.157N2 Financial Transaction Device-Possess Fraudulent One ATTEMPTS 750.157P Financial Transaction Device-Possess 4 W/Intent to Use/Sell ATTEMPTS 750.157D Financial Transaction Device-Illegal A ATTEMPTS 750.157C Financial Transaction Device-Forge/ Alter/Counterfeit ATTEMPTS 750.157S1C Financial Transaction Device-Obtain Goods \$500 or More ATTEMPTS 750.157T Financial Transaction Device-Sale of Goods or Services ATTEMPTS 750.157U Financial Transaction Device-Sale of Goods or Services ATTEMPTS 750.157V Financial Transaction Device-Sale of Goods or Services ATTEMPTS 750.157V Financial Transaction Device-Forge/ ATTEMPTS 750.157V Financial Transaction Device, ATTEMPTS 750.157V Financial Transaction Device, ATTEMPTS 750.157W1C1 Financial Transaction Device-Fraud SI,000 - < \$20,000 ATTEMPTS 750.158 Sodomy 15		700.110142	valiforable Maart Modes 2 Ha Begree	
TSO.145P1 Vulnerable Adult-Caregiver Commingle 2 Funds/Obstruct Inv. ATTEMPTS 750.147B Ethnic Intimidation 2 ATTEMPTS 750.157A Compounding Offenses 5 ATTEMPTS 750.157AB Conspiracy - Gamble Illegally 5 ATTEMPTS 750.157B2 Homicide - Solicitation of Murder LIFE ATTEMPTS 750.157N Financial Transaction Device-Steal/ Retain/Poss ATTEMPTS 750.157N1 Financial Transaction Device-Steal/ Retain w/o Consent ATTEMPTS 750.157N2 Financial Transaction Device-Possess Fraudulent One ATTEMPTS 750.157P Financial Transaction Device-Possess 4 W/Intent to Use/Sell ATTEMPTS 750.157D Financial Transaction Device-Illegal A ATTEMPTS 750.157C Financial Transaction Device-Forge/ Alter/Counterfeit ATTEMPTS 750.157S1C Financial Transaction Device-Obtain Goods \$500 or More ATTEMPTS 750.157T Financial Transaction Device-Sale of Goods or Services ATTEMPTS 750.157U Financial Transaction Device-Sale of Goods or Services ATTEMPTS 750.157V Financial Transaction Device-Sale of Goods or Services ATTEMPTS 750.157V Financial Transaction Device-Forge/ ATTEMPTS 750.157V Financial Transaction Device, ATTEMPTS 750.157V Financial Transaction Device, ATTEMPTS 750.157W1C1 Financial Transaction Device-Fraud SI,000 - < \$20,000 ATTEMPTS 750.158 Sodomy 15		750.145N3	Vulnerable Adult Abuse - 3rd Degree	2
Funds/Obstruct Inv. ATTEMPTS 750.147B Ethnic Intimidation 2 ATTEMPTS 750.157A Compounding Offenses 5 ATTEMPTS 750.157AB Conspiracy - Gamble Illegally 5 ATTEMPTS 750.157B2 Homicide - Solicitation of Murder LIFE ATTEMPTS 750.157N Financial Transaction Device-Steal/ Retain/Poss ATTEMPTS 750.157N1 Financial Transaction Device-Steal/ Retain W/o Consent ATTEMPTS 750.157N2 Financial Transaction Device-Possess 4 Fraudulent One ATTEMPTS 750.157P Financial Transaction Device-Possess 4 W/Intent to Use/Sell ATTEMPTS 750.157Q Financial Transaction Device-Illegal Sale/Use AITEMPTS 750.157R Financial Transaction Device-Forge/ Alter/Counterfeit ATTEMPTS 750.157S1C Financial Transaction Device-Obtain Goods \$500 or More ATTEMPTS 750.157T Financial Transaction Device-Sale of Goods \$500 or More ATTEMPTS 750.157V Financial Transaction Device, 4 Covercharging ATTEMPTS 750.157V Financial Transaction Device, 4 False ID ATTEMPTS 750.157W1C1 Financial Transaction Device-Fraud \$1,000 - < \$20,000 ATTEMPTS 750.158 Sodomy 15		, 00	vamorable ridant ribace or a Bogree	
Funds/Obstruct Inv. ATTEMPTS 750.147B Ethnic Intimidation 2 ATTEMPTS 750.157A Compounding Offenses 5 ATTEMPTS 750.157AB Conspiracy - Gamble Illegally 5 ATTEMPTS 750.157B2 Homicide - Solicitation of Murder LIFE ATTEMPTS 750.157N Financial Transaction Device-Steal/ Retain/Poss ATTEMPTS 750.157N1 Financial Transaction Device-Steal/ Retain w/o Consent ATTEMPTS 750.157N2 Financial Transaction Device-Possess 4 Fraudulent One ATTEMPTS 750.157P Financial Transaction Device-Possess 4 W/Intent to Use/Sell ATTEMPTS 750.157Q Financial Transaction Device-Illegal Sale/Use AITEMPTS 750.157R Financial Transaction Device-Forge/ Alter/Counterfeit ATTEMPTS 750.157S1C Financial Transaction Device-Obtain Goods \$500 or More ATTEMPTS 750.157T Financial Transaction Device-Sale of Goods \$500 or More ATTEMPTS 750.157V Financial Transaction Device, 4 Covercharging ATTEMPTS 750.157V Financial Transaction Device, 4 False ID ATTEMPTS 750.157W1C1 Financial Transaction Device-Fraud \$1,000 - < \$20,000 ATTEMPTS 750.158 Sodomy 15		750.145P1	Vulnerable Adult-Caregiver Comming	ıle 2
750.147B Ethnic Intimidation 2 750.157A Compounding Offenses 5 750.157AB Conspiracy - Gamble Illegally 5 750.157B2 Homicide - Solicitation of Murder LIFE ATTEMPTS 750.157N Financial Transaction Device-Steal/Retain /Poss 4 750.157N1 Financial Transaction Device-Steal/Retain w/o Consent 4 750.157N2 Financial Transaction Device-Possess Fraudulent One 4 750.157P Financial Transaction Device-Possess W/Intent to Use/Sell ATTEMPTS 750.157Q Financial Transaction Device-Possess W/Intent to Use/Sell ATTEMPTS 750.157Q Financial Transaction Device-Illegal Sale/Use ATTEMPTS 750.157R Financial Transaction Device-Forge/Alter/Counterfeit ATTEMPTS 750.157S1C Financial Transaction Device-Obtain Goods \$500 or More ATTEMPTS 750.157T Financial Transaction Device-Sale of Goods or Services ATTEMPTS 750.157U Financial Transaction Device, ATTEMPTS 750.157V Financial Transaction Device, Fraud \$1,000 - < \$20,000			9	·
750.157A Compounding Offenses 5 ATTEMPTS 750.157AB Conspiracy - Gamble Illegally 5 ATTEMPTS 750.157B2 Homicide - Solicitation of Murder LIFE ATTEMPTS 750.157N Financial Transaction Device-Steal/ 4 Retain/Poss ATTEMPTS 750.157N1 Financial Transaction Device-Steal/ 4 Retain w/o Consent ATTEMPTS 750.157N2 Financial Transaction Device-Possess 4 Fraudulent One ATTEMPTS 750.157P Financial Transaction Device-Possess 4 W/Intent to Use/Sell ATTEMPTS 750.157Q Financial Transaction Device-Illegal Sale/Use ATTEMPTS 750.157R Financial Transaction Device-Forge/ Alter/Counterfeit ATTEMPTS 750.157S1C Financial Transaction Device-Obtain Goods \$500 or More ATTEMPTS 750.157T Financial Transaction Device-Sale of Goods or Services ATTEMPTS 750.157U Financial Transaction Device, 4 Overcharging ATTEMPTS 750.157V Financial Transaction Device, 4 False ID ATTEMPTS 750.158 Sodomy 15		750.147B		2
750.157AB Conspiracy - Gamble Illegally 750.157B2 Homicide - Solicitation of Murder 750.157N Financial Transaction Device-Steal/ Retain/Poss ATTEMPTS 750.157N1 Financial Transaction Device-Steal/ Retain w/o Consent ATTEMPTS 750.157N2 Financial Transaction Device-Possess Fraudulent One ATTEMPTS 750.157P Financial Transaction Device-Possess w/Intent to Use/Sell ATTEMPTS 750.157Q Financial Transaction Device-Illegal Sale/Use ATTEMPTS 750.157R Financial Transaction Device-Forge/ Alter/Counterfeit ATTEMPTS 750.157S1C Financial Transaction Device-Obtain Goods \$500 or More ATTEMPTS 750.157T Financial Transaction Device-Sale of Goods or Services ATTEMPTS 750.157U Financial Transaction Device, Overcharging ATTEMPTS 750.157V Financial Transaction Device, False ID ATTEMPTS 750.158 Sodomy 15				ATTEMPTS
750.157AB Conspiracy - Gamble Illegally 750.157B2 Homicide - Solicitation of Murder 750.157N Financial Transaction Device-Steal/ Retain/Poss ATTEMPTS 750.157N1 Financial Transaction Device-Steal/ Retain w/o Consent ATTEMPTS 750.157N2 Financial Transaction Device-Possess Fraudulent One ATTEMPTS 750.157P Financial Transaction Device-Possess w/Intent to Use/Sell ATTEMPTS 750.157Q Financial Transaction Device-Illegal Sale/Use ATTEMPTS 750.157R Financial Transaction Device-Forge/ Alter/Counterfeit ATTEMPTS 750.157S1C Financial Transaction Device-Obtain Goods \$500 or More ATTEMPTS 750.157T Financial Transaction Device-Sale of Goods or Services ATTEMPTS 750.157U Financial Transaction Device, Overcharging ATTEMPTS 750.157V Financial Transaction Device, False ID ATTEMPTS 750.158 Sodomy 15		750.157A	Compounding Offenses	5
750.157B2 Homicide - Solicitation of Murder Tol. 157B2 Homicide - Solicitation of Murder Tol. 157B2 Financial Transaction Device-Steal/ Retain/Poss ATTEMPTS Tol. 157N1 Financial Transaction Device-Steal/ Retain w/o Consent ATTEMPTS Tol. 157N2 Financial Transaction Device-Possess Fraudulent One ATTEMPTS Tol. 157P Financial Transaction Device-Possess w/Intent to Use/Sell ATTEMPTS Tol. 157Q Financial Transaction Device-Illegal Sale/Use ATTEMPTS Tol. 157R Financial Transaction Device-Forge/ Alter/Counterfeit ATTEMPTS Tol. 157S1C Financial Transaction Device-Obtain Goods \$500 or More ATTEMPTS Tol. 157T Financial Transaction Device-Sale of Goods or Services ATTEMPTS Tol. 157U Financial Transaction Device, 4 Overcharging ATTEMPTS Tol. 157V Financial Transaction Device, 4 False ID ATTEMPTS Tol. 157W1C1 Financial Transaction Device-Fraud \$1,000 - < \$20,000 ATTEMPTS Tol. 158 Sodomy 15			, , , , , , , , , , , , , , , , , , ,	ATTEMPTS
750.157B2 Homicide - Solicitation of Murder Tol. 157B2 Homicide - Solicitation of Murder Tol. 157B2 Financial Transaction Device-Steal/ Retain/Poss ATTEMPTS Tol. 157N1 Financial Transaction Device-Steal/ Retain w/o Consent ATTEMPTS Tol. 157N2 Financial Transaction Device-Possess Fraudulent One ATTEMPTS Tol. 157P Financial Transaction Device-Possess w/Intent to Use/Sell ATTEMPTS Tol. 157Q Financial Transaction Device-Illegal Sale/Use ATTEMPTS Tol. 157R Financial Transaction Device-Forge/ Alter/Counterfeit ATTEMPTS Tol. 157S1C Financial Transaction Device-Obtain Goods \$500 or More ATTEMPTS Tol. 157T Financial Transaction Device-Sale of Goods or Services ATTEMPTS Tol. 157U Financial Transaction Device, 4 Overcharging ATTEMPTS Tol. 157V Financial Transaction Device, 4 False ID ATTEMPTS Tol. 157W1C1 Financial Transaction Device-Fraud \$1,000 - < \$20,000 ATTEMPTS Tol. 158 Sodomy 15		750.157AB	Conspiracy - Gamble Illegally	5
ATTEMPTS 750.157N Financial Transaction Device-Steal/ Retain/Poss ATTEMPTS 750.157N1 Financial Transaction Device-Steal/ Retain w/o Consent ATTEMPTS 750.157N2 Financial Transaction Device-Possess Fraudulent One ATTEMPTS 750.157P Financial Transaction Device-Possess w/Intent to Use/Sell ATTEMPTS 750.157Q Financial Transaction Device-Illegal Sale/Use ATTEMPTS 750.157R Financial Transaction Device-Forge/ Alter/Counterfeit ATTEMPTS 750.157S1C Financial Transaction Device-Obtain Goods \$500 or More ATTEMPTS 750.157T Financial Transaction Device-Sale of Goods or Services ATTEMPTS 750.157U Financial Transaction Device, 4 Overcharging ATTEMPTS 750.157V Financial Transaction Device, 4 False ID ATTEMPTS 750.157W1C1 Financial Transaction Device-Fraud \$1,000 - < \$20,000 ATTEMPTS 750.158 Sodomy 15				ATTEMPTS
ATTEMPTS 750.157N Financial Transaction Device-Steal/ Retain/Poss ATTEMPTS 750.157N1 Financial Transaction Device-Steal/ Retain w/o Consent ATTEMPTS 750.157N2 Financial Transaction Device-Possess Fraudulent One ATTEMPTS 750.157P Financial Transaction Device-Possess w/Intent to Use/Sell ATTEMPTS 750.157Q Financial Transaction Device-Illegal Sale/Use ATTEMPTS 750.157R Financial Transaction Device-Forge/ Alter/Counterfeit ATTEMPTS 750.157S1C Financial Transaction Device-Obtain Goods \$500 or More ATTEMPTS 750.157T Financial Transaction Device-Sale of Goods or Services ATTEMPTS 750.157U Financial Transaction Device, 4 Overcharging ATTEMPTS 750.157V Financial Transaction Device, 4 False ID ATTEMPTS 750.157W1C1 Financial Transaction Device-Fraud \$1,000 - < \$20,000 ATTEMPTS 750.158 Sodomy 15		750.157B2	Homicide - Solicitation of Murder	LIFE
Retain/Poss ATTEMPTS 750.157N1 Financial Transaction Device-Steal/ Retain w/o Consent ATTEMPTS 750.157N2 Financial Transaction Device-Possess 4 Fraudulent One ATTEMPTS 750.157P Financial Transaction Device-Possess 4 W/Intent to Use/Sell ATTEMPTS 750.157Q Financial Transaction Device-Illegal 5ale/Use ATTEMPTS 750.157R Financial Transaction Device-Forge/Alter/Counterfeit ATTEMPTS 750.157S1C Financial Transaction Device-Obtain Goods \$500 or More ATTEMPTS 750.157T Financial Transaction Device-Sale of Goods or Services ATTEMPTS 750.157U Financial Transaction Device, 4 Overcharging ATTEMPTS 750.157V Financial Transaction Device, 4 False ID ATTEMPTS 750.157W1C1 Financial Transaction Device-Fraud \$1,000 - < \$20,000 ATTEMPTS 750.158 Sodomy 15				ATTEMPTS
750.157N1 Financial Transaction Device-Steal/ Retain w/o Consent ATTEMPTS 750.157N2 Financial Transaction Device-Possess 4 Fraudulent One ATTEMPTS 750.157P Financial Transaction Device-Possess 4 W/Intent to Use/Sell ATTEMPTS 750.157Q Financial Transaction Device-Illegal 5ale/Use ATTEMPTS 750.157R Financial Transaction Device-Forge/Alter/Counterfeit ATTEMPTS 750.157S1C Financial Transaction Device-Obtain Goods \$500 or More ATTEMPTS 750.157T Financial Transaction Device-Sale of Goods or Services ATTEMPTS 750.157U Financial Transaction Device, 4 Overcharging ATTEMPTS 750.157V Financial Transaction Device, 4 False ID ATTEMPTS 750.157W1C1 Financial Transaction Device-Fraud \$1,000 - < \$20,000 ATTEMPTS 750.158 Sodomy 15		750.157N	Financial Transaction Device-Steal/	4
Retain w/o Consent ATTEMPTS 750.157N2 Financial Transaction Device-Possess 4 Fraudulent One ATTEMPTS 750.157P Financial Transaction Device-Possess 4 w/Intent to Use/Sell ATTEMPTS 750.157Q Financial Transaction Device-Illegal 5ale/Use ATTEMPTS 750.157R Financial Transaction Device-Forge/Alter/Counterfeit ATTEMPTS 750.157S1C Financial Transaction Device-Obtain Goods \$500 or More ATTEMPTS 750.157T Financial Transaction Device-Sale of Goods or Services ATTEMPTS 750.157U Financial Transaction Device, 4 Overcharging ATTEMPTS 750.157V Financial Transaction Device, 4 False ID ATTEMPTS 750.157W1C1 Financial Transaction Device-Fraud \$1,000 - < \$20,000 ATTEMPTS 750.158 Sodomy 15			Retain/Poss	ATTEMPTS
750.157N2 Financial Transaction Device-Possess 4 Fraudulent One ATTEMPTS 750.157P Financial Transaction Device-Possess 4 W/Intent to Use/Sell ATTEMPTS 750.157Q Financial Transaction Device-Illegal 5ale/Use ATTEMPTS 750.157R Financial Transaction Device-Forge/Alter/Counterfeit ATTEMPTS 750.157S1C Financial Transaction Device-Obtain Goods \$500 or More ATTEMPTS 750.157T Financial Transaction Device-Sale of Goods or Services ATTEMPTS 750.157U Financial Transaction Device, 4 Overcharging ATTEMPTS 750.157V Financial Transaction Device, 4 False ID ATTEMPTS 750.157W1C1 Financial Transaction Device-Fraud \$1,000 - < \$20,000 ATTEMPTS 750.158 Sodomy 15		750.157N1	Financial Transaction Device-Steal/	4
Fraudulent One ATTEMPTS 750.157P Financial Transaction Device-Possess 4 w/Intent to Use/Sell ATTEMPTS 750.157Q Financial Transaction Device-Illegal Sale/Use ATTEMPTS 750.157R Financial Transaction Device-Forge/Alter/Counterfeit ATTEMPTS 750.157S1C Financial Transaction Device-Obtain Goods \$500 or More ATTEMPTS 750.157T Financial Transaction Device-Sale of Goods or Services ATTEMPTS 750.157U Financial Transaction Device, 4 Overcharging ATTEMPTS 750.157V Financial Transaction Device, 4 False ID ATTEMPTS 750.157W1C1 Financial Transaction Device-Fraud \$1,000 - < \$20,000 ATTEMPTS 750.158 Sodomy 15			Retain w/o Consent	ATTEMPTS
750.157P Financial Transaction Device-Possess 4 w/Intent to Use/Sell ATTEMPTS 750.157Q Financial Transaction Device-Illegal Sale/Use ATTEMPTS 750.157R Financial Transaction Device-Forge/Alter/Counterfeit ATTEMPTS 750.157S1C Financial Transaction Device-Obtain Goods \$500 or More ATTEMPTS 750.157T Financial Transaction Device-Sale of Goods or Services ATTEMPTS 750.157U Financial Transaction Device, 4 Overcharging ATTEMPTS 750.157V Financial Transaction Device, 4 False ID ATTEMPTS 750.157W1C1 Financial Transaction Device-Fraud \$1,000 - < \$20,000 ATTEMPTS 750.158 Sodomy 15		750.157N2	Financial Transaction Device-Possess	4
w/Intent to Use/SellATTEMPTS750.157QFinancial Transaction Device-Illegal Sale/Use4 ATTEMPTS750.157RFinancial Transaction Device-Forge/ Alter/Counterfeit4 ATTEMPTS750.157S1CFinancial Transaction Device-Obtain Goods \$500 or More2 ATTEMPTS750.157TFinancial Transaction Device-Sale of Goods or Services4 ATTEMPTS750.157UFinancial Transaction Device, Overcharging4 ATTEMPTS750.157VFinancial Transaction Device, False ID4 ATTEMPTS750.157W1C1Financial Transaction Device-Fraud \$1,000 - < \$20,0005 ATTEMPTS750.158Sodomy15			Fraudulent One	ATTEMPTS
750.157Q Financial Transaction Device-Illegal Sale/Use ATTEMPTS 750.157R Financial Transaction Device-Forge/Alter/Counterfeit ATTEMPTS 750.157S1C Financial Transaction Device-Obtain Goods \$500 or More ATTEMPTS 750.157T Financial Transaction Device-Sale of Goods or Services ATTEMPTS 750.157U Financial Transaction Device, 4 Overcharging ATTEMPTS 750.157V Financial Transaction Device, 4 ATTEMPTS 750.157V Financial Transaction Device, 4 ATTEMPTS 750.157W1C1 Financial Transaction Device-Fraud \$1,000 - < \$20,000 ATTEMPTS 750.158 Sodomy 15		750.157P	Financial Transaction Device-Possess	4
Sale/Use ATTEMPTS 750.157R Financial Transaction Device-Forge/ Alter/Counterfeit 4 ATTEMPTS 750.157S1C Financial Transaction Device-Obtain Goods \$500 or More 2 ATTEMPTS 750.157T Financial Transaction Device-Sale of Goods or Services 4 ATTEMPTS 750.157U Financial Transaction Device, Overcharging 4 ATTEMPTS 750.157V Financial Transaction Device, False ID 4 ATTEMPTS 750.157W1C1 Financial Transaction Device-Fraud \$1,000 - < \$20,000 5 ATTEMPTS 750.158 Sodomy 15			w/Intent to Use/Sell	ATTEMPTS
750.157R Financial Transaction Device-Forge/ Alter/Counterfeit ATTEMPTS 750.157S1C Financial Transaction Device-Obtain Goods \$500 or More ATTEMPTS 750.157T Financial Transaction Device-Sale of Goods or Services ATTEMPTS 750.157U Financial Transaction Device, Overcharging ATTEMPTS 750.157V Financial Transaction Device, False ID ATTEMPTS 750.157W1C1 Financial Transaction Device-Fraud \$1,000 - < \$20,000 ATTEMPTS 750.158 Sodomy 15		750.157Q	Financial Transaction Device-Illegal	4
Alter/Counterfeit ATTEMPTS 750.157S1C Financial Transaction Device-Obtain Goods \$500 or More ATTEMPTS 750.157T Financial Transaction Device-Sale of Goods or Services ATTEMPTS 750.157U Financial Transaction Device, Overcharging ATTEMPTS 750.157V Financial Transaction Device, False ID ATTEMPTS 750.157W1C1 Financial Transaction Device-Fraud \$1,000 - < \$20,000 ATTEMPTS 750.158 Sodomy 15			Sale/Use	ATTEMPTS
750.157S1C Financial Transaction Device-Obtain Goods \$500 or More ATTEMPTS 750.157T Financial Transaction Device-Sale of Goods or Services ATTEMPTS 750.157U Financial Transaction Device, Overcharging ATTEMPTS 750.157V Financial Transaction Device, False ID ATTEMPTS 750.157W1C1 Financial Transaction Device-Fraud \$1,000 - < \$20,000 ATTEMPTS 750.158 Sodomy 15		750.157R	Financial Transaction Device-Forge/	4
Goods \$500 or More ATTEMPTS 750.157T Financial Transaction Device-Sale of Goods or Services 4 750.157U Financial Transaction Device, Overcharging 4 750.157V Financial Transaction Device, False ID 4 750.157W1C1 Financial Transaction Device-Fraud \$1,000 - < \$20,000 5 750.158 Sodomy 15				ATTEMPTS
750.157T Financial Transaction Device-Sale of Goods or Services ATTEMPTS 750.157U Financial Transaction Device, Overcharging ATTEMPTS 750.157V Financial Transaction Device, False ID ATTEMPTS 750.157W1C1 Financial Transaction Device-Fraud \$1,000 - < \$20,000 ATTEMPTS 750.158 Sodomy 15		750.157S1C		
Goods or Services ATTEMPTS 750.157U Financial Transaction Device, Overcharging 4 ATTEMPTS 750.157V Financial Transaction Device, False ID 4 ATTEMPTS 750.157W1C1 Financial Transaction Device-Fraud \$1,000 - < \$20,000 5 ATTEMPTS 750.158 Sodomy 15			Goods \$500 or More	ATTEMPTS
750.157U Financial Transaction Device, Overcharging 4 ATTEMPTS 750.157V Financial Transaction Device, False ID 4 ATTEMPTS 750.157W1C1 Financial Transaction Device-Fraud \$1,000 - < \$20,000 5 ATTEMPTS 750.158 Sodomy 15		750.157T	Financial Transaction Device-Sale of	4
Overcharging ATTEMPTS 750.157V Financial Transaction Device, False ID 4 750.157W1C1 Financial Transaction Device-Fraud \$1,000 - < \$20,000 5 750.158 Sodomy 15			Goods or Services	ATTEMPTS
750.157V Financial Transaction Device, False ID 4 ATTEMPTS 750.157W1C1 Financial Transaction Device-Fraud \$1,000 - < \$20,000 ATTEMPTS 750.158 Sodomy 15		750.157U	Financial Transaction Device,	4
False ID ATTEMPTS 750.157W1C1 Financial Transaction Device-Fraud \$1,000 - < \$20,000 5 750.158 Sodomy 15				ATTEMPTS
750.157W1C1 Financial Transaction Device-Fraud 5 \$1,000 - < \$20,000 ATTEMPTS 750.158 Sodomy 15		750.157V		-
\$1,000 - < \$20,000 ATTEMPTS 750.158 Sodomy 15				-
750.158 Sodomy 15		750.157W1C1		-
3				
		750.158	Sodomy	
				ATTEMPTS
750.159I1 Criminal Enterprise - Conduct 20		750.15911	Criminal Enterprise - Conduct	
ATTEMPTS				ATTEMPTS

	D	ISPOSITIO	NS	
Total	Prison 25%	Probation 48%	Jail* 18%	Other** 9%
61,134	16,574	28,707	10,685	5,168
7,303	614	4,288	1,437	964
7,303	014	4,200	1,437	904
34	15	19		
1		1		
60	42	17	1	
48	45	3		
1		1		
5	1	4		
1		1		
5	1	4		
	'			
2		2		
14	2	7	3	2
12	7	4	1	
1			1	
1		1		
5	5			
2	1	1		
1		1		
1,055	161	473	252	169
85		55	23	7
48	1	40	5	2
1	·		1	_
156	25	64	49	18
26		18	6	2
393	53	176	103	61
50	1	28	13	8
4	1	28	1	1
3		3		
1		1		
2		2		
19 3	2 2	12	4	1
10	5	3	2	
3]	1	2	
2		1	1	
43	34	8	1	
5	1	1	3	
J	'	ı '		

Page 9 of 22

			VIOLATIONS
			ATTEMPTS
	Compiled Laws	Offense	Max. Penalty
	750.15913	Criminal Enterprise - Racketeering	20
		Proceeds	ATTEMPTS
	750.159I4-A	Criminal Enterprise - Conspiracy	20 ATTEMPTS
	750.160	Dead Bodies - Disinterment and Mutilation	10 ATTEMPTS
	750.161	Desertion/Abandon/Non-Support	3 ATTEMPTS
	750.161A	Drugs/Meds - Adulterate/Misbrand/	2 ATTEMPTS
-	750.165	Substitute Child Support - Fail to Pay	4
	, 55. 155	oma Support Tall to Fay	ATTEMPTS
	750.174-B	Embezzle - Agent or Trustee	10
ı.		Over \$100	ATTEMPTS
	750.174	Embezzle - Agent or Trustee	10 ATTEMPTS
	750.1744A	Embezzle - Agent or Trustee \$1,000 - < \$20,000	5 ATTEMPTS
	750.1744B	Embezzle - Agent or Trustee \$200 -	5
ı.		< \$1,000, 2nd+ Offense	ATTEMPTS
	750.1744C	Embezzle - \$200 - < \$1,000 from No	on- 5 ATTEMPTS
	750.1745A	Profit or Charity Embezzle - Agent or Trustee \$20,000	
	, , , , , , , , , , , , , , , , , , , ,	< \$50,000	ATTEMPTS
	750.1745C	Embezzle - \$1,000 - < \$20,000 from	
		Non-Profit or Charity	ATTEMPTS
	750.1746	Embezzle - \$50,000 - < \$100,000	15 ATTEMPTS
	750.1747	Embezzle - \$100,000 or More	15 ATTEMPTS
	750.174A4A	Embezzle - Vulnerable Adult \$1,000 - < \$20,000	5 ATTEMPTS
	750.174A5A	Embezzle - Vulnerable Adult \$20,000 or More	10 ATTEMPTS
	750.175	Embezzle - Public Official	10
	750.180	Over \$50 Embezzle - Financial Institutions	ATTEMPTS 20
			ATTEMPTS
	750.1814A	Embezzle - Jointly Held Property \$1,000 - < \$20,000	5 ATTEMPTS
	750.1815A	Embezzle - Jointly Held Property \$20,000 or More	10 ATTEMPTS
	750.183-A	Escape - Aiding Prisoner - Felony	7 ATTEMPTS
	750.186A	Escape - Juvenile Facility	4 ATTEMPTS
	750.193	Escape - Prison	5 ATTEMPTS
			, ti i Livii 13

	D	ISPOSITIO	VS	
Total	Prison 25%	Probation 48%	Jail* 18%	Other** 9%
61,134	16,574	28,707	10,685	5,168
7,303	614	4,288	1,437	964
1	1			
2	1	1		
2	2			
22	3	16	3	
5			5	
1		1		
1,332	55	1,135	142	
182 2	3	152	27 2	
3		1	2	
2		1	1	
		·		
350	16	246	40	48
77	1	61	11	4
3		1	2 1	
1		1	I	
1		1		
104	32	63	9	
7	2	5		
5		5		
1 15	4	1 11		
3	4	3		
23	17	6		
25	3	21		1
4	1	2	1	'
13 2	6	6 2	1	
8		8		
13		10	1	2
1			1	1
1	1			
			_	
2	1	1	1	1
5 2	1		2 2	1
9	5	1	3	

Page 10 of 22

		VIOLATIONS ATTEMPTS
Compiled Laws	Offense M	Max. Penalty
750.1951	Escape - From Misdemeanor Jail Sentence	2 ATTEMPTS
750.1952	Escape - From Felony Jail Sentence	4 ATTEMPTS
750.1971	Escape - Awaiting Trial For Misdemeanor	2 ATTEMPTS
750.1972	Escape - Awaiting Trial for Felony	4 ATTEMPTS
750.197C-A	Assault of Prison Employee	4 ATTEMPTS
750.197C-B	Escape - From Jail Through Violence	4 ATTEMPTS
750.1993	Harboring Felons	4 ATTEMPTS
750.199A	Bond - Abscond or Forfeit	4 ATTEMPTS
750.200I1A	Harmful Devices - Unlawful Poss/Use	e 15 ATTEMPTS
750.200J1A-A	Harmful Devices - Imitation/ Irritants Unlawful Poss/Use	s 5 ATTEMPTS
750.204A	Explosive Send w/Intent to Frighten	5 ATTEMPTS
750.2072A	Explosives - Place Near Property	15 ATTEMPTS
750.2072B	Explosives - Place Near Property Cause Property Damage	20 ATTEMPTS
750.209-B	Explosives - Place w/Intent to Alarm	5 ATTEMPTS
750.2091B	Explosives - Place w/Intent to Injure Cause Prop. Damage	20 ATTEMPTS
750.2102A	Explosives - Poss Bomb w/ Unlawful Intent	15 ATTEMPTS
750.2102C	Explosives-Poss Bomb w/Unlawful In Cause Physical Injury	tent 25 ATTEMPTS
750.211A2A-A	Exposives-Mfg/Poss Molotov Cocktail	
750.211A2A	Exposives-Mfg/Poss Explosive/Other w/Malicious Intent	15 ATTEMPTS
750.211A2B	Exposives-Mfg/Poss Molotov Cocktail Other w/Property Damage	
750.213	Extortion	20 ATTEMPTS
750.2153	Impersonate Peace Officer to Commit Crime	4 ATTEMPTS
750.218-B	False Pretenses - Over \$100	10 ATTEMPTS
750.2184A	False Pretenses - \$1,000 - < \$20,000	

DISPOSITIONS				
Total	Prison	Probation	Jail*	Other**
(4.404	25%	48%	18%	9%
61,134 7,303	16,574 614	28,707 4,288	10,685 1,437	5,168 964
7,303	014	4,200	1,437	904
12	1	5	6	
20 6	6 2	7 1	7	
4	1	1	1	1
11	6	1	4	
<u>2</u> 71	1 40	15	1 15	1
5	4		1	·
2	2			
18	1	11	3	3
7 73	15	30	3 27	1
21	2	9	10	'
1		1		
6	3	2	1	
2		1		1
5		1	1	3
1		1		
6		3		3
4	4			
1	1			
1	1			
6	2	3		1
6	5			1
1 4	2	2		1
1		1		
19	16	2	1	
1	1			
5	2	2	1	
1		1		
235	55	135	37	8
29	2	17	9	1

Page 11 of 22

		VIOLATIONS
		ATTEMPTS
Compiled Laws	s Offense	Max. Penalty
750.2184B	False Pretenses - \$200 - < \$1,000,	5
	2nd Offense	ATTEMPTS
750.2185A	False Pretenses - \$20,000 or More	10 ATTEMPTS
750.2185B	False Pretenses - \$1,000 - < \$20,00	
	3rd+ Offense	ATTEMPTS
750.219A2C1	Telecommunications - Avoid Paymer	
	\$1,000 - < \$20,000	ATTEMPTS
750.219E	Financial Institution - Unauthorized	
750 0044 A	Credit Application	ATTEMPTS
750.2241-A	Weapons - Dangerous Weapon, Misc.	5 ATTEMPTS
750.2241-B	Weapons - Dangerous Weapon,	5
730.2241-6	Gas Ejecting Device	ATTEMPTS
750.224A	Weapons - Taser, Poss or Sale	4
		ATTEMPTS
750.224B	Weapons - Firearms, Short-Barrel	5 ATTEMPTS
750 00400	Shotgun/Rifle	
750.224D2	Weapons - Dangerous Weapon,	2 ATTEMPTS
750.224F	Self-Defense Spray Weapons - Firearms, Poss	5
750.2246	by Felon	ATTEMPTS
750.226	Weapons - Dangerous Weapon,	5
730.220	Carry w/Unlawful Intent	ATTEMPTS
750.227	Weapons - Carry Concealed	5
	,	ATTEMPTS
750.227B-A	Weapons - Felony Firearm	2
		ATTEMPTS
750.227B-B	Weapons - Felony Firearm,	5
	2nd Offense	ATTEMPTS
750.227B-C	Weapons - Felony Firearm,	10
	3rd Offense	ATTEMPTS
750.227B	Weapons - Felony Firearm	10
750 0070		ATTEMPTS
750.227C	Weapons - Firearms, Possess	2 ATTEMPTS
750 2275	Rody Armor, Wear During Violent	
750.227F	Body Armor - Wear During Violent Crime	4 ATTEMPTS
750.227G9A	Weapons - Body Armor - Possess/	4
730.227G7A	Use By Violent Felon	ATTEMPTS
750.230	Weapons - Firearms, Alter	2
	ID Marks	ATTEMPTS
750.234A	Weapons - Firearms, Discharge	4
	from Vehicle	ATTEMPTS
750.234B	Weapons - Firearms, Discharge	4
	in/at Bldg.	ATTEMPTS
750.234C	Weapons - Firearms, Discharge at	4
	Emergency/Police Vehicle	ATTEMPTS

	D	ISPOSITIO	NS	
Total	Prison 25%	Probation 48%	Jail* 18%	Other** 9%
61,134	16,574	28,707	10,685	5,168
7,303	614	4,288	1,437	964
2		2		
76 7	20 1	49 4	4 2	3
1			1	
1			1	
7	1	5	1	
66 24	5	25 11	23 6	13 7
2	1			1
25		16	6	3
19		12	5	2
76	20	31	14	11
11 8		6 3	3 4	1
	474			
841 27	471 2	262 12	106 13	2
101 5	38	33 5	17	13
1,239	259	549	220	211
807	3	460	107	237
568	470	29	2	67
29	29			
1	1			
2				2
73	5	42	21	5
1		1		
5	3		2	
4	2		1	1
25 2	8	12 2	1	4
59 4	34	13 2	5 2	7
1	1			

Page 12 of 22

			VIOLATIONS
			ATTEMPTS
	Compiled Laws	Offense	Max. Penalty
	750.2373	Weapons - Firearms, Discharge	5
	750.2373	OUIL Cause Impairment	ATTEMPTS
	750.248	Forgery	14
	730.246	rorgery	ATTEMPTS
	750.248A	Financial Transaction Device,	4
	750.240A	Utter & Publish	ATTEMPTS
	750.249	Utter & Publish	14
	750.249	otter & rubiisii	ATTEMPTS
	750.249A	Financial Transaction Device,	4
	750.247A	Forgery	ATTEMPTS
	750.250	Forge State Warrant	7.112.011.13
	730.230	Torge State Warrant	ATTEMPTS
	750.251	Forge Bank Bills/Promissory	7.112.011.13
	750.251	Notes	ATTEMPTS
	750.252	Utter & Publish - Poss Counterfeit	7
	750.252	Note w/Intent	ATTEMPTS
	750.253	Utter & Publish - Counterfeit	5
	750.253		attempts
	750.054	Bills/Note	
	750.254	Utter & Publish - Poss Counterfeit	5 ATTEMPTS
	750 255	Bank/State/Bills	
	750.255	Counterfeiting - Possess Tools	10 ATTEMPTS
	750.270	Countantaiting Coins/Door F	
	750.260	Counterfeiting - Coins/Poss 5	LIFE ATTEMPTS
-	750.071	or More	
	750.261	Counterfeiting - Coins/Poss Less	10 ATTEMPTS
	750.0700	Than 5	
	750.2633	Counterfeiting - Del/Poss w/False	5 ATTEMPTS
ŀ	750,000	ID Marks Felony	
	750.280	Fraud - Common Law	10
	750000	5	ATTEMPTS
	750.282	Public Utility - Fraudulent Use	4
	750 00	5.11	ATTEMPTS
	750.282B	Public Utility - Fraudulent Use	4
		Over \$50	ATTEMPTS
	750.285	Obtain Personal Identity Info	5
		w/o Permission	ATTEMPTS
	750.300A1B	Food Stamps - Fraud > \$250 - < \$7	
			ATTEMPTS
	750.300A1C	Food Stamps - Fraud Over \$1,000	10
			ATTEMPTS
	750.303-A	Gambling House - Maintain for Gain	
			ATTEMPTS
	750.303-B	Gambling House - Permit for Gain	2
			ATTEMPTS
	750.303	Gambling House/Crane Games	5
			ATTEMPTS
	750.316-A	Homicide - Murder 1st Degree,	LIFE
		Premeditated	ATTEMPTS
_			

Total		DICDOCITIONS				
61,134 16,574 28,707 10,685 5,168 7,303 614 4,288 1,437 964 1 1 1 1 1 273 91 130 40 12 1 19 3 4 12 1 1 19 3 4 12 1		DISPOSITIONS				
61,134 7,303 16,574 614 28,707 4,288 10,685 1,437 5,168 964 1 1 1 273 19 3 91 4 4 2 2 1 1 1 1 1 1 1 1 1 1 1 1 2 130 4 4 1 2 2 2 2 2 3 3 4 1 4 4 4 4 <b< td=""><td>Total</td><td>I</td><td></td><td></td><td></td></b<>	Total	I				
7,303 614 4,288 1,437 964 1 1 1 1 273 91 130 40 12 19 3 4 12 2 4 2 2 2 1 1,964 446 871 459 188 45 1						
1 1 1 273 91 130 40 12 19 3 4 12 1 1 1 1 1 1 1,964 446 871 459 188 45 1 1 1 1 1 1 1 2 1	61,134	16,574	28,707	10,685	5,168	
1 1 1 273 91 130 40 12 19 3 4 12 1 1 1 1 1 1 1,964 446 871 459 188 45 1 1 1 1 1 1 1 2 1	7,303	614		1,437	964	
273 91 130 40 12 4 2 2 2 1,964 446 871 459 188 458 23 272 118 45 1 1 1 1 1 2 1 1 1 1 5 1 2 2 64 11 20 18 15 7 5 2 2 12 3 5 2 2 1 1 1 1 5 1 4 1 1 4 2 2 1 1 1 1 1 1 1 4 2 2 1 1 1 1 1 1 1 4 4 4 4 4 1 1 1 1 1 7 7 7 4 4 4 1 1 1 1	ĺ		,	·		
19 3 4 12 4 2 2 2 1,964 446 871 459 188 458 23 272 118 45 1 1 1 1 1 1 1 1 1 1 2 1 1 1 1 5 1 2 2 2 64 11 20 18 15 7 5 2 2 2 12 3 5 2 2 2 1 1 1 1 4 2 2 1 1 1 1 1 1 1 4 4 2 2 2 11 1 1 1 1 7 1 5 1 1 1 8 7 1 1 1 1 1 10 6 2 2 2 1	1		1			
19 3 4 12 4 2 2 2 1,964 446 871 459 188 458 23 272 118 45 1 1 1 1 1 1 1 1 1 1 2 1 1 1 1 5 1 2 2 2 64 11 20 18 15 7 5 2 2 2 12 3 5 2 2 2 1 1 1 1 4 2 2 1 1 1 1 1 1 1 4 4 2 2 2 11 1 1 1 1 7 1 5 1 1 1 8 7 1 1 1 1 1 10 6 2 2 2 1						
19 3 4 12 4 2 2 2 1 1,964 446 871 459 188 458 23 272 118 45 1 1 1 1 1 1 1 1 1 1 2 1 1 1 1 5 1 2 2 2 64 11 20 18 15 7 5 2 2 2 12 3 5 2 2 2 1 1 1 1 4 2 2 2 1 1 1 1 1 1 4 4 4 4 4 1 1 1 1 1 1 1 1 1 1 1 1 1 1 1 4 4 4 4 1 1 1	273	91	130	40	12	
4 2 2 1,964 446 871 459 188 458 23 272 118 45 1	19	3	4	12		
1 1 1 1 1,964 446 871 459 188 45 1			2			
1,964 446 871 459 188 458 23 272 118 45 1 1 1 1 1 1 1 1 1 1 2 1 1 1 1 5 1 2 2 2 64 11 20 18 15 7 5 2 2 2 12 3 5 2 2 2 1 1 1 1 4 2 2 1 1 4 2 2 1 1 1 1 1 1 1 7 1 5 1 1 8 7 1 1 1 1 1 1 1 1 2 2 2 1	1		1			
458 23 272 118 45 1 <td< td=""><td></td><td>446</td><td></td><td>459</td><td>188</td></td<>		446		459	188	
1 1 1 1 1 1 2 1 1 5 1 2 2 64 11 20 18 15 7 5 2 2 12 3 5 2 2 1 1 1 1 5 1 4 1 4 2 2 1 1 1 1 1 6 6 6 1 1 1 1 1 7 1 5 1 8 7 1 1 10 6 2 2 11 1 10 1 7 7 4 4 1 1 1 1 2 2 2 2		I				
1 1 2 1 5 1 64 11 7 5 12 3 5 2 12 3 2 1 1 1 5 1 4 2 2 1 1 1 <	430	20	212	110	70	
1 1 2 1 5 1 64 11 7 5 12 3 5 2 12 3 2 1 1 1 5 1 4 2 2 1 1 1 <	1		1			
2 1 1 5 1 2 2 64 11 20 18 15 7 5 2 2 12 3 5 2 2 2 1 1 1 1 1 1 1 4 2 2 2 3 2 1 1 4 2 2 1 1 1 1 1 7 1 5 1 8 7 1 1 10 6 2 2 11 1 10 1 7 7 7 4 4 4 4 4 1 1 1 1 2 2 2 2						
5 1 2 2 64 11 20 18 15 7 5 2 2 12 3 5 2 2 2 1 1 1 1 1 1 1 4 2 2 1 3 2 1 1 4 2 2 1 1 1 1 1 7 1 5 1 8 7 1 1 10 6 2 2 11 1 10 1 7 7 7 4 4 4 4 4 1 1 1 1 2 2 2 2						
64 11 20 18 15 7 5 2 2 12 3 5 2 2 2 1 1 1 1 1 1 1 4 2 2 2 3 2 1 1 1 1 6 6 1 1 1 7 1 5 1 8 7 1 10 6 2 2 11 1 10 7 7 4 4 1 1 1 2 2	2		1	1		
64 11 20 18 15 7 5 2 2 12 3 5 2 2 2 1 1 1 1 1 1 1 4 2 2 2 3 2 1 1 1 1 6 6 1 1 1 7 1 5 1 8 7 1 10 6 2 2 11 1 10 7 7 4 4 1 1 1 2 2						
7 5 2 12 3 5 2 2 2 1 1 1 1 1 1 1 4 2 2 2 3 2 1 1 1 1 1 1 7 1 5 1 8 7 1 1 10 6 2 2 11 1 10 1 7 7 4 4 1 1 1 1 2 2 2 2	5	1	2	2		
7 5 2 12 3 5 2 2 2 1 1 1 1 1 1 1 4 2 2 2 3 2 1 1 1 1 1 1 7 1 5 1 8 7 1 1 10 6 2 2 11 1 10 1 7 7 4 4 1 1 1 1 2 2 2 2						
12 3 5 2 2 2 1 1 1 1 1 5 1 4 1 4 2 2 2 3 2 1 1 1 1 1 1 6 6 6 6 1 1 1 1 7 1 5 1 8 7 1 1 10 6 2 2 11 1 10 1 7 7 7 4 4 4 1 1 1 2 2 2	64	11	20	18	15	
2 1 1 1 1 1 5 1 4 1 4 2 2 2 3 2 1 1 1 1 6 6 1 1 1 1 7 1 5 1 8 7 1 10 6 2 2 11 1 10 7 7 4 4 1 1 2 2			5	2		
1 1 5 1 4 1 1 4 2 2 3 2 1 1 1 1 6 6 1 1 1 1 7 1 5 1 8 7 1 10 6 2 2 11 1 10 7 7 4 4 1 1 2 2	12	3	5	2	2	
5 1 4 1 1 4 2 2 3 2 1 1 1 1 6 6 1 1 1 7 1 5 1 8 7 1 10 6 2 2 11 1 10 7 7 4 4 1 1 2 2	2			1	1	
1 1 4 2 2 3 2 1 1 1 1 6 6 1 1 1 1 7 1 5 1 8 7 1 10 6 2 2 11 1 10 7 7 4 4 1 1 2 2	1			1		
1 1 4 2 2 3 2 1 1 1 1 6 6 1 1 1 1 7 1 5 1 8 7 1 10 6 2 2 11 1 10 7 7 4 4 1 1 2 2						
4 2 2 3 2 1 1 1 1 6 6 1 1 1 7 1 5 1 8 7 1 10 6 2 2 11 1 10 7 7 4 4 1 1 2 2	5	1	4			
3 2 1 1 1 1 6 6 1 1 1 7 1 5 1 8 7 1 10 6 2 2 11 1 10 7 7 7 4 4 4 1 1 1 2 2 2				1		
1 1 6 6 1 1 1 1 7 1 8 7 1 1 10 6 2 2 11 1 1 1 2 2		2				
6 6 6 1 1 1 1 1 1 1 1 1 1 1 1 1 1 1 1 1				1		
1 1 1 1 1 1 1 1 1 1 1 1 1 1 1 1 1 1 1	1		1			
1 1 1 1 1 1 1 1 1 1 1 1 1 1 1 1 1 1 1			,			
1 1 7 1 8 7 10 6 2 2	6		6			
1 1 7 1 8 7 10 6 2 2	1		1			
7 1 5 1 1 1 1 1 1 1 1 1 1 1 1 1 1 1 1 1			'	1		
8 7 1 10 6 2 2 11 1 10 7 7 4 4 1 1 2 2		1	_			
10 6 2 2 11 1 10 7 7 4 4 1 1 2 2]	5			
11 1 10 7 7 4 4 1 1 1 1 1 1 1 1 1 1 1 1 1 1 1 1						
7 7 7 4 4 1 1 1 2 2 2 2	10	6	2	2		
7 7 7 4 4 1 1 1 2 2 2 2	- 11	1	10			
4 4 1 1 1 2 2 2 2 1 1 1 1 1 1 1 1 1 1 1	11	'	10			
4 4 1 1 1 2 2 2 2 1 1 1 1 1 1 1 1 1 1 1	7		7			
1 1 2 2 2 1 2 1 1 1 1 1 1 1 1 1 1 1 1 1	′		'			
1 1 2 2 2 1 2 1 1 1 1 1 1 1 1 1 1 1 1 1	Δ		Δ			
2 2	1					
2 2	1		1			
	2		2			
64 64						
	64	64				

Page 13 of 22

			VIOLATIONS
0 "		0.55	ATTEMPTS
Compile			Max. Penalty
750.316	-B	Homicide - Felony Murder	LIFE ATTEMPTS
750.316	-C	Homicide - Open Murder, Statutory Short Form	LIFE ATTEMPTS
750.316		Homicide	LIFE ATTEMPTS
750.317		Homicide - Murder 2nd Degree	LIFE ATTEMPTS
750.317	A	Deliver Controlled Substance Cause Death	LIFE ATTEMPTS
750.321	-A	Homicide - Manslaughter, Statutory Short Form	15 ATTEMPTS
750.321	-C	Homicide - Manslaughter, Involunta	
750.321	-E	Homicide - Manslaughter with	15 ATTEMPTS
750.321		Motor Vehicle Homicide - Manslaughter	15
750.324		Homicide - Negligent Homicide	ATTEMPTS 2 ATTEMPTS
750.329		Homicide - Mansl, Death w/Weapon	15
750.335	Λ	Aimed w/out Malice Indecent Exposure (Sexually	ATTEMPTS 1
750.555	A	Delinquent Person)	ATTEMPTS
750.335	A2B	Aggravated Indecent Exposure	2 ATTEMPTS
750.335	A2C	Indecent Exposure by Sexually Delinquent Person	LIFE ATTEMPTS
750.338		Gross Indecency Between Males, Commit/Procure	5 ATTEMPTS
750.338	В	Gross Indecency Male and Female,	5 ATTEMPTS
750.349		Commit/Procure Kidnapping	LIFE ATTEMPTS
750.349	В	Unlawful Imprisonment (restraint)	15
750.350		Kidnapping - Child Enticement	ATTEMPTS LIFE
750.352	2B	Larceny By Conversion \$1,000 - < \$	
		3rd+ Offense	ATTEMPTS
750.356		Larceny	10 ATTEMPTS
750.356	2A	Larceny - \$20,000 or More	10 ATTEMPTS
750.356	3A	Larceny - \$1,000 - < \$20,000	5 ATTEMPTS
750.356	3B	Larceny - \$200 - < \$1,000, 2nd+ Offense	5 ATTEMPTS

	DISPOSITIONS			
	U	ISPOSITIO		
Total	Prison	Probation	Jail*	Other**
	25%	48%	18%	9%
61,134	16,574	28,707	10,685	5,168
7,303	614	4,288	1,437	964
,,000	0	1,200	.,	, , ,
34	34			
34	54			
13	13			
5	5			
179	179			
8	6	2		
27	25	2		
17	11	5		1
10	9	1		
2		2		
9	6	2		1
		_		·
59	5	46	4	4
3	2	1		
	_			
3	3			
73	19	41	8	5
14	9	5		
9	1	6	2	
9		6	3	
24	3	14	5	2
3	١	2	1	
0.0	20		<u> </u>	
28	3	1		
				1
85	78	6		1
16	9	7		
2	2			
		2		
4	2	2		
	1	2	1	
4 2	1	2	1 2	
24	11	11	2	
	''			1
2	7/	1	/ /	1
326	76	154	64	32
44	1	36	6	1
9	3	1	4	1

Page 14 of 22

		VIOLATIONS
		VIOLATIONS ATTEMPTS
Compiled Laws	Offense N	Max. Penalty
	Larceny - From Motor Vehicle	10
755,5557.	20.00.19	ATTEMPTS
750.356A1	Larceny - From Motor Vehicle	5 ATTEMPTS
	B & E - Vehicle Steal Property	5
	\$1,000 - < \$20,000	ATTEMPTS
	B & E - Vehicle Steal Prop \$200 - < \$1,000, 2nd+ Offense	5 ATTEMPTS
	B & E - Vehicle Steal Prop \$1,000 -	10
	< \$20,000, 3rd+ Offense	ATTEMPTS
	B & E - Vehicle With Damage	5
	G	ATTEMPTS
750.356AC	B & E - Vehicle With Damage	5 ATTEMPTS
750.356C	Retail Fraud - 1st Degree	5 ATTEMPTS
750.357	Larceny from Person	10
		ATTEMPTS
750.357B	Weapons - Firearms - Larceny	5 ATTEMPTS
750.360	Larceny in Building	4 ATTEMPTS
	Larceny By Conversion Over \$100 (obsolete)	5 ATTEMPTS
750.362	Larceny By Conversion	10 ATTEMPTS
	Larceny by Conversion \$20,000 or More	10 ATTEMPTS
	Larceny By Conversion \$1,000 - < \$2	20,000 5 ATTEMPTS
	Fail to Return Rented Property \$20,0 or More	00 10 ATTEMPTS
	Fail to Return Rented Property \$1,00	
	\$20,000, 3rd Offense	ATTEMPTS
	Fail to Return Rented Property \$1,00	0 - 5 ATTEMPTS
	< \$20,000 Larceny by False Personation	10
730.303	Largery by raise reisonation	ATTEMPTS
	Larceny by False Personation \$1,000 < \$20,000	- 5 ATTEMPTS
	Larceny by False Personation \$200 - \$1,000, 2nd or Subseq.	5 ATTEMPTS
750.3673A	Larceny - Trees and Shrubs \$1,000 - < \$20,000	5 ATTEMPTS
	Mal. Destr. Pers. Prop.	10 ATTEMPTS
	Mal. Destr. Pers. Prop. \$20,000 or More	10 ATTEMPTS

		D	ISPOSITIOI	ı	1
	Total	Prison	Probation	Jail*	Other**
		25%	48%	18%	9%
	61,134	16,574	28,707	10,685	5,168
	7,303	614	4,288	1,437	964
	14	1	6	4	3
	10		2	4	4
	783	108	288	140	247
	88	7	44	22	15
	37	9	15	6	7
	5		1	1	3
	2	1	1		
_					
	1	1			
	290	72	130	54	34
	42	5	17	6	14
	1		1		
	050	0/0	447	0.46	0.0
	959	268	416	242	33
-	51	11/	27	20	4
	388	116	132	79	61
-	46	13	19	8	6
	114	41	37	26	10
-	5	205	814	3	314
	1,886	305 9	269	453 132	45
-	455 1	9	209	132	45
	'			'	
	2		1	1	
	16	6	10		
	4	2	2		
	80	23	40	13	4
	7		7		
	4		2	2	
	1				1
	1		1		
				_	
	19		16	3	
	4		4		4
	1				1
	2		2		
	_		-		
	1	1			
	1		1		
	1		1		
	4		3	1	
	1		1		
	6	2	2	2	

Page 15 of 22

		VIOLATIONS
Compiled Law	s Offense	ATTEMPTS Max. Penalty
Compiled Laws	Mal. Destr. Pers. Prop.	5
750.5774161	\$1,000 - < \$20,000	ATTEMPTS
750.377A1B2	Mal. Destr. Pers. Prop. \$200 - < \$1 2nd+ Offense	1,000, 5 ATTEMPTS
750.377AA	Mal. Destr. Pers. Prop.	4 ATTEMPTS
750.377B	Mal. Destr. Fire/Police Prop.	4
750.377C	School Bus - Intentional Damage	ATTEMPTS 5
		ATTEMPTS
750.380	Mal. Destr. Bldg.	10 ATTEMPTS
750.3802A	Mal. Destr. Bldg. \$20,000 or More	10 ATTEMPTS
750.3803A	Mal. Destr. Bldg. \$1,000 - < \$20,0	
750.3821C1	Mal. Destr. Trees/Shrubs/etc.	5
	\$1,000 - < \$20,000	ATTEMPTS
750.383A	MDOP - Utility Property	4 ATTEMPTS
750.3875A	Mal. Destr. Tombs/Memorials \$1,000 - < \$20,000	5 ATTEMPTS
750.3942C	Throw Objects at Trains/Cars	4
750 207	Cause Injury	ATTEMPTS
750.397	Mayhem	10 ATTEMPTS
750.411A1B	False Report of a Felony	4 ATTEMPTS
750.411A3A	False Report/Threat of Bomb/ Harmful Device	4 ATTEMPTS
750.411H2B	Stalking a Minor	5
750 4441	Challida a Arrana L. I	ATTEMPTS
750.4111	Stalking - Aggravated	5 ATTEMPTS
750.411I2B	Stalking a Minor - Aggravated	10 ATTEMPTS
750.411N	Money Laundering - 2nd Degree	10 ATTEMPTS
750.411S2A	Unlawful Posting Message	2 ATTEMPTS
750.411S2B	Unlawful Posting Message w/Aggra	
750.413	ing Circumstances Motor Vehicle - Unlawful Drive	5
750.414	Away Motor Vehicle - Unlawful Use	ATTEMPTS 2
		ATTEMPTS
750.4152	Motor Vehicle - Conceal/Misreprese Identity to Mislead	ent 4 ATTEMPTS

	D	ISPOSITIOI	NS	
Total	Prison	Probation	Jail*	Other**
iotai	25%	48%	18%	9%
61,134	16,574	28,707	10,685	5,168
7,303	614	4,288	1,437	964
271	41	114	48	68
35		24	5	6
3		2	1	
1 2		1	1	
2		'	'	
180	49	83	36	12
56	6	30	14	6
1	1			
1		1		
15	3	9		3
1	10	1	0	22
85 15	12	41 9	9	23 2
2	1	,		1
27	6	16	3	2
3	1	1	1	1
3	'	'	'	
2				2
1	1			
174	14	103	37	20
50		32	14	4
22	6	9	2	5
1		1	1	
1			1	
162	47	92	19	4
17	2	10	5	
2	2			
2		2		
4	1	3		
1			1	
796	265	271	147	113
153	22	53	140	29
398	32	195	140	31
24	1	19	4	
4		3	1	

Page 16 of 22

		VIOLATIONS
Compiled Laws	s Offense	ATTEMPTS Max. Penalty
750.4156		10
	Motor Vehicle - Buy/Receive Part w/ID Removed/Altered	ATTEMPTS
750.422-A	Perjury - Court Proceeding Capital Crime	LIFE ATTEMPTS
750.422-B	Perjury - Court Proceeding	15 ATTEMPTS
750.423	Perjury - Other Than Court Proceeding	15 ATTEMPTS
750.425-B	Perjury - Incite/Procure, Court	5
700.120 B	Proceeding	ATTEMPTS
750.4362A	Poison - Food/Drink/	15
	Medicine/Water	ATTEMPTS
750.439	Polygamy	4 ATTEMPTS
750.451-D	Prostitution - 3rd+ Offense	2 ATTEMPTS
750.452	Prostitution - Keeping House of	5 ATTEMPTS
750.455	Prostitution - Pandering	20 ATTEMPTS
750.457	Prostitution - Accept Earnings	20 ATTEMPTS
750.459	Prostitution - Transport Female	20
750 470 4	(perhaps compel)	ATTEMPTS
750.479-A	Police Officer/Public Officer - Resist/Obstruct	2 ATTEMPTS
750.479-B	Police Officer/Public Officer -	2
	Resist/Obstruct	ATTEMPTS
750.479	Public Officer - Assault/Obstruct	20 ATTEMPTS
750.4792	Public Officer - Assault/Obstruct	2 ATTEMPTS
750.4793	Public Officer - Assault/Obstruct	4
	Cause Injury	ATTEMPTS
750.479A2	Police Officer - Flee (Penal Code)	2 ATTEMPTS
750.479A3	4th Degree Police Officer - Flee (Penal Code)	5 ATTEMPTS
730.477A3	3rd Degree	ATTEMPTS
750.479A4-A	Police Officer - Flee (Penal Code)	10
	2nd Degree	ATTEMPTS
750.479B1	Peace Officer - Disarm Non-Firearm	ATTEMPTS
750.479B2	Peace Officer - Disarm Firearm	10 ATTEMPTS
750.483A2B	Interfere w/Crime Report Threat to Kill/Injure	10 ATTEMPTS
750.483A4B	Interfere w/Police Investigation Threat to Kill/Injure	10 ATTEMPTS
	car to rain rigato	

		ICDOCITIO	VIC.	
	U	ISPOSITIO		
Total	Prison	Probation	Jail*	Other**
	25%	48%	18%	9%
61,134	16,574	28,707	10,685	5,168
7,303	614	4,288	1,437	964
,,000		1,200	.,,	, , ,
1	1			
· ·				
1	1			
6	3	2	1	
6	1	3	2	
5		5		
3		Ĭ		
2	2			
4	4			
4	4			
2			2	
		1	2	
1	12	1	20	
61	13	20	28	
		2		
2		2		
		4		
1		1		
3	1	2		
1		1		
1	1			
3	1		2	
5		3	2	
15	2	6	7	
2	1	1		
1			1	
117	13	60	29	15
239	77	70	58	34
25	1	19	4	1
15	10	4	1	
13			'	
3	2		1	
3			'	
12	3	4	4	1
3	2	1	-	'
2	1	1		
	<u> </u>	'		
1	1			
	<u> </u>			

Page 17 of 22

		VIOLATIONS
		ATTEMPTS
Compiled Laws	Offense N	Max. Penalty
Compiled Laws		
750.483A6A	Tamper w/Evidence	4
		ATTEMPTS
750.483A6B	Tamper w/Evidence - Criminal Case	10
	Max > 10 yr Term	ATTEMPTS
750.49-A	Animals - Fighting	4
		ATTEMPTS
750.49-B	Animals - Attend Fight	4
		ATTEMPTS
750.49-C	Animals - Fighting, Possess	4
	Equipment	ATTEMPTS
750.492A1A	Medical Records - False Info on Char	t by 4
	by Health Care Provider	ATTEMPTS
750.50-A	Animals - Abandon/Cruelty,	2
	2nd Offense	ATTEMPTS
750.502D	Anhydrous Ammonia Container,	4
	Unauthorized Tampering	ATTEMPTS
750.504C	Animals - Abandon/Cruelty to	2
	4 to 10 Animals	ATTEMPTS
750.504D	Animals - Abandon/Cruelty to 10	4
	or More Animals	ATTEMPTS
750.505-A	Obstruction of Justice	5
		ATTEMPTS
750.505-B	Accessory After the Fact to	5
	Felony	ATTEMPTS
750.505-C	Common Law Offenses	5
		ATTEMPTS
750.5082B	Use Police Radio Receivers/Scanners	. 2
	in Commission of Felony	ATTEMPTS
750.50B	Animals - Kill/Torture	4
		ATTEMPTS
750.50C7	Police Animal - Injure/Harass While	2
	Committing Crime	ATTEMPTS
750.520B	CSC - 1st Degree - Multiple	LIFE
-	Variables	ATTEMPTS
750.520B1A	CSC - 1st Degree - Person	LIFE
	Under 13	ATTEMPTS
750.520B1B	CSC - 1st Degree - Relationship	LIFE
		ATTEMPTS
750.520B1C	CSC - 1st Degree - During Felony	LIFE
	2g . 5.011y	ATTEMPTS
750.520B1D	CSC - 1st Degree - Accomplices	LIFE
. 55.525515		ATTEMPTS
750.520B1E	CSC - 1st Degree - Weapon Used	LIFE
, 50.020012	13t Degree - Weapon Oseu	ATTEMPTS
750.520B1F	CSC - 1st Degree - Personal Injury	LIFE
, 50.520011	13t Dogree - Fersonal Injury	ATTEMPTS
750.520B1H	CSC - 1st Degree - Mentally Disable	
, 50.5200111	Relationship	ATTEMPTS
	relationship	, ti i Livii 15

	D	ISPOSITIO	NS	
Total	Prison	Probation	Jail*	Other**
lotai	25%	48%	18%	9%
61,134			10,685	5,168
	16,574	28,707		
7,303	614	4,288	1,437	964
14	3	5	1	5
4		1	3	_
				- 1
4		2	1	1
5	1	4		
12	2	8	2	
9		8		1
1	1	Ü		· ·
'	'			
1	1			
1		1		
6	1	2	3	
	']	
3		3		
3	1	2		
1		1		
33	8	20	5	
11	1	7	3	
				- 44
80	13	37	19	11
7		4	2	1
5		5		
4	1	1	2	
24	9	11	2	2
	′	I .	l	
7		6	1	
2		2		
91	91			
2		2		
155	151	4		
3		2	1	
	447		<u> </u>	
116	116			
1		1		
10	10			
5	5			
13	13			
13	13			
24	23		1	
1	1			
4	4			

Page 18 of 22

			VIOLATIONS
			ATTEMPTS
ı.	Compiled Laws	o Offense	Max. Penalty
	750.520B2B	CSC - 1st Degree - Person < 13,	LIFE
		Defendant 17+ yrs.	ATTEMPTS
	750.520B2C	CSC - 1st Degree - Person < 13,	LIFE
		Defendant 17+ yrs., 2nd	ATTEMPTS
	750.520C	CSC - 2nd Degree - Multiple	15
		Variables	ATTEMPTS
	750.520C1A	CSC - 2nd Degree - Person	15
ı.		Under 13	ATTEMPTS
	750.520C1B	CSC - 2nd Degree - Relationship	15
ı.			ATTEMPTS
	750.520C1C	CSC - 2nd Degree - During Felony	15
			ATTEMPTS
	750.520C1E	CSC - 2nd Degree - Weapon Used	15
ŀ			ATTEMPTS
	750.520C1F	CSC - 2nd Degree - Personal Injury	
-	750 500010	000 001 Danier International	ATTEMPTS
	750.520C1G	CSC - 2nd Degree - Injury to Incap	. 15 ATTEMPTS
ŀ	750.520C1H	Victim CSC - 2nd Degree - Mentally Disable	
	750.520CTH	Relationship	ed 15 ATTEMPTS
ŀ	750.520C1K	CSC - 2nd Degree - County Prisone	
	750.5200 TK	CSC - Zha Degree - County Thisone	ATTEMPTS
	750.520C1L	CSC - 2nd Degree - Detained Juver	
		Ü	ATTEMPTS
	750.520C2B	CSC - 2nd Degree - Person < 13,	15
		Defendant 17+ yrs.	ATTEMPTS
	750.520D	CSC - 3rd Degree - Multiple	15
		Variables	ATTEMPTS
	750.520D1A	CSC - 3rd Degree - Person 13-15	15
			ATTEMPTS
	750.520D1B	CSC - 3rd Degree -	15
	750 500040	Force/Coercion	ATTEMPTS
	750.520D1C	CSC - 3rd Degree - Incapacitated	15 ATTEMPTS
	750.520D1D	Victim CSC - 3rd Degree - Incest	15
	, 50.520010	555 - Sid Degree - Incest	ATTEMPTS
	750.520D1E	CSC - 3rd Degree - Student 16 < 1	
	. 55.520012		ATTEMPTS
	750.520E	CSC - 4th Degree - Multiple Variable	
		Variables	ATTEMPTS
	750.520E1A-A	CSC - 4th Degree - Victim 13-16	2
			ATTEMPTS
	750.520E1A	CSC - 4th Degree -	2
		Force/Coercion	ATTEMPTS
	750.520E1B	CSC - 4th Degree - Incapacitated	2
	750 500545	Victim Charles	ATTEMPTS
	750.520E1F-A	CSC - 4th Degree - Student	2 ATTEMPTS
			ATTEMPTS

DISPOSITIONS				
Total	Prison	Probation	Jail*	Other**
	25%	48%	18%	9%
61,134	16,574	28,707	10,685	5,168
7,303	614	4,288	1,437	964
56	56			
1		1		
3	3			
104	68	31	1	4
8	2	6		
303	234	64	5	
43	9	30	4	
70 5	60	10 5		
5 5	5	5		
1	1			
5	5			
Ĭ	5			
24	9	14		1
3	2	1		
2		1	1	
6	3	3		
3	3			
1	1			
1	1			
49	41	8		
2		2		
73	64	3		6
10	4	5	1	
265	164	14	12	75
81	30	28	6	17
65	59	5	<u> </u>	1
15	4	8	3	
12	11	1		
5	2	3		
31	29	2		
6	2	4		
9	9			
75	13	48	12	2
, ,	13	40	'~	
123	27	67	18	11
.20		"		'
179	34	102	31	12
20	3	15	1	1
1	1			

Page 19 of 22

VIOLATIONS ATTEMPTS Max. Penalty				
Compiled Laws				
Compiled Laws				
Compiled Laws				
Compiled Laws Offense Max. Penalty 750.520E1G CSC - 4th Degree - Incest 2 750.520G1 CSC - Assault w/Intent to Commit Sexual Penetration 10 750.520G2 CSC - 2nd Degree Assault 5 750.529G Robbery - Armed LIFE ATTEMPTS 750.529 Robbery - Armed LIFE ATTEMPTS 750.530 Robbery - Unarmed 15 ATTEMPTS ATTEMPTS 750.531-A Bank Robbery LIFE ATTEMPTS 750.531-B Safe Breaking LIFE ATTEMPTS 750.531 Bank Robbery/Safe Breaking LIFE ATTEMPTS 750.532 Seduction 5 ATTEMPTS ATTEMPTS 750.535-A Stolen Property - Rec & Conc Onc Over \$100 ATTEMPTS 750.535 Stolen Property - Rec & Conc \$20,000 10 750.5352A Stolen Property - Rec & Conc \$20,000 10 750.5353B Stolen Property - Rec & Conc \$1,000 - 10 ATTEMPTS 750.5353A Stolen Property - Rec & Conc \$1,000 - 5 \$20,000, 3rd+ Offense ATTEMPTS 750.535A				VIOLATIONS
750.520E1G CSC - 4th Degree - Incest 2 750.520G1 CSC - Assault w/Intent to Commit Sexual Penetration 10 750.520G2 CSC - 2nd Degree Assault 5 750.529G Robbery - Armed LIFE ATTEMPTS 750.529A Carjacking LIFE ATTEMPTS 750.530 Robbery - Unarmed 15 750.531-A Bank Robbery LIFE ATTEMPTS 750.531-B Safe Breaking LIFE ATTEMPTS 750.531 Bank Robbery/Safe Breaking LIFE ATTEMPTS 750.532 Seduction 5 750.535-A Stolen Property - Rec & Conc Over \$100 ATTEMPTS 750.535 Stolen Property - Rec & Conc \$20,000 10 750.5352A Stolen Property - Rec & Conc \$20,000 10 750.5353B Stolen Property - Rec & Conc \$1,000 - \$20,000 ATTEMPTS 750.5352A Stolen Property - Rec & Conc \$1,000 - \$10 A \$20,000,3 ard + Offense ATTEMPTS 750.5353A Stolen Property - Rec & Conc \$1,000 - \$20,000,3 rd + Offense ATTEMPTS 750.5357 Stolen Property - Rec & Conc \$200 - \$20,000,3 rd + Offense ATTEMPTS<				ATTEMPTS
ATTEMPTS		Compiled Laws	Offense	Max. Penalty
ATTEMPTS		750.520E1G	CSC - 4th Degree - Incest	2
Sexual Penetration ATTEMPTS 750.520G2 CSC - 2nd Degree Assault 5 750.529 Robbery - Armed LIFE 750.529A Carjacking LIFE 750.530 Robbery - Unarmed 15 750.531-A Bank Robbery LIFE 750.531-B Safe Breaking LIFE 750.531 Bank Robbery/Safe Breaking LIFE 750.532 Seduction 5 750.535-A Stolen Property - Rec & Conc 5 750.535 Stolen Property - Rec & Conc 10 750.535 Stolen Property - Rec & Conc 10 750.5352A Stolen Property - Rec & Conc 20 750.5352B Stolen Property - Rec & Conc \$20,000 10 750.5352B Stolen Property - Rec & Conc \$1,000 - 10 20,000,3rd+Offense 750.5353A Stolen Property - Rec & Conc \$1,000 - 5 3 750.5353B Stolen Property - Rec & Conc \$1,000 - 5 4 750.5353B Stolen Property - Rec & Conc \$1,000 - 5 5 750.5353B Motor Vehicles - Operate a ATTEM			3	ATTEMPTS
750.520G2 CSC - 2nd Degree Assault 5 750.529 Robbery - Armed LIFE ATTEMPTS 750.529A Carjacking LIFE ATTEMPTS 750.530 Robbery - Unarmed 15 750.531 - A Bank Robbery LIFE ATTEMPTS 750.531-B Safe Breaking LIFE ATTEMPTS 750.531 Bank Robbery/Safe Breaking LIFE ATTEMPTS 750.532 Seduction 5 750.535-A Stolen Property - Rec & Conc Over \$100 ATTEMPTS 750.535 Stolen Property - Rec & Conc ATTEMPTS 750.5352A Stolen Property - Rec & Conc \$20,000 10 0r More ATTEMPTS 750.5352B Stolen Property - Rec & Conc \$1,000 - 10 x \$20,000, 3rd+ Offense ATTEMPTS 750.5353B Stolen Property - Rec & Conc \$1,000 - 5 A \$20,000 x \$20,000 ATTEMPTS 750.5353B Stolen Property - Rec & Conc \$1,000 - 5 A \$20,000 x \$1,000, 2nd+ Offense ATTEMPTS 750.5353B Stolen Property - Rec & Conc \$1,000 - 5 A \$1,000 x \$1,000, 2nd+ Offense <td></td> <td>750.520G1</td> <td>CSC - Assault w/Intent to Commit</td> <td>10</td>		750.520G1	CSC - Assault w/Intent to Commit	10
Table Tabl			Sexual Penetration	ATTEMPTS
T50.529 Robbery - Armed		750.520G2	CSC - 2nd Degree Assault	5
T50.529A Carjacking			Ü	ATTEMPTS
T50.529A Carjacking		750.529	Robbery - Armed	LIFE
ATTEMPTS T50.530 Robbery - Unarmed 15			,	ATTEMPTS
ATTEMPTS T50.530 Robbery - Unarmed 15		750.529A	Carjacking	LIFE
ATTEMPTS T50.531-A Bank Robbery LIFE ATTEMPTS				ATTEMPTS
ATTEMPTS T50.531-A Bank Robbery LIFE ATTEMPTS		750.530	Robbery - Unarmed	15
ATTEMPTS T50.531-B Safe Breaking			-	ATTEMPTS
750.531-B Safe Breaking LIFE ATTEMPTS 750.531 Bank Robbery/Safe Breaking LIFE ATTEMPTS 750.532 Seduction 5 ATTEMPTS 750.535-A Stolen Property - Rec & Conc Over \$100 ATTEMPTS 750.535 Stolen Property - Rec & Conc ATTEMPTS 750.5352A Stolen Property - Rec & Conc \$20,000 On Over More ATTEMPTS 750.5352B Stolen Property - Rec & Conc \$1,000 - Over ATTEMPTS 750.5353A Stolen Property - Rec & Conc \$1,000 - Over ATTEMPTS 750.5353B Stolen Property - Rec & Conc \$1,000 - Over ATTEMPTS 750.5353B Stolen Property - Rec & Conc \$200 - Over ATTEMPTS 750.5357 Stolen Property - Rec & Conc Motor Over ATTEMPTS 750.535A Motor Vehicles - Operate a One ATTEMPTS 750.535A Motor Vehicles - Operate a One ATTEMPTS 750.535A Motor Vehicles - Operate a Chop ATTEMPTS 750.535A3 Motor Vehicles - Operate a Chop ATTEMPTS 750.535B Weapons - Firearms - Receive & ATTEMPTS 750.539D Eavesdropping - Install/Use 2 ATTEMPTS 750.539F Eavesdropping - Manufac/Poss Device ATTEMPTS 750.5		750.531-A	Bank Robbery	LIFE
ATTEMPTS				ATTEMPTS
750.531 Bank Robbery/Safe Breaking LIFE ATTEMPTS 750.532 Seduction 5 ATTEMPTS 750.535-A Stolen Property - Rec & Conc Over \$100 ATTEMPTS 750.535 Stolen Property - Rec & Conc 10 ATTEMPTS 750.5352A Stolen Property - Rec & Conc \$20,000 10 or More ATTEMPTS ATTEMPTS 750.5352B Stolen Property - Rec & Conc \$1,000 - 10 < \$20,000, 3rd + Offense ATTEMPTS		750.531-B	Safe Breaking	LIFE
ATTEMPTS 750.532 Seduction 5 ATTEMPTS 750.535-A Stolen Property - Rec & Conc Over \$100 ATTEMPTS 750.535 Stolen Property - Rec & Conc 10 ATTEMPTS 750.5352A Stolen Property - Rec & Conc \$20,000 10 or More ATTEMPTS 10 ATTEMPTS 750.5352B Stolen Property - Rec & Conc \$1,000 - 10 < \$20,000, 3rd + Offense ATTEMPTS			-	ATTEMPTS
750.532 Seduction 5 750.535-A Stolen Property - Rec & Conc 5 750.535 Stolen Property - Rec & Conc 10 ATTEMPTS 750.535 Stolen Property - Rec & Conc \$20,000 10 or More ATTEMPTS 750.5352A Stolen Property - Rec & Conc \$1,000 - 10 < \$20,000, 3rd + Offense		750.531	Bank Robbery/Safe Breaking	LIFE
ATTEMPTS 750.535-A Stolen Property - Rec & Conc Over \$100 ATTEMPTS 750.535 Stolen Property - Rec & Conc 10 ATTEMPTS 750.5352A Stolen Property - Rec & Conc \$20,000 10 or More ATTEMPTS 750.5352B Stolen Property - Rec & Conc \$1,000 - 10 < \$20,000, 3rd + Offense ATTEMPTS			_	ATTEMPTS
750.535-A Stolen Property - Rec & Conc 5 Over \$100 ATTEMPTS 750.535 Stolen Property - Rec & Conc 10 ATTEMPTS ATTEMPTS 750.5352A Stolen Property - Rec & Conc \$20,000 10 or More ATTEMPTS 750.5352B Stolen Property - Rec & Conc \$1,000 - 10 ATTEMPTS 750.5353A Stolen Property - Rec & Conc \$1,000 - 5 ATTEMPTS 750.5353B Stolen Property - Rec & Conc \$200 - 5 ATTEMPTS 750.5357 Stolen Property - Rec & Conc Motor Vehicle ATTEMPTS 750.535A Motor Vehicles - Operate a 10 ATTEMPTS 750.535A Motor Vehicles - Operate a 10 ATTEMPTS 750.535A3 Motor Vehicles - Operate a Chop 10 ATTEMPTS 750.535B Weapons - Firearms - Receive & 10 ATTEMPTS 750.539D Eavesdropping - Install/Use 2 ATTEMPTS 750.539F Eavesdropping - Manufac/Poss Device 2 ATTEMPTS 750.539J2A1 Surveil Unclothed Person 2 ATTEMPTS		750.532	Seduction	5
Over \$100 ATTEMPTS 750.535 Stolen Property - Rec & Conc 10 ATTEMPTS 750.5352A Stolen Property - Rec & Conc \$20,000 10 or More ATTEMPTS 750.5352B Stolen Property - Rec & Conc \$1,000 - 10 < \$20,000, 3rd + Offense				ATTEMPTS
750.535 Stolen Property - Rec & Conc 10 ATTEMPTS 750.5352A Stolen Property - Rec & Conc \$20,000 10 or More ATTEMPTS 750.5352B Stolen Property - Rec & Conc \$1,000 - 10 ATTEMPTS 750.5353A Stolen Property - Rec & Conc \$1,000 - 5 ATTEMPTS 750.5353B Stolen Property - Rec & Conc \$200 - 5 ATTEMPTS 750.5357 Stolen Property - Rec & Conc Motor Vehicle 5 750.535A Motor Vehicles - Operate a 10 ATTEMPTS 750.535A Motor Vehicles - Operate a 10 ATTEMPTS 750.535A3 Motor Vehicles - Operate a 10 ATTEMPTS 750.535A3 Motor Vehicles - Operate a Chop ATTEMPTS 10 750.535B Weapons - Firearms - Receive & ATTEMPTS 10 750.539D Eavesdropping - Install/Use 2 ATTEMPTS 750.539F Eavesdropping - Manufac/Poss Device 2 ATTEMPTS 750.539J2A1 Surveil Unclothed Person 2 ATTEMPTS		750.535-A	Stolen Property - Rec & Conc	5
ATTEMPTS 750.5352A Stolen Property - Rec & Conc \$20,000 10 or More ATTEMPTS 750.5352B Stolen Property - Rec & Conc \$1,000 - 10			Over \$100	ATTEMPTS
750.5352A Stolen Property - Rec & Conc \$20,000 10 or More 750.5352B Stolen Property - Rec & Conc \$1,000 - 10 4 \$20,000, 3rd + Offense ATTEMPTS 750.5353A Stolen Property - Rec & Conc \$1,000 - 5 5 \$20,000 ATTEMPTS 750.5353B Stolen Property - Rec & Conc \$200 - 5 4 \$1,000, 2nd + Offense ATTEMPTS 750.5357 Stolen Property - Rec & Conc Motor Vehicle 5 ATTEMPTS 750.535A Motor Vehicles - Operate a 10 Chop Shop ATTEMPTS 750.535A2 Motor Vehicles - Operate a 10 Chop Shop ATTEMPTS 750.535A3 Motor Vehicles - Operate a Chop Shop ATTEMPTS 750.535B Weapons - Firearms - Receive & 10 ATTEMPTS 750.535B Weapons - Firearms - Receive & 10 ATTEMPTS 750.539D Eavesdropping - Install/Use 2 ATTEMPTS 750.539F Eavesdropping - Manufac/Poss Device 2 ATTEMPTS 750.539J2A1 Surveil Unclothed Person 2	Ī	750.535	Stolen Property - Rec & Conc	10
or More ATTEMPTS 750.5352B Stolen Property - Rec & Conc \$1,000 - 10 < \$20,000, 3rd + Offense				ATTEMPTS
750.5352B Stolen Property - Rec & Conc \$1,000 - 10 < \$20,000, 3rd + Offense		750.5352A	Stolen Property - Rec & Conc \$20,00	00 10
< \$20,000, 3rd + Offense				
750.5353A Stolen Property - Rec & Conc \$1,000 - 5 ATTEMPTS 750.5353B Stolen Property - Rec & Conc \$200 - 5 ATTEMPTS 750.5353B Stolen Property - Rec & Conc \$200 - 5 ATTEMPTS 750.5357 Stolen Property - Rec & Conc Motor Vehicle 5 750.535A Motor Vehicles - Operate a 10 ATTEMPTS 750.535A2 Motor Vehicles - Operate a 10 ATTEMPTS 750.535A3 Motor Vehicles - Operate a Chop 10 ATTEMPTS 750.535B Weapons - Firearms - Receive & 10 ATTEMPTS 750.539D Eavesdropping - Install/Use 2 ATTEMPTS 750.539F Eavesdropping - Manufac/Poss Device 2 ATTEMPTS 750.539J2A1 Surveil Unclothed Person 2 2		750.5352B	Stolen Property - Rec & Conc \$1,000) - 10
< \$20,000			< \$20,000, 3rd+ Offense	ATTEMPTS
750.5353B Stolen Property - Rec & Conc \$200 - 5		750.5353A	Stolen Property - Rec & Conc \$1,000) - 5
< \$1,000, 2nd+ OffenseATTEMPTS750.5357Stolen Property - Rec & Conc Motor Vehicle5 ATTEMPTS750.535AMotor Vehicles - Operate a Chop Shop10 ATTEMPTS750.535A2Motor Vehicles - Operate a Chop Shop10 ATTEMPTS750.535A3Motor Vehicles - Operate a Chop Shop 2nd+ Offense10 ATTEMPTS750.535BWeapons - Firearms - Receive & & Conceal10 ATTEMPTS750.539DEavesdropping - Install/Use2 ATTEMPTS750.539FEavesdropping - Manufac/Poss Device2 ATTEMPTS750.539J2A1Surveil Unclothed Person2				
750.5357 Stolen Property - Rec & Conc Motor Vehicle ATTEMPTS 750.535A Motor Vehicles - Operate a 10 Chop Shop ATTEMPTS 750.535A2 Motor Vehicles - Operate a 10 Chop Shop ATTEMPTS 750.535A3 Motor Vehicles - Operate a Chop Shop ATTEMPTS 750.535B3 Weapons - Firearms - Receive & 10 & Chop Shop ATTEMPTS 750.535B Weapons - Firearms - Receive & 10 & ATTEMPTS 750.539D Eavesdropping - Install/Use 2 ATTEMPTS 750.539F Eavesdropping - Manufac/Poss Device 2 ATTEMPTS 750.539J2A1 Surveil Unclothed Person 2		750.5353B	Stolen Property - Rec & Conc \$200 -	
VehicleATTEMPTS750.535AMotor Vehicles - Operate a Chop Shop10 ATTEMPTS750.535A2Motor Vehicles - Operate a Chop Shop10 ATTEMPTS750.535A3Motor Vehicles - Operate a Chop Shop 2nd + Offense10 ATTEMPTS750.535BWeapons - Firearms - Receive & & Conceal10 ATTEMPTS750.539DEavesdropping - Install/Use2 ATTEMPTS750.539FEavesdropping - Manufac/Poss Device ATTEMPTS2 ATTEMPTS750.539J2A1Surveil Unclothed Person2			< \$1,000, 2nd+ Offense	ATTEMPTS
750.535A Motor Vehicles - Operate a 10 Chop Shop ATTEMPTS 750.535A2 Motor Vehicles - Operate a 10 Chop Shop ATTEMPTS 750.535A3 Motor Vehicles - Operate a Chop Shop 2nd + Offense ATTEMPTS 750.535B Weapons - Firearms - Receive & 10 & Conceal ATTEMPTS 750.539D Eavesdropping - Install/Use 2 ATTEMPTS 750.539F Eavesdropping - Manufac/Poss Device 2 ATTEMPTS 750.539J2A1 Surveil Unclothed Person 2		750.5357	Stolen Property - Rec & Conc Motor	5
Chop Shop ATTEMPTS 750.535A2 Motor Vehicles - Operate a 10 Chop Shop ATTEMPTS 750.535A3 Motor Vehicles - Operate a Chop 10 Shop 2nd + Offense ATTEMPTS 750.535B Weapons - Firearms - Receive & 10 & Conceal ATTEMPTS 750.539D Eavesdropping - Install/Use 2 ATTEMPTS 750.539F Eavesdropping - Manufac/Poss Device 2 ATTEMPTS 750.539J2A1 Surveil Unclothed Person 2			Vehicle	ATTEMPTS
750.535A2 Motor Vehicles - Operate a 10 Chop Shop ATTEMPTS 750.535A3 Motor Vehicles - Operate a Chop 10 Shop 2nd + Offense ATTEMPTS 750.535B Weapons - Firearms - Receive & 10 & Conceal ATTEMPTS 750.539D Eavesdropping - Install/Use 2 ATTEMPTS 750.539F Eavesdropping - Manufac/Poss Device 2 ATTEMPTS 750.539J2A1 Surveil Unclothed Person 2		750.535A	Motor Vehicles - Operate a	-
Chop Shop ATTEMPTS 750.535A3 Motor Vehicles - Operate a Chop 10 Shop 2nd + Offense ATTEMPTS 750.535B Weapons - Firearms - Receive & 10 & Conceal ATTEMPTS 750.539D Eavesdropping - Install/Use 2 ATTEMPTS 750.539F Eavesdropping - Manufac/Poss Device 2 ATTEMPTS 750.539J2A1 Surveil Unclothed Person 2				ATTEMPTS
750.535A3 Motor Vehicles - Operate a Chop Shop 2nd + Offense ATTEMPTS 750.535B Weapons - Firearms - Receive & 10 ATTEMPTS 750.539D Eavesdropping - Install/Use 2 ATTEMPTS 750.539F Eavesdropping - Manufac/Poss Device 2 ATTEMPTS 750.539J2A1 Surveil Unclothed Person 2		750.535A2		_
Shop 2nd + Offense ATTEMPTS 750.535B Weapons - Firearms - Receive & 10 & Conceal ATTEMPTS 750.539D Eavesdropping - Install/Use 2 ATTEMPTS 750.539F Eavesdropping - Manufac/Poss Device 2 ATTEMPTS 750.539J2A1 Surveil Unclothed Person 2				ATTEMPTS
750.535B Weapons - Firearms - Receive & 10 & Conceal ATTEMPTS 750.539D Eavesdropping - Install/Use 2 ATTEMPTS 750.539F Eavesdropping - Manufac/Poss Device 2 ATTEMPTS 750.539J2A1 Surveil Unclothed Person 2		750.535A3		_
& Conceal ATTEMPTS 750.539D Eavesdropping - Install/Use 2 ATTEMPTS 750.539F Eavesdropping - Manufac/Poss Device 2 ATTEMPTS 750.539J2A1 Surveil Unclothed Person 2				
750.539D Eavesdropping - Install/Use 2 ATTEMPTS 750.539F Eavesdropping - Manufac/Poss Device 2 ATTEMPTS 750.539J2A1 Surveil Unclothed Person 2		750.535B		
ATTEMPTS 750.539F Eavesdropping - Manufac/Poss Device 2 ATTEMPTS 750.539J2A1 Surveil Unclothed Person 2				
750.539F Eavesdropping - Manufac/Poss Device 2 ATTEMPTS 750.539J2A1 Surveil Unclothed Person 2		750.539D	Eavesdropping - Install/Use	
ATTEMPTS 750.539J2A1 Surveil Unclothed Person 2				
750.539J2A1 Surveil Unclothed Person 2		750.539F	Eavesdropping - Manufac/Poss Device	
ATTEMPTS		750.539J2A1	Surveil Unclothed Person	
				ATTEMPTS

	D	ICDOCITIO	VIC.	
	D	ISPOSITIO		
Total	Prison	Probation	Jail*	Other**
	25%	48%	18%	9%
61,134	16,574	28,707	10,685	5,168
7,303	614	4,288	1,437	964
21	3	18		
153	83	53	9	8
2	1	1		
56	25	24	6	1
1		1		
859	845	11	3	
31	14	9	7	1
146	146		-	-
7	2	2	1	2
711	367	187	32	125
48	14	21	6	7
66	57	8	1	,
2	2	°	'	
36	29	6	1	
11	3	4	, i	4
1	3	1		4
'		'		
12		2	4	6
3			3	
3	2		1	
57	21	21	11	4
3	1	1	1	
1	1			
401	407	207	00	
491	127	207	92	65
74	2	36	27	9
10	5	4	1	
1 049	252	433	170	184
1,048 120	253 6	59	178 19	36
3	0	29	3	30
3			٥	
28	5	20	2	1
7	2	4	1	
1			1	
148	64	46	17	21
25	2	10	11	2
13		8	5	
1	1			
19	3	14	2	
19	3	14		

Page 20 of 22

		VIOLATIONS
		ATTEMPTS
Compiled Law	s Offense	Max. Penalty
750.539J2B	Capture/Distribute Image of Unclothed Person	5 ATTEMPTS
750.540	Telephone - Tap/Cut Lines	2 ATTEMPTS
750.5405A	Interfer w/Electronic Communication	ons 2 ATTEMPTS
750.5405B	Interfer w/Electronic Communication Cause Injury/Death	ons 4 ATTEMPTS
750.543M	False Report or Threat of Terrorism	20 ATTEMPTS
750.543P	Terrorism - Use of Internet/Telecon to Commit	nm. 20 ATTEMPTS
750.552c	Trespass Upon Key Facility	4 ATTEMPTS
750.72-A	Arson - Dwelling House	20 ATTEMPTS
750.72-B	Arson - Dwelling House Curtilage	20 ATTEMPTS
750.72	Arson - Dwelling House/Curtilage	20 ATTEMPTS
750.73	Arson - Real Property	10 ATTEMPTS
750.74	Arson - Pers. Prop. Over \$50	4 ATTEMPTS
750.741C1	Arson - Pers. Prop. \$1,000 - < \$20	,000 5 ATTEMPTS
750.741D1	Arson - Pers. Prop. \$20,000 or Mor	e 10 ATTEMPTS
750.741D2	Arson - Pers. Prop. \$1,000 - < \$20 3rd+ Offense	,000 10 ATTEMPTS
750.75	Arson - Insured Property	10 ATTEMPTS
750.771C1	Arson - Prepare to Burn Prop. \$1,000 - < \$20,000	5 ATTEMPTS
750.771D1	Arson - Prepare to Burn Prop. \$20,000 or More	10 ATTEMPTS
750.78	Arson - Woods/Prairies	4 ATTEMPTS
750.814	Domestic Violence, 3rd Offense	2 ATTEMPTS
750.81A3	Domestic Violence - Aggravated 2nd Offense	2 ATTEMPTS
750.81C2	Assit/Battery of DHS Employee	2 ATTEMPTS
750.81C3	Asslt/Battery of DHS Employee Cause Serious Impairment	5 ATTEMPTS
750.81D1	Police Officer - Asslt/Resist/ Obstruct	2 ATTEMPTS

DISPOSITIONS				
Total	Prison 25%	Probation 48%	Jail* 18%	Other** 9%
61,134	16,574	28,707	10,685	5,168
7,303	614	4,288	1,437	964
17	1	14		2
5			5	
210	28	121	56	5
5	2	1	2	
2	1		1	
8	5	1		2
1		1		
1			1	
4	1	1	2	
53	44	7	1	1
12	3	7	2	
3	2		1	
3	1	2		
1	1			
63	30	23	5	5
14	3	5	2	4
1		1		
35	3	18	8	6
3 4	2	1		1
	2	'		
1				1
15	4	10	1	
14 2	2 1	9	2	1
15	3	7	2	3
3		1	1	1
6		3	2	1
595	128	304	163	
47	6	26	15	
9	2	3	4	
1			1	
2,618	510	1,104	797	207

Page 21 of 22

Compiled Laws Offense VIOLATIONS ATTEMPTS Max. Penalty 750.81D2 Police Officer - Assit/Resist/ Obstruct Cause Injury ATTEMPTS ATTEMPTS 750.81D3 Police Officer - Assit/Resist/Obstruct Serious Impairment ATTEMPTS 750.82 Felonious Assault 4 750.822 Weapon-Free Schools - Assit with Dangerous Weapon ATTEMPTS 750.83 Assit w/Intent to Murder LIFE ATTEMPTS 750.84 Assit w/Intent to Goreat Body Harm Less Than Murder 10 ATTEMPTS 750.85 Torture LIFE ATTEMPTS 750.86 Assit w/Intent to Maim 10 ATTEMPTS 750.87 Assit w/Intent to Commit Felony 10 ATTEMPTS 750.88 Assit w/Intent to Rob 15 MITEMPTS 750.89 Assit w/Intent to Rob LIFE ATTEMPTS 750.89 Assit w/Intent to Rob LIFE ATTEMPTS 750.90 Assit - Pregnant Indiv. Intent Cause Miscarriage/Stillbirth ATTEMPTS 750.90A Assit - Pregnant Indiv. Cause Miscarriage/Stillbirth ATTEMPTS 750.90DA Pregnant Indiv OUIL Cause Miscarriage/Stillbirth ATTEMPTS 752.10031				
Compiled Laws Offense ATTEMPTS Max. Penalty 750.81D2 Police Officer - Asslt/Resist/ Obstruct Cause Injury ATTEMPTS 750.81D3 Police Officer - Asslt/Resist/Obstruct Serious Impairment 15 750.82 Felonious Assault ATTEMPTS 750.82 Weapon-Free Schools - Asslt with Dangerous Weapon ATTEMPTS 750.83 Assit w/Intent to Murder ATTEMPTS 750.84 Assit w/Intent to do Great Body Harm Less Than Murder ATTEMPTS 10 750.85 Torture ASSIT with Harm Less Than Murder ATTEMPTS 10 750.86 Assit w/Intent to Maim ATTEMPTS 10 750.87 Assit w/Intent to Commit Felony ATTEMPTS 10 750.88 Assit w/Intent to Rob ATTEMPTS 15 750.89 Assit w/Intent to Rob ATTEMPTS 15 750.89 Assit ville Unarmed ATTEMPTS ATTEMPTS 750.90A Assit - Pregnant Indiv. Intent Cause Miscarriage/Stillbirth ATTEMPTS 750.90BA Assit - Pregnant Indiv. Cause Miscarriage/Stillbirth ATTEMPTS 750.90DA Pregnant Indiv OUIL Cause Miscarriage/Stillbirth ATTEMPTS 752.10031 Health Care				
Compiled Laws Offense ATTEMPTS Max. Penalty 750.81D2 Police Officer - Asslt/Resist/ Obstruct Cause Injury ATTEMPTS 750.81D3 Police Officer - Asslt/Resist/Obstruct Serious Impairment 15 750.82 Felonious Assault ATTEMPTS 750.82 Weapon-Free Schools - Asslt with Dangerous Weapon ATTEMPTS 750.83 Assit w/Intent to Murder ATTEMPTS 750.84 Assit w/Intent to do Great Body Harm Less Than Murder ATTEMPTS 10 750.85 Torture ASSIT with Harm Less Than Murder ATTEMPTS 10 750.86 Assit w/Intent to Maim ATTEMPTS 10 750.87 Assit w/Intent to Commit Felony ATTEMPTS 10 750.88 Assit w/Intent to Rob ATTEMPTS 15 750.89 Assit w/Intent to Rob ATTEMPTS 15 750.89 Assit ville Unarmed ATTEMPTS ATTEMPTS 750.90A Assit - Pregnant Indiv. Intent Cause Miscarriage/Stillbirth ATTEMPTS 750.90BA Assit - Pregnant Indiv. Cause Miscarriage/Stillbirth ATTEMPTS 750.90DA Pregnant Indiv OUIL Cause Miscarriage/Stillbirth ATTEMPTS 752.10031 Health Care				
Compiled Laws Offense ATTEMPTS Max. Penalty 750.81D2 Police Officer - AssIt/Resist/ Obstruct Cause Injury ATTEMPTS 750.81D3 Police Officer - AssIt/Resist/Obstruct Serious Impairment 15 750.82 Felonious Assault ATTEMPTS 750.82 Weapon-Free Schools - AssIt with Dangerous Weapon ATTEMPTS 750.83 Assit w/Intent to Murder ATTEMPTS 750.84 Assit w/Intent to do Great Body Harm Less Than Murder ATTEMPTS 10 750.85 Torture IFF LIFE ATTEMPTS 750.86 Assit w/Intent to Maim ATTEMPTS 10 750.87 Assit w/Intent to Commit Felony Hulled Ammed ATTEMPTS 10 750.88 Assit w/Intent to Rob Hulled ATTEMPTS 15 750.89 Assit w/Intent to Rob Hulled ATTEMPTS ATTEMPTS 750.90A Assit - Pregnant Indiv. Intent Cause Miscarriage/Stillbirth ATTEMPTS 750.90BA Assit - Pregnant Indiv. Cause Miscarriage/Stillbirth ATTEMPTS 750.90DA Pregnant Indiv. OUIL Cause Miscarriage/Stillbirth ATTEMPTS 750.91 Homicide - Attempted Murder Miscarriage/Stillbirth ATTEMPTS 752.10031 <td></td> <td></td> <td></td> <td></td>				
Compiled Laws Offense Max. Penalty 750.81D2 Police Officer - AssIt/Resist/ Obstruct Cause Injury ATTEMPTS 750.81D3 Police Officer - AssIt/Resist/Obstruct Serious Impairment ATTEMPTS 750.82 Felonious Assault 4 ATTEMPTS 750.82 Weapon-Free Schools - AssIt with Dangerous Weapon 4 ATTEMPTS 750.83 AssIt w/Intent to Murder LIFE ATTEMPTS 750.84 AssIt w/Intent to do Great Body Harm Less Than Murder 10 ATTEMPTS 750.85 Torture LIFE ATTEMPTS 750.86 AssIt w/Intent to Maim 10 ATTEMPTS 750.86 AssIt w/Intent to Commit Felony 10 ATTEMPTS 750.87 AssIt w/Intent to Rob While Unarmed ATTEMPTS 750.89 AssIt w/Intent to Rob While Armed ATTEMPTS 750.90A AssIt - Pregnant Indiv. Intent Cause Miscarriage/Stillbirth LIFE ATTEMPTS 750.90BA AssIt - Pregnant Indiv. Cause Miscarriage/Stillbirth 15 Miscarriage/Stillbirth 750.91 Homicide - Attempted Murder LIFE ATTEMPTS 752.10031 Health Care Fraud - False Claim Miscarriage/Stillbirth 4 ATTEMPTS				
750.81D2 Police Officer - AssIt/Resist/ Obstruct Cause Injury ATTEMPTS 750.81D3 Police Officer - AssIt/Resist/Obstruct Serious Impairment 15 ATTEMPTS 750.82 Felonious Assault 4 ATTEMPTS 750.82 Weapon-Free Schools - AssIt with Dangerous Weapon 4 ATTEMPTS 750.83 Assit w/Intent to Murder LIFE ATTEMPTS 750.84 Assit w/Intent to do Great Body Harm Less Than Murder 10 ATTEMPTS 750.85 Torture LIFE ATTEMPTS 750.86 Assit w/Intent to Maim 10 ATTEMPTS 750.87 Assit w/Intent to Commit Felony 10 ATTEMPTS 750.88 Assit w/Intent to Rob 15 While Unarmed ATTEMPTS 750.89 Assit w/Intent to Rob LIFE Miscarriage/Stillbirth ATTEMPTS 750.90A Assit - Pregnant Indiv. Intent Cause Miscarriage/Stillbirth ATTEMPTS 750.90BA Assit - Pregnant Indiv. Cause Miscarriage/Stillbirth 15 ATTEMPTS 750.91 Homicide - Attempted Murder LIFE ATTEMPTS 750.92 Health Care Fraud - False Claim Miscarriage/Stillbirth ATTEMPTS 752.10031 Health Care Fraud - Sale		0 11 1 1	055	
Obstruct Cause Injury ATTEMPTS 750.81D3 Police Officer - Assit/Resist/Obstruct Serious Impairment 15 Serious Impairment 750.82 Felonious Assault 4 ATTEMPTS 750.82 Weapon-Free Schools - Assit with Dangerous Weapon 4 ATTEMPTS 750.83 Assit w/Intent to Murder LIFE ATTEMPTS 750.84 Assit w/Intent to do Great Body Harm Less Than Murder ATTEMPTS 750.85 Torture LIFE ATTEMPTS 750.86 Assit w/Intent to Maim 10 ATTEMPTS 750.87 Assit w/Intent to Commit Felony ATTEMPTS 10 ATTEMPTS 750.88 Assit w/Intent to Rob Mile Unarmed ATTEMPTS 750.89 Assit w/Intent to Rob LIFE While Armed ATTEMPTS 750.90A Assit - Pregnant Indiv. Intent Cause Miscarriage/Stillbirth ATTEMPTS 750.90BA Assit - Pregnant Indiv. Cause Miscarriage/Stillbirth ATTEMPTS 750.91 Homicide - Attempted Murder LIFE ATTEMPTS 750.91 Health Care Fraud - False Claim ATTEMPTS 752.10031 Health Care Fraud - Sales Statement ATTEMPTS 752.10032 Health Care Fraud - False Statement ATTEMPTS <tr< td=""><td></td><td></td><td></td><td></td></tr<>				
750.81D3 Police Officer - AssIt/Resist/Obstruct Serious Impairment 15 ATTEMPTS 750.82 Felonious Assault 4 ATTEMPTS 750.82 Weapon-Free Schools - AssIt with Dangerous Weapon 4 ATTEMPTS 750.83 AssIt w/Intent to Murder LIFE ATTEMPTS 750.84 AssIt w/Intent to do Great Body 10 Harm Less Than Murder ATTEMPTS 750.85 Torture LIFE ATTEMPTS 750.86 AssIt w/Intent to Maim 10 ATTEMPTS 750.87 AssIt w/Intent to Commit Felony 10 ATTEMPTS 10 ATTEMPTS 750.88 AssIt w/Intent to Rob 15 While Unarmed ATTEMPTS ATTEMPTS 750.89 AssIt w/Intent to Rob 14 LIFE While Armed ATTEMPTS ATTEMPTS 750.90A Assit - Pregnant Indiv. Intent Cause Miscarriage/Stillbirth ATTEMPTS ATTEMPTS 750.90BA Assit - Pregnant Indiv. Cause 15 Miscarriage/Stillbirth ATTEMPTS ATTEMPTS 750.91 Homicide - Attempted Murder ATTEMPTS LIFE ATTEMPTS 752.10031 Health Care Fraud - False Claim ATTEMPTS 4 ATTEMPTS 752.10032 Health Care Fraud - False Statement 4 ATTEMPTS 4 ATTEMPTS 752.1005 Health Care Fraud - Con		750.81D2		•
Serious Impairment ATTEMPTS 750.82 Felonious Assault 4 750.822 Weapon-Free Schools - AssIt with Dangerous Weapon 4 750.83 AssIt w/Intent to Murder LIFE ATTEMPTS 750.84 AssIt w/Intent to do Great Body Harm Less Than Murder 10 750.85 Torture LIFE ATTEMPTS 750.86 AssIt w/Intent to Maim 10 750.87 AssIt w/Intent to Commit Felony 10 ATTEMPTS ATTEMPTS 750.88 AssIt w/Intent to Rob 15 While Unarmed ATTEMPTS 750.89 AssIt w/Intent to Rob LIFE ATTEMPTS 750.90A AssIt - Pregnant Indiv. Intent Cause Miscarriage/Stillbirth ATTEMPTS 750.90BA AssIt - Pregnant Indiv. Cause Miscarriage/Stillbirth ATTEMPTS 750.90DA Pregnant Indiv OUIL Cause Miscarriage/Stillbirth ATTEMPTS 750.91 Homicide - Attempted Murder Miscarriage/Stillbirth LIFE ATTEMPTS 752.10031 Health Care Fraud - False Claim ATTEMPTS ATTEMPTS 752.10032 Health Care Fraud - Medically Miscarriage/Stillbirth		750.0450		–
T50.82 Felonious Assault		750.81D3		
TSD.822 Weapon-Free Schools - AssIt with Dangerous Weapon ATTEMPTS	ŀ	750.02		
750.822 Weapon-Free Schools - AssIt with Dangerous Weapon 4 ATTEMPTS 750.83 AssIt w/Intent to Murder LIFE ATTEMPTS 750.84 AssIt w/Intent to do Great Body Harm Less Than Murder 10 ATTEMPTS 750.85 Torture LIFE ATTEMPTS 750.86 AssIt w/Intent to Maim 10 ATTEMPTS 750.87 AssIt w/Intent to Commit Felony 10 ATTEMPTS 750.88 AssIt w/Intent to Rob Mile Unarmed ATTEMPTS 750.89 AssIt w/Intent to Rob Mile Armed LIFE ATTEMPTS 750.90A AssIt - Pregnant Indiv. Intent Cause Miscarriage/Stillbirth LIFE ATTEMPTS 750.90BA AssIt - Pregnant Indiv. Cause Miscarriage/Stillbirth ATTEMPTS 750.91 Homicide - Attempted Murder Miscarriage/Stillbirth ATTEMPTS 750.91 Homicide - Attempted Murder Miscarriage/Stillbirth ATTEMPTS 752.10031 Health Care Fraud - False Claim ATTEMPTS ATTEMPTS 752.10032 Health Care Fraud - False Statement ATTEMPTS ATTEMPTS 752.10033 Health Care Fraud - Conspiracy ATTEMPTS ATTEMPTS 752.10042 Copy Audio/Video For Gain - Selony ATTEMPTS<		750.62	reioilious Assault	•
Dangerous Weapon	ŀ	750 822	Weapon-Free Schools - Asslt with	
750.83 Assit w/Intent to Murder LIFE ATTEMPTS 750.84 Assit w/Intent to do Great Body Harm Less Than Murder 10 ATTEMPTS 750.85 Torture LIFE ATTEMPTS 750.86 Assit w/Intent to Maim 10 ATTEMPTS 750.87 Assit w/Intent to Commit Felony 10 ATTEMPTS 750.88 Assit w/Intent to Rob 15 While Unarmed 750.89 Assit w/Intent to Rob LIFE While Armed 750.90A Assit - Pregnant Indiv. Intent Cause Miscarriage/Stillbirth LIFE ATTEMPTS 750.90BA Assit - Pregnant Indiv. Cause 15 Miscarriage/Stillbirth 750.90DA Pregnant Indiv OUIL Cause 15 Miscarriage/Stillbirth 750.90DA Pregnant Indiv OUIL Cause 15 Miscarriage/Stillbirth 750.90DA Pregnant Indiv OUIL Cause 15 Miscarriage/Stillbirth 750.91 Homicide - Attempted Murder LIFE ATTEMPTS 752.10031 Health Care Fraud - False Claim 4 ATTEMPTS 752.10032 Health Care Fraud - Medically 4 ATTEMPTS 752.1005 Health Care Fraud - Conspiracy 10 ATTEMPTS 752.10542 <td< td=""><td></td><td>750.022</td><td>-</td><td>-</td></td<>		750.022	-	-
750.84 Assit w/Intent to do Great Body Harm Less Than Murder 10 ATTEMPTS 750.85 Torture LIFE ATTEMPTS 750.86 Assit w/Intent to Maim 10 ATTEMPTS 750.87 Assit w/Intent to Commit Felony 10 ATTEMPTS 750.88 Assit w/Intent to Rob While Unarmed 15 ATTEMPTS 750.89 Assit w/Intent to Rob While Armed ATTEMPTS 750.90A Assit - Pregnant Indiv. Intent Cause Miscarriage/Stillbirth LIFE ATTEMPTS 750.90BA Assit - Pregnant Indiv. Cause Miscarriage/Stillbirth ATTEMPTS 750.90DA Pregnant Indiv OUIL Cause Miscarriage/Stillbirth ATTEMPTS 750.91 Homicide - Attempted Murder LIFE ATTEMPTS 752.10031 Health Care Fraud - False Claim ATTEMPTS 4 ATTEMPTS 752.10032 Health Care Fraud - Medically Unnecessary ATTEMPTS 4 ATTEMPTS 752.1003 Health Care Fraud - False Statement ATTEMPTS 4 ATTEMPTS 752.1005 Health Care Fraud - Conspiracy ATTEMPTS 10 ATTEMPTS 752.10542 Copy Audio/Video For Gain - Felony ATTEMPTS 5 Felony ATTEMPTS 752.542A Prisons - Riots ATTEMPTS 6		750.83		
Harm Less Than Murder				ATTEMPTS
Harm Less Than Murder		750.84	Asslt w/Intent to do Great Body	10
ATTEMPTS 750.86 Assit w/Intent to Maim 10 ATTEMPTS 10 ATTEMPTS				ATTEMPTS
750.86 Asslt w/Intent to Maim 10 750.87 Asslt w/Intent to Commit Felony 10 750.88 Asslt w/Intent to Rob 15 750.89 Asslt w/Intent to Rob LIFE While Unarmed ATTEMPTS 750.89 Asslt w/Intent to Rob LIFE While Armed ATTEMPTS 750.90A Asslt - Pregnant Indiv. Intent Cause LIFE Miscarriage/Stillbirth ATTEMPTS 750.90BA Asslt - Pregnant Indiv. Cause 15 Miscarriage/Stillbirth ATTEMPTS 750.90DA Pregnant Indiv OUIL Cause 15 Miscarriage/Stillbirth ATTEMPTS 750.91 Homicide - Attempted Murder LIFE ATTEMPTS LIFE ATTEMPTS ATTEMPTS 752.10031 Health Care Fraud - False Claim 4 ATTEMPTS ATTEMPTS 752.10032 Health Care Fraud - False Statement 4 ATTEMPTS ATTEMPTS 752.10542 Copy Audio/Video For Gain - Felony 5 ATTEMPTS <td></td> <td>750.85</td> <td>Torture</td> <td>LIFE</td>		750.85	Torture	LIFE
750.87 Assit w/Intent to Commit Felony 750.88 Assit w/Intent to Rob While Unarmed 750.89 Assit w/Intent to Rob While Armed 750.90A Assit - Pregnant Indiv. Intent Cause Miscarriage/Stillbirth 750.90BA Assit - Pregnant Indiv. Cause Miscarriage/Stillbirth 750.90A Assit - Pregnant Indiv. Cause Miscarriage/Stillbirth 750.90BA Assit - Pregnant Indiv. Cause Miscarriage/Stillbirth 750.90BA Assit - Pregnant Indiv. Cause Miscarriage/Stillbirth 750.90BA Assit - Pregnant Indiv. Cause Miscarriage/Stillbirth 750.90DA Pregnant Indiv OUIL Cause Miscarriage/Stillbirth 750.91 Homicide - Attempted Murder LIFE ATTEMPTS 752.10031 Health Care Fraud - False Claim 4 ATTEMPTS 752.10032 Health Care Fraud - Medically Unnecessary 752.10033 Health Care Fraud - False Statement ATTEMPTS 752.1005 Health Care Fraud - Conspiracy 752.1005 Health Care Fraud - Conspiracy 752.10542 Copy Audio/Video For Gain - Felony 752.191 Felonious Driving 752.542A Prisons - Riots 752.543 Unlawful Assembly 5 ATTEMPTS 752.7971C1 Computers - Fraudulent Access 5				ATTEMPTS
750.87 Assit w/Intent to Commit Felony 10 ATTEMPTS 750.88 Assit w/Intent to Rob 15 While Unarmed ATTEMPTS 750.89 Assit w/Intent to Rob LIFE While Armed ATTEMPTS 750.90A Assit - Pregnant Indiv. Intent Cause Miscarriage/Stillbirth ATTEMPTS 750.90BA Assit - Pregnant Indiv. Cause 15 Miscarriage/Stillbirth ATTEMPTS 750.90DA Pregnant Indiv OUIL Cause 15 Miscarriage/Stillbirth ATTEMPTS 750.90DA Pregnant Indiv OUIL Cause 15 Miscarriage/Stillbirth ATTEMPTS 750.91 Homicide - Attempted Murder LIFE ATTEMPTS 752.10031 Health Care Fraud - False Claim 4 ATTEMPTS 752.10032 Health Care Fraud - Medically 4 ATTEMPTS 752.10033 Health Care Fraud - False Statement 4 ATTEMPTS 752.1005 Health Care Fraud - Conspiracy 10 ATTEMPTS 752.10542 Copy Audio/Video For Gain - 5 Felony ATTEMPTS 752.191 Felonious Driving 2 ATTEMPTS 752.542A Prisons - Riots 10 ATTEMPTS 752.7971C1 Computers - Fraudulent Access 5		750.86	AssIt w/Intent to Maim	
750.88 Asslt w/Intent to Rob While Unarmed ATTEMPTS 750.89 Asslt w/Intent to Rob UIFE While Armed ATTEMPTS 750.90A Asslt - Pregnant Indiv. Intent Cause Miscarriage/Stillbirth ATTEMPTS 750.90BA Asslt - Pregnant Indiv. Cause Miscarriage/Stillbirth ATTEMPTS 750.90DA Pregnant Indiv OUIL Cause Miscarriage/Stillbirth ATTEMPTS 750.91 Homicide - Attempted Murder LIFE ATTEMPTS 752.10031 Health Care Fraud - False Claim ATTEMPTS 752.10032 Health Care Fraud - Medically Unnecessary ATTEMPTS 752.10033 Health Care Fraud - False Statement ATTEMPTS 752.1005 Health Care Fraud - Conspiracy ATTEMPTS 752.10542 Copy Audio/Video For Gain - 5 Felony ATTEMPTS 752.191 Felonious Driving 2 ATTEMPTS 752.542A Prisons - Riots 10 ATTEMPTS 752.7971C1 Computers - Fraudulent Access 5	ı.			
750.88AssIt w/Intent to Rob While Unarmed15 ATTEMPTS750.89AssIt w/Intent to Rob While ArmedLIFE While Armed750.90AAssIt - Pregnant Indiv. Intent Cause Miscarriage/StillbirthLIFE ATTEMPTS750.90BAAssIt - Pregnant Indiv. Cause15 Miscarriage/Stillbirth750.90DAPregnant Indiv OUIL Cause Miscarriage/Stillbirth15 ATTEMPTS750.91Homicide - Attempted Murder Homicide - Attempted MurderLIFE ATTEMPTS752.10031Health Care Fraud - False Claim Unnecessary4 ATTEMPTS752.10032Health Care Fraud - Medically Unnecessary4 ATTEMPTS752.10033Health Care Fraud - False Statement ATTEMPTS4 ATTEMPTS752.1005Health Care Fraud - Conspiracy Felony10 ATTEMPTS752.10542Copy Audio/Video For Gain - Felony5 ATTEMPTS752.191Felonious Driving2 ATTEMPTS752.542APrisons - Riots10 ATTEMPTS752.543Unlawful Assembly5 ATTEMPTS752.7971C1Computers - Fraudulent Access5		750.87	AssIt w/Intent to Commit Felony	
While Unarmed ATTEMPTS 750.89 Asslt w/Intent to Rob UIFE While Armed ATTEMPTS 750.90A Asslt - Pregnant Indiv. Intent Cause Miscarriage/Stillbirth ATTEMPTS 750.90BA Asslt - Pregnant Indiv. Cause 15 Miscarriage/Stillbirth ATTEMPTS 750.90DA Pregnant Indiv OUIL Cause 15 Miscarriage/Stillbirth ATTEMPTS 750.91 Homicide - Attempted Murder LIFE ATTEMPTS 752.10031 Health Care Fraud - False Claim 4 ATTEMPTS 752.10032 Health Care Fraud - Medically Unnecessary ATTEMPTS 752.10033 Health Care Fraud - False Statement 4 ATTEMPTS 752.1005 Health Care Fraud - Conspiracy 10 ATTEMPTS 752.10542 Copy Audio/Video For Gain - Felony ATTEMPTS 752.191 Felonious Driving 2 ATTEMPTS 752.542A Prisons - Riots 10 ATTEMPTS 752.7971C1 Computers - Fraudulent Access 5				
750.89 Asslt w/Intent to Rob While Armed While Armed ATTEMPTS 750.90A Asslt - Pregnant Indiv. Intent Cause Miscarriage/Stillbirth ATTEMPTS 750.90BA Asslt - Pregnant Indiv. Cause Miscarriage/Stillbirth ATTEMPTS 750.90DA Pregnant Indiv OUIL Cause Miscarriage/Stillbirth ATTEMPTS 750.91 Homicide - Attempted Murder LIFE ATTEMPTS 752.10031 Health Care Fraud - False Claim 4 ATTEMPTS 752.10032 Health Care Fraud - Medically Unnecessary ATTEMPTS 752.10033 Health Care Fraud - False Statement 4 ATTEMPTS 752.1005 Health Care Fraud - Conspiracy 752.1005 Health Care Fraud - Conspiracy 752.10542 Copy Audio/Video For Gain - Felony ATTEMPTS 752.191 Felonious Driving 2 ATTEMPTS 752.542A Prisons - Riots 10 ATTEMPTS 752.7971C1 Computers - Fraudulent Access 5		/50.88		
While ArmedATTEMPTS750.90AAsslt - Pregnant Indiv. Intent Cause Miscarriage/StillbirthLIFE ATTEMPTS750.90BAAsslt - Pregnant Indiv. Cause Miscarriage/Stillbirth15 ATTEMPTS750.90DAPregnant Indiv OUIL Cause Miscarriage/Stillbirth15 ATTEMPTS750.91Homicide - Attempted MurderLIFE ATTEMPTS752.10031Health Care Fraud - False Claim ATTEMPTS4 ATTEMPTS752.10032Health Care Fraud - Medically Unnecessary4 ATTEMPTS752.10033Health Care Fraud - False Statement ATTEMPTS4 ATTEMPTS752.1005Health Care Fraud - Conspiracy 10 ATTEMPTS10 ATTEMPTS752.10542Copy Audio/Video For Gain - Felony ATTEMPTS5 ATTEMPTS752.191Felonious Driving 2 ATTEMPTS2 ATTEMPTS752.542APrisons - Riots 10 ATTEMPTS10 ATTEMPTS752.543Unlawful Assembly 5 ATTEMPTS5 ATTEMPTS752.7971C1Computers - Fraudulent Access 55	ŀ	750.00		
750.90A Asslt - Pregnant Indiv. Intent Cause Miscarriage/Stillbirth ATTEMPTS 750.90BA Asslt - Pregnant Indiv. Cause 15 Miscarriage/Stillbirth ATTEMPTS 750.90DA Pregnant Indiv OUIL Cause 15 Miscarriage/Stillbirth ATTEMPTS 750.91 Homicide - Attempted Murder LIFE ATTEMPTS 752.10031 Health Care Fraud - False Claim 4 ATTEMPTS 752.10032 Health Care Fraud - Medically Unnecessary ATTEMPTS 752.10033 Health Care Fraud - False Statement 4 ATTEMPTS 752.1005 Health Care Fraud - Conspiracy 10 ATTEMPTS 752.10542 Copy Audio/Video For Gain - 5 Felony ATTEMPTS 752.191 Felonious Driving 2 ATTEMPTS 752.542A Prisons - Riots 10 ATTEMPTS 752.7971C1 Computers - Fraudulent Access 5		730.69		
Miscarriage/Stillbirth ATTEMPTS 750.90BA Asslt - Pregnant Indiv. Cause Miscarriage/Stillbirth ATTEMPTS 750.90DA Pregnant Indiv OUIL Cause Miscarriage/Stillbirth ATTEMPTS 750.91 Homicide - Attempted Murder LIFE ATTEMPTS 752.10031 Health Care Fraud - False Claim ATTEMPTS 752.10032 Health Care Fraud - Medically Unnecessary ATTEMPTS 752.10033 Health Care Fraud - False Statement ATTEMPTS 752.1005 Health Care Fraud - Conspiracy 10 ATTEMPTS 752.10542 Copy Audio/Video For Gain - 5 Felony ATTEMPTS 752.191 Felonious Driving 2 ATTEMPTS 752.542A Prisons - Riots 10 ATTEMPTS 752.7971C1 Computers - Fraudulent Access 5	ŀ	750 904		
750.90BA Asslt - Pregnant Indiv. Cause Miscarriage/Stillbirth ATTEMPTS 750.90DA Pregnant Indiv OUIL Cause Miscarriage/Stillbirth ATTEMPTS 750.91 Homicide - Attempted Murder LIFE ATTEMPTS 752.10031 Health Care Fraud - False Claim 4 ATTEMPTS 752.10032 Health Care Fraud - Medically Unnecessary ATTEMPTS 752.10033 Health Care Fraud - False Statement 4 ATTEMPTS 752.1005 Health Care Fraud - Conspiracy 10 ATTEMPTS 752.10542 Copy Audio/Video For Gain - 5 Felony ATTEMPTS 752.191 Felonious Driving 2 ATTEMPTS 752.542A Prisons - Riots 10 ATTEMPTS 752.543 Unlawful Assembly 5 ATTEMPTS 752.7971C1 Computers - Fraudulent Access 5		730.707	=	
Miscarriage/Stillbirth ATTEMPTS 750.90DA Pregnant Indiv OUIL Cause Miscarriage/Stillbirth ATTEMPTS 750.91 Homicide - Attempted Murder LIFE ATTEMPTS 752.10031 Health Care Fraud - False Claim 4 ATTEMPTS 752.10032 Health Care Fraud - Medically Unnecessary ATTEMPTS 752.10033 Health Care Fraud - False Statement 4 ATTEMPTS 752.1005 Health Care Fraud - Conspiracy 10 ATTEMPTS 752.10542 Copy Audio/Video For Gain - 5 Felony ATTEMPTS 752.191 Felonious Driving 2 ATTEMPTS 752.542A Prisons - Riots 10 ATTEMPTS 752.543 Unlawful Assembly 5 ATTEMPTS 752.7971C1 Computers - Fraudulent Access 5		750.90BA		
750.90DAPregnant Indiv OUIL Cause Miscarriage/Stillbirth15 ATTEMPTS750.91Homicide - Attempted MurderLIFE ATTEMPTS752.10031Health Care Fraud - False Claim4 ATTEMPTS752.10032Health Care Fraud - Medically Unnecessary4 ATTEMPTS752.10033Health Care Fraud - False Statement ATTEMPTS4 ATTEMPTS752.1005Health Care Fraud - Conspiracy Felony10 ATTEMPTS752.10542Copy Audio/Video For Gain - Felony5 ATTEMPTS752.191Felonious Driving ATTEMPTS2 ATTEMPTS752.542APrisons - Riots ATTEMPTS10 ATTEMPTS752.543Unlawful Assembly ATTEMPTS5 ATTEMPTS752.7971C1Computers - Fraudulent Access5			3	ATTEMPTS
750.91 Homicide - Attempted Murder LIFE ATTEMPTS 752.10031 Health Care Fraud - False Claim 4 ATTEMPTS 752.10032 Health Care Fraud - Medically Unnecessary ATTEMPTS 752.10033 Health Care Fraud - False Statement 4 ATTEMPTS 752.1005 Health Care Fraud - Conspiracy 10 ATTEMPTS 752.10542 Copy Audio/Video For Gain - 5 Felony ATTEMPTS 752.191 Felonious Driving 2 ATTEMPTS 752.542A Prisons - Riots 10 ATTEMPTS 752.543 Unlawful Assembly 5 ATTEMPTS 752.7971C1 Computers - Fraudulent Access 5		750.90DA		15
ATTEMPTS 752.10031 Health Care Fraud - False Claim 4 752.10032 Health Care Fraud - Medically Unnecessary 4 752.10033 Health Care Fraud - False Statement ATTEMPTS 4 752.1005 Health Care Fraud - Conspiracy 10 752.10542 Copy Audio/Video For Gain - Felony 5 752.191 Felonious Driving 2 752.542A Prisons - Riots 10 752.543 Unlawful Assembly 5 752.7971C1 Computers - Fraudulent Access 5			=	ATTEMPTS
752.10031 Health Care Fraud - False Claim 4 ATTEMPTS 752.10032 Health Care Fraud - Medically Unnecessary 4 ATTEMPTS 752.10033 Health Care Fraud - False Statement ATTEMPTS 4 ATTEMPTS 752.1005 Health Care Fraud - Conspiracy 10 ATTEMPTS 10 ATTEMPTS 752.10542 Copy Audio/Video For Gain - Felony ATTEMPTS 5 ATTEMPTS 752.191 Felonious Driving 2 ATTEMPTS 2 ATTEMPTS 752.542A Prisons - Riots 10 ATTEMPTS 10 ATTEMPTS 752.543 Unlawful Assembly 5 ATTEMPTS 5 ATTEMPTS 752.7971C1 Computers - Fraudulent Access 5 5		750.91	Homicide - Attempted Murder	LIFE
T52.10032 Health Care Fraud - Medically Unnecessary ATTEMPTS T52.10033 Health Care Fraud - False Statement ATTEMPTS T52.1005 Health Care Fraud - Conspiracy 10 ATTEMPTS T52.10542 Copy Audio/Video For Gain - 5 Felony ATTEMPTS T52.191 Felonious Driving 2 ATTEMPTS T52.542A Prisons - Riots 10 ATTEMPTS T52.543 Unlawful Assembly 5 ATTEMPTS T52.7971C1 Computers - Fraudulent Access 5				ATTEMPTS
752.10032 Health Care Fraud - Medically Unnecessary 752.10033 Health Care Fraud - False Statement ATTEMPTS 752.1005 Health Care Fraud - Conspiracy 10 ATTEMPTS 752.10542 Copy Audio/Video For Gain - Felony ATTEMPTS 752.191 Felonious Driving 2 ATTEMPTS 752.542A Prisons - Riots 10 ATTEMPTS 752.543 Unlawful Assembly 5 ATTEMPTS 752.7971C1 Computers - Fraudulent Access 5		752.10031	Health Care Fraud - False Claim	•
Unnecessary ATTEMPTS 752.10033 Health Care Fraud - False Statement 4 ATTEMPTS 752.1005 Health Care Fraud - Conspiracy 10 ATTEMPTS 752.10542 Copy Audio/Video For Gain - Felony 5 Felony 752.191 Felonious Driving 2 ATTEMPTS 752.542A Prisons - Riots 10 ATTEMPTS 752.543 Unlawful Assembly 5 ATTEMPTS 752.7971C1 Computers - Fraudulent Access 5				
752.10033 Health Care Fraud - False Statement ATTEMPTS 752.1005 Health Care Fraud - Conspiracy 10 ATTEMPTS 752.10542 Copy Audio/Video For Gain - Felony 5 Felony 752.191 Felonious Driving 2 ATTEMPTS 752.542A Prisons - Riots 10 ATTEMPTS 752.543 Unlawful Assembly 5 ATTEMPTS 752.7971C1 Computers - Fraudulent Access 5		752.10032	•	
ATTEMPTS 752.1005 Health Care Fraud - Conspiracy 10 ATTEMPTS 752.10542 Copy Audio/Video For Gain - Felony 5 ATTEMPTS 752.191 Felonious Driving 2 ATTEMPTS 752.542A Prisons - Riots 10 ATTEMPTS 752.543 Unlawful Assembly 5 ATTEMPTS 752.7971C1 Computers - Fraudulent Access 5		750 40000		
752.1005 Health Care Fraud - Conspiracy 10 ATTEMPTS 752.10542 Copy Audio/Video For Gain - Felony 5 ATTEMPTS 752.191 Felonious Driving 2 ATTEMPTS 752.542A Prisons - Riots 10 ATTEMPTS 752.543 Unlawful Assembly 5 ATTEMPTS 752.7971C1 Computers - Fraudulent Access 5		/52.10033	Health Care Fraud - False Statemen	
ATTEMPTS 752.10542 Copy Audio/Video For Gain - 5 Felony ATTEMPTS 752.191 Felonious Driving 2 ATTEMPTS 752.542A Prisons - Riots 10 ATTEMPTS 752.543 Unlawful Assembly 5 ATTEMPTS 752.7971C1 Computers - Fraudulent Access 5		752 1005	Hoalth Caro Eroud Cononiron	
752.10542 Copy Audio/Video For Gain - 5 Felony ATTEMPTS 752.191 Felonious Driving 2 ATTEMPTS 752.542A Prisons - Riots 10 ATTEMPTS 752.543 Unlawful Assembly 5 ATTEMPTS 752.7971C1 Computers - Fraudulent Access 5		732.1005	neami Care Fraud - Conspiracy	
Felony ATTEMPTS 752.191 Felonious Driving 2 ATTEMPTS 752.542A Prisons - Riots 10 ATTEMPTS 752.543 Unlawful Assembly 5 ATTEMPTS 752.7971C1 Computers - Fraudulent Access 5		752 10542	Conv Audio/Video For Gain -	
752.191 Felonious Driving 2 ATTEMPTS 752.542A Prisons - Riots 10 ATTEMPTS 752.543 Unlawful Assembly 5 ATTEMPTS 752.7971C1 Computers - Fraudulent Access 5		. 32. 13042		
ATTEMPTS 752.542A Prisons - Riots 10 ATTEMPTS 752.543 Unlawful Assembly 5 ATTEMPTS 752.7971C1 Computers - Fraudulent Access 5		752.191		
752.543 Unlawful Assembly 5 ATTEMPTS 752.7971C1 Computers - Fraudulent Access 5			3	_
752.543 Unlawful Assembly 5 ATTEMPTS 752.7971C1 Computers - Fraudulent Access 5		752.542A	Prisons - Riots	10
ATTEMPTS 752.7971C1 Computers - Fraudulent Access 5				ATTEMPTS
752.7971C1 Computers - Fraudulent Access 5		752.543	Unlawful Assembly	5
				ATTEMPTS
\$1,000 - < \$20,000 ATTEMPTS		752.7971C1		
			\$1,000 - < \$20,000	ATTEMPTS

	DISPOSITIONS				
Total	Prison	Probation	Jail*	Other**	
	25%	48%	18%	9%	
61,134	16,574	28,707	10,685	5,168	
7,303	614	4,288	1,437	964	
147	47	65	22	13	
19		10	8	1	
3	3				
1,824	535	855	267	167	
339	14	234	82 3	9	
	'	'	3		
159	157		2		
1	1	150	20	20	
615 42	397 19	150 16	30 5	38 2	
14	14	10	<u> </u>		
7	4	3 1			
6	2	3	1		
1	1				
82	40	19	4	19	
4		2	1	1	
165	138	24	2	1	
1	1				
1	1				
1	1				
31	31				
11		4	7		
5		4	1		
1		1			
1		1			
50	3	40	7		
17		11	3	3	
1			1		
4	4				
2		1	1		
3	1	2			

Page 22 of 22

			VIOLATIONS
			ATTEMPTS
	Compiled Laws	Offense	Max. Penalty
	752.7971D1	Computers - Fraudulent Access	10
		\$20,000 or More	ATTEMPTS
	752.7972A	Computers - Unauthorized Access	5 ATTEMPTS
	752.7973B	Computers - Use to Commit Crime	2
	702.77.02	Max > 1 - < 2 yrs	ATTEMPTS
	752.7973C	Computers - Use to Commit Crime	4
		Max 2 - < 4 yrs	ATTEMPTS
	752.7973D	Computers - Use to Commit Crime	7
		Max 4 - < 10 yrs	ATTEMPTS
	752.7973E	Computers - Use to Commit Crime	10
		Max 10 - < 20 yrs	ATTEMPTS
	752.7973F	Computers - Use to Commit Crime	20
-		Max 20 yrs or More	ATTEMPTS
	752.811	B & E - Coin-Operated Device	3
-	750 0444	D. F. Oaks Onwested Device	ATTEMPTS
	752.811A	B & E - Coin-Operated Device	3 ATTEMPTS
-	752.811B	B & E - Possess Tool to Open	3
	732.0116	Coin-Operated Device	ATTEMPTS
-	752.861	Weapons - Firearms, Careless	2
	702.001	Use Cause Injury/Death	ATTEMPTS
	767.61A	Offense by Sexually	LIFE
		Delinquent	ATTEMPTS
	767A.91A	Prosecutor's Investigative	15
		Subpoena Perjury	ATTEMPTS
	769.12	Habitual Offender - 4th Offense	LIFE
			ATTEMPTS
	800.2811	Prisons - Furnish Contraband to	5
ŀ		Prisoner In Prison	ATTEMPTS
	800.2812	Prisons - Furnish Contraband to	5
-	000 0015	Prisoner Outside Prison	ATTEMPTS
	800.2813	Prisons - Bring Contraband Into	5 ATTEMPTS
	800.2814	Prisons - Prisoner Possess	5
		Contraband	ATTEMPTS
	800.2834	Prisons - Prisoner Possessing	5
j.		Weapon	ATTEMPTS
	800.283A	Prisons - Furnish Cellphone to Prisoner	5 ATTEMPTS
1	801.2622	Jails - Prisoner Possess	5 ATTEMPTS
	001.2022	Weapon	ATTEMPTS
	801.2631	Jails - Furnish Contraband to	5
		Prisoner	ATTEMPTS
	801.2632	Jails - Prisoner Possessing	5
		Contraband	ATTEMPTS

	DISPOSITIONS				
Total	Prison 25%	Probation 48%	Jail* 18%	Other** 9%	
61,134	16,574	28,707	10,685	5,168	
7,303	614	4,288	1,437	964	
1		1			
5 1		3 1	1	1	
3	2	1			
12	2	9		1	
75	21	46	3	5	
4		2		2	
9	6	2	1		
1	1				
23	23				
1			1		
55	18	17	11	9	
11		6	2	3	
1			1		
15	1	8	4	2	
1		1			
2	2				
3	3				
15	4	4	6	1	
3		3			
1			1		
14 5	2	6 2	5 3	1	
28	20	4	4		
5	1	1	3		
66	63	1	2		
11	10		1		
1	1				
6	2	1	3		
26	3	8	15		
2		2			
44	4	16	23	1	
6		2	4		

NOTE: Be sure to check for related offense codes when examining a particular type of crime. They may or may not be in sequential order or even on the same page.

Offenders may have multiple dispositions.

 $^{{}^{\}star}\text{Includes Fine, Restitution, and Costs.}$

^{**}Includes Delayed and Suspended Sentences and HYTA Probation.

Page 1 of 12

		VIOLATIONS
	9.55	ATTEMPTS
Compiled Laws	s Offense	Max. Penalty
21.154	Public Officer - Embezzle/Divert Tax	
	Public Moneys	ATTEMPTS
28.2931	State ID Card - False Application	5
		ATTEMPTS
28.2951B-A	State ID Card - Alter/Forge/Use to	5
	Commit Felony or Misd	ATTEMPTS
28.2952-A	State ID Card - Alter/Forge Intent to	
	Deliver/Posess 2 or More	ATTEMPTS
28.425B3	Weapons/Pistols - False Info on	4
00.700	CCW Permit	ATTEMPTS
28.729	Sex Offender - Fail to Register	4 ATTEMPTS
20.72014	Cov Offender Fall to Deviate	
28.7291A	Sex Offender - Fail to Register	4 ATTEMPTS
28.7291B	Sex Offender - Fail to Register	7
20.72910	2nd Offense	ATTEMPTS
28.7291C	Sex Offender - Fail to Register	10
20.72910	3rd Offense	ATTEMPTS
28.7292C	Sex Offender - Fail to Report 3rd	4
20.72720	Sex enemies Tail to Report Sta	ATTEMPTS
28.7342B	Student Safety Zone - Work/Loiter	2
	2nd Offense	ATTEMPTS
168.932E	Election Law - Absentee Ballot Tamp	pering 5
		ATTEMPTS
168.932F	Election Law - Possess Absentee Ba	llot 5
		ATTEMPTS
168.932H	Election Law - Attempt to Influence	5
	Absentee Voter	ATTEMPTS
205.27	Taxes - Defraud/Evade Payment of	15
005.05		ATTEMPTS -
205.271A	Taxes - Fail to File/False Return	5
205 2740	Taylor Make/Daywitt Falls Del	ATTEMPTS
205.271C	Taxes - Make/Permit False Returns	5 ATTEMPTS
205 4292 4	Tobacco Products Tax Act Violations	5 ATTEMPTS
205.4282-A	Sell w/o Tax Stamp	attempts
205.4282	Tobacco Products Tax Act Violations	5
203.4202	Felony	ATTEMPTS
205.4286	Tobacco Products Tax Act	10
203.7200	Unauthorized Tax Stamps	ATTEMPTS
205.509	Possess & Transport Untaxed	5
	Cigarettes	ATTEMPTS
257.233A6	Motor Vehicles - Odometer Tamperii	
1 2 3		ATTEMPTS
257.254	MV Code - Intent to Pass False Title	
		ATTEMPTS
257.257	License Documents/Plates Forgery	5
		ATTEMPTS

	DISPOSITIONS				
Total	Prison	Probation	Jail*	Other**	
	22%	49%	18%	11%	
30,063	7,371	14,540	5,138	3,014	
4,279	273	2,428	963	615	
1		1			
9	1	4 2	4		
3	2		1		
2	1			1	
1		1			
503	104	193	199	7	
132	5	72	55		
5		1	4		
42	9	17	16		
14	8	1	5		
18	1	5	12		
2			2		
1		1			
1		1			
4		3	1		
1		1			
1			1		
2		2 1			
1	1	'			
1		1			
8		8			
8		6	1	1	
2		2			
1		1			
1			1		
3		2	1		
42	11	14 3	8	9	
54	3	33	17	1	
26		19	4	3	

Page 2 of 12

		VIOLATIONS
		ATTEMPTS
Compiled Laws	Offense N	Max. Penalty
257.3107A	Driver License-Forge w/Int Commit (Crime 10
2071010771	Max 10 yrs or More	ATTEMPTS
257.3107B	DriverLicense-Forge w/Int Commit C	
237.31076		ATTEMPTS
	Max 6 mos - < 10 yrs	
257.3109	Driver License-Forge Poss 2 or More	5
		ATTEMPTS
257.3291	Insurance Certificates - Possess/Sale	
	Stolen/Counterfeit	ATTEMPTS
257.6251	Drive M.V. Addict or Intox	15
		ATTEMPTS
257.62510C	Operate - OWI, 3rd Offense	1
	•	ATTEMPTS
257.6256	OWI - Impaired, 3rd Felony	5
207.0200	Timpan ca, ora relong	ATTEMPTS
257.6256D	OWI - Impaired w/Contr. Sub,	5
257.0250D		-
	3rd Offense	ATTEMPTS
257.6257A2	OWI - w/Occupant Less Than 16,	5
	2nd+ Offense	ATTEMPTS
257.903	Motor Vehicle Code - False Certificati	on 5
		ATTEMPTS
287.7441	Animal Industry Act - Felony Violatio	ns 5
		ATTEMPTS
324.31152A	Water Resources Protection Violation	2
		ATTEMPTS
328.2321	Funeral Contracts - Conversion	5
		ATTEMPTS
333.16294	Health Profession-Unauthorized Prac	tice 4
	Felony	ATTEMPTS
338.1053A	Security Guards - No Lic/Permission	4
330.1033A	=	ATTEMPTS
400.601-B	Connect Security Alarm Fraud - Welfare - Over \$500	
400.001-B	riauu - wellare - Over \$500	4
100 (00 =	E 1 W 16 /E V 1 1 2 2 2 2 2 2 2 2 2 2 2 2 2 2 2 2 2	ATTEMPTS
400.602-B	Fraud - Welfare (Fail to Inform) \$500	
	More	ATTEMPTS
400.602	Fraud - Welfare (Fail to Inform)	4
		ATTEMPTS
400.6071	Medicaid Fraud - False Claim	4
		ATTEMPTS
432.2181	Gambling Operations - Felony Violati	ons 10
	-	ATTEMPTS
432.2182	Gambling Activities - Felony Violation	ns 10
	i g mining readily relation	ATTEMPTS
432.30	Lottery - Forge/Counterfeit a Ticket	5
732.30	Lottery - ronge/counterrent a ricket	ATTEMPTS
440 0F017	File Folco/Frandulant Fire rain!	
440.95016	File False/Fraudulent Financial	5
	Statement	ATTEMPTS
445.4083	Second Hand Dealer - Buy/Sell Stole	
	Utility Co. Scrap Metal	ATTEMPTS

	DISPOSITIONS				
			Г		
Total	Prison	Probation	Jail*	Other**	
	22%	49%	18%	11%	
30,063	7,371	14,540	5,138	3,014	
4,279	273	2,428	963	615	
9	4	4	1		
10	1	3	6		
1		1			
6	2	3	1		
22		18	3	1	
3		2		1	
6		5	1		
30		28	2		
1			1		
3,801	695	2,792	313	1	
5		5			
83	6	69	8		
1		1			
33	1	21	11		
4		3	1		
1		1			
3		1	2		
8	1		7		
3	1	2			
2	'		2		
2		1	1		
49		42	7		
		27	3		
30					
251	1	244	5		
32	1	26	5		
	'				
5		2	2	1	
2		2			
8		8			
5	1	4			
1		1			
14	1	4	9		
4	1	2	1		
1		1	·		
		<u>'</u>	l		

Page 3 of 12

			VIOLATIONS
			ATTEMPTS
	Compiled Laws	Offense N	lax. Penalty
	445.4332	Buy/Sell Stolen Non Ferrous Metals,	5
ı.		1st Offense (Attempt)	ATTEMPTS
	445.4831	Precious Gem/Metal - Doing Business	
ŀ	445.75	w/o Registration	ATTEMPTS
	445.65	Identity Theft	5 ATTEMPTS
ŀ	445 47	Identity Theft Obtain/Dees/Transfer	
	445.67	Identity Theft - Obtain/Poss/Transfer w/Intent	ID 5 ATTEMPTS
-	500.45111	Insurance - Fraudulent Acts	4
	500.45111	insulance - Flaudulent Acts	ATTEMPTS
	500.45112	Insurance Fraud - Conspiracies	10
			ATTEMPTS
	565.371	Real Property - Record Fraud Convey	ance 3
		. 3	ATTEMPTS
	570.111010C	Contractor - False Sworn Statements	5 5
		\$1,000 - < \$20,000	ATTEMPTS
	570.111010D1	Contractor - False Sworn Statements	10
		\$20,000 or More	ATTEMPTS
	570.152	Contractor - Fraudulent Use of Buildi	•
ı.		Contract Fund	ATTEMPTS
	750.110-A	B & E - Unoccupied Bldg. w/Intent	10
			ATTEMPTS
	750.110A3	Home Invasion - 2nd Degree	15
-	750 11044	Home Invesion 2rd Dogres	ATTEMPTS
	750.110A4	Home Invasion - 3rd Degree	5 ATTEMPTS
ŀ	750.111	B & E - Entry w/o Breaking w/Intent	5
	750.111	B & E - Entry W/O Breaking W/Intent	ATTEMPTS
	750.116	Burglar's Tools - Possess	10
		g	ATTEMPTS
	750.117	Public Officer - Bribery	4
			ATTEMPTS
	750.120	Bribery - Jurors/Others Accepting	4
			ATTEMPTS
	750.121	Bribe Public Officer to Influence	4
		Contract	ATTEMPTS
	750.1227A	Witness - Bribe/Intimidate/Interfere	4
			ATTEMPTS
	750.1313B2	Check - NSF \$100 - < \$500,	2
	750 40100	3rd+ Offense	ATTEMPTS
	750.1313C	Check - NSF \$500 or More	2 ATTEMPTS
	750.131A	Check - No Account or Insufficient	ATTEMPTS
	750.151A	Funds	2 ATTEMPTS
	750.131A1	Check - No Account	2
	, 50. 15 IAT	Oncor - No Account	ATTEMPTS
	750.131A2	Check - NSF - 3 Within 10 Days	2
			ATTEMPTS

DISPOSITIONS				
Total	Prison	Probation	Jail*	Other**
iotal	22%	49%	18%	11%
30,063	7,371	14,540	5,138	3,014
	I			
4,279	273	2,428	963	615
1		1		
1		1		
1		1		
407	83	229	70	25
21		11	7	3
74	25	31	14	4
1			1	·
55	4	41	9	1
11		9	2	
5		4	1	
1		1		
'		'		
1		1		
1		1		
1		1		
10	2	7	1	
1		1		
1,843	659	683	243	258
369	75	172	66	56
1,923	834	546	148	395
217	42	109	28	38
561	131	290	98	42
50	6	27	16	1
167	37	69	27	34
12		9	1	2
122	52	41	10	19
11	5	4	2	
3	1		2	
5	1	2	1	1
1		1		
1		1		
28	10	14	4	
1		1		
1		1		
129	13	93	21	2
	13		۷۱	
2		2		
402	67	189	135	11
92	2	73	17	

Page 4 of 12

		VIOLATIONS
		ATTEMPTS
Compiled Laws	Offense I	Max. Penalty
750.145P1 \	/ulnerable Adult-Caregiver Comming	gle 2
	Funds/Obstruct Inv.	ATTEMPTS
750.147B E	Ethnic Intimidation	2
		ATTEMPTS
750.157A C	Compounding Offenses	5
	, ,	ATTEMPTS
750.157AB C	Conspiracy - Gamble Illegally	5
	. 5	ATTEMPTS
750.157N F	Financial Transaction Device-Steal/	4
F	Retain/Poss	ATTEMPTS
750.157N1 F	Financial Transaction Device-Steal/	4
F	Retain w/o Consent	ATTEMPTS
750.157N2 F	Financial Transaction Device-Possess	s 4
F	Fraudulent One	ATTEMPTS
750.157P F	Financial Transaction Device-Possess	s 4
V	w/Intent to Use/Sell	ATTEMPTS
750.157Q F	Financial Transaction Device-Illegal	4
	Sale/Use	ATTEMPTS
750.157R F	Financial Transaction Device-Forge/	4
	Alter/Counterfeit	ATTEMPTS
750.157S1C F	Financial Transaction Device-Obtain	2
	Goods \$500 or More	ATTEMPTS
750.157T F	Financial Transaction Device-Sale of	4
(Goods or Services	ATTEMPTS
750.157U F	Financial Transaction Device,	4
	Overcharging	ATTEMPTS
750.157V F	Financial Transaction Device,	4
F	False ID	ATTEMPTS
750.157W1C1 F	Financial Transaction Device-Fraud	5
\$	\$1,000 - < \$20,000	ATTEMPTS
750.15911	Criminal Enterprise - Conduct	20
		ATTEMPTS
750.15913	Criminal Enterprise - Racketeering	20
	Proceeds	ATTEMPTS
750.159I4-A	Criminal Enterprise - Conspiracy	20
		ATTEMPTS
750.160 E	Dead Bodies - Disinterment and	10
N	Mutilation	ATTEMPTS
750.161 E	Desertion/Abandon/Non-Support	3
		ATTEMPTS
750.161A E	Drugs/Meds - Adulterate/Misbrand/	2
	Substitute	ATTEMPTS
750.165	Child Support - Fail to Pay	4
		ATTEMPTS
750.174-B E	Embezzle - Agent or Trustee	10
	Over \$100	ATTEMPTS
750.174 E	Embezzle - Agent or Trustee	10
		ATTEMPTS

	D	SPOSITIO	NS		
Total	Prison	Probation	Jail*	Other**	
1010.	22%	49%	18%	11%	
30,063	7,371	14,540	5,138	3,014	
4,279	273	2,428	963	615	
7,217	273	2,420	703	013	
2		2			
	_	_		_	
14	2	7	3	2	
12	7	4	1		
1			1		
1		1			
1		1			
1,055	161	473	252	169	
85		55	23	7	
48	1	40	5	2	
1			1		
156	25	64	49	18	
26		18	6	2	
393	53	176	103	61	
50	1	28	13	8	
4		2	1	1	
		_	·		
3		3			
1		1			
· ·		· ·			
2		2			
_		_			
19	2	12	4	1	
3	2	12	1	· ·	
10	5	3	2		
3]	1	2		
43	34	8	1		
5		1	3		
	1	'	<u></u>		
1	1				
	1	1			
2	'	1			
2	2				
		4.			
22	3	16	3		
5			5		
1		1			
1,332	55	1,135	142		
182	3	152	27		
2			2		
3		1	2		
2		1	1		

Page 5 of 12

_		
		VIOLATIONS
		ATTEMPTS
Compiled Laws	Offense	Max. Penalty
		iviax. Ferialty
750.1744A	Embezzle - Agent or Trustee	5
	\$1,000 - < \$20,000	ATTEMPTS
750.1744B	Embezzle - Agent or Trustee \$200 -	
	< \$1,000, 2nd+ Offense	ATTEMPTS
750.1744C	Embezzle - \$200 - < \$1,000 from N	
	Profit or Charity	ATTEMPTS
750.1745A	Embezzle - Agent or Trustee \$20,00	00 - 10
	< \$50,000	ATTEMPTS
750.1745C	Embezzle - \$1,000 - < \$20,000 from	m 10
	Non-Profit or Charity	ATTEMPTS
750.1746	Embezzle - \$50,000 - < \$100,000	15
		ATTEMPTS
750.1747	Embezzle - \$100,000 or More	15
		ATTEMPTS
750.174A4A	Embezzle - Vulnerable Adult	5
	\$1,000 - < \$20,000	ATTEMPTS
750.174A5A	Embezzle - Vulnerable Adult	10
	\$20,000 or More	ATTEMPTS
750.175	Embezzle - Public Official	10
	Over \$50	ATTEMPTS
750.180	Embezzle - Financial Institutions	20
		ATTEMPTS
750.1814A	Embezzle - Jointly Held Property	5
	\$1,000 - < \$20,000	ATTEMPTS
750.1815A	Embezzle - Jointly Held Property	10
	\$20,000 or More	ATTEMPTS
750.183-A	Escape - Aiding Prisoner - Felony	7
		ATTEMPTS
750.186A	Escape - Juvenile Facility	4
700110011	zacapa saverma raemity	ATTEMPTS
750.193	Escape - Prison	5
		ATTEMPTS
750.1951	Escape - From Misdemeanor Jail	2
7.55.1751	Sentence	ATTEMPTS
750.1952	Escape - From Felony Jail Sentence	
730.1732	Escape - From Felony Jan Sentence	ATTEMPTS
750.1971	Escape - Awaiting Trial For	7.1.1.E.W.I. 13
/50.19/1	Misdemeanor	ATTEMPTS
750 1072	Escape - Awaiting Trial for Felony	ATTEMETS
750.1972	Lacape - Awarting Inal for relony	ATTEMPTS
750 1003	Harbaring Follows	
750.1993	Harboring Felons	4 ATTEMPTS
750 100 1	Dond Aboostal on Factill	
750.199A	Bond - Abscond or Forfeit	4
750.0450	Improvements Deservings	ATTEMPTS
750.2153	Impersonate Peace Officer to	4
7500:5-5	Commit Crime	ATTEMPTS
750.218-B	False Pretenses - Over \$100	10
		ATTEMPTS

	DISPOSITIONS			
Total	Prison	Probation	Jail*	Other**
00.040	22%	49%	18%	11%
30,063 4,279	7,371 273	14,540 2,428	5,138 963	3,014 615
4,279	273	2,420	703	013
350	16	246	40	48
77	1	61	11	4
3		1	2 1	
1		1 1		
104	32	63	9	
7	2	5		
5 1		5 1		
15	4	11		
3		3		
23	17	6		
25	3	21		1
4	1	2	1	
13 2	6	6 2	1	
8		8		
12		10	1	2
13 1		10	1	2
1				1
1	1			
2		1	1	
5	1	1	2	1
2	5	1	3	
12	1	5	6	
20	6	7	7	
6 4	2 1	1	3 1	1
11 2	6 1	1	4	
18	1	11	3	3
73	15	30	3 27	1
21	2	9	10	
5	2	2	1	
1		1		

Page 6 of 12

		VIOLATIONS
		ATTEMPTS
Compiled Law	s Offense	Max. Penalty
750.2184A	False Pretenses - \$1,000 - < \$20,00	00 5 ATTEMPTS
750.2184B	False Pretenses - \$200 - < \$1,000, 2nd Offense	5 ATTEMPTS
750.2185A	False Pretenses - \$20,000 or More	10 ATTEMPTS
750.2185B	False Pretenses - \$1,000 - < \$20,00 3rd+ Offense	00, 10 ATTEMPTS
750.219A2C1	Telecommunications - Avoid Paymer \$1,000 - < \$20,000	nt 5 ATTEMPTS
750.219E	Financial Institution - Unauthorized Credit Application	4 ATTEMPTS
750.2241-A	Weapons - Dangerous Weapon, Misc.	5 ATTEMPTS
750.2241-B	Weapons - Dangerous Weapon, Gas Ejecting Device	5 ATTEMPTS
750.224A	Weapons - Taser, Poss or Sale	4 ATTEMPTS
750.224B	Weapons - Firearms, Short-Barrel Shotgun/Rifle	5 ATTEMPTS
750.224F	Weapons - Firearms, Poss by Felon	5 ATTEMPTS
750.226	Weapons - Dangerous Weapon, Carry w/Unlawful Intent	5 ATTEMPTS
750.227	Weapons - Carry Concealed	5 ATTEMPTS
750.227B-A	Weapons - Felony Firearm	2 ATTEMPTS
750.227B-B	Weapons - Felony Firearm, 2nd Offense	5 ATTEMPTS
750.227B-C	Weapons - Felony Firearm, 3rd Offense	10 ATTEMPTS
750.227B	Weapons - Felony Firearm	10 ATTEMPTS
750.227C	Weapons - Firearms, Possess Loaded in Vehicle	2 ATTEMPTS
750.227F	Body Armor - Wear During Violent Crime	4 ATTEMPTS
750.227G9A	Weapons - Body Armor - Possess/	4 ATTEMPTS
750.230	Use By Violent Felon Weapons - Firearms, Alter ID Marks	2 ATTEMPTS
750.248	Forgery	14 ATTEMPTS
750.248A	Financial Transaction Device,	4 ATTEMPTS
750.249	Utter & Publish Utter & Publish	14 ATTEMPTS

		ICDOCITIO	VIC.		
	DISPOSITIONS				
Total	Prison	Probation	Jail*	Other**	
	22%	49%	18%	11%	
30,063	7,371	14,540	5,138	3,014	
4,279	273	2,428	963	615	
235	55	135	37	8	
29	2	17	9	1	
2		2			
_		_			
76	20	49	4	3	
7	1	4	2		
1		·	1		
1			1		
7	1	5	1		
/	'	3	1		
66	5	25	23	13	
)	I .			
24	1	11	6	7	
2	1			1	
25		1/	,	2	
25		16	6	3	
19		12	5	2	
76	20	31	14	11	
11		6	3	2	
841	471	262	106	2	
27	2	12	13		
101	38	33	17	13	
5		5			
1,239	259	549	220	211	
807	3	460	107	237	
568	470	29	2	67	
29	29				
1	1				
2				2	
73	5	42	21	5	
1		1			
5	3		2		
4	2		1	1	
	-		· .	·	
273	91	130	40	12	
19	3	4	12	'-	
4		2	2		
1		1	_		
1,964	446	871	459	188	
458	23	272	118	45	

Page 7 of 12

		VIOLATIONS
		ATTEMPTS
Compiled Laws	Offense	Max. Penalty
750.249A	Financial Transaction Device,	4
750.249A	· ·	ATTEMPTS
750.250	Forgery Forge State Warrant	7
750.250	ronge State Warrant	ATTEMPTS
750.251	Forge Bank Bills/Promissory	7
750.251	Notes	ATTEMPTS
750.252	Utter & Publish - Poss Counterfeit	7
750.252	Note w/Intent	ATTEMPTS
750.253	Utter & Publish - Counterfeit	5
750.255	Bills/Note	ATTEMPTS
750.254	Utter & Publish - Poss Counterfeit	5
, 50.254	Bank/State/Bills	ATTEMPTS
750.255	Counterfeiting - Possess Tools	10
750.255	Counterfeiting - 1 033e33 100i3	ATTEMPTS
750.260	Counterfeiting - Coins/Poss 5	LIFE
730.200	or More	ATTEMPTS
750.261	Counterfeiting - Coins/Poss Less	10
750.261	Than 5	ATTEMPTS
750.2633		5
750.2655	Counterfeiting - Del/Poss w/False ID Marks Felony	ATTEMPTS
750.280	Fraud - Common Law	10
750.260	rraud - Common Law	ATTEMPTS
750.282	Public Utility - Fraudulent Use	4
750.262	rubiic otility - Fraudulent Ose	ATTEMPTS
750.282B	Public Utility - Fraudulent Use	4
750.262B	Over \$50	ATTEMPTS
750.285	Obtain Personal Identity Info	5
750.265	w/o Permission	ATTEMPTS
750.300A1B	Food Stamps - Fraud > \$250 - < \$	
750.300ATB	1000 Starrips - Fraud > \$250 - < \$	ATTEMPTS
750.300A1C	Food Stamps - Fraud Over \$1,000	10
730.300ATC	Tood Stamps - Fraud Over \$1,000	ATTEMPTS
750.303-A	Gambling House - Maintain for Gair	
, 50.303-A	Gambing House - Mailitaili 101 Gall	ı ∠ ATTEMPTS
750 202 P	Cambling House Pormit for Cain	
750.303-B	Gambling House - Permit for Gain	2 ATTEMPTS
750 202	Cambling House/Crane Cames	
750.303	Gambling House/Crane Games	5 ATTEMPTS
750 25220	Larcony By Conversion #1 000	
750.3522B	Larceny By Conversion \$1,000 - < 3	\$20,000 10 ATTEMPTS
750.356	3rd+ Offense	
750.550	Larceny	10 ATTEMPTS
750.3562A	Larceny - \$20,000 or More	
750.556ZA	Larcerry - \$20,000 or More	10 ATTEMPTS
750.3563A	Larceny - \$1,000 - < \$20,000	
750.5563A	Laicelly - \$1,000 - < \$20,000	5 ATTEMPTS
750 25420	Larcony \$200 - \$1,000	
750.3563B	Larceny - \$200 - < \$1,000,	5 ATTEMPTS
	2nd+ Offense	ALLEIVIPIS

	D	ISPOSITIO	NS	
Total	Prison	Probation	Jail*	Other**
	22%	49%	18%	11%
30,063	7,371	14,540	5,138	3,014
4,279	273	2,428	963	615
		, , ,		
1		1		
1		1		
'		'		
2		1	1	
		· '		
5	1	2	2	
		_	_	
64	11	20	18	15
7	''			15
12	3	5 5	2	2
	3	5		
2			1	1
1			1	
	1	4		
5	1	4	_	
1			1	
4	2	2		
3		2	1	
1		1		
6		6		
1		1		
1			1	
7	1	5	1	
8		7	1	
10	6	2	2	
11	1	10		
7		7		
4		4		
1		1		
2		2		
4	2	2		
4	1	2	1	
2	· .	_	2	
24	11	11	2	
2	''	1		1
326	76	154	64	32
44	1	36	6	1
9	3	1	4	1
7		'		'

Page 8 of 12

			VIOLATIONS
			ATTEMPTS
-	Compiled Laws	Offense N	Max. Penalty
	750.356A	Larceny - From Motor Vehicle	10
			ATTEMPTS
	750.356A1	Larceny - From Motor Vehicle	5
		,	ATTEMPTS
	750.356A2C1	B & E - Vehicle Steal Property	5
	700.00071201	\$1,000 - < \$20,000	ATTEMPTS
-	750.356A2C2	B & E - Vehicle Steal Prop \$200 -	5
	750.550A2C2		ATTEMPTS
-	750 05/1050	< \$1,000, 2nd+ Offense	
	750.356A2D2	B & E - Vehicle Steal Prop \$1,000 -	10
-		< \$20,000, 3rd+ Offense	ATTEMPTS
	750.356A3	B & E - Vehicle With Damage	5
			ATTEMPTS
	750.356AC	B & E - Vehicle With Damage	5
			ATTEMPTS
	750.356C	Retail Fraud - 1st Degree	5
		· ·	ATTEMPTS
	750.357	Larceny from Person	10
			ATTEMPTS
	750.357B	Weapons - Firearms - Larceny	5
	750.5576	Weapons Thearms Eureeny	ATTEMPTS
-	750.360	Larceny in Building	4
	730.300	Larcerry in Building	ATTEMPTS
ŀ	7EO 262 A	Largany By Conversion Over \$100	
	750.362-A	Larceny By Conversion Over \$100	5 ATTEMPTS
-	750.070	(obsolete)	
	750.362	Larceny By Conversion	10
-	7500/004		ATTEMPTS
	750.3622A	Larceny by Conversion \$20,000	10
-		or More	ATTEMPTS
	750.3623A	Larceny By Conversion \$1,000 - < \$	
L			ATTEMPTS
	750.362A2A	Fail to Return Rented Property \$20,0	000 10
		or More	ATTEMPTS
	750.362A2B	Fail to Return Rented Property \$1,00	00 - 10
		\$20,000, 3rd Offense	ATTEMPTS
	750.362A3A	Fail to Return Rented Property \$1,00	00 - 5
		< \$20,000	ATTEMPTS
	750.363	Larceny by False Personation	10
			ATTEMPTS
	750.3633A	Larceny by False Personation \$1,000	
	,	< \$20,000	ATTEMPTS
	750.3633B	Larceny by False Personation \$200 -	
	. 30.0000	\$1,000, 2nd or Subseq.	ATTEMPTS
1	750.3673A	Larceny - Trees and Shrubs \$1,000 -	
	, 50.5073A	< \$20,000	ATTEMPTS
-	750.377A		
	130.311A	Mal. Destr. Pers. Prop.	10
1	750 077444	Mal Darte Dana D	ATTEMPTS
	750.377A1A1	Mal. Destr. Pers. Prop.	10
		\$20,000 or More	ATTEMPTS

	DISPOSITIONS				
Total	Prison	Probation	Jail*	Other**	
IOtal	22%	49%	18%	11%	
30,063	7,371	14,540	5,138	3,014	
4,279	273	2,428	963	615	
,		,			
14	1	6	4	3	
10		2	4	4	
783	108	288	140	247	
88	7	44	22	15	
37 5	9	15 1	6 1	7 3	
2	1	1		3	
_	•				
1	1				
290	72	130	54	34	
42	5	17	6	14	
1		1			
959	268	416	242	33	
51		27	20	4	
388	116	132	79	61	
46	13	19	8	6	
114	41	37	26	10	
5	205	2	3	24.4	
1,886 455	305 9	814 269	453 132	314 45	
1	9	209	132	40	
,					
2		1	1		
16	6	10			
4	2	2	10	4	
80 7	23	40 7	13	4	
4		2	2		
1				1	
1		1			
19		16	3		
4		4			
1				1	
2		2			
1	1				
1		1			
4		2	4		
4		3 1	1		
6	2	2	2		

Page 9 of 12

		VIOLATIONS
		VIOLATIONS ATTEMPTS
Compiled Laws	Offense	Max. Penalty
750.377A1B1	Mal. Destr. Pers. Prop.	5
750.377ATB1	\$1,000 - < \$20,000	ATTEMPTS
750.377A1B2	Mal. Destr. Pers. Prop. \$200 - < \$1	,000, 5
	2nd+ Offense	ATTEMPTS
750.377AA	Mal. Destr. Pers. Prop.	4
		ATTEMPTS
750.380	Mal. Destr. Bldg.	10 ATTEMPTS
750.3802A	Mal. Destr. Bldg. \$20,000 or More	10
750.5002A	Mai. Desti. Blug. \$20,000 or More	ATTEMPTS
750.3803A	Mal. Destr. Bldg. \$1,000 - < \$20,0	00 5
	<u> </u>	ATTEMPTS
750.3821C1	Mal. Destr. Trees/Shrubs/etc.	5
	\$1,000 - < \$20,000	ATTEMPTS
750.383A	MDOP - Utility Property	4 ATTEMPTS
750.3875A	Mal. Destr. Tombs/Memorials	5 ATTEMPTS
750.5675A	\$1,000 - < \$20,000	ATTEMPTS
750.411A1B	False Report of a Felony	4
700111111	. also hope it all a lossing	ATTEMPTS
750.411A3A	False Report/Threat of Bomb/	4
	Harmful Device	ATTEMPTS
750.411N	Money Laundering - 2nd Degree	10 ATTEMPTS
750.413	Motor Vehicle - Unlawful Drive	5
750.415	Away	ATTEMPTS
750.414	Motor Vehicle - Unlawful Use	2
		ATTEMPTS
750.4152	Motor Vehicle - Conceal/Misreprese	
===	Identity to Mislead	ATTEMPTS
750.4156	Motor Vehicle - Buy/Receive Part w/ID Removed/Altered	10 ATTEMPTS
750.422-A	Perjury - Court Proceeding Capital	LIFE
750.422-A	Crime	ATTEMPTS
750.422-B	Perjury - Court Proceeding	15
		ATTEMPTS
750.423	Perjury - Other Than Court	15
750 405 5	Proceeding	ATTEMPTS
750.425-B	Perjury - Incite/Procure, Court Proceeding	5 ATTEMPTS
750.439	Polygamy	4
. 55. 167	<i>,</i> / g ~··· <i>,</i>	ATTEMPTS
750.451-D	Prostitution - 3rd+ Offense	2
		ATTEMPTS
750.452	Prostitution - Keeping House of	5
750 457	Drootitution Asset Familia	ATTEMPTS
750.457	Prostitution - Accept Earnings	20 ATTEMPTS
		ATTEIVIF 19

		D	SPOSITIO	NS	
	Total	Prison	Probation	Jail*	Other**
		22%	49%	18%	11%
	30,063	7,371	14,540	5,138	3,014
	4,279	273	2,428	963	615
	1,277	2,0	2,120	700	010
Ì	271	41	114	48	68
	35	41	24	5	6
				1	0
	3		2 1	'	
	1 2		1	1	
	2		'	'	
	1		1		
	15	3	9		3
	1		1		
١	85	12	41	9	23
	15	'2	9	4	23
	2	1	,		1
	2	'			'
Ì	27	6	16	3	2
	6	Ĭ	4	1	1
Ì	3	1	1	1	
	3				
	174	14	103	37	20
	50		32	14	4
Ì	22	6	9	2	5
	1		1	_	
	2		2		
	796	265	271	147	113
	153	22	53	49	29
	398	32	195	140	31
	24	1	19	4	
	4		3	1	
	1	1			
	1	1			
	6	3	2	1	
	6	1	3	2	
	5		5		
	2	2			
	2			2	
	1	40	1	00	
	61	13	20	28	
	2		2		
	2				
	3	1	2		
	3	'			
9					

Page 10 of 12

		,	VIOLATIONS
			ATTEMPTS
Co	ompiled Laws	Offense N	lax. Penalty
75	50.483A6A	Tamper w/Evidence	4 ATTEMPTS
75		Tamper w/Evidence - Criminal Case Max > 10 yr Term	10 ATTEMPTS
75		Animals - Fighting	4 ATTEMPTS
75	50.49-B	Animals - Attend Fight	4 ATTEMPTS
75		Animals - Fighting, Possess Equipment	4 ATTEMPTS
75	50.492A1A	Medical Records - False Info on Chari by Health Care Provider	t by 4 ATTEMPTS
75		Animals - Abandon/Cruelty, 2nd Offense	2 ATTEMPTS
75		Anhydrous Ammonia Container, Unauthorized Tampering	4 ATTEMPTS
75	50.504C	Animals - Abandon/Cruelty to 4 to 10 Animals	2 ATTEMPTS
75	50.504D	Animals - Abandon/Cruelty to 10 or More Animals	4 ATTEMPTS
75	50.505-A	Obstruction of Justice	5 ATTEMPTS
75		Accessory After the Fact to Felony	5 ATTEMPTS
75		Common Law Offenses	5 ATTEMPTS
75		Use Police Radio Receivers/Scanners in Commission of Felony	2 ATTEMPTS
75		Animals - Kill/Torture	4 ATTEMPTS
75		Stolen Property - Rec & Conc Over \$100	5 ATTEMPTS
75		Stolen Property - Rec & Conc	10 ATTEMPTS
75		Stolen Property - Rec & Conc \$20,00 or More	0 10 ATTEMPTS
75		Stolen Property - Rec & Conc \$1,000 < \$20,000, 3rd+ Offense	- 10 ATTEMPTS
75	50.5353A	Stolen Property - Rec & Conc \$1,000 < \$20,000	
75	50.5353B	Stolen Property - Rec & Conc \$200 - < \$1,000, 2nd+ Offense	5 ATTEMPTS
75		Stolen Property - Rec & Conc Motor Vehicle	5 ATTEMPTS
75	50.535A	Motor Vehicles - Operate a Chop Shop	10 ATTEMPTS
75	50.535A2	Motor Vehicles - Operate a Chop Shop	10 ATTEMPTS

	D	ISPOSITIO	NS	
	l .	ı		
Total	Prison	Probation	Jail*	Other**
	22%	49%	18%	11%
30,063	7,371	14,540	5,138	3,014
4,279	273	2,428	963	615
1,=11		_,		
14	3	5	1	5
4		1	3	
4		2	1	1
4			'	'
5	1	4		
<u> </u>				
12	2	8	2	
9		8		1
1	1			
1	1			
1		1		
6	1	2	3	
3		3		
3	1	2		
1	· '	1		
33	8	20	5	
11	1	7	3	
80	13	37	19	11
7		4	2	1
5		5		
4	1	1	2	
24	9	11	2	2
	9	l	2	2
7		6	1	
3			3	
3	2		1	
Ĭ	_			
57	21	21	11	4
3	1	1	1	-
1	1	<u> </u>	<u> </u>	
491	127	207	92	65
74	2	36	27	9
10	5	4	1	
1,048	253	433	178	184
120	6	59	19	36
3		, , , , , , , , , , , , , , , , , , ,	3	- 55
28	5	20	2	1
7	2	4	1	

Page 11 of 12

Compiled Laws Offense VIOLATIONS ATTEMPTS Max. Penalty Penalty Max. Penalty Max. Penalty Penalty Max. Penalty Pe			
Compiled Laws Offense ATTEMPTS Max. Penalty 750.535A3 Motor Vehicles - Operate a Chop Shop 2nd + Offense 10 ATTEMPTS 750.535B Weapons - Firearms - Receive & ATTEMPTS 750.539D Eavesdropping - Install/Use ATTEMPTS 750.539F Eavesdropping - Manufac/Poss Device ATTEMPTS 750.540 Telephone - Tap/Cut Lines ATTEMPTS 750.5405A Interfer w/Electronic Communications ATTEMPTS 750.543M False Report or Threat of Terrorism ATTEMPTS 750.552C Trespass Upon Key Facility ATTEMPTS 752.10031 Health Care Fraud - False Claim ATTEMPTS 752.10032 Health Care Fraud - Medically Unnecessary ATTEMPTS 752.10033 Health Care Fraud - Conspiracy ATTEMPTS 752.1005 Health Care Fraud - Conspiracy ATTEMPTS 752.10542 Copy Audio/Video For Gain - 5 Felony ATTEMPTS 752.7971C1 Computers - Fraudulent Access 5 1,000 - < \$20,000 ATTEMPTS			
Compiled Laws Offense ATTEMPTS Max. Penalty 750.535A3 Motor Vehicles - Operate a Chop Shop 2nd + Offense 10 ATTEMPTS 750.535B Weapons - Firearms - Receive & ATTEMPTS 750.539D Eavesdropping - Install/Use ATTEMPTS 750.539F Eavesdropping - Manufac/Poss Device ATTEMPTS 750.540 Telephone - Tap/Cut Lines ATTEMPTS 750.5405A Interfer w/Electronic Communications ATTEMPTS 750.543M False Report or Threat of Terrorism ATTEMPTS 750.552C Trespass Upon Key Facility ATTEMPTS 752.10031 Health Care Fraud - False Claim ATTEMPTS 752.10032 Health Care Fraud - Medically Unnecessary ATTEMPTS 752.10033 Health Care Fraud - Conspiracy ATTEMPTS 752.1005 Health Care Fraud - Conspiracy ATTEMPTS 752.10542 Copy Audio/Video For Gain - 5 Felony ATTEMPTS 752.7971C1 Computers - Fraudulent Access 5 1,000 - < \$20,000 ATTEMPTS			
Compiled Laws Offense ATTEMPTS Max. Penalty 750.535A3 Motor Vehicles - Operate a Chop Shop 2nd + Offense 10 ATTEMPTS 750.535B Weapons - Firearms - Receive & ATTEMPTS 750.539D Eavesdropping - Install/Use ATTEMPTS 750.539F Eavesdropping - Manufac/Poss Device ATTEMPTS 750.540 Telephone - Tap/Cut Lines ATTEMPTS 750.5405A Interfer w/Electronic Communications ATTEMPTS 750.543M False Report or Threat of Terrorism ATTEMPTS 750.552C Trespass Upon Key Facility ATTEMPTS 752.10031 Health Care Fraud - False Claim ATTEMPTS 752.10032 Health Care Fraud - Medically Unnecessary ATTEMPTS 752.10033 Health Care Fraud - Conspiracy ATTEMPTS 752.1005 Health Care Fraud - Conspiracy ATTEMPTS 752.10542 Copy Audio/Video For Gain - 5 Felony ATTEMPTS 752.7971C1 Computers - Fraudulent Access 5 1,000 - < \$20,000 ATTEMPTS			VIOLATIONS
Compiled Laws Offense Max. Penalty 750.535A3 Motor Vehicles - Operate a Chop Shop 2nd + Offense 10 ATTEMPTS 750.535B Weapons - Firearms - Receive & & 10 & ATTEMPTS 750.539D Eavesdropping - Install/Use 2 ATTEMPTS 750.539F Eavesdropping - Manufac/Poss Device 2 ATTEMPTS 2 ATTEMPTS 750.540 Telephone - Tap/Cut Lines 2 ATTEMPTS 2 ATTEMPTS 750.5405A Interfer w/Electronic Communications 2 ATTEMPTS 2 ATTEMPTS 750.543M False Report or Threat of Terrorism 2 QuATTEMPTS 20 ATTEMPTS 750.552c Trespass Upon Key Facility 4 ATTEMPTS 4 ATTEMPTS 752.10031 Health Care Fraud - False Claim 4 ATTEMPTS 4 ATTEMPTS 752.10032 Health Care Fraud - False Statement 4 ATTEMPTS 4 ATTEMPTS 752.10033 Health Care Fraud - False Statement 4 ATTEMPTS 4 ATTEMPTS 752.1005 Health Care Fraud - Conspiracy 10 ATTEMPTS 10 ATTEMPTS 752.7971C1 Computers - Fraudulent Access 51 ATTEMPTS 5 ATTEMPTS 752.7971D1 Computers - Fraudulent Access 51 Quality A Computers - Use to Commit Crime Max > 1 - < 2 yrs ATTEMPTS			
750.535A3 Motor Vehicles - Operate a Chop Shop 2nd + Offense 10 ATTEMPTS 750.535B Weapons - Firearms - Receive & A Conceal 10 ATTEMPTS 750.539D Eavesdropping - Install/Use 2 ATTEMPTS 750.539F Eavesdropping - Manufac/Poss Device 2 ATTEMPTS 750.540 Telephone - Tap/Cut Lines 2 ATTEMPTS 750.5405A Interfer w/Electronic Communications 2 ATTEMPTS 750.543M False Report or Threat of Terrorism 2 ATTEMPTS 750.543M False Report or Threat of Terrorism 2 ATTEMPTS 750.552c Trespass Upon Key Facility 4 ATTEMPTS 752.10031 Health Care Fraud - False Claim 4 ATTEMPTS 752.10032 Health Care Fraud - Medically 4 ATTEMPTS 752.10033 Health Care Fraud - Conspiracy 10 ATTEMPTS 752.1054 Copy Audio/Video For Gain - Felony 5 Felony 752.10542 Copy Audio/Video For Gain - Felony 5 ATTEMPTS 752.7971C1 Computers - Fraudulent Access \$1,000 - < \$20,000	Compiled Laws	s Offense	– –
Shop 2nd+ Offense ATTEMPTS 750.535B Weapons - Firearms - Receive & ATTEMPTS 750.539D Eavesdropping - Install/Use 2 750.539F Eavesdropping - Manufac/Poss Device 2 750.540 Telephone - Tap/Cut Lines 2 750.5405A Interfer w/Electronic Communications 2 750.543M False Report or Threat of Terrorism 20 750.543M False Report or Threat of Terrorism 20 750.5403 Trespass Upon Key Facility 4 750.5404 Health Care Fraud - False Claim 4 750.5405 Trespass Upon Key Facility 4 750.5406 Health Care Fraud - False Claim 4 752.10031 Health Care Fraud - Medically 4 4 ATTEMPTS 752.10032 Health Care Fraud - Conspiracy 10 752.10033 Health Care Fraud - Conspiracy 10 752.1005 Health Care Fraud - Conspiracy 10 752.10542 Copy Audio/Video For Gain - Felony 5 752.10542 Computers - Fraudulent Access 5 </td <td></td> <td></td> <td></td>			
750.535B Weapons - Firearms - Receive & ATTEMPTS 750.539D Eavesdropping - Install/Use ATTEMPTS 750.539F Eavesdropping - Manufac/Poss Device ATTEMPTS 750.539F Eavesdropping - Manufac/Poss Device ATTEMPTS 750.540 Telephone - Tap/Cut Lines ATTEMPTS 750.5405A Interfer w/Electronic Communications ATTEMPTS 750.543M False Report or Threat of Terrorism ATTEMPTS 750.552c Trespass Upon Key Facility ATTEMPTS 752.10031 Health Care Fraud - False Claim ATTEMPTS 752.10032 Health Care Fraud - Medically Unnecessary ATTEMPTS 752.10033 Health Care Fraud - False Statement ATTEMPTS 752.1005 Health Care Fraud - Conspiracy ATTEMPTS 752.10542 Copy Audio/Video For Gain - Felony ATTEMPTS 752.543 Unlawful Assembly ATTEMPTS 752.7971C1 Computers - Fraudulent Access St.o. 5 \$1,000 - < \$20,000	730.333A3		
& Conceal ATTEMPTS 750.539D Eavesdropping - Install/Use 2 ATTEMPTS 2 750.539F Eavesdropping - Manufac/Poss Device 2 ATTEMPTS 2 750.540 Telephone - Tap/Cut Lines 2 ATTEMPTS 2 750.5405A Interfer w/Electronic Communications 2 ATTEMPTS 2 750.543M False Report or Threat of Terrorism 20 ATTEMPTS 2 750.552c Trespass Upon Key Facility 4 ATTEMPTS 4 752.10031 Health Care Fraud - False Claim 4 ATTEMPTS 4 752.10032 Health Care Fraud - Medically 4 Unnecessary ATTEMPTS 752.10033 Health Care Fraud - False Statement 4 ATTEMPTS 4 752.1005 Health Care Fraud - Conspiracy 10 752.10542 Copy Audio/Video For Gain - False Statement 5 752.10542 Copy Audio/Video For Gain - False Statement 5	750.535B		10
Table Tab			ATTEMPTS
750.539F Eavesdropping - Manufac/Poss Device ATTEMPTS 2 ATTEMPTS 750.540 Telephone - Tap/Cut Lines 2 ATTEMPTS 750.5405A Interfer w/Electronic Communications 2 ATTEMPTS 750.5405A Interfer w/Electronic Communications 2 ATTEMPTS 750.543M False Report or Threat of Terrorism 20 ATTEMPTS 750.552c Trespass Upon Key Facility 4 ATTEMPTS 752.10031 Health Care Fraud - False Claim 4 ATTEMPTS 752.10032 Health Care Fraud - Medically Unnecessary 4 ATTEMPTS 752.10033 Health Care Fraud - False Statement ATTEMPTS 4 ATTEMPTS 752.1005 Health Care Fraud - Conspiracy 10 ATTEMPTS 752.10542 Copy Audio/Video For Gain - Felony 5 ATTEMPTS 752.7971C1 Computers - Fraudulent Access 5 ATTEMPTS 752.7971C1 Computers - Fraudulent Access 5 S1,000 - < \$20,000	750.539D	Eavesdropping - Install/Use	2
ATTEMPTS 750.540 Telephone - Tap/Cut Lines 2 ATTEMPTS 750.5405A Interfer w/Electronic Communications 2 ATTEMPTS 750.543M False Report or Threat of Terrorism 20 ATTEMPTS 750.552c Trespass Upon Key Facility 4 ATTEMPTS 752.10031 Health Care Fraud - False Claim 4 ATTEMPTS 752.10032 Health Care Fraud - Medically 4 ATTEMPTS 752.10033 Health Care Fraud - False Statement 4 ATTEMPTS 752.1005 Health Care Fraud - Conspiracy 10 ATTEMPTS 752.10542 Copy Audio/Video For Gain - Folony 5 ATTEMPTS 752.543 Unlawful Assembly 5 ATTEMPTS 752.7971C1 Computers - Fraudulent Access \$ 5,0,000 5 ATTEMPTS 752.7971D1 Computers - Fraudulent Access \$ 5 5 ATTEMPTS 752.7972A Computers - Use to Commit Crime Max > 1 - < 2 yrs			
750.540 Telephone - Tap/Cut Lines 2 ATTEMPTS 750.5405A Interfer w/Electronic Communications 2 ATTEMPTS 750.543M False Report or Threat of Terrorism 20 ATTEMPTS 750.552c Trespass Upon Key Facility 4 ATTEMPTS 752.10031 Health Care Fraud - False Claim 4 ATTEMPTS 752.10032 Health Care Fraud - Medically Unnecessary 4 ATTEMPTS 752.10033 Health Care Fraud - False Statement ATTEMPTS 4 ATTEMPTS 752.1005 Health Care Fraud - Conspiracy 10 ATTEMPTS 752.10542 Copy Audio/Video For Gain - Felony 5 ATTEMPTS 752.7971C1 Computers - Fraudulent Access \$1.000 - < \$2.0000	750.539F	Eavesdropping - Manufac/Poss Dev	
ATTEMPTS 750.5405A Interfer w/Electronic Communications 2 750.543M False Report or Threat of Terrorism 20 750.552c Trespass Upon Key Facility 4 752.10031 Health Care Fraud - False Claim 4 752.10032 Health Care Fraud - Medically 4 Unnecessary ATTEMPTS 752.1003 Health Care Fraud - False Statement 4 ATTEMPTS 4 752.1005 Health Care Fraud - Conspiracy 10 ATTEMPTS 5 752.10542 Copy Audio/Video For Gain - Felony 5 752.7971C1 Computers - Fraudulent Access 5 \$1,000 - < \$20,000			
750.5405A Interfer w/Electronic Communications 2 ATTEMPTS 750.543M False Report or Threat of Terrorism 20 ATTEMPTS 750.552c Trespass Upon Key Facility 4 ATTEMPTS 752.10031 Health Care Fraud - False Claim 4 ATTEMPTS 752.10032 Health Care Fraud - Medically 4 ATTEMPTS 752.10033 Health Care Fraud - False Statement 4 ATTEMPTS 752.1005 Health Care Fraud - Conspiracy 10 ATTEMPTS 752.10542 Copy Audio/Video For Gain - Felony 5 ATTEMPTS 752.7971C1 Computers - Fraudulent Access 5 ATTEMPTS 752.7971C1 Computers - Fraudulent Access 5 ATTEMPTS 752.7971D1 Computers - Fraudulent Access 10 ATTEMPTS 752.7972A Computers - Unauthorized Access 5 ATTEMPTS 752.7973B Computers - Use to Commit Crime Max > 1 - < 2 yrs	750.540	Telephone - Tap/Cut Lines	_
750.543M False Report or Threat of Terrorism 20 ATTEMPTS 750.552c Trespass Upon Key Facility 4 ATTEMPTS 752.10031 Health Care Fraud - False Claim 4 ATTEMPTS 752.10032 Health Care Fraud - Medically 4 ATTEMPTS 752.10033 Health Care Fraud - False Statement 4 ATTEMPTS 752.1005 Health Care Fraud - Conspiracy 10 ATTEMPTS 752.10542 Copy Audio/Video For Gain - Felony 5 ATTEMPTS 752.543 Unlawful Assembly 5 ATTEMPTS 752.7971C1 Computers - Fraudulent Access 5 ATTEMPTS 752.7971D1 Computers - Fraudulent Access 5 ATTEMPTS 752.7971D1 Computers - Unauthorized Access 5 ATTEMPTS 752.7973A Computers - Use to Commit Crime Max > 1 - < 2 yrs	750 54054	Interfor w/Floetronic Communication	
750.543M False Report or Threat of Terrorism 20 750.552c Trespass Upon Key Facility 4 750.552c Trespass Upon Key Facility 4 752.10031 Health Care Fraud - False Claim 4 752.10032 Health Care Fraud - Medically 4 Unnecessary ATTEMPTS 752.10033 Health Care Fraud - False Statement 4 ATTEMPTS ATTEMPTS 752.1005 Health Care Fraud - Conspiracy 10 ATTEMPTS 10 752.10542 Copy Audio/Video For Gain - Felony 5 752.10542 Copy Audio/Video For Gain - Felony 5 752.7971C1 Computers - Fraudulent Access 5 \$1,000 - < \$2,000	750.5405A	interier w/Liectronic Communicatio	
ATTEMPTS 750.552c Trespass Upon Key Facility 4 752.10031 Health Care Fraud - False Claim 4 752.10032 Health Care Fraud - Medically 4 Unnecessary ATTEMPTS 752.10033 Health Care Fraud - False Statement 4 ATTEMPTS 4 752.1005 Health Care Fraud - Conspiracy 10 ATTEMPTS 10 752.10542 Copy Audio/Video For Gain - Felony 5 752.10542 Copy Audio/Video For Gain - Felony 5 752.7971C1 Computers - Fraudulent Access 5 \$1,000 - < \$20,000	750.543M	False Report or Threat of Terrorism	
752.10031 Health Care Fraud - False Claim 4 ATTEMPTS 752.10032 Health Care Fraud - Medically Unnecessary 4 ATTEMPTS 752.10033 Health Care Fraud - False Statement ATTEMPTS 4 ATTEMPTS 752.1005 Health Care Fraud - Conspiracy ATTEMPTS 10 ATTEMPTS 752.10542 Copy Audio/Video For Gain - Felony ATTEMPTS 5 ATTEMPTS 752.7971C1 Computers - Fraudulent Access \$1,000 - < \$20,000 ATTEMPTS			
752.10031 Health Care Fraud - False Claim 4 752.10032 Health Care Fraud - Medically Unnecessary 4 752.10033 Health Care Fraud - False Statement ATTEMPTS 752.1005 Health Care Fraud - Conspiracy 10 752.10542 Copy Audio/Video For Gain - Felony 5 752.543 Unlawful Assembly 5 752.7971C1 Computers - Fraudulent Access \$1,000 - \$20,000 ATTEMPTS 752.7971D1 Computers - Fraudulent Access \$1 10 752.7972A Computers - Unauthorized Access 5 5 752.7973B Computers - Use to Commit Crime Max > 1 - < 2 yrs	750.552c	Trespass Upon Key Facility	4
ATTEMPTS 752.10032 Health Care Fraud - Medically Unnecessary 4 752.10033 Health Care Fraud - False Statement ATTEMPTS 752.1005 Health Care Fraud - Conspiracy 10 752.10542 Copy Audio/Video For Gain - Felony 5 752.543 Unlawful Assembly 5 752.7971C1 Computers - Fraudulent Access \$1,000 - < \$20,000			ATTEMPTS
752.10032 Health Care Fraud - Medically Unnecessary 4 ATTEMPTS 752.10033 Health Care Fraud - False Statement ATTEMPTS 4 ATTEMPTS 752.1005 Health Care Fraud - Conspiracy 10 ATTEMPTS 752.10542 Copy Audio/Video For Gain - Felony 5 ATTEMPTS 752.543 Unlawful Assembly 5 ATTEMPTS 752.7971C1 Computers - Fraudulent Access \$1,000 - < \$20,000	752.10031	Health Care Fraud - False Claim	4
Unnecessary ATTEMPTS 752.10033 Health Care Fraud - False Statement 4 752.1005 Health Care Fraud - Conspiracy 10 ATTEMPTS 10 752.10542 Copy Audio/Video For Gain - Felony 5 752.543 Unlawful Assembly 5 752.7971C1 Computers - Fraudulent Access \$1,000 - < \$20,000			ATTEMPTS
752.10033 Health Care Fraud - False Statement 4 752.1005 Health Care Fraud - Conspiracy 10 752.10542 Copy Audio/Video For Gain - Felony 5 752.543 Unlawful Assembly 5 752.7971C1 Computers - Fraudulent Access \$1,000 - < \$20,000	752.10032	Health Care Fraud - Medically	-
752.1005 Health Care Fraud - Conspiracy 10 ATTEMPTS 752.10542 Copy Audio/Video For Gain - Felony 5 ATTEMPTS 752.543 Unlawful Assembly 5 ATTEMPTS 752.7971C1 Computers - Fraudulent Access \$1,000 - < \$20,000	750 40000		
752.1005 Health Care Fraud - Conspiracy 10 ATTEMPTS 752.10542 Copy Audio/Video For Gain - Felony 5 ATTEMPTS 752.543 Unlawful Assembly 5 ATTEMPTS 752.7971C1 Computers - Fraudulent Access \$1,000 - < \$20,000	752.10033	Health Care Fraud - False Statemer	
ATTEMPTS 752.10542 Copy Audio/Video For Gain - Felony 5 ATTEMPTS 752.543 Unlawful Assembly 5 ATTEMPTS 752.7971C1 Computers - Fraudulent Access \$1,000 - < \$20,000	752 1005	Health Care Fraud - Conspiracy	
752.10542 Copy Audio/Video For Gain - Felony 5 752.543 Unlawful Assembly 5 752.7971C1 Computers - Fraudulent Access \$1,000 - < \$20,000	732.1003	rieantii Care Fradu - Conspiracy	
Felony ATTEMPTS 752.543 Unlawful Assembly 5 752.7971C1 Computers - Fraudulent Access 5 \$1,000 - < \$20,000	752.10542	Copy Audio/Video For Gain -	
ATTEMPTS 752.7971C1 Computers - Fraudulent Access \$1,000 - < \$20,000			ATTEMPTS
752.7971C1 Computers - Fraudulent Access \$1,000 - < \$20,000	752.543	Unlawful Assembly	5
\$1,000 - < \$20,000 ATTEMPTS 752.7971D1 Computers - Fraudulent Access \$20,000 or More ATTEMPTS 752.7972A Computers - Unauthorized Access 752.7973B Computers - Use to Commit Crime Max > 1 - < 2 yrs ATTEMPTS 752.7973C Computers - Use to Commit Crime Max 2 - < 4 yrs ATTEMPTS 752.7973D Computers - Use to Commit Crime Max 4 - < 10 yrs ATTEMPTS 752.7973E Computers - Use to Commit Crime Max 10 - < 20 yrs ATTEMPTS 752.7973F Computers - Use to Commit Crime Max 20 yrs or More ATTEMPTS 752.811 B & E - Coin-Operated Device 3 ATTEMPTS 752.811A B & E - Coin-Operated Device 3			ATTEMPTS
752.7971D1 Computers - Fraudulent Access \$20,000 or More 10 ATTEMPTS 752.7972A Computers - Unauthorized Access ATTEMPTS 752.7973B Computers - Use to Commit Crime Max > 1 - < 2 yrs	752.7971C1	·	
\$20,000 or More ATTEMPTS 752.7972A Computers - Unauthorized Access 5 752.7973B Computers - Use to Commit Crime Max > 1 - < 2 yrs			
752.7972A Computers - Unauthorized Access 5 ATTEMPTS 752.7973B Computers - Use to Commit Crime	/52.7971D1	-	
ATTEMPTS 752.7973B Computers - Use to Commit Crime Max > 1 - < 2 yrs	752 70724		
$ \begin{array}{cccccccccccccccccccccccccccccccccccc$	132.1912A	Computers - oriauthorized access	_
Max > 1 - < 2 yrs ATTEMPTS 752.7973C Computers - Use to Commit Crime Max 2 - < 4 yrs	752 7973B	Computers - Use to Commit Crime	
752.7973C Computers - Use to Commit Crime Max 2 - < 4 yrs 4 ATTEMPTS 752.7973D Computers - Use to Commit Crime Max 4 - < 10 yrs		•	_
$\begin{array}{c} \text{Max 2 - < 4 yrs} & \text{ATTEMPTS} \\ \hline 752.7973D & \text{Computers - Use to Commit Crime} \\ \text{Max 4 - < 10 yrs} & \text{ATTEMPTS} \\ \hline 752.7973E & \text{Computers - Use to Commit Crime} \\ \text{Max 10 - < 20 yrs} & \text{ATTEMPTS} \\ \hline 752.7973F & \text{Computers - Use to Commit Crime} \\ \text{Max 20 yrs or More} & \text{ATTEMPTS} \\ \hline 752.811 & \text{B & E - Coin-Operated Device} & 3 \\ \text{ATTEMPTS} \\ \hline \hline 752.811A & \text{B & E - Coin-Operated Device} & 3 \\ \hline \end{array}$	752.7973C		
$ \begin{array}{cccccccccccccccccccccccccccccccccccc$			ATTEMPTS
752.7973E Computers - Use to Commit Crime Max 10 - < 20 yrs 10 ATTEMPTS 752.7973F Computers - Use to Commit Crime Max 20 yrs or More 20 ATTEMPTS 752.811 B & E - Coin-Operated Device 3 ATTEMPTS 752.811A B & E - Coin-Operated Device 3	752.7973D		•
Max 10 - < 20 yrs ATTEMPTS 752.7973F Computers - Use to Commit Crime Max 20 yrs or More 20 ATTEMPTS 752.811 B & E - Coin-Operated Device 3 ATTEMPTS 752.811A B & E - Coin-Operated Device 3			ATTEMPTS
752.7973F Computers - Use to Commit Crime 20 Max 20 yrs or More ATTEMPTS 752.811 B & E - Coin-Operated Device 3 ATTEMPTS 752.811A B & E - Coin-Operated Device 3	752.7973E		
Max 20 yrs or More ATTEMPTS 752.811 B & E - Coin-Operated Device 3 ATTEMPTS 752.811A B & E - Coin-Operated Device 3	750 70705		
752.811 B & E - Coin-Operated Device 3 ATTEMPTS 752.811A B & E - Coin-Operated Device 3	/52./9/3F		
ATTEMPTS 752.811A B & E - Coin-Operated Device 3	752 811		
752.811A B & E - Coin-Operated Device 3	732.011	D & E - Controperated Device	
	752.811A	B & E - Coin-Operated Device	
		,	

	D	ISPOSITIO	NS	
Total	Prison	Probation	Jail*	Other**
iotai	22%	49%	18%	11%
30,063	7,371	14,540	5,138	3,014
4,279	273	2,428	963	615
1			1	
148	64	46	17	21
25	2	10	11	2
13		8	5	
1	1			
5			5	
210	28	121	56	5
8	5	1		2
1		1		
4	1	1	2	
11		4	7	
5		4	1	
1		1		
1		1		
50	3	40	7	_
17		11	3	3
2		1	1	
3	1	2		
1		1		
5		3 1	1	1
3	2	1		
12	2	9		1
75	21	46	3	5
4		2		2
9	6 1	2	1	
23	23			
1			1	
55	18	17	11	9
11	.5	6	2	3

Page 12 of 12

Compiled Lav	vs Offense	VIOLATIONS ATTEMPTS Max. Penalty
		wax. I charty
752.811B	B & E - Possess Tool to Open	3
	Coin-Operated Device	ATTEMPTS
767A.91A	Prosecutor's Investigative	15
	Subpoena Perjury	ATTEMPTS
769.12	Habitual Offender - 4th Offense	LIFE ATTEMPTS
800.2811	Prisons - Furnish Contraband to	5
	Prisoner In Prison	ATTEMPTS
800.2812	Prisons - Furnish Contraband to	5
	Prisoner Outside Prison	ATTEMPTS
800.2813	Prisons - Bring Contraband Into	5
		ATTEMPTS
800.2814	Prisons - Prisoner Possess	5
	Contraband	ATTEMPTS
800.2834	Prisons - Prisoner Possessing	5
	Weapon	ATTEMPTS
800.283A	Prisons - Furnish Cellphone to	5
	Prisoner	ATTEMPTS
801.2622	Jails - Prisoner Possess	5
	Weapon	ATTEMPTS
801.2631	Jails - Furnish Contraband to	5
	Prisoner	ATTEMPTS
801.2632	Jails - Prisoner Possessing	5
	Contraband	ATTEMPTS

	D	ISPOSITIOI	VIS	
Total	Prison	Probation	ı	Other**
iotai	22%	49%	Jail* 18%	11%
30,063	7,371	14,540	5,138	3,014
4,279	273	2,428	963	615
4,217	2/3	2,420	703	015
1			1	
2	2			
3	3			
15	4	4	6	1
3		3		
1			1	
14	2	6	5	1
5		2	3	
28	20	4	4	
5	1	1	3	
66	63	1	2	
11	10		1	
1	1			
6	2	1	3	
26	3	8	15	
2		2		
44	4	16	23	1
6		2	4	

NOTE: Be sure to check for related offense codes when examining a particular type of crime. They may or may not be in sequential order or even on the same page.

Offenders may have multiple dispositions.

Source: Basic Information Reports (BIR).

^{*}Includes Fine, Restitution, and Costs.

^{**}Includes Delayed and Suspended Sentences and HYTA Probation.

Page 1 of 3

VIOLATIONS ATTEMPTS				
ATTEMPTS Max. Penalty				
ATTEMPTS Max. Penalty				
ATTEMPTS Max. Penalty				
ATTEMPTS Max. Penalty			,	NUOLTA IONS
Compiled Laws				
333.17766C1 Contr. Sub - Ephedrine/Pseudoephedrine 2 Poss Over 12 Grams ATTEMPTS		0	066	
Poss Over 12 Grams	-			
333.73413 Contr. Sub - Imitation Mfg/Distribution 2 ATTEMPTS		333.17766C1	Contr. Sub - Ephedrine/Pseudoephed	rine 2
ATTEMPTS 333.74012A			Poss Over 12 Grams	ATTEMPTS
333.74012A		333.73413	Contr. Sub - Imitation Mfg/Distribution	on 2
(Narcotic or Cocaine) ATTEMPTS 333.74012A1 Contr. Sub - Del/Mfg (Narc. or Cocaine) LIFE 1,000 or More Grams ATTEMPTS 333.74012A2 Contr. Sub - Del/Mfg (Narc. or Cocaine) 30 450 - 999 Grams ATTEMPTS 333.74012A3 Contr. Sub - Del/Mfg (Narc. or Cocaine) 20 50 - 449 Grams ATTEMPTS 333.74012A4 Contr. Sub - Del/Mfg (Narc. or Cocaine) 20 Under 50 Grams ATTEMPTS 333.74012B-A Contr. Sub - Del/Mfg (Schedules 1-3), 7 Except Marijuana ATTEMPTS 333.74012B-B Contr. Sub - Del/Mfg (Schedules 1-3), ATTEMPTS 333.74012B Contr. Sub - Del/Mfg (Schedules 1-3), ATTEMPTS 333.74012B Contr. Sub - Del/Mfg (Schedules 1-3), ATTEMPTS 333.74012C-A Contr. Sub - Del/Mfg (Schedules 1-3), ATTEMPTS 333.74012C-B Contr. Sub - Del/Mfg (Schedule 4) 4 4 by Board Rule) ATTEMPTS 333.74012C-B Contr. Sub - Del/Mfg (Schedule 4), or A 4 Added by Rule) ATTEMPTS 333.7				ATTEMPTS
333.74012A1 Contr. Sub - Del/Mfg (Narc. or Cocaine) LIFE		333.74012A	Contr. Sub - Delivery/Manufacture	LIFE
1,000 or More Grams			(Narcotic or Cocaine)	ATTEMPTS
1,000 or More Grams		333.74012A1	Contr. Sub - Del/Mfg (Narc. or Cocair	ne) LIFE
A50 - 999 Grams				
A50 - 999 Grams		333.74012A2	Contr. Sub - Del/Mfg (Narc. or Cocair	ne) 30
333.74012A3 Contr. Sub - Del/Mfg (Narc. or Cocaine) 20 50 - 449 Grams ATTEMPTS			_	
S0 - 449 Grams		333.74012A3		ne) 20
333.74012A4 Contr. Sub - Del/Mfg (Narc. or Cocaine) 20 Under 50 Grams ATTEMPTS			_	
Under 50 Grams		333.74012A4		ne) 20
333.74012B-A Contr. Sub - Del/Mfg (Schedules 1-3), 7 Except Marijuana ATTEMPTS 333.74012B-B Contr. Sub - Del/Mfg (Subs added 7 Schedules 1-3 by Rule) ATTEMPTS 333.74012B Contr. Sub - Del/Mfg (Schedules 1-3), 20 Meth/Ecstasy ATTEMPTS ATTEMPTS 333.74012B1 Contr. Sub - Del/Mfg (Schedule 4) 4 ATTEMPTS ATTEMPTS ATTEMPTS 333.74012C-A Contr. Sub - Del/Mfg (Schedule 4) ATTEMPTS ATTEMPTS ATTEMPTS 333.74012C-B Contr. Sub - Del/Mfg (Schedule 4, or Added by Rule) ATTEMPTS ATTEMPTS ATTEMPTS 333.74012D Contr. Sub - Del/Mfg (Schedule 5) 2 ATTEMPTS ATTEMPTS 333.74012D1 Contr. Sub - Del/Mfg 45 or More Kilo Marijuana ATTEMPTS 333.74012D2 Contr. Sub - Del/Mfg Marijuana ATTEMPTS 333.74012D3 Contr. Sub - Del/Mfg Marijuana ATTEMPTS 333.74012D3 Contr. Sub - Del/Mfg Marijuana ATTEMPTS 333.74012D4 Contr. Sub - Del/Mfg Marijuana ATTEMPTS 333.74012D5 Contr. Sub - Del/Mfg Marijuana ATTEMPTS 333.74012D6 Contr. Sub - Del/Mfg Marijuana ATTEMPTS 333.74012D6 Contr. Sub - Operate/Maintain A Lab 10 ATTEMPTS 333.7401C2A Contr. Sub - Operate/Maintain Lab 20 Near Minor ATTEMPTS 333.7401C2C Contr. Sub - Operate/Maintain Lab 20 AT			_	
Except Marijuana		333.74012B-A		
333.74012B-B Contr. Sub - Del/Mfg (Subs added Schedules 1-3 by Rule) ATTEMPTS		00017 1012571		
Schedules 1-3 by Rule ATTEMPTS		333 7/012R-R		
333.74012B Contr. Sub - Del/Mfg (Schedules 1-3), 20 Meth/Ecstasy ATTEMPTS		333.7 4 012D-D	9 .	=
Meth/Ecstasy ATTEMPTS 333.74012B1 Contr. Sub - Del/Mfg Meth/Ecstasy 20 ATTEMPTS 333.74012C-A Contr. Sub - Del/Mfg (Schedule 4) 4 ATTEMPTS 333.74012C-B Contr. Sub - Del/Mfg (Added to Sched. 4 ATTEMPTS 333.74012C Contr. Sub - Del/Mfg (Schedule 4, or Added by Rule) ATTEMPTS 333.74012D Contr. Sub - Del/Mfg (Schedule 5) 2 ATTEMPTS 333.74012D1 Contr. Sub - Del/Mfg 45 or More Kilo Marijuana 15 ATTEMPTS 333.74012D2 Contr. Sub - Del/Mfg 5 - < 45 Kilo Marijuana 7 ATTEMPTS 333.74012D3 Contr. Sub - Del/Mfg Marijuana 4 ATTEMPTS 333.74012B3 Contr. Sub - Del/Mfg Marijuana 4 ATTEMPTS 333.74012B4 Prescription Forms - Del/Mfg/Intent 7 ATTEMPTS 333.7401C2A Contr. Sub - Operate/Maintain A Lab 10 ATTEMPTS 333.7401C2B Contr. Sub - Operate/Maintain Lab Near Minor 20 ATTEMPTS 333.7401C2C Contr. Sub - Operate/Maintain Lab 20 ATTEMPTS		333 74012B		
333.74012B1 Contr. Sub - Del/Mfg Meth/Ecstasy 20 ATTEMPTS		333.74012D	9 1	
ATTEMPTS 333.74012C-A Contr. Sub - Del/Mfg (Schedule 4) 4 ATTEMPTS 333.74012C-B Contr. Sub - Del/Mfg (Added to Sched. 4 4 by Board Rule) ATTEMPTS ATTEMPTS 333.74012C Contr. Sub - Del/Mfg (Schedule 4, or Added by Rule) ATTEMPTS ATTEMPTS ATTEMPTS ATTEMPTS 333.74012D1 Contr. Sub - Del/Mfg (Schedule 5) 2 ATTEMPTS ATTEMPTS ATTEMPTS 333.74012D2 Contr. Sub - Del/Mfg 45 or More Kilo Marijuana ATTEMPTS ATTEMPTS ATTEMPTS 333.74012D3 Contr. Sub - Del/Mfg Marijuana ATTEMPTS ATTEMPTS ATTEMPTS 333.74012F Prescription Forms - Del/Mfg/Intent 7 ATTEMPTS 333.7401B3B Contr. Sub - Possess GBL 2 ATTEMPTS 333.7401C2A Contr. Sub - Operate/Maintain A Lab 10 ATTEMPTS 333.7401C2B Contr. Sub - Operate/Maintain Lab 20 ATTEMPTS 333.7401C2C Contr. Sub - Operate/Maintain Lab		333 74013B1	-	
333.74012C-A Contr. Sub - Del/Mfg (Schedule 4) ATTEMPTS 333.74012C-B Contr. Sub - Del/Mfg (Added to Sched. 4 4 by Board Rule) ATTEMPTS 333.74012C Contr. Sub - Del/Mfg (Schedule 4, or Added by Rule) 333.74012D Contr. Sub - Del/Mfg (Schedule 5) 333.74012D1 Contr. Sub - Del/Mfg 45 or More Kilo ATTEMPTS 333.74012D2 Contr. Sub - Del/Mfg 5 - < 45 Kilo 7 ATTEMPTS 333.74012D3 Contr. Sub - Del/Mfg Marijuana 4 ATTEMPTS 333.74012D4 Prescription Forms - Del/Mfg/Intent 333.74012F Prescription Forms - Del/Mfg/Intent 333.7401C2A Contr. Sub - Operate/Maintain A Lab 10 ATTEMPTS 333.7401C2B Contr. Sub - Operate/Maintain Lab 20 Near Minor ATTEMPTS		333.7401201	Conti. 3db - Del/Wig Wetti/Lestasy	
ATTEMPTS 333.74012C-B Contr. Sub - Del/Mfg (Added to Sched. 4 4 by Board Rule) ATTEMPTS 333.74012C Contr. Sub - Del/Mfg (Schedule 4, or Added by Rule) ATTEMPTS 333.74012D Contr. Sub - Del/Mfg (Schedule 5) 2 ATTEMPTS 333.74012D1 Contr. Sub - Del/Mfg 45 or More Kilo 15 Marijuana ATTEMPTS 333.74012D2 Contr. Sub - Del/Mfg 5 - < 45 Kilo 7 ATTEMPTS 333.74012D3 Contr. Sub - Del/Mfg Marijuana 4 ATTEMPTS 333.74012F Prescription Forms - Del/Mfg/Intent 7 ATTEMPTS 333.7401B3B Contr. Sub - Possess GBL 2 ATTEMPTS 333.7401C2A Contr. Sub - Operate/Maintain A Lab 10 ATTEMPTS 333.7401C2B Contr. Sub - Operate/Maintain Lab 20 Near Minor ATTEMPTS 333.7401C2C Contr. Sub - Operate/Maintain Lab 20		333 74012C_A	Contr. Sub - Del/Mfg (Schedule 4)	
333.74012C-B Contr. Sub - Del/Mfg (Added to Sched. 4 by Board Rule) 333.74012C Contr. Sub - Del/Mfg (Schedule 4, or Added by Rule) 333.74012D Contr. Sub - Del/Mfg (Schedule 5) 333.74012D Contr. Sub - Del/Mfg (Schedule 5) 333.74012D1 Contr. Sub - Del/Mfg 45 or More Kilo ATTEMPTS 333.74012D2 Contr. Sub - Del/Mfg 5 - < 45 Kilo Marijuana 333.74012D3 Contr. Sub - Del/Mfg Marijuana 4 ATTEMPTS 333.74012D4 Prescription Forms - Del/Mfg/Intent 7 ATTEMPTS 333.7401B3B Contr. Sub - Possess GBL 2 ATTEMPTS 333.7401C2A Contr. Sub - Operate/Maintain A Lab Near Minor ATTEMPTS 333.7401C2C Contr. Sub - Operate/Maintain Lab 20 ATTEMPTS		333.74012C-A	Conti. Sub - Del/Mig (Schedule 4)	
4 by Board Rule) 333.74012C Contr. Sub - Del/Mfg (Schedule 4, or Added by Rule) 333.74012D Contr. Sub - Del/Mfg (Schedule 5) 333.74012D1 Contr. Sub - Del/Mfg 45 or More Kilo Marijuana 333.74012D2 Contr. Sub - Del/Mfg 5 - < 45 Kilo ATTEMPTS 333.74012D3 Contr. Sub - Del/Mfg Marijuana 333.74012D3 Contr. Sub - Del/Mfg Marijuana 4 ATTEMPTS 333.74012F Prescription Forms - Del/Mfg/Intent 333.740183B Contr. Sub - Possess GBL 2 ATTEMPTS 333.7401C2A Contr. Sub - Operate/Maintain A Lab Near Minor 333.7401C2C Contr. Sub - Operate/Maintain Lab Near Minor 333.7401C2C Contr. Sub - Operate/Maintain Lab 20 ATTEMPTS		333 7/012C-B	Contr. Sub - Del/Mfg (Added to Sche	
333.74012C Contr. Sub - Del/Mfg (Schedule 4, or Added by Rule) ATTEMPTS		333.740120 B		
Added by Rule) 333.74012D Contr. Sub - Del/Mfg (Schedule 5) 2 ATTEMPTS 333.74012D1 Contr. Sub - Del/Mfg 45 or More Kilo Marijuana 333.74012D2 Contr. Sub - Del/Mfg 5 - < 45 Kilo Marijuana 333.74012D3 Contr. Sub - Del/Mfg Marijuana 4 ATTEMPTS 333.74012F Prescription Forms - Del/Mfg/Intent 333.740183B Contr. Sub - Possess GBL 2 ATTEMPTS 333.7401C2A Contr. Sub - Operate/Maintain A Lab Near Minor 333.7401C2C Contr. Sub - Operate/Maintain Lab Near Minor 20 ATTEMPTS		333 740120		
333.74012D Contr. Sub - Del/Mfg (Schedule 5) 2 ATTEMPTS		333.740120		
ATTEMPTS 333.74012D1 Contr. Sub - Del/Mfg 45 or More Kilo Marijuana 333.74012D2 Contr. Sub - Del/Mfg 5 - < 45 Kilo Marijuana 333.74012D3 Contr. Sub - Del/Mfg Marijuana 4 ATTEMPTS 333.74012F Prescription Forms - Del/Mfg/Intent 333.740183B Contr. Sub - Possess GBL 2 ATTEMPTS 333.7401C2A Contr. Sub - Operate/Maintain A Lab Near Minor ATTEMPTS 333.7401C2B Contr. Sub - Operate/Maintain Lab Near Minor 333.7401C2C Contr. Sub - Operate/Maintain Lab 20 ATTEMPTS		333 74012D		
333.74012D1 Contr. Sub - Del/Mfg 45 or More Kilo Marijuana 15 ATTEMPTS 333.74012D2 Contr. Sub - Del/Mfg 5 - < 45 Kilo ATTEMPTS 7 ATTEMPTS 333.74012D3 Contr. Sub - Del/Mfg Marijuana 4 ATTEMPTS 333.74012F Prescription Forms - Del/Mfg/Intent 7 ATTEMPTS 333.7401B3B Contr. Sub - Possess GBL 2 ATTEMPTS 333.7401C2A Contr. Sub - Operate/Maintain A Lab 10 ATTEMPTS 333.7401C2B Contr. Sub - Operate/Maintain Lab 20 ATTEMPTS 333.7401C2C Contr. Sub - Operate/Maintain Lab 20		333.74012D	conti. Sub - Deliving (Schedule 3)	
Marijuana 333.74012D2 Contr. Sub - Del/Mfg 5 - < 45 Kilo Marijuana Contr. Sub - Del/Mfg Marijuana 333.74012D3 Contr. Sub - Del/Mfg Marijuana 4 ATTEMPTS 333.74012F Prescription Forms - Del/Mfg/Intent 7 ATTEMPTS 333.7401B3B Contr. Sub - Possess GBL 2 ATTEMPTS 333.7401C2A Contr. Sub - Operate/Maintain A Lab Near Minor ATTEMPTS 333.7401C2B Contr. Sub - Operate/Maintain Lab Near Minor ATTEMPTS 333.7401C2C Contr. Sub - Operate/Maintain Lab 20 ATTEMPTS		333 7/01301	Contr. Sub - Del/Mfg 45 or More Vila	
333.74012D2 Contr. Sub - Del/Mfg 5 - < 45 Kilo Marijuana ATTEMPTS 333.74012D3 Contr. Sub - Del/Mfg Marijuana 4 ATTEMPTS 333.74012F Prescription Forms - Del/Mfg/Intent 7 ATTEMPTS 333.7401B3B Contr. Sub - Possess GBL 2 ATTEMPTS 333.7401C2A Contr. Sub - Operate/Maintain A Lab 10 ATTEMPTS 333.7401C2B Contr. Sub - Operate/Maintain Lab 20 Near Minor ATTEMPTS 333.7401C2C Contr. Sub - Operate/Maintain Lab 20		555.74U1ZD1		
Marijuana ATTEMPTS 333.74012D3 Contr. Sub - Del/Mfg Marijuana 4 ATTEMPTS 333.74012F Prescription Forms - Del/Mfg/Intent 7 ATTEMPTS 333.7401B3B Contr. Sub - Possess GBL 2 ATTEMPTS 333.7401C2A Contr. Sub - Operate/Maintain A Lab 10 ATTEMPTS 333.7401C2B Contr. Sub - Operate/Maintain Lab Near Minor 333.7401C2C Contr. Sub - Operate/Maintain Lab 20 ATTEMPTS		222 7/01202		7.11.1711.13
333.74012D3 Contr. Sub - Del/Mfg Marijuana 4 ATTEMPTS 333.74012F Prescription Forms - Del/Mfg/Intent 7 ATTEMPTS 333.7401B3B Contr. Sub - Possess GBL 2 ATTEMPTS 333.7401C2A Contr. Sub - Operate/Maintain A Lab 10 ATTEMPTS 333.7401C2B Contr. Sub - Operate/Maintain Lab Near Minor ATTEMPTS 333.7401C2C Contr. Sub - Operate/Maintain Lab 20 ATTEMPTS		333.74U1ZDZ		/ ATTEMDTS
ATTEMPTS 333.74012F Prescription Forms - Del/Mfg/Intent 7 ATTEMPTS 333.7401B3B Contr. Sub - Possess GBL 2 ATTEMPTS 333.7401C2A Contr. Sub - Operate/Maintain A Lab 10 ATTEMPTS 333.7401C2B Contr. Sub - Operate/Maintain Lab 20 Near Minor ATTEMPTS 333.7401C2C Contr. Sub - Operate/Maintain Lab 20	-	222 74012D2		
333.74012F Prescription Forms - Del/Mfg/Intent 7 ATTEMPTS 333.7401B3B Contr. Sub - Possess GBL 2 ATTEMPTS 333.7401C2A Contr. Sub - Operate/Maintain A Lab 10 ATTEMPTS 333.7401C2B Contr. Sub - Operate/Maintain Lab 20 Near Minor ATTEMPTS 333.7401C2C Contr. Sub - Operate/Maintain Lab 20		333.74U12D3	Conti. Sub - Del/Mig Marijuana	
ATTEMPTS 333.7401B3B Contr. Sub - Possess GBL 2 ATTEMPTS 333.7401C2A Contr. Sub - Operate/Maintain A Lab 333.7401C2B Contr. Sub - Operate/Maintain Lab Near Minor 333.7401C2C Contr. Sub - Operate/Maintain Lab 20 ATTEMPTS		222 740125	Draggrintian Forms Del/Mfm/listent	
333.7401B3B Contr. Sub - Possess GBL 2 ATTEMPTS 333.7401C2A Contr. Sub - Operate/Maintain A Lab 10 ATTEMPTS 333.7401C2B Contr. Sub - Operate/Maintain Lab 20 Near Minor ATTEMPTS 333.7401C2C Contr. Sub - Operate/Maintain Lab 20		333./4U12F	riescription Forms - Del/Mrg/Intent	<u> </u>
ATTEMPTS 333.7401C2A Contr. Sub - Operate/Maintain A Lab ATTEMPTS 333.7401C2B Contr. Sub - Operate/Maintain Lab Near Minor ATTEMPTS 333.7401C2C Contr. Sub - Operate/Maintain Lab 20		222 7404525	Contr Cub Decese CDI	
333.7401C2A Contr. Sub - Operate/Maintain A Lab 10 ATTEMPTS 333.7401C2B Contr. Sub - Operate/Maintain Lab 20 Near Minor ATTEMPTS 333.7401C2C Contr. Sub - Operate/Maintain Lab 20		333.7401B3B	COITIT. SUD - POSSESS GBL	_
ATTEMPTS 333.7401C2B Contr. Sub - Operate/Maintain Lab Near Minor ATTEMPTS 333.7401C2C Contr. Sub - Operate/Maintain Lab 20 ATTEMPTS 20 ATTEMPTS		222 740400*	Contra Cula Consesta /Martintation Add I	
333.7401C2B Contr. Sub - Operate/Maintain Lab 20 Near Minor ATTEMPTS 333.7401C2C Contr. Sub - Operate/Maintain Lab 20		333.7401C2A	Contr. Sub - Operate/Maintain A Lab	
Near Minor ATTEMPTS 333.7401C2C Contr. Sub - Operate/Maintain Lab 20		222 7424 225	Contra Code Consult (M. 1.1.1.1.1.1.1.1.1.1.1.1.1.1.1.1.1.1.1	
333.7401C2C Contr. Sub - Operate/Maintain Lab 20		333.7401C2B		
·				
Involve Hazardous Waste ATTEMPTS		333.7401C2C	-	
333.7401C2D Contr. Sub - Operate/Maintain Lab 20		333.7401C2D	•	
Near Specified Places ATTEMPTS			Near Specified Places	ATTEMPTS

		ISPOSITIO			
Total	Prison	Probation	Jail*	Other**	
	13%	58%	21%	8%	
15,867	2,116	9,099	3,511	1,141	
1,910	118	1,245	274	273	
11	1	5	5		
117	15	54	41	7	
2			2		
31	29		2		
2	2				
21	21				
140	121	17	2	4	
9	3	5	F00	1	
2,452	620	1,277	509	46	
668	75	387	81	125	
390	54	226	59	51	
38	1	30	6	1	
8		8			
1		1			
2		1	1		
163	84	51	13	15	
35	9	19	2	5	
114	8	57	31	18	
8	_	6	2	_	
20	3	13	1	3	
1		1			
2	1		1		
14		8	4	2	
14		°	4	2	
161	13	125	22	1	
5	13	3	22	'	
15	14	3	1		
13	'4	1	'		
3,365	315	1,832	624	594	
557	9	373	80	95	
21	2	15	4	70	
1		15	"		
1		'	1		
'			'		
53	17	22	14		
4	2	1	1		
3		3	<u>'</u>		
9	8	1			
6	3	3			
1		1			

Page 2 of 3

VIOLATIONS				
ATTEMPTS Max. Penalty				
ATTEMPTS Max. Penalty				
ATTEMPTS Max. Penalty				VIOLATIONO
Compiled Laws				
333.7401C2F Contr. Sub - Operate/Maintain Lab				
Involve Meth	_	Compiled Laws	Offense N	lax. Penalty
333.74022A Contr. Sub - Create/Del/Counterfeit Sub 10 (Narc/Meth/Ecstasy) ATTEMPTS		333.7401C2F		
(Narc/Meth/Ecstasy)		333 740224		
333.74022B Contr. Sub - Create/Del/Counterfeit Sub 5 (Schedules 1-3) ATTEMPTS		333.74022A	(Narc/Meth/Ecstasy)	ATTEMPTS
Contr. Sub - Create/Del/Counterfeit Sub		333.74022B	Contr. Sub - Create/Del/Counterfeit S	Sub 5
Schedule 4)	_		(Schedules 1-3)	ATTEMPTS
333.74022D Contr. Sub - Create/Del/Counterfeit Sub 2 (Schedule 5) ATTEMPTS		333.74022C		
(Schedule 5) ATTEMPTS 333.74022E Contr. Sub - Create/Del/Analogue 15 ATTEMPTS 333.7403 Contr. Sub - Possession LIFE ATTEMPTS 333.74032A Contr. Sub - Poss (Narcotic or Cocaine) LIFE ATTEMPTS 333.74032A1 Contr. Sub - Poss (Narcotic/Cocaine) LIFE ATTEMPTS 333.74032A2 Contr. Sub - Poss (Narcotic/Cocaine) 30 ATTEMPTS 333.74032A3 Contr. Sub - Poss (Narcotic/Cocaine) 20 ATTEMPTS 333.74032A4 Contr. Sub - Poss (Narcotic/Cocaine) 4 ATTEMPTS 333.74032A5 Contr. Sub - Poss (Narcotic/Cocaine) 4 ATTEMPTS 333.74032A6 Contr. Sub - Poss (Narcotic/Cocaine) 4 ATTEMPTS 333.74032B7 Contr. Sub - Poss (Narcotic/Cocaine) 4 ATTEMPTS 333.74032BA Contr. Sub - Poss (Narcotic/Cocaine) 4 ATTEMPTS 333.74032BA Contr. Sub - Poss (Narcotic/Cocaine) 4 ATTEMPTS 333.74032BB Contr. Sub - Poss (Narcotic/Cocaine) 4 ATTEMPTS 333.74032BB Contr. Sub - Poss (Narcotic/Cocaine) 4 ATTEMPTS 333.74032BB Contr. Sub - Poss (Narcotic/Cocaine) ATTEMPTS 333.740	-			
333.74022E Contr. Sub - Create/Del/Analogue 15		333.74022D		
ATTEMPTS 333.7403	-	222 740225	(======================================	
ATTEMPTS 333.74032A Contr. Sub - Poss (Narcotic or Cocaine) LIFE ATTEMPTS 333.74032A1 Contr. Sub - Poss (Narcotic/Cocaine) LIFE 1,000 or More Grams ATTEMPTS 333.74032A2 Contr. Sub - Poss (Narcotic/ Cocaine) 30 450 - 999 Grams ATTEMPTS ATTEMPTS 333.74032A3 Contr. Sub - Poss (Narcotic/ Cocaine) 20 50 - 449 Grams ATTEMPTS ATTEMPTS		333.74UZZE	Conti. Sub - Create/Del/Analogue	
333.74032A Contr. Sub - Poss (Narcotic or Cocaine) LIFE ATTEMPTS		333.7403	Contr. Sub - Possession	LIFE
ATTEMPTS 333.74032A1 Contr. Sub - Poss (Narcotic/Cocaine) LIFE 1,000 or More Grams ATTEMPTS 333.74032A2 Contr. Sub - Poss (Narcotic/ Cocaine) 30 450 - 999 Grams ATTEMPTS 333.74032A3 Contr. Sub - Poss (Narcotic/ Cocaine) 20 50 - 449 Grams ATTEMPTS ATTEMPTS 333.74032A4 Contr. Sub - Poss (Narcotic/ Cocaine) 4 25 - 49 Grams ATTEMPTS ATTEMPTS				ATTEMPTS
Sand State		333.74032A	Contr. Sub - Poss (Narcotic or Cocain	
1,000 or More Grams ATTEMPTS 333.74032A2 Contr. Sub - Poss (Narcotic/ Cocaine) 30 450 - 999 Grams ATTEMPTS 333.74032A3 Contr. Sub - Poss (Narcotic/ Cocaine) 20 50 - 449 Grams ATTEMPTS 333.74032A4 Contr. Sub - Poss (Narcotic/ Cocaine) 4 25 - 49 Grams ATTEMPTS 333.74032B-5 Contr. Sub - Poss (Narcotic/Cocaine) 4 Under 25 Grams ATTEMPTS 333.74032B-A Contr. Sub - Poss Analogues or Schedules 1-4 ATTEMPTS 333.74032B-B Contr. Sub - Poss (Sub Added to Sched. 1-4 by Rule) ATTEMPTS 333.74032B Contr. Sub - Poss (Analogues/Meth/Ecstasy Sched. 1-4) ATTEMPTS 333.74032B1 Contr. Sub - Poss Meth/Ecstasy 10 333.7405D Contr. Sub - Maintain a Drug House 2 333.7405E Contr. Sub - Maintain a Drug House 2 333.74071A Contr. Sub - Licensee Distribute W/o Order Form 4 333.74071B Contr. Sub - Use Fictitious License Number 4 333.74071C Contr. Sub - Obtain by Fraud 4 <td< td=""><th></th><td>333 7403241</td><td>Contr. Sub - Poss (Narcotic/Cocaine)</td><td></td></td<>		333 7403241	Contr. Sub - Poss (Narcotic/Cocaine)	
333.74032A2 Contr. Sub - Poss (Narcotic/ Cocaine) 450 - 999 Grams ATTEMPTS		333.74032A1		
A50 - 999 Grams		333.74032A2	•) 30
S0 - 449 Grams				
333.74032A4 Contr. Sub - Poss (Narcotic/ Cocaine) 4 25 - 49 Grams ATTEMPTS		333.74032A3	Contr. Sub - Poss (Narcotic/ Cocaine)) 20
25 - 49 Grams			50 - 449 Grams	ATTEMPTS
333.74032A5 Contr. Sub - Poss (Narcotic/Cocaine) 4 Under 25 Grams ATTEMPTS 333.74032B-A Contr. Sub - Poss Analogues or 2 Schedules 1-4 ATTEMPTS 333.74032B-B Contr. Sub - Poss (Sub Added to Sched. 1-4 by Rule) ATTEMPTS 333.74032B Contr. Sub - Poss (Analogues/Meth/ 2 Ecstasy or Sched. 1-4 ATTEMPTS 333.74032B1 Contr. Sub - Poss Meth/Ecstasy 10 ATTEMPTS ATTEMPTS 333.7405D Contr. Sub - Maintain a Drug House 2 ATTEMPTS 333.7405E Contr. Sub - Maintain a Drug House 2 ATTEMPTS 333.74071A Contr. Sub - Licensee Distribute 4 W/o Order Form ATTEMPTS 333.74071B Contr. Sub - Use Fictitious License 4 Number ATTEMPTS 333.74071C Contr. Sub - Obtain by Fraud 4 ATTEMPTS 333.74071G Contr. Sub - Counterfeit Prescription 4 ATTEMPTS CONTR. Sub - COUNTER CONTR. Sub - COUNTE		333.74032A4		
Under 25 Grams 333.74032B-A Contr. Sub - Poss Analogues or Schedules 1-4 333.74032B-B Contr. Sub - Poss (Sub Added to Sched. 1-4 by Rule) 333.74032B Contr. Sub - Poss (Analogues/Meth/Ecstasy or Sched. 1-4) 333.74032B1 Contr. Sub - Poss Meth/Ecstasy 333.74032B1 Contr. Sub - Poss Meth/Ecstasy 333.7405D Contr. Sub - Maintain a Drug House 2 ATTEMPTS 333.7405E Contr. Sub - Maintain a Drug House 333.74071A Contr. Sub - Licensee Distribute W/o Order Form 333.74071B Contr. Sub - Use Fictitious License Number 333.74071C Contr. Sub - Obtain by Fraud 4 ATTEMPTS 333.74071G Contr. Sub - Counterfeit Prescription 4 ATTEMPTS	-	222 7402245		
333.74032B-A Contr. Sub - Poss Analogues or Schedules 1-4 ATTEMPTS 333.74032B-B Contr. Sub - Poss (Sub Added to Sched. 1-4 by Rule) ATTEMPTS 333.74032B Contr. Sub - Poss (Analogues/Meth/Ecstasy or Sched. 1-4) ATTEMPTS 333.74032B1 Contr. Sub - Poss Meth/Ecstasy 10 ATTEMPTS 333.7405D Contr. Sub - Maintain a Drug House 2 ATTEMPTS 333.7405E Contr. Sub - Maintain a Drug House 2 ATTEMPTS 333.74071A Contr. Sub - Licensee Distribute W/o Order Form 4 ATTEMPTS 333.74071B Contr. Sub - Use Fictitious License ATTEMPTS 4 ATTEMPTS 333.74071C Contr. Sub - Obtain by Fraud 4 ATTEMPTS 333.74071G Contr. Sub - Counterfeit Prescription 4 ATTEMPTS		333.74032A3		•
Schedules 1-4		333.74032B-A		
Sched. 1-4 by Rule)			_	
333.74032B Contr. Sub - Poss (Analogues/Meth/ Ecstasy or Sched. 1-4) 2 333.74032B1 Contr. Sub - Poss Meth/Ecstasy 10 333.7405D Contr. Sub - Maintain a Drug House 2 333.7405E Contr. Sub - Maintain a Drug House 2 333.74071A Contr. Sub - Licensee Distribute 4 w/o Order Form ATTEMPTS 333.74071B Contr. Sub - Use Fictitious License 4 Number ATTEMPTS 333.74071C Contr. Sub - Obtain by Fraud 4 ATTEMPTS 333.74071G Contr. Sub - Counterfeit Prescription 4		333.74032B-B	Contr. Sub - Poss (Sub Added to	2
Ecstasy or Sched. 1-4)			Sched. 1-4 by Rule)	ATTEMPTS
333.74032B1 Contr. Sub - Poss Meth/Ecstasy 10 ATTEMPTS		333.74032B	Contr. Sub - Poss (Analogues/Meth/	2
ATTEMPTS 333.7405D Contr. Sub - Maintain a Drug House 2 ATTEMPTS 333.7405E Contr. Sub - Maintain a Drug House 2 ATTEMPTS 333.74071A Contr. Sub - Licensee Distribute 4 W/o Order Form ATTEMPTS 333.74071B Contr. Sub - Use Fictitious License 4 Number ATTEMPTS 333.74071C Contr. Sub - Obtain by Fraud 4 ATTEMPTS 333.74071G Contr. Sub - Counterfeit Prescription 4			Ecstasy or Sched. 1-4)	ATTEMPTS
333.7405D Contr. Sub - Maintain a Drug House 2 ATTEMPTS 333.7405E Contr. Sub - Maintain a Drug House 2 ATTEMPTS 333.74071A Contr. Sub - Licensee Distribute 4 W/o Order Form ATTEMPTS 333.74071B Contr. Sub - Use Fictitious License 4 Number ATTEMPTS 333.74071C Contr. Sub - Obtain by Fraud 4 ATTEMPTS 333.74071G Contr. Sub - Counterfeit Prescription 4		333.74032B1	Contr. Sub - Poss Meth/Ecstasy	
ATTEMPTS 333.7405E Contr. Sub - Maintain a Drug House 2 ATTEMPTS 333.74071A Contr. Sub - Licensee Distribute 4 W/o Order Form ATTEMPTS 333.74071B Contr. Sub - Use Fictitious License 4 Number ATTEMPTS 333.74071C Contr. Sub - Obtain by Fraud 4 ATTEMPTS 333.74071G Contr. Sub - Counterfeit Prescription 4		222 74050	Contr Sub Maintain a Drug Havea	_
ATTEMPTS 333.74071A Contr. Sub - Licensee Distribute w/o Order Form ATTEMPTS 333.74071B Contr. Sub - Use Fictitious License Number ATTEMPTS 333.74071C Contr. Sub - Obtain by Fraud 4 ATTEMPTS 333.74071G Contr. Sub - Counterfeit Prescription 4		333.7403D	Conti. Sub - Maintain a brug nouse	
333.74071A Contr. Sub - Licensee Distribute w/o Order Form ATTEMPTS 333.74071B Contr. Sub - Use Fictitious License Number ATTEMPTS 333.74071C Contr. Sub - Obtain by Fraud 4 ATTEMPTS 333.74071G Contr. Sub - Counterfeit Prescription 4		333.7405E	Contr. Sub - Maintain a Drug House	_
w/o Order Form ATTEMPTS 333.74071B Contr. Sub - Use Fictitious License Number ATTEMPTS 333.74071C Contr. Sub - Obtain by Fraud 4 ATTEMPTS 333.74071G Contr. Sub - Counterfeit Prescription 4		222 74274	Ocarba Cult. Li	
333.74071B Contr. Sub - Use Fictitious License 4 Number ATTEMPTS 333.74071C Contr. Sub - Obtain by Fraud 4 ATTEMPTS 333.74071G Contr. Sub - Counterfeit Prescription 4		333.74071A		•
Number ATTEMPTS 333.74071C Contr. Sub - Obtain by Fraud 4 ATTEMPTS 333.74071G Contr. Sub - Counterfeit Prescription 4		333.74071B		
333.74071C Contr. Sub - Obtain by Fraud 4 ATTEMPTS 333.74071G Contr. Sub - Counterfeit Prescription 4		555.770715		
ATTEMPTS 333.74071G Contr. Sub - Counterfeit Prescription 4		333.74071C		4
				ATTEMPTS
FULLI MITEIVIPIS		333.74071G	-	-
333.74101-D Contr. Sub - Deliver to Minor (Sched. 4 8	-	333 7/101 D		
and Marijuana) ATTEMPTS		555.741UI-D		

	DISPOSITIONS				
				011	
Total	Prison	Probation	Jail*	Other**	
	13%	58%	21%	8%	
15,867	2,116	9,099	3,511	1,141	
1,910	118	1,245	274	273	
233	141	80	9	3	
8	2	4	2		
14	2	9	2	1	
	-	,	_		
2	1	1			
1		1			
5		3		2	
				_	
4	1		2	1	
4	ı		_	'	
6	1	4	1		
ĭ ĭ l			'		
1		1			
1		1			
6	6				
2	2				
18	13	5			
1	1				
52	6	34	9	3	
5,067	369	3,093	1,450	155	
416	4	306	70	36	
1,313	54	908	256	95	
· 1					
61		43	16	2	
3		3			
702	110	415	151	26	
60	9	37	9	5	
817	48	499	182	88	
3		1		2	
1		1			
1		1			
327	19	217	79	12	
89	1	66	18	4	
21	1	16	4		
7	2	4	1		

Page 3 of 3

		VIOLATIONS
		ATTEMPTS
Compiled Laws	s Offense	Max. Penalty
333.74102-A	Contr. Sub - Del School/Library Prop	60
	(Narc/Cocaine) < 50 Grams	ATTEMPTS
333.74103	Contr. Sub - Poss w/Int Del Sch/Libr	ary 40
	(Narc/Cocaine) < 50 Grams	ATTEMPTS
333.74104-A	Contr. Sub - Poss on Sch/Library Pro	p 8
	(Narc/Cocaine) < 25 Grams	ATTEMPTS
333.74104-B	Contr. Sub - Poss on Sch/Library	4
	Property (Sched.1-4)	ATTEMPTS
333.74104-D	Contr. Sub - Poss Marijuana on Sch/	2
	Library Property	ATTEMPTS
333.7410A	Contr. Sub - Deliver/Poss in Park	2
		ATTEMPTS

	DISPOSITIONS					
Total	Prison	Probation	Jail*	Other**		
	13%	58%	21%	8%		
15,867	2,116	9,099	3,511	1,141		
1,910	118	1,245	274	273		
11	8	1	2			
2	2					
7		4	1	2		
2		1		1		
9		4	4	1		
1			1			
50	1	33	5	11		
1		1				

NOTE: Be sure to check for related offense codes when examining a particular type of crime. They may or may not be in sequential order or even on the same page.

Offenders may have multiple dispositions.

Source: Basic Information Reports (BIR).

^{*}Includes Fine, Restitution, and Costs.

^{**}Includes Delayed and Suspended Sentences and HYTA Probation.

Page 1 of 9

		VIOLATIONS
		ATTEMPTS
Compiled Laws	s Offense	Max. Penalty
28.7541	False Report of Child Abduction	4 ATTEMPTS
257.602A2	Police Officer - Flee - 4th Degree Vehicle Code	2 ATTEMPTS
257.602A3-A	Police Officer - Flee - 3rd Degree	5
237.002A3-A	Vehicle Code	ATTEMPTS
257.602A3	Police Officer - Flee - 3rd Degree	4
	Vehicle Code	ATTEMPTS
257.602A4-A	Police Officer - Flee - 2nd Degree	10
	Vehicle Code	ATTEMPTS
257.602A4	Police Officer - Flee - Vehicle Code	4
057 (47	Serious Body Injury	ATTEMPTS
257.617	Fail to Stop Serious Accident	5 ATTEMPTS
257.6173	Impairment/Death Fail to Stop Accident - At Fault	15
257.0173	Death Result	ATTEMPTS
257.6254	OWI - Cause Death	15
207.0201	ewi caase beatin	ATTEMPTS
257.6254A	OWI - Cause Death	15
		ATTEMPTS
257.6255-A	OWI - Cause Serious Injury	5
257 (255	OWI Comment to the state of the	ATTEMPTS
257.6255	OWI - Cause Incapacitating Injury	5 ATTEMPTS
257.626C	Driving - Felonious	2
057 (5044		ATTEMPTS
257.653A4	Emergency Vehicle - Careless Pass Death Result	15 ATTEMPTS
257.9044	Operate-Lic Susp/Revok to Operate	
	Death	ATTEMPTS
257.9045	Operate-Lic Susp/Revok to Operate	5 ATTEMPTS
287.3232	Serious Injury Animals - Dangerous Animal Cause	
207.3232	Serious Injury	ATTEMPTS
324.1608	Resist/Obstruct Conservation Office	ers 2
		ATTEMPTS
324.80172	Marine Safety, Negligence Cause	2
	Injury/Death	ATTEMPTS
324.80173	Marine Safety, Felonious Operation	2 ATTEMPTS
324.801764	Marine Safety, OUIL Cause Death	15 ATTEMPTS
324.801765	Marine Safety, OUIL Cause Serious	Injury 5 ATTEMPTS
324.82126C2	Snowmobiles - Felonious Operation	
	Serious Impairment	ATTEMPTS
333.5210	AIDS - Sexual Penetration w/Uninfo	ormed 4
	Partner	ATTEMPTS

		D	ISPOSITIO	Г	i
Tot	al	Prison	Probation	Jail*	Other**
		45%	35%	14%	6%
15,20)4	7,087	5,068	2,036	1,013
1,11		223	615	200	76
	1		1		
			·		
21	29	43	168	107	11
34	29	43	100	107	''
7,	35	214	204	1.10	20
		214	394	149	28
	33	3	24	5	1
	1	1			
7	76	48	25	3	
	1	1			
Ę	57	32	24	1	
	1		1		
	10	10			
	1	1			
-	38	32	6		
`	2	1	1		
_	1	1	'		
	ı	'			
	1 7	40			
'	17	40	69	7	1
	6	1	5		
	1	1			
3	32	11	17	4	
	1		1		
	8	5	3		
	1	1			
2	26	10	13	2	1
	2		2		
	1	1	_		
	•	·			
	5		3	2	
	J				
	1		1		
	I		'		
	_				
	1	1			
	1		1		
	1		1		
	1		1		
	11	7	3	1	
				·	

Page 2 of 9

		,	VIOLATIONS
			ATTEMPTS
	Compiled Laws	Offense N	Max. Penalty
	436.17012	Alcohol - Sell/Furnish to Minor	10
		Cause Death	ATTEMPTS
	722.675	Distribute Obscene Matter to Childre	
ŀ			ATTEMPTS
	750.10A	Sexually Delinquent Person	LIFE ATTEMPTS
	750.110A2	Home Invasion - 1st Degree	20
	750.110A2	Tionic invasion - 1st begree	ATTEMPTS
	750.1227B	Witness - Bribe/Intimidate/ Interfere	e 10
		Max > 10 yrs	ATTEMPTS
	750.1227C	Witness - Intimidate/Threaten to	15
ŀ		Kill or Injure	ATTEMPTS
	750.1228	Witness - Retaliate Against	10 ATTEMPTS
ŀ	750.135	Children - Abandonment	10
	750.155	Abditionment	ATTEMPTS
	750.136B2	Child Abuse - 1st Degree	15
			ATTEMPTS
	750.136B3	Child Abuse - 2nd Degree	4
ŀ	750 12/04	Child Abuse 2nd Demos	ATTEMPTS
	750.136B4	Child Abuse - 3rd Degree	2 ATTEMPTS
	750.145A-A	Accost Children for Immoral Purpose	
		<u> </u>	ATTEMPTS
	750.145BA	Accost Children for Immoral Purpose	
		2nd+ Offense	ATTEMPTS
	750.145C2	Child Sexually Abusive Activity	20 ATTEMPTS
	750.145C3	Child Sexually Abusive Activity,	7
	, , , , , , , , , , , , , , , , , , , ,	Promote or Distribute	ATTEMPTS
	750.145C4-A	Child Sexually Abusive Material,	4
		Possess	ATTEMPTS
	750.145D2	Computer/Internet-Comm w/Other	20
ŀ	750 145D2D	to Commit Crime	ATTEMPTS
	750.145D2B	Computer/Internet-Plan Crime w/Oth Max 1 - < 2 yrs	ner 2 ATTEMPTS
	750.145D2C	Computer/Internet-Plan Crime w/Oth	
		Max 2 - < 4 yrs	ATTEMPTS
	750.145D2D	Computer/Internet-Plan Crime w/Oth	
		Max 4 - < 10 yrs	ATTEMPTS
	750.145D2F	Computer/Internet-Plan Crime w/Oth	ner 20 ATTEMPTS
	750.145N1	Max 15+ yrs Vulnerable Adult Abuse - 1st Degree	
		Tambidate Addit Abdae - 13t Degree	ATTEMPTS
	750.145N2	Vulnerable Adult Abuse - 2nd Degree	e 4
			ATTEMPTS
	750.145N3	Vulnerable Adult Abuse - 3rd Degree	
			ATTEMPTS

	D	ISPOSITIO	NS		
Total	Prison	Probation	Jail*	Other**	
Total	45%	35%	14%	6%	
15 204					
15,204	7,087	5,068	2,036	1,013	
1,114	223	615	200	76	
1	1				
13	4	5	3	1	
	·			·	
6	5	1			
J		· '			
705	471	01	10	105	
705	471	91	18	125	
128	33	55	25	15	
13	7	5	1		
5	2	2	1		
17	11	3		3	
1		1			
6	3	1	1	1	
2		1	1		
37	25	10			
	25	12			
14	7	7		_	
87	19	55	10	3	
5		4	1		
112	8	82	20	2	
81	24	41	8	8	
6	1	2	2	1	
1	1				
73	64	7	1	1	
1		1	· ·	· ·	
19	9		1	3	
19	9	6	'	3	
407		0.4			
134	44	81	8	1	
5	1	4			
1			1		
2		2			
34	15	19			
1		1			
60	42	17	1		
	72	''	'		
40	45	3			
48	45	3			
1		1			
5	1	4			
1		1			
5	1	4			

Page 3 of 9

_		
	\	VIOLATIONS
		ATTEMPTS
Compiled Laws	s Offense N	lax. Penalty
750.157B2	Homicide - Solicitation of Murder	LIFE
		ATTEMPTS
750.158	Sodomy	15
	-	ATTEMPTS
750.197C-A	Assault of Prison Employee	4
		ATTEMPTS
750.197C-B	Escape - From Jail Through Violence	4
		ATTEMPTS
750.200I1A	Harmful Devices - Unlawful Poss/Use	15
		ATTEMPTS
750.200J1A-A	Harmful Devices - Imitation/ Irritants	-
	Unlawful Poss/Use	ATTEMPTS
750.204A	Explosive Send w/Intent to Frighten	
		ATTEMPTS
750.2072A	Explosives - Place Near Property	15
		ATTEMPTS
750.2072B	Explosives - Place Near Property	20
	Cause Property Damage	ATTEMPTS
750.209-B	Explosives - Place w/Intent to Alarm	5
		ATTEMPTS
750.2091B	Explosives - Place w/Intent to Injure	20
750 01004	Cause Prop. Damage	ATTEMPTS
750.2102A	Explosives - Poss Bomb w/	15 ATTEMPTS
750.2102C	Unlawful Intent Explosives-Poss Bomb w/Unlawful In	
730.21020	Cause Physical Injury	ATTEMPTS
750.211A2A-A	Exposives-Mfg/Poss Molotov Cocktail	
730.211A2A-A	Exposives-iving/1 oss iviolotov cocktain	ATTEMPTS
750.211A2A	Exposives-Mfg/Poss Explosive/Other	15
7 0 0 1 2 1 1 1 1 2 1 1	w/Malicious Intent	ATTEMPTS
750.211A2B	Exposives-Mfg/Poss Molotov Cocktail	/ 20
	Other w/Property Damage	ATTEMPTS
750.213	Extortion	20
		ATTEMPTS
750.224D2	Weapons - Dangerous Weapon,	2
	Self-Defense Spray	ATTEMPTS
750.234A	Weapons - Firearms, Discharge	4
	from Vehicle	ATTEMPTS
750.234B	Weapons - Firearms, Discharge	4
	in/at Bldg.	ATTEMPTS
750.234C	Weapons - Firearms, Discharge at	4
	Emergency/Police Vehicle	ATTEMPTS
750.2373	Weapons - Firearms, Discharge	5
	OUIL Cause Impairment	ATTEMPTS
750.316-A	Homicide - Murder 1st Degree,	LIFE
	Premeditated	ATTEMPTS
750.316-B	Homicide - Felony Murder	LIFE
		ATTEMPTS

	DIODOGITIONO				
_		ISPOSITIOI			
Total	Prison	Probation	Jail*	Other**	
	45%	35%	14%	6%	
15,204	7,087	5,068	2,036	1,013	
1,114	223	615	200	76	
5	5				
2	1	1			
2		1	1		
71	40	15	15	1	
5	4		1		
2	2		·		
_	_				
1		1			
6	3	2	1		
U	١		'		
2		1		1	
		'		ı	
5		1	1	3	
5		'	'	<u>ر</u>	
		1			
1		1			
6		3		3	
	_				
4	4				
1	1				
1	1				
6	2	3		1	
6	5			1	
1				1	
4	2	2			
1		1			
19	16	2	1		
1	1				
8		3	4	1	
25	8	12	1	4	
2		2			
59	34	13	5	7	
4		2	2		
1	1	_			
Í	'				
1		1			
' I		'			
64	64				
04	04				
34	34				
34	34				

Page 4 of 9

			VIOLATIONS
			ATTEMPTS
	Compiled Laws		Max. Penalty
	750.316-C	Homicide - Open Murder, Statutory	LIFE
		Short Form	ATTEMPTS
	750.316	Homicide	LIFE
ı			ATTEMPTS
	750.317	Homicide - Murder 2nd Degree	LIFE
ı			ATTEMPTS
	750.317A	Deliver Controlled Substance	LIFE
ŀ		Cause Death	ATTEMPTS
	750.321-A	Homicide - Manslaughter, Statutory	
ŀ		Short Form	ATTEMPTS
	750.321-C	Homicide - Manslaughter, Involunta	
			ATTEMPTS
	750.321-E	Homicide - Manslaughter with	15
		Motor Vehicle	ATTEMPTS
	750.321	Homicide - Manslaughter	15
ŀ			ATTEMPTS
	750.324	Homicide - Negligent Homicide	2
ŀ			ATTEMPTS
	750.329	Homicide - Mansl, Death w/Weapon	
ŀ		Aimed w/out Malice	ATTEMPTS
	750.335A	Indecent Exposure (Sexually	1
		Delinquent Person)	ATTEMPTS
	750.335A2B	Aggravated Indecent Exposure	2
-			ATTEMPTS
	750.335A2C	Indecent Exposure by Sexually	LIFE
-		Delinquent Person	ATTEMPTS
	750.338	Gross Indecency Between Males,	5
-		Commit/Procure	ATTEMPTS
	750.338B	Gross Indecency Male and Female,	5
-	750.613	Commit/Procure	ATTEMPTS
	750.349	Kidnapping	LIFE
-	=======================================		ATTEMPTS
	750.349B	Unlawful Imprisonment (restraint)	15
-	750.050	W. L	ATTEMPTS
	750.350	Kidnapping - Child Enticement	LIFE
-	750 6775	M B E 15 " =	ATTEMPTS
	750.377B	Mal. Destr. Fire/Police Prop.	4
-	750 0770	Colored Date - Later 12 - L.D.	ATTEMPTS
	750.377C	School Bus - Intentional Damage	5 ATTEMPTS
-	750 00400	Thursday Obstacles at T. 1. (2)	ATTEMPTS
	750.3942C	Throw Objects at Trains/Cars	4
-	750 207	Cause Injury	ATTEMPTS
	750.397	Mayhem	10
-	750 4141100	Challeina a Minan	ATTEMPTS
	750.411H2B	Stalking a Minor	5
-	750 4111	Ctalking Aggressated	ATTEMPTS
	750.4111	Stalking - Aggravated	5 ATTEMPTS
			ATTEMPTS

DISPOSITIONS					
Total				Other**	
Total	Prison	Probation	Jail*		
45.004	45%	35%	14%	6%	
15,204	7,087	5,068	2,036	1,013	
1,114	223	615	200	76	
13	13				
5	5				
179	179				
8	6	2			
27	25	2			
17	11	5		1	
10	9	1			
2		2			
9	6	2		1	
59	5	46	4	4	
3	2	1			
3	3				
73	19	41	8	5	
, ,				_	
14	9	5			
	,				
9	1	6	2		
9	·	6	3		
24	3	14	5	2	
3		2	1	_	
28	28		<u> </u>		
4	3	1			
85	78	6		1	
16	9	7		'	
2	2				
2					
180	49	83	36	12	
		30	14		
56 1	6	30	14	6	
1	'				
2				2	
	4				
1	1				
1			1		
4:0					
162	47	92	19	4	
17	2	10	5		

Page 5 of 9

		VIOLATIONS
		ATTEMPTS
Compiled Laws	Offense	Max. Penalty
·		
750.411I2B	Stalking a Minor - Aggravated	10
		ATTEMPTS
750.411S2A	Unlawful Posting Message	2
		ATTEMPTS
750.411S2B	Unlawful Posting Message w/Aggrav	
	ing Circumstances	ATTEMPTS
750.4362A	Poison - Food/Drink/	15
	Medicine/Water	ATTEMPTS
750.455	Prostitution - Pandering	20
		ATTEMPTS
750.459	Prostitution - Transport Female	20
	(perhaps compel)	ATTEMPTS
750.479-A	Police Officer/Public Officer -	2
	Resist/Obstruct	ATTEMPTS
750.479-B	Police Officer/Public Officer -	2
	Resist/Obstruct	ATTEMPTS
750.479	Public Officer - Assault/Obstruct	20
700.177	Table officer Treadily obstract	ATTEMPTS
750.4792	Public Officer - Assault/Obstruct	2
730.4772	Tablic Officer - Assault/Obstract	ATTEMPTS
750.4793	Public Officer - Assault/Obstruct	4
750.4775	Cause Injury	ATTEMPTS
750.479A2	Police Officer - Flee (Penal Code)	2
750.479AZ		ATTEMPTS
750 47040	4th Degree	
750.479A3	Police Officer - Flee (Penal Code)	5 ATTEMPTS
750 4704 4	3rd Degree	
750.479A4-A	Police Officer - Flee (Penal Code)	10
	2nd Degree	ATTEMPTS
750.479B1	Peace Officer - Disarm Non-Firearm	
		ATTEMPTS
750.479B2	Peace Officer - Disarm Firearm	10
		ATTEMPTS
750.483A2B	Interfere w/Crime Report Threat	10
	to Kill/Injure	ATTEMPTS
750.483A4B	Interfere w/Police Investigation	10
	Threat to Kill/Injure	ATTEMPTS
750.50C7	Police Animal - Injure/Harass While	2
	Committing Crime	ATTEMPTS
750.520B	CSC - 1st Degree - Multiple	LIFE
	Variables	ATTEMPTS
750.520B1A	CSC - 1st Degree - Person	LIFE
	Under 13	ATTEMPTS
750.520B1B	CSC - 1st Degree - Relationship	LIFE
. 50.020515	a. 2ag. aa Malatanamp	ATTEMPTS
750.520B1C	CSC - 1st Degree - During Felony	LIFE
. 55.520010	130 Tat Day to Dailing Folding	ATTEMPTS
750.520B1D	CSC - 1st Degree - Accomplices	LIFE
730.320010	556 - 13t Degree - Accomplices	ATTEMPTS
		ALILIVIFIS

		D	ISPOSITIO	NS	
Tot	al	Prison	Probation	Jail*	Other**
		45%	35%	14%	6%
15,20)4	7,087	5,068	2,036	1,013
1,11		223	615	200	76
.,					
	2	2			
	2	_	2		
	4	1	3		
	4	'	3		
_	1			1	
	'			'	
_	4	4			
	4	4			
			1		
	1		1		
	_				
	1		1		
	1	1			
	3	1		2	
	5		3	2	
•	15	2	6	7	
	2	1	1		
	1			1	
11	17	13	60	29	15
23	39	77	70	58	34
	25	1	19	4	1
•	15	10	4	1	
	3	2		1	
•	12	3	4	4	1
	3	2	1		
	2	1	1		
	1	1			
	2		2		
			-		
	91	91			
	2	''	2		
11	55	151	4		
'`	3		2	1	
1 ·	16	116		<u> </u>	
'	1	110	1		
	10	10	'		
	10				
	5	5			
	J	3			
			I	l	ı

Page 6 of 9

	VIOLATIONS
	ATTEMPTS
s Offense	Max. Penalty
	LIFE
	ATTEMPTS
CSC - 1st Degree - Personal Injury	LIFE ATTEMPTS
CSC - 1st Degree - Mentally Disable	ed LIFE
Relationship	ATTEMPTS
CSC - 1st Degree - Person < 13,	LIFE
Defendant 17+ yrs.	ATTEMPTS
_	LIFE
	ATTEMPTS
	15
	ATTEMPTS
_	15
	ATTEMPTS
	15 ATTEMPTS
CSC - 2nd Degree - During Felony	15 ATTEMPTS
CSC - 2nd Degree - Weapon Used	15 ATTEMPTS
CSC - 2nd Degree - Personal Injury	
2. Zila Bogi ee Torsonar injary	ATTEMPTS
CSC - 2nd Degree - Injury to Incap	
Victim	ATTEMPTS
CSC - 2nd Degree - Mentally Disabl	ed 15
Relationship	ATTEMPTS
CSC - 2nd Degree - County Prisone	r 15 ATTEMPTS
CSC - 2nd Degree - Detained Juven	ile 15
<u>-</u>	ATTEMPTS
CSC - 2nd Degree - Person < 13,	15
Defendant 17+ yrs.	ATTEMPTS
CSC - 3rd Degree - Multiple	15
Variables	ATTEMPTS
CSC - 3rd Degree - Person 13-15	15
	ATTEMPTS
9	15
	ATTEMPTS
Victim	15 ATTEMPTS
CSC - 3rd Degree - Incest	15 ATTEMPTS
CSC - 3rd Degree - Student 16 < 1	
CSC - 4th Degree - Multiple Variable	
Variables	ATTEMPTS
CSC - 4th Degree - Victim 13-16	2 ATTEMPTS
	CSC - 1st Degree - Weapon Used CSC - 1st Degree - Personal Injury CSC - 1st Degree - Mentally Disable Relationship CSC - 1st Degree - Person < 13, Defendant 17+ yrs. CSC - 1st Degree - Person < 13, Defendant 17+ yrs., 2nd CSC - 2nd Degree - Multiple Variables CSC - 2nd Degree - Person Under 13 CSC - 2nd Degree - Relationship CSC - 2nd Degree - During Felony CSC - 2nd Degree - Weapon Used CSC - 2nd Degree - Personal Injury CSC - 2nd Degree - Injury to Incap Victim CSC - 2nd Degree - Mentally Disable Relationship CSC - 2nd Degree - County Prisone CSC - 2nd Degree - Detained Juven CSC - 2nd Degree - Person < 13, Defendant 17+ yrs. CSC - 3rd Degree - Multiple Variables CSC - 3rd Degree - Person 13-15 CSC - 3rd Degree - Person 13-15 CSC - 3rd Degree - Incapacitated Victim CSC - 3rd Degree - Incest CSC - 3rd Degree - Student 16 < 1 CSC - 3rd Degree - Student 16 < 1

DISPOSITIONS					
Total	Prison	Probation	Jail*	Other**	
	45%	35%	14%	6%	
15,204	7,087	5,068	2,036	1,013	
1,114	223	615	200	76	
13	13				
24	23		1		
1	1				
4	4				
56	56				
1		1			
3	3				
104	68	31	1	4	
8	2	6			
303	234	64	5		
43	9	30	4		
70	60	10			
5		5			
5	5				
1	1				
5	5				
24	9	14		1	
3	2	14		1	
2		1	1		
		'	'		
6	3	3			
3	3				
1	1				
49	41	8			
2		2			
73	64	3		6	
10	4	5	1		
265	164	14	12	75	
81	30	28	6	17	
65	59	5		1	
15	4	8	3		
12	11	1			
5	2	3			
31	29	2			
6	<u>2</u> 9	4			
9	9				
75	13	48	12	2	
, 3	13	40	12	_	
123	27	67	18	11	
1 2					

Page 7 of 9

		VIOLATIONS
		ATTEMPTS
Compiled Laws	Offense	Max. Penalty
750.520E1A	CSC - 4th Degree -	2
700.0202171	Force/Coercion	ATTEMPTS
750.520E1B	CSC - 4th Degree - Incapacitated	2
	Victim	ATTEMPTS
750.520E1F-A	CSC - 4th Degree - Student	2
	S	ATTEMPTS
750.520E1G	CSC - 4th Degree - Incest	2
	S	ATTEMPTS
750.520G1	CSC - Assault w/Intent to Commit	10
	Sexual Penetration	ATTEMPTS
750.520G2	CSC - 2nd Degree Assault	5
		ATTEMPTS
750.529	Robbery - Armed	LIFE
		ATTEMPTS
750.529A	Carjacking	LIFE
		ATTEMPTS
750.530	Robbery - Unarmed	15
		ATTEMPTS
750.531-A	Bank Robbery	LIFE
		ATTEMPTS
750.531-B	Safe Breaking	LIFE
		ATTEMPTS
750.531	Bank Robbery/Safe Breaking	LIFE
		ATTEMPTS
750.532	Seduction	5
		ATTEMPTS
750.539J2A1	Surveil Unclothed Person	2
		ATTEMPTS
750.539J2B	Capture/Distribute Image of	5
	Unclothed Person	ATTEMPTS
750.5405B	Interfer w/Electronic Communicatio	
750 5405	Cause Injury/Death	ATTEMPTS
750.543P	Terrorism - Use of Internet/Telecom	
750.70.4	to Commit	ATTEMPTS
750.72-A	Arson - Dwelling House	20 ATTEMPTS
7EO 70 B	Aroon Dwelling House Countile	
750.72-B	Arson - Dwelling House Curtilage	20 ATTEMPTS
750.72	Aroon Dwelling Herre /Contilers	
750.72	Arson - Dwelling House/Curtilage	20 ATTEMPTS
750.73	Arean - Paal Proporty	
730.73	Arson - Real Property	10 ATTEMPTS
750.74	Arson - Pers. Prop. Over \$50	4
750.74	Alson - reis, riop. Over \$50	ATTEMPTS
750.741C1	Arson - Pers. Prop. \$1,000 - < \$20,	
, 50. / 4101	7.1.3017 - 1 Cl 3. 1 Top. \$1,000 - \ \$20,	ATTEMPTS
750.741D1	Arson - Pers. Prop. \$20,000 or More	
, 55. / 4 1 1 1	73511 1 613. 1 1 0p. \$20,000 01 MOLE	ATTEMPTS

DISPOSITIONS				
Total	Prison	Probation	Jail*	Other**
iotai	45%	35%	14%	6%
15,204	7,087	5,068	2,036	1,013
1,114	223	615	200	76
.,				
179	34	102	31	12
20	3	15	1	1
1	1			
21	3	18		
153	83	53	9	8
2	1	1		
56	25	24	6	1
1		1		
859	845	11	3	
31 146	14 146	9	7	1
7	2	2	1	2
711	367	187	32	125
48	14	21	6	7
66	57	8	1	
2	2			
36	29	6	1	
11	3	4		4
1		1		
12		2	4	6
19	3	14	2	
17	1	14		2
5	2	1	2	
2	1		1	
1			1	
53	44	7	1	1
12	3	7	2	
3	2		1	
3	1	2		
63	30	23	5	5
14	3	5	2	4
1		1		
35	3	18	8	6
3	2			1
4	2	1		1

Page 8 of 9

		VIOLATIONS
		ATTEMPTS
Compiled Laws	Offense	Max. Penalty
750.741D2	Arson - Pers. Prop. \$1,000 - < \$20,	,000 10
	3rd+ Offense	ATTEMPTS
750.75	Arson - Insured Property	10
		ATTEMPTS
750.771C1	Arson - Prepare to Burn Prop.	5
	\$1,000 - < \$20,000	ATTEMPTS
750.771D1	Arson - Prepare to Burn Prop.	10
	\$20,000 or More	ATTEMPTS
750.78	Arson - Woods/Prairies	4
		ATTEMPTS
750.814	Domestic Violence, 3rd Offense	2
		ATTEMPTS
750.81A3	Domestic Violence - Aggravated	2
	2nd Offense	ATTEMPTS
750.81C2	AssIt/Battery of DHS Employee	2
		ATTEMPTS
750.81C3	AssIt/Battery of DHS Employee	5
	Cause Serious Impairment	ATTEMPTS
750.81D1	Police Officer - AssIt/Resist/	2
	Obstruct	ATTEMPTS
750.81D2	Police Officer - AssIt/Resist/	4
	Obstruct Cause Injury	ATTEMPTS
750.81D3	Police Officer - AssIt/Resist/Obstruc	
	Serious Impairment	ATTEMPTS
750.82	Felonious Assault	4
750.000		ATTEMPTS
750.822	Weapon-Free Schools - Asslt with	4 ATTEMPTS
750.00	Dangerous Weapon	
750.83	AssIt w/Intent to Murder	LIFE
750.04		ATTEMPTS
750.84	Assit w/Intent to do Great Body	10 ATTEMPTS
750.05	Harm Less Than Murder	
750.85	Torture	LIFE ATTEMPTS
750.96	Asslt w/Intent to Maim	
750.86	ASSIL MAINTENT TO MAIN	10 ATTEMPTS
750.07	Apple w/Intent to Commit Folgre	
750.87	Asslt w/Intent to Commit Felony	10 ATTEMPTS
750.00	Assit w/Intent to Rob	
750.88	While Unarmed	15 ATTEMPTS
750.89	Asslt w/Intent to Rob	LIFE
730.07	While Armed	ATTEMPTS
750.90A	Asslt - Pregnant Indiv. Intent Cause	
730.70A	Miscarriage/Stillbirth	ATTEMPTS
750.90BA	Assit - Pregnant Indiv. Cause	15
, 55. 76BA	Miscarriage/Stillbirth	ATTEMPTS
750.90DA	Pregnant Indiv OUIL Cause	15
730.70DA	Miscarriage/Stillbirth	ATTEMPTS
	missurrage/ Stillbil til	

	D	ISPOSITIO	NS .	
Total	Prison	Probation	Jail*	Other**
	45%	35%	14%	6%
15,204	7,087	5,068	2,036	1,013
1,114	223	615	200	76
, ,				
1				1
· ·				· ·
15	4	10	1	
15				
14	2	9	2	1
2	1	1	_	· ·
15	3	7	2	3
3]	1	1	1
		3	2	1
6		3		'
FOE	120	201	140	
595	128	304	163	
47	,	2.4	4.5	
47	6	26	15	
9	2	3	4	
1			1	
2,618	510	1,104	797	207
147	47	65	22	13
19		10	8	1
3	3			
1,824	535	855	267	167
339	14	234	82	9
5	1	1	3	
159	157		2	
1	1			
615	397	150	30	38
42	19	16	5	2
14	14			
7	4	3		
1		1		
6	2	3	1	
1	1			
82	40	19	4	19
4		2	1	1
165	138	24	2	1
100	130			'
1	1			
·	'			
1	1			
'	'			
1	1			
·	'			

Page 9 of 9

		VIOLATIONS
		ATTEMPTS
Compiled La	ws Offense	Max. Penalty
750.91	Homicide - Attempted Murder	LIFE
	•	ATTEMPTS
752.191	Felonious Driving	2
	_	ATTEMPTS
752.542A	Prisons - Riots	10
		ATTEMPTS
752.861	Weapons - Firearms, Careless	2
	Use Cause Injury/Death	ATTEMPTS
767.61A	Offense by Sexually	LIFE
	Delinquent	ATTEMPTS

DISPOSITIONS				
Total	Prison	Probation	Jail*	Other**
	45%	35%	14%	6%
15,204	7,087	5,068	2,036	1,013
1,114	223	615	200	76
31	31			
1			1	
4	4			
15	1	8	4	2
1		1		

NOTE: Be sure to check for related offense codes when examining a particular type of crime. They may or may not be in sequential order or even on the same page.

Offenders may have multiple dispositions.

Source: Basic Information Reports (BIR).

^{*}Includes Fine, Restitution, and Costs.

^{**}Includes Delayed and Suspended Sentences and HYTA Probation.

Prison Commitments



This section provides data on prison commitments and intake — the number and characteristics of prisoners receiving court commitments to the Department of Corrections (DOC).

The difference between commitments and intake is the exclusion of one category of commitments, called additional sentence imposed. Additional sentence imposed commitments are excluded from intake because rather than new offenders committed to the DOC, these are active prisoners who, while incarcerated receive an additional sentence, either because of a crime committed while incarcerated or because of later sentencing on a previously existing pending charge. Additional sentence imposed commitments do not represent additional prisoners but instead represent additional sentence time for known prisoners.

The tables and charts on page B-2 and B-3 show prison intake, excluding additional sentence imposed commitments, which show the volume of new prisoners committed to the DOC. All of the other tables and charts in this section include the additional sentence imposed commitments and show characteristics of all court commitments to the DOC.

The tables and charts on pages B-4 through B-8 summarize these characteristics — including age, race, gender, commitment type, and major crime type. New this year is the twenty year trend of these characteristics which show how these characteristics have changed over time.

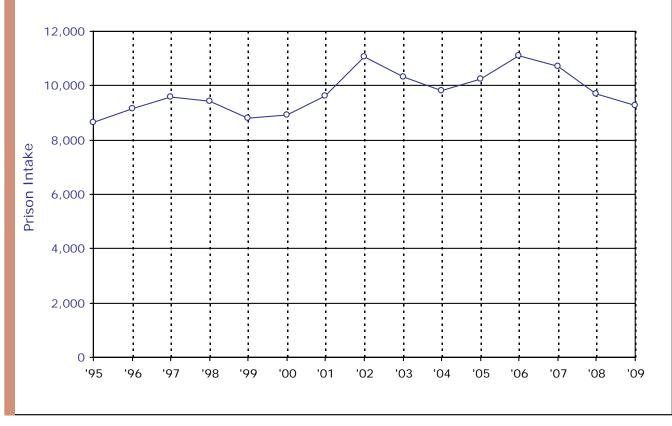
The table beginning on page B-9, "2009 Commitments by Minimum Term Distribution — All Offenses," shows the prison commitments broken down by offense and minimum sentence. This series continues by breaking down the information into three subcategories: ". . . — Non-Assaultive Offenses" beginning on page B-27; "... — Drug Offenses" beginning on page B-35; and ". . . Assaultive Offenses" beginning on page B-38. The table beginning on page B-46 shows female intake broken down by offense and minimum sentence.

The offenses in the tables showing commitments by minimum term distribution are sorted by Michigan Compiled Law (MCL) numbers and Prosecuting Attorney's Coordinating Council (PACC) codes (the sort order used since 1999). Since this sort order keeps sequential codes together, similar crimes are not consolidated. This level of detail provides much richer

information, but the reader must be careful to watch for related codes when attempting to examine the prison intake frequency and minimum term distribution for a particular type of crime. For example, several separate offense codes now appear for the crime of first degree criminal sexual conduct (750.520B--) because each code represents a specific characteristic of the offense.

Annual Prison Intake (Excluding "Additional Sentence Imposed") Calendar Years 1995 - 2009

Year	Prison Intake	Numerical Change	Percent Change
1995	8,667		
1996	9,169	502	5.8
1997	9,584	415	4.5
1998	9,424	(160)	(1.7)
1999	8,809	(615)	(6.5)
2000	8,922	113	1.3
2001	9,610	688	7.7
2002	11,050	1,440	15.0
2003	10,311	(739)	(6.7)
2004	9,811	(500)	(4.8)
2005	10,239	428	4.4
2006	11,094	855	8.4
2007	10,714	(380)	(3.4)
2008	9,715	(999)	(9.3)
2009	9,292	(423)	(4.4)

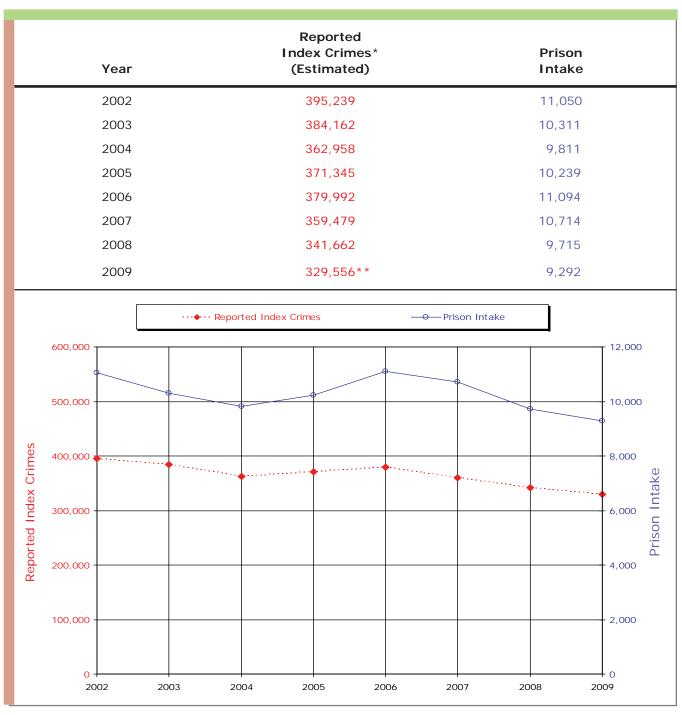


Source: Corrections Management Information System (CMIS).

Reported Index Crimes and Prison Intake (Excluding "Additional Sentence Imposed")

Calendar Years 2002 - 2009

State index crime totals are calculated by combining actual figures with estimates of missing data, using an estimation process adapted from that used by the FBI. The MSP's estimation process is designed to help ensure an accurate portrayal of crime trends, and minimize fluctuations due to reporting discrepancies.



^{*} Index crimes include murder, rape, robbery, aggravated assault, burglary, larceny, motor vehicle theft and arson.

Source: Prison Intake: Corrections Management Information System (CMIS) Reported Index Crimes: http://www.michigan.gov/msp

 $^{^{**}}$ Updated with 2009 reported index crimes when the data became available, 9/22/10.

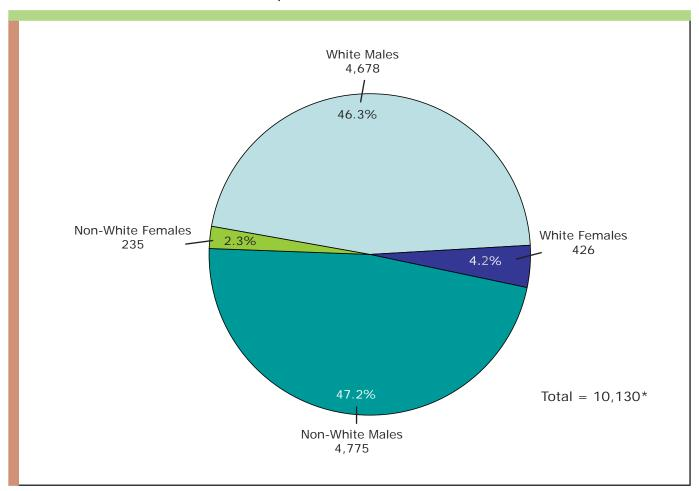
2009 Commitments by Age, Race and Gender

Includes Additional Sentences Imposed

AGE GROUP	TOTAL COMMITMENTS*	MAL	E COMMITME	ENTS	FEMALE COMMITMENTS					
		Total Male	White	Non-White	Total Female	White	Non-White			
19 and Under	995	969	273	696	26	11	15			
20 - 24	2,008	1,919	914	1,005	89	59	30			
25 - 29	1,679	1,546	815	731	133	89	44			
30 - 39	2,618	2,412	1,224	1,188	206	131	75			
40 and Over	2,814	2,607	1,452	1,155	207	136	71			
Totals	10,130	9,453	4,678	4,775	661	426	235			

2009 Commitments by Race and Gender

Includes Additional Sentences Imposed

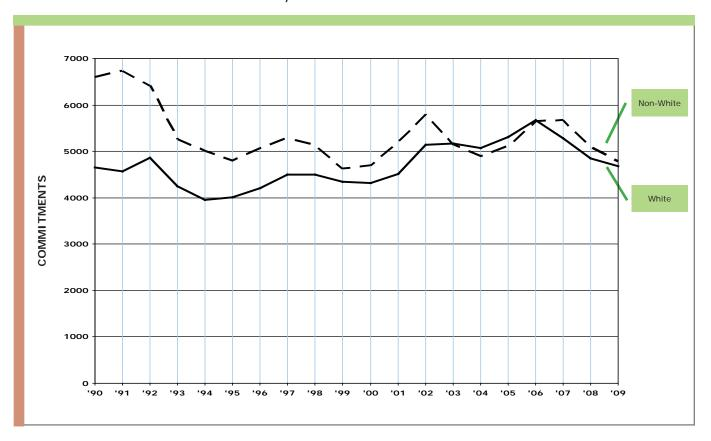


^{*}Cases with Insufficient Information = 16 (excluded from % calculations).

 ${\tt SOURCE: Corrections \ Management \ Information \ System \ (CMIS)}.$

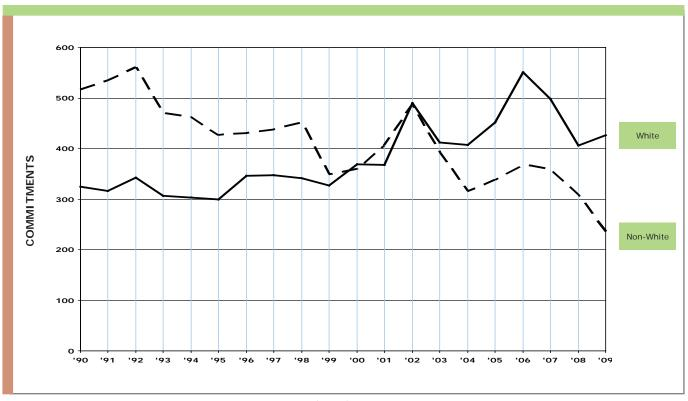
Commitments by Race for Men, 1990 - 2009

Includes Additional Sentences Imposed



Commitments by Race for Women, 1990 - 2009

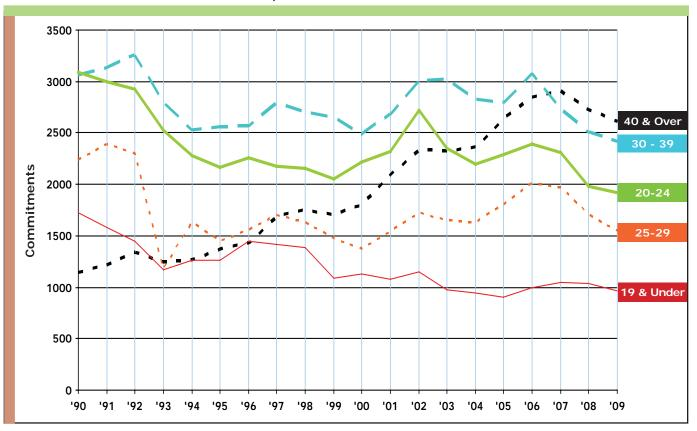
Includes Additional Sentences Imposed



SOURCE: Corrections Management Information System (CMIS)

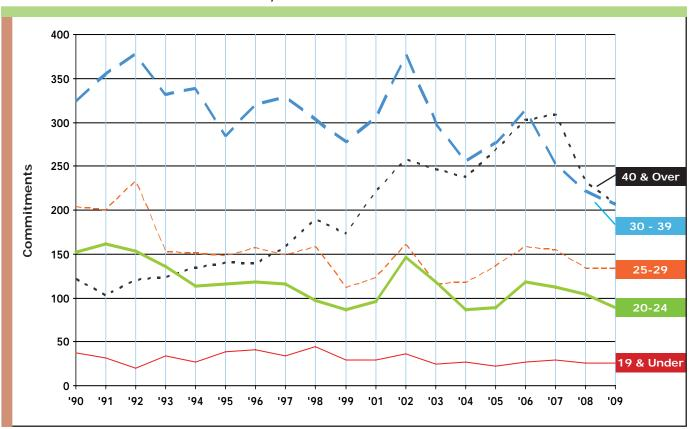
Commitments by Age for Men, 1990 - 2009

Includes Additional Sentences Imposed



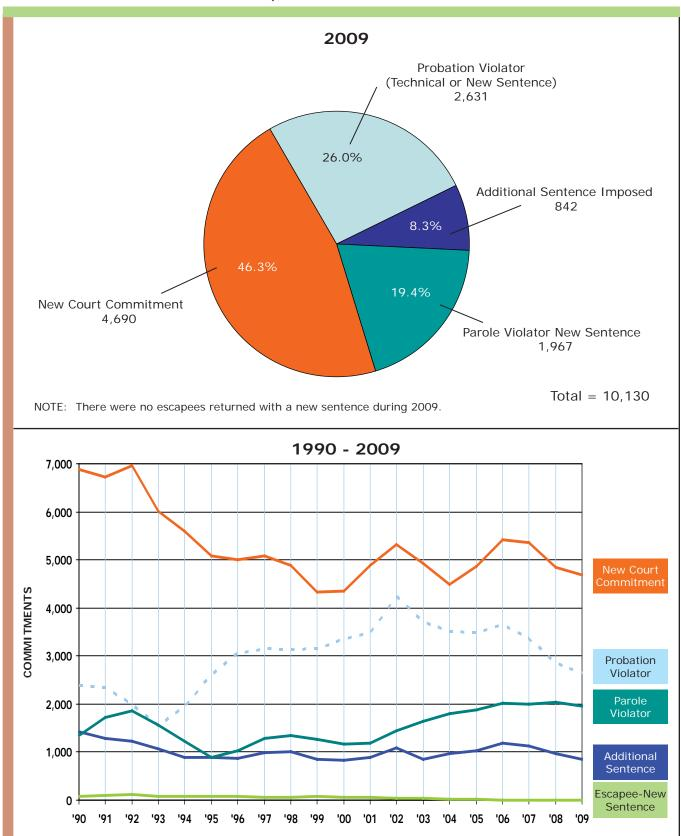
Commitments by Age for Women, 1990 - 2009

Includes Additional Sentences Imposed



Commitments by Type

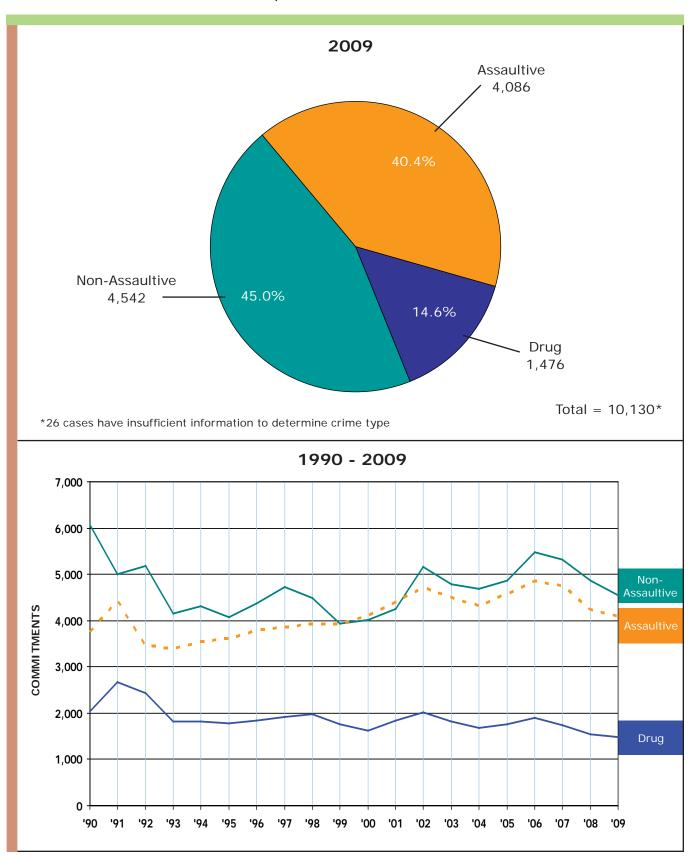
Includes Additional Sentences Imposed



SOURCE: Corrections Management Information System (CMIS)

Commitments by Major Crime Types

Includes Additional Sentences Imposed



SOURCE: Corrections Management Information System (CMIS)

B - 9

2009 Commitments by Minimum Term Distribution—All Offenses Includes Additional Sentences Imposed

Page 1 of 18

	GRA	ND TOTALS
	,	VIOLATIONS
		ATTEMPTS
Compiled Laws	Offense M	ax. Penalty
28.2951A-A	State ID Card - Alter/Forge/Us	e 10
	to Commit Felony	ATTEMPTS
28.729	Sex Offender - Fail to Register	
		ATTEMPTS
28.7291B	Sex Offender - Fail to Register	
28.7291C	2nd Offense	ATTEMPTS
28.7291C	Sex Offender - Fail to Register 3rd Offense	r 10 ATTEMPTS
28.7292C	Sex Offender - Fail to Report 3rd	
20.72720	Sex Offerider - Fail to Report Sic	ATTEMPTS
257.254	MV Code - Intent to Pass	10
	False Title	ATTEMPTS
257.257	License Documents/Plates	5
	Forgery	ATTEMPTS
257.3109	Driver's License-Forge Poss 2	5
257 60242	or More	ATTEMPTS
257.602A2	Police Officer - Flee - 4th	2 ATTEMPTS
257.602A3-A	Degree Vehicle Code Police Officer - Flee - 3rd	ATTEMPTS 5
237.002A3-A	Degree Vehicle Code	ATTEMPTS
257.602A4-A	Police Officer - Flee - 2nd	10
237100271171	Degree Vehicle Code	ATTEMPTS
257.617	Fail to Stop at Accident - Serious	s 5
	Impairment/Death	ATTEMPTS
257.6173	Fail to Stop at Accident -	15
	At Fault Death Result	ATTEMPTS
257.6251-A	Operate - While Intoxicated	MISD
257.6254	OWI - Cause Death	ATTEMPTS
257.6254	OWI - Cause Death	15 ATTEMPTS
257.6254A	OWI - Cause Death	15
		ATTEMPTS
257.6255-A	OWI - Cause Serious Injury	5
		ATTEMPTS
257.6255	OWI - Cause Incapacitating	5
	Injury	ATTEMPTS

TOTAL*	.5	1	1.5	2	2.5	3	3.5	4	4.5	5	10	15	20	25	>25	LIFE	AVG
10,130	253	1,749	1,873	2,399	537	698	181	303	152	372	856	314	32	196	80	109	3.5
9,770	211	1,636	1,797	2,322	521	691	179	302	152	372	856	314	32	196	80	109	3.5
334	42	113	76	77	16	7	2	1									1.3
1				1													1.8
82	5	17	34	17	3	2	1	3									1.4
3		3															.8
8		2	4	2													1.4
5		2	1	1		1											1.6
1			1														1.5
1			1														1.3
4		1	1	1		1											1.8
2		2															1.0
1		1															1.0
16		5	9	1	1												1.3
120	4	44	35	30	4	1	1		1								1.4
1		1															1.0
43		8	6	15	2	3	3	1	2		3						2.2
12	1		3	4	1		2	1									2.0
4					1	1			1	1							3.7
2			1		1												2.0
27			2	3		2		7	1	6	6						4.4
1						1			_								3.0
1						1											3.0
26		2	10	6	2		3				2	1					2.5
1			1														1.4
1		1															1.0

g - 10

2009 Commitments by Minimum Term Distribution—All Offenses Includes Additional Sentences Imposed

Page 2 of 18

	GRA	ND TOTALS
	,	VIOLATIONS
		ATTEMPTS
Compiled Laws	o Offense M	ax. Penalty
257.6256D	OWI - Impaired w/Contr. Sub,	5
	3rd Offense	ATTEMPTS
257.6257A2	OWI - w/Occupant Less Than	16, 5
	2nd+ Offense	ATTEMPTS
257.9041C	Operate - Allow Suspd/Revoked	/ 1
	Denied to Operate, 2nd+ Offense	ATTEMPTS
257.9045	Operate - License Suspd/Revoked	
	Denied Cause Serious Injury	ATTEMPTS
287.3231	Animals - Dangerous Animal	15
	Cause Death	ATTEMPTS
287.3232	Animals - Dangerous Animal	4
	Cause Serious Injury	ATTEMPTS
328.2321	Funeral Contracts - Conversio	
222.16204	Haalth Dustanian Harris	ATTEMPTS 4
333.16294	Health Profession - Unauthorized	ATTEMPTS
333,5210	Practice Felony AIDS - Sexual Penetration with	
333.3210	Uninformed Partner	ATTEMPTS
333.73413	Contr. Sub - Imitation Mfg/	2
333.73413	Distribution	ATTEMPTS
333.74012A1	Contr. Sub - Del/Mfg (Narc. or	LIFE
	Cocaine) 1,000 or More Grams	ATTEMPTS
333.74012A2	Contr. Sub - Del/Mfg (Narc. or	- 30
	Cocaine) 450 - 999 Grams	ATTEMPTS
333.74012A3	Contr. Sub - Del/Mfg (Narc. or	20
	Cocaine) 50 - 449 Grams	ATTEMPTS
333.74012A4	Contr. Sub - Del/Mfg (Narc. or	20
	Cocaine) Under 50 Grams	ATTEMPTS
333.74012B-A	Contr. Sub - Del/Mfg (Schedules	s 7
	1-3), Except Marijuana	ATTEMPTS
333.74012B1	Contr. Sub - Del/Mfg Meth/Ecstas	
		ATTEMPTS
333.74012C-A	Contr. Sub - Del/Mfg (Schedule 4)	
222 742422 5	Contra Code D. 1/845 (A.1.)	ATTEMPTS
333.74012C-B	Contr. Sub - Del/Mfg (Added to	
	Schedule 4 by Board Rule)	ATTEMPTS

T	OTAL*	.5	1	1.5	2	2.5	3	3.5	4	4.5	5	10	15	20	25	>25	LIFE	AVG
		253		1,873		537	698	181	303	152	372	856	314	32	196	>25 80	109	3.5
	0,130 9,770	253		1,873		537	691	179	303	152	372	856	314	32	196	80	109	3.5
	334	42	113	76	77	16	7	2	1	132	372	030	314	32	170		107	1.3
	596	10	151	206	172	23	27	3	4									1.5
	4			3			1											1.7
	1		1															1.0
	5			2	2				1									2.0
	1								1									3.6
	1			1														1.5
	1				1													1.7
	1			1														1.2
	1		1															1.0
	4		1	2	1													1.3
-	18						2		1		1	6	5		2		1	9.4
	1								1									4.0
	9						3			1		5						6.3
	101		6	9	14	5	17	1	3	7	5	28	5		1			4.7
<u> </u>	3 459	12	1 105	1 112	140	26	27	8	15		3	11						1.5
	55	12	35	5	2	1	21					''						.9
	31	2	8	8	11		1	1										1.5
	66	1	1 3	3 2	16	5	19	2	2	7	4	6						3.1
	2	ı	3		2													1.2
	1			1														1.4

2009 Commitments by Minimum Term Distribution—All Offenses Includes Additional Sentences Imposed

Page 3 of 18

GRAND TOTALS
VIOLATIONS
ATTEMPTS
Compiled Laws Offense Max. Penalty
333.74012D1 Contr. Sub - Del/Mfg 45 or More 15
Kilograms Marijuana ATTEMPTS
333.74012D2 Contr. Sub - Del/Mfg 5 - < 45 7
Kilograms Marijuana ATTEMPTS
333.74012D3 Contr. Sub - Del/Mfg Marijuana 4
ATTEMPTS
333.74012F Prescription Forms - 7
Del/Mfg/Intent ATTEMPTS
333.7401C2A Contr. Sub - Operate/Maintain 10
A Lab ATTEMPTS
333.7401C2C Contr. Sub - Operate/Maintain 20
Lab Involve Hazardous Waste ATTEMPTS
333.7401C2D Contr. Sub - Operate/Maintain 20
Lab Near Specified Places ATTEMPTS 333.7401C2F Contr. Sub - Operate/Maintain 20
333.7401C2F Contr. Sub - Operate/Maintain 20 Lab Involve Meth ATTEMPTS
333.74022A Contr. Sub - Create/Del/Counterfeit 10
Sub (Narc/Meth/Ecstasy) ATTEMPTS
333.74022B Contr. Sub - Create/Del/Counterfeit 5
Sub (Schedules 1-3) ATTEMPTS
333.74022E Contr. Sub - Create/Del/Analogue 15
ATTEMPTS
333.74032A1 Contr. Sub - Poss (Narcotic/ LIFE
Cocaine) 1,000 or More Grams ATTEMPTS
333.74032A2 Contr. Sub - Poss (Narcotic/ 30
Cocaine) 450 - 999 Grams ATTEMPTS
333.74032A3 Contr. Sub - Poss (Narcotic/ 20
Cocaine) 50 - 449 Grams ATTEMPTS
333.74032A4 Contr. Sub - Poss (Narcotic/ 4
Cocaine) 25 - 49 Grams ATTEMPTS
333.74032A5 Contr. Sub - Poss (Narcotic/ 4
Cocaine) Under 25 Grams ATTEMPTS 333.74032B-A Contr. Sub - Poss Analogues or 2
Schedules 1-4 ATTEMPTS
333.74032B1 Contr. Sub - Poss Meth/Ecstasy 10
ATTEMPTS

TOTAL*	.5	1	1.5	2	2.5	3	3.5	4	4.5	5	10	15	20	25	>25	LIFE	AVG
10,130	253	1,749	1,873	2,399	537	698	181	303	152	372	856	314	32	196	80	109	3.5
9,770	211		1,797		521	691	179	302	152	372	856	314	32	196	80	109	3.5
334	42	113	76	77	16	7	2	1									1.3
6		1	1	2		1					1						2.4
U		, i	<u>'</u>			'					'						2.4
11		3	3	2	1	1				1							1.9
173	13	61	51	40	6	2											1.3
6	4	1	1	2													.6 1.9
																	1.7
13		2	4	4	2		1										1.8
1 8				1		4	1				3						1.9 4.2
6		1		1		3					1						3.3
129	1	1	3	25	14	41	3	5	6	7	22	1					3.5
1			1		1												2.4 1.3
·																	
1										1							5.0
1							1										3.2
4							1				2	1					9.1
1								1									4.0
14		2		3	1	3	1		1	1	3						3.9
<u>1</u> 5		3		2	1												2.5 1.4
199 1	16 1	64	58	40	15	5					1						1.4 .5
14	1	6	7														1.1
67	1	9	21	27	2	3	3	1									1.7
7			2	4	1												1.8

2 - 12

2009 Commitments by Minimum Term Distribution—All Offenses Includes Additional Sentences Imposed

Page 4 of 18

	GRA	ND TOTALS
	,	VIOLATIONS
		ATTEMPTS
Compiled Laws	o Offense M	ax. Penalty
333.74032D	Contr. Sub - Poss Marijuana	1
000.7 10025	oona. odb i ross Manjadna	ATTEMPTS
333.74042A	Contr. Sub - Use (Narcotic/	1
	Cocaine/Meth/Ecstasy)	ATTEMPTS
333.74042D	Contr. Sub - Use of Marijuana	MISD
333.7405D	Contr Cula Maintain a Drug	ATTEMPTS
333.7405D	Contr. Sub - Maintain a Drug House	2 ATTEMPTS
333.74071C	Contr. Sub - Obtain by Fraud	4
333.740710	Conti. Sub - Obtain by Fraud	ATTEMPTS
333.74071G	Contr. Sub - Counterfeit	4
	Prescription Form	ATTEMPTS
333.7407A1-A	Contr. Sub - Attempt Felony	LIFE
		ATTEMPTS
333.74101-D	Contr. Sub - Deliver to Minor	ATTEMPTS
333.74102-A	(Sched. 4 and Marijuana) Contr. Sub - Del School/Library	ATTEMPTS 60
333.741UZ-A	Prop (Narc/Cocaine) < 50 Grams	ATTEMPTS
333.74103	Contr. Sub - Poss w/Int Del Schoo	
33317 1103	Library (Narc/Cocaine) <50 Grams	ATTEMPTS
333.74104-D	Contr. Sub - Poss Marijuana or	າ 2
	School/Library Property	ATTEMPTS
333.7416	Contr. Sub - Induce Minor	LIFE
	to Commit Felony	ATTEMPTS
400.602-B	Fraud - Welfare (Fail to Inform)	
	\$500 or More	ATTEMPTS
432.2182	Gambling Activities - Felony Violations	10 ATTEMPTS
436.17012	Alcohol - Sell/Furnish to Minor	
430.17012	Cause Death	ATTEMPTS
440.95016	File False/Fraudulent Financia	I 5
	Statement	ATTEMPTS
445.4083	Second Hand Dealer - Buy/Sell	5
	Stolen Utility Co. Scrap Metal	ATTEMPTS
445.65	Identity Theft	5
		ATTEMPTS

10,130																		
9,770 211 1,636 1,797 2,322 521 691 179 302 152 372 856 314 32 196 80 109 3.1 1.3 1.3 1.4 1.3 1.4 1.4 1.4 1.4 1.4 1.4 1.4 1.4 1.4 1.4	TOTAL*	.5	1	1.5	2	2.5	3	3.5	4	4.5	5	10	15	20	25	>25	LIFE	AVG
334 42 113 76 77 16 7 2 1 1.3 16 1 8 7 7 1 1.3 3		253								152	372	856	314		196	80		3.5
16 1 8 7 1 1.3 3 <td></td> <td></td> <td></td> <td></td> <td></td> <td></td> <td></td> <td></td> <td>302</td> <td>152</td> <td>372</td> <td>856</td> <td>314</td> <td>32</td> <td>196</td> <td>80</td> <td>109</td> <td>3.5</td>									302	152	372	856	314	32	196	80	109	3.5
3 3	334	42	113	76	77	16	7	2	1									1.3
3 3																		
2 2 1 1 1.3 6 5 1 1 1.3 1 1 1 2 2 1 1 1.3 1 1 1 1 1 1 1 1 1 1 1 1 1 1 1 1 1 1 1	16	1	8	7														1.0
2 2 1 1 1.3 6 5 1 1 1.3 1 1 1 2 2 1 1 1.3 1 1 1 1 1 1 1 1 1 1 1 1 1 1 1 1 1 1 1	3		3															.8
6																		.0
7 1 1 2 2 1 1 1 1 1 1 1 1 1 1 1 1 1 1 1	2	2																.3
7 1 1 2 2 1 1 1 1 1 1 1 1 1 1 1 1 1 1 1																		
1 1 1 1 1 1 1 1 1 1 1 1 2 1 1 1 2 1 2 <td>6</td> <td></td> <td></td> <td>5</td> <td>1</td> <td></td> <td>1.3</td>	6			5	1													1.3
1 1 1 1.9 1.1 <td>7</td> <td>1</td> <td>1</td> <td>2</td> <td>2</td> <td>1</td> <td></td> <td>1.5</td>	7	1	1	2	2	1												1.5
1 1 1 1.9 1 1 1 1.1 5 4 1 2.6 1 1 1 1.3 1 1 1 3.3 1 1 1 2.6 1 1 1 3.3 1 1 1 2.6 1 1 1 3.6 1 1 1 1.9 1 1 1 1.9 1 1 1 1.9																		
1 1 1 1.3 5 4 1 2.3 1 1 1 1.3 1 1 1 1.3 1 1 1 1.3 1 1 1 1.3 1 1 1 1.3 1 1 1 2.4 1 1 1 3.0 1 1 1 1.3 1 1 1 1.3	1				1													1.9
1 1 1 1.3 5 4 1 2.3 1 1 1 1.3 1 1 1 1.3 1 1 1 1.3 1 1 1 1.3 1 1 1 1.3 1 1 1 2.4 1 1 1 3.0 1 1 1 1.3 1 1 1 1.3	1			1														1.5
5 4 1 1 1 2 1 3 1 4 1 1 1 1 1 1 1 1 1 1 1 1 1 1 1 1 1 1 1 <t< td=""><td></td><td></td><td></td><td></td><td></td><td></td><td></td><td></td><td></td><td></td><td></td><td></td><td></td><td></td><td></td><td></td><td></td><td>1.2</td></t<>																		1.2
1 1 1 1 1 1 1 1 1 1 1 1 1 1 1 1 1 1 1 1 1 1 1 1 1 1 1 1 1 1 1 1 1 1 1 1 1 1 1 1	1		1															1.0
1 1 1 1 1 1 1 1 1 1 1 1 1 1 1 1 1 1 1 1 1 1 1 1 1 1 1 1 1 1 1 1 1 1 1 1 1 1 1 1					1			1										2.2
1 1 1 1 1 1 1 1 1 1 1 1 1 1 1 1 1 1 1 1 1 1 1 1 1 1 1 1 1 1 1 1	5				+			1										2.3
1 1 1 1 1 1 1 1 1 1 1 1 1 1 1 1 1 1 1 1 1 1 1 1	1				1													2.0
1 1 1 1 1 1 1 1 1 1 1 1 1 1 1 1 1 1 1 1 1 1 1 1																		
1 1 1 1 1 1 1 1 1 1 1 1 1 1 1 1 1 1 1	1			1														1.5
1 1 1 1 1 1 1 1 1 1 1 1 1 1 1 1 1 1 1	1							1										3.5
1 1 1 2.0 1 1 1 3.0 1 1 1 1 1.1	· ·							· I										0.0
1 1 1 2.0 1 1 1 3.0 1 1 1 1 1.1																		
1 1 2.0 1 1 1 1 1 1 1 1 1 1 1 1 1 1 1 1 1 1 1	1			1														1.2
1 1 2.0 1 1 1 1 1 1 1 1 1 1 1 1 1 1 1 1 1 1 1	1	1																.5
1 1 1 1.1		<u> </u>			1													2.0
1 1 1.9																		
	1						1											3.0
	1			1														1.5
	37	3	11	10	11		2											1.4
3' 3 11 10 11 2	3/	3	11	10	11		2											1.4

<u>r</u> - 13

2009 Commitments by Minimum Term Distribution—All Offenses Includes Additional Sentences Imposed

Page 5 of 18

	GRA	ND TOTALS
	,	VIOLATIONS
		ATTEMPTS
Compiled Laws	Offense M	ax. Penalty
445.67	Identity Theft - Obtain/Poss/	5
	Transfer ID w/Intent	ATTEMPTS
500.45111	Insurance - Fraudulent Acts	4
		ATTEMPTS
570.152	Contractor - Fraudulent Use of	3
	Building Contract Fund	ATTEMPTS
722.675	Children - Distribute Obscene	2
	Matter to	ATTEMPTS
750.110-A	B & E - Unoccupied Bldg. w/Inten	
750 440	D 0 5 4 D 11 11 // 1 1	ATTEMPTS
750.110	B & E - A Building w/Intent	15 ATTEMPTS
750.110A2	Home Invasion - 1st Degree	20
		ATTEMPTS
750.110A3	Home Invasion - 2nd Degree	15
	_	ATTEMPTS
750.110A4	Home Invasion - 3rd Degree	5
		ATTEMPTS
750.111	B & E - Entry w/o Breaking	5
	w/Intent	ATTEMPTS
750.116	Burglar's Tools - Possess	10
		ATTEMPTS
750.1227A	Witness - Bribe/Intimidate/	4
	Interfere	ATTEMPTS
750.1227B	Witness - Bribe/Intimidate/	10
750 12270	Interfere Max > 10 yrs	ATTEMPTS
750.1227C	Witness - Intimidate/Threater to Kill or Injure	n 15 ATTEMPTS
750.1228	Witness - Retaliate Against	10
, 55. 1226		ATTEMPTS
750.1313C	Check - NSF \$500 or More	2
		ATTEMPTS
750.131A1	Check - No Account	2
		ATTEMPTS
750.131A2	Check - NSF - 3 Within 10 Days	
		ATTEMPTS

TOTAL*	.5	1	1.5	2	2.5	3	3.5	4	4.5	5	10	15	20	25	>25	LIFE	AVG
10,130	253	1,749	1,873	2,399	537	698	181	303	152	372	856	314	32	196	80	109	3.5
9,770	211		1,797		521	691	179	302	152	372	856	314	32	196	80	109	3.5
334	42	113	76	77	16	7	2	1									1.3
8	2	2	2	1	1												1.2
3		1	1	1													1.4
2			2														1.3
1			1														1.3
1											1						6.0
1		1		100	27	27	,	10									.8
384 39	9	86 13	68 11	123 13	26	37	6	10	2	9	8						1.9 1.3
327	1	11	8	46	23	32	8	22	16	28	103	18	1	8	2		5.6
17		9	1	6	1	02									_		1.4
519	10	57	49	135	64	80	19	35	10	25	34		1				2.7
18	1	5	6	5		1											1.4
109	1	28	35	26	9	5	1	4									1.6
4	1		3														1.2
25	1	6	10	6		1										1	1.4
11		2	4	3	1					1							1.8
3	2	2	2	1													.7 1.5
5				1	1					3							3.8 1.9
1 2				1							1						3.8
3		1	1	1													1.3
9		2	4	3													1.4
18	1	6	8	3													1.2
1					1												2.1

В - 14

2009 Commitments by Minimum Term Distribution—All Offenses Includes Additional Sentences Imposed

Page 6 of 18

GRANI	O TOTALS
VII	OLATIONS
A	TTEMPTS
Compiled Laws Offense Max	k. Penalty
750.136B2 Child Abuse - 1st Degree	15
	ATTEMPTS
750.136B3 Child Abuse - 2nd Degree	4
-	ATTEMPTS
750.136B4 Child Abuse - 3rd Degree	2
A	ATTEMPTS
750.145A-A Children - Accost for Immoral	4
. a. pesse	ATTEMPTS
750.145BA Children - Accost for Immoral	10
Purposes, 2nd+ Offense A	ATTEMPTS
750.145C2 Child Sexually Abusive Activity	20
	ATTEMPTS
750.145C3 Child Sexually Abusive Activity,	7
	ATTEMPTS
750.145C4-A Child Sexually Abusive	4
material, rese	ATTEMPTS
750.145D2D Computer/Internet - Comm w/Other	10
	ATTEMPTS
750.145D2F Computer/Internet - Comm w/	20
7.0	ATTEMPTS
750.145N2 Vulnerable Adult Abuse - 2nd	4
2 og. 00	ATTEMPTS
750.147B Ethnic Intimidation	2
	ATTEMPTS
750.157A Compounding Offenses	5
	ATTEMPTS
750.157B2 Homicide - Solicitation of Murde	er LIFE ATTEMPTS
750.157N1 Financial Transaction Device -	4
Steal/Retain w/o Consent A	ATTEMPTS
750.157N2 Financial Transaction Device - P	ossess 4
Fraudulent One A	ATTEMPTS
750.157P Financial Transaction Device -	4
Possess w/Intent to Use/Sell A	ATTEMPTS
750.157Q Financial Transaction Device -	4
Illegal Sale/Use A	ATTEMPTS

	TOTAL*	.5	1	1.5	2	2.5	3	3.5	4	4.5	5	10	15	20	25	>25	LIFE	AVG
	10,130	253			2,399	537	698	181	303	152	372	856	314	32	196	80	109	3.5
	9,770	211			2,322	521	691	179	302		372	856	314	32	196	80	109	3.5
	334	42	113			16	7	2	1					-				1.3
Γ	19			2	3	1	2		2	1	2	6						4.9
_	3			1	2													1.7
	13 1		2	5	3 1	2			1									1.8 1.7
-	7			2	3		1		1									2.1
	12		1	4	7													1.6
_	1			1														1.3
	_																	1.2
	28		3	1	2	2	3	1				8	8					6.7
_	3			1			2											2.4
	3																	2.4
	12		1	5	4	2												1.7
	1			1														1.3
	12		1	3	5		3											1.9
-	29		14	9	3						1	2						1.7
	1						1											2.7
-	1				1													2.0
	-																	2.0
	1		1															1.0
	5							1		1	1	1			1			9.4
	1						1											3.0
	35 1	3	13 1	11	1	2	2		1		1	1						1.6 1.0
	2		1	1														1.1
	8		3		3		2											1.7
	6		3	2	1													1.3
	1			1														1.2

2009 Commitments by Minimum Term Distribution—All Offenses Includes Additional Sentences Imposed

Page 7 of 18

	GRA	ND TOTALS
		VIOLATIONS
		ATTEMPTS
Compiled Laws	s Offense N	lax. Penalty
750.157V	Financial Transaction Device	- 4
	False ID	ATTEMPTS
750.15911	Criminal Enterprise - Conduc	t 20
		ATTEMPTS
750.15913	Criminal Enterprise -	20
	Racketeering Proceeds	ATTEMPTS
750.161	Desertion/Abandon/Non-Suppo	rt 3
		ATTEMPTS
750.165	Child Support - Fail to Pay	4
		ATTEMPTS
750.170	Disturbing the Peace	MISD
		ATTEMPTS
750.1744A	Embezzle - Agent or Trustee	5
	\$1,000 - < \$20,000	ATTEMPTS
750.1745A	Embezzle - Agent or Trustee	10
	\$20,000 - < \$50,000	ATTEMPTS
750.1746	Embezzle - \$50,000 - < \$100,00	00 15
		ATTEMPTS
750.1747	Embezzle - \$100,000 or More	15
		ATTEMPTS
750.174A4A	Embezzle - Vulnerable Adult	5
	\$1,000 - < \$20,000	ATTEMPTS
750.174A5A	Embezzle - Vulnerable Adult	10
	\$20,000 or More	ATTEMPTS
750.1815A	Embezzle - Jointly Held Prope	erty 10
	\$20,000 or More	ATTEMPTS
750.193	Escape - Prison	5
		ATTEMPTS
750.1951	Escape - From Misdemeanor Ja	ail 2
	Sentence	ATTEMPTS
750.1952	Escape - From Felony Jail	4
	Sentence	ATTEMPTS
750.1971	Escape - Awaiting Trial For	2
	Misdemeanor	ATTEMPTS
750.1972	Escape - Awaiting Trial for Felor	ny 4
		ATTEMPTS

TOTAL*	.5	1	1.5	2	2.5	3	3.5	4	4.5	5	10	15	20	25	>25	LIFE	AVG
10,130	253	1,749	1,873	2,399	537	698	181	303	152	372	856	314	32	196	80	109	3.5
9,770	211	1,636	1,797	2,322	521	691	179	302	152	372	856	314	32	196	80	109	3.5
334	42	113	76	77	16	7	2	1									1.3
2				2													1.8
27			2	1	3	2	1	2	1	4	8	3					5.9
1										1							5.0
•										'							3.0
3				3													1.9
54		13	24	11	5	1											1.4
1	1	1															1.0
1	1																.5
12	1	2	6	3													1.3
1			1														1.3
11			2	7							2						2.5
3				2													1.7
3			1			2											2.5
10			1	1	2			4		1	1						3.6
3		2	1														1.1
			<u> </u>														
5			1	2	1			1									2.2
1		1															1.0
_		_															
4		1	1	1				1									2.0
																	1.0
2		1	1														1.0
4			2	1		1											1.9
1			1														1.3
1			1														1.5
5	_	3	1	1													1.2
1	1																.3

Page 8 of 18

	GRA	ND TOTALS
		VIOLATIONS
		ATTEMPTS
Compiled Laws	Offense N	lax. Penalty
750.197C-A	Assault of Prison Employee	4
		ATTEMPTS
750.197C	Escape - From Jail Through Violen	
	or AssIt Prison Employee	ATTEMPTS
750.199A	Bond - Abscond or Forfeit	4
		ATTEMPTS
750.200J1A-A	Harmful Devices - Imitation/	5
750.04004	Irritants Unlawful Poss/Use	ATTEMPTS
750.2102A	Explosives - Poss Bomb	15 ATTEMPTS
750.2102C	w/Unlawful Intent Explosives - Poss Bomb w/Unlaw	
750.2102C	Intent Cause Physical Injury	ATTEMPTS
750.211A2A-A	Exposives - Mfg/Poss Molotov	
700.2117.2717	Cocktail	ATTEMPTS
750.211A2A	Exposives - Mfg/Poss Explosive	/ 15
	Other w/Malicious Intent	ATTEMPTS
750.211A2B	Exposives - Mfg/Poss Molotov	20
	Cocktail/Other w/Prop Damage	ATTEMPTS
750.213	Extortion	20
		ATTEMPTS
750.2184A	False Pretenses - \$1,000 -	5
	< \$20,000	ATTEMPTS
750.2185A	False Pretenses - \$20,000 or Mor	
750 0044 4		ATTEMPTS
750.2241-A	Weapons - Dangerous Weapon	n, 5 ATTEMPTS
750.224B	Misc. Weapons - Firearms, Short-Barro	
730.2240	Shotgun/Rifle	ATTEMPTS
750.224F	Weapons - Firearms, Poss by Felo	
. 50.22 11	1.00po.10 1110di1110, 1 000 by 1 010	ATTEMPTS
750.226	Weapons - Dangerous Weapon	ı, 5
	Carry w/Unlawful Intent	ATTEMPTS
750.227	Weapons - Carry Concealed	5
		ATTEMPTS
750.227B-A	Weapons - Felony Firearm	2
		ATTEMPTS

TOTAL*	.5	1	1.5	2	2.5	3	3.5	4	4.5	5	10	15	20	25	>25	LIFE	AVG
10,130	253	1,749	1,873	2,399	537	698	181	303	152	372	856	314	32	196	80	109	3.5
9,770	211	1,636	1,797	2,322	521	691	179	302	152	372	856	314	32	196	80	109	3.5
334	42	113	76	77	16	7	2	1									1.3
25		5	9	8	1	1	1										1.5
3	1	1	1														.8
1						1											3.0
11		2	5	4													1.5
1				1													2.0
																	2.0
1				1													2.0
1												1					14.3
1			1														1.1
5				1		1				3							4.0
2									1		1						6.1
6				2				1			3						5.5
22		8	4	6		2	1	1									1.6
8		2		2	1		1	1			1						3.0
2		2															1.0
																	1.0
6		4	1	1													1.1
212	13	75	27	37	15	21	7	6	2	2	6	1					1.9
1			1														1.5
11		1	2	5	1		1			1							2.1
98	5	34	23	25	6	4		1									1.4
1	1			470													.2
478				478													2.0

Page 9 of 18

	GRA	ND TOTALS
	,	VIOLATIONS
		ATTEMPTS
Compiled Laws	Offense M	ax. Penalty
750.227B-B	Weapons - Felony Firearm,	5
750.2270-0	2nd Offense	ATTEMPTS
750.227C	Weapons - Firearms, Poss Loade	
	in Vehicle	ATTEMPTS
750.234B	Weapons - Firearms, Discharge	
	in/at Bldg.	ATTEMPTS
750.237A1	Weapon-Free School Zones,	5
	General Felony Violations	ATTEMPTS
750.248	Forgery	14
		ATTEMPTS
750.249	Utter & Publish	14
		ATTEMPTS -
750.253	Utter & Publish - Counterfeit	5
	Bills/Notes	ATTEMPTS
750.254	Utter & Publish - Poss Counterfei	
	Bank/State/Bills	ATTEMPTS
750.260	Counterfeiting - Coins/Poss 5	LIFE
	or More	ATTEMPTS
750.261	Counterfeiting - Coins/Poss	10
	Less Than 5	ATTEMPTS
750.285	Obtain Personal Identity Info	5
	w/o Permission	ATTEMPTS
750.316-A	Homicide - Murder 1st Degree	
	Premeditated	ATTEMPTS
750.316-B	Homicide - Felony Murder	LIFE ATTEMPTS
750.316-C	Homicide - Open Murder,	LIFE
730.310 0	Statutory Short Form	ATTEMPTS
750.316	Homicide	LIFE
, 55.516	Tiomide	ATTEMPTS
750.317	Homicide - Murder 2nd Degree	LIFE
		ATTEMPTS
750.317A	Deliver Controlled Substance	LIFE
	Cause Death	ATTEMPTS
750.321-A	Homicide - Manslaughter,	15
	Statutory Short Form	ATTEMPTS

TOTAL*	.5	1	1.5	2	2.5	3	3.5	4	4.5	5	10	15	20	25	>25	LIFE	AVG
10,130	253		1,873		537	698	181	303	152	372	856	314	32	196	80	109	3.5
9,770 334	211 42	1,636 113	1,797 76	2,322 77	521 16	691 7	179 2	302 1	152	372	856	314	32	196	80	109	3.5 1.3
334	42	113	/6	, ,	10	,		'									1.3
33										33							5.0
1			1														1.3
5		3	1			1											1.4
1				1													2.0
35		8	7	16	3					1							1.7
238	8	74	1 67	62	18	1				5	3						.9 1.5
13	4	5	1	2	1												1.0
5		2	1	1	1												1.5
1			1														1.2
1				1													1.7
2		1	1														1.2
2			1			1											2.2
45																45	
25																25	
14																14	
5																5	
152										3	10	30	2	65	37	5	22.8
6					1	1					1	2		1			10.3
20				1	1	1		1	4	4	8						5.5

α ·

2009 Commitments by Minimum Term Distribution—All Offenses Includes Additional Sentences Imposed

Page 10 of 18

	GRA	ND TOTALS
	,	VIOLATIONS
		ATTEMPTS
Compiled Laws	Offense M	ax. Penalty
750.321-C	Homicide - Manslaughter,	15
	Involuntary	ATTEMPTS
750.321-E	Homicide - Manslaughter with	15
	Motor Vehicle	ATTEMPTS
750.321	Homicide - Manslaughter	15
		ATTEMPTS
750.324	Homicide - Negligent Homicide	
		ATTEMPTS
750.329	Homicide - Manslaughter, Death	
	by Weapon Aimed w/out Malice	
750.335A2B	Aggravated Indecent Exposur	
		ATTEMPTS
750.335A2C	Indecent Exposure by Sexually	
	Delinquent Person	ATTEMPTS
750.338B	Gross Indecency Male and	5
750.040	Female, Commit/Procure	ATTEMPTS
750.349	Kidnapping	LIFE
750.349B	Unlawful Imprisonment	ATTEMPTS
750.3498	(restraint)	15 ATTEMPTS
750.350	Kidnapping - Child Enticemen	
730.330	Kidnapping - Cilid Enticemen	ATTEMPTS
750.350A1	Kidnapping - Custodial	1
730.330A1	Interference	ATTEMPTS
750.3522B	Larceny By Conversion \$1,000	
700.00225	< \$20,000 3rd+ Offense	ATTEMPTS
750.3562A	Larceny - \$20,000 or More	10
		ATTEMPTS
750.3563A	Larceny - \$1,000 - < \$20,000) 5
		ATTEMPTS
750.3563B	Larceny - \$200 - < \$1,000,	5
	2nd+ Offense	ATTEMPTS
750.356A	Larceny - From Motor Vehicle	10
		ATTEMPTS
750.356A1	Larceny - From Motor Vehicle	5
		ATTEMPTS

Ţ	OTAL*	.5	1	1.5	2	2.5	3	3.5	4	4.5	5	10	15	20	25	>25	LIFE	AVG
1	0,130	253	1,749	1,873	2,399	537	698	181	303	152	372	856	314	32	196	80	109	3.5
	9,770	211	1,636	1,797	2,322	521	691	179	302	152	372	856	314	32	196	80	109	3.5
	334	42	113	76	77	16	7	2	1									1.3
L																		
	11			1					1	1	2	6						6.0
	5						1		2		1	1						4.3
	5						1				1	1						4.3
	6							1	1		1	2	1					6.9
	4			4														1.2
	2								1			1						6.0
	۷											1						0.0
	12	1	2	7	1		1											1.3
	1		1															1.0
	6				1	1	1				1	1	1					5.8
	3				2								1					5.6
	3												'					3.0
	18										2	6	5	1	1	2	1	13.0
	21			1	2		1	2 1	1	2	2	4	4			1	1	9.7
	2					1		- 1			1	1						2.7 5.8
	_											_						3.0
	1		1															.7
_																		
	1			1														1.5
	7		1		5			1										1.9
	37	1	12	12	6	3	2				1							1.5
	3		1															.9 1.5
	3		1	1	1													1.5
	1						1											3.0
	44		17	16	9	1			1									1.4

Page 11 of 18

		GRA	ND TOTALS
			VIOLATIONS
			ATTEMPTS
	Compiled Laws	o Offense M	lax. Penalty
·	750.356A2C1	B & E - Vehicle Steal Property	, 5
		\$1,000 - < \$20,000	ATTEMPTS
	750.356A2D2	B & E - Vehicle Steal Prop \$1,000	
		< \$20,000, 3rd+ Offense	ATTEMPTS
	750.356A3	B & E - Vehicle With Damage	5 ATTEMPTS
	750.356C	Retail Fraud - 1st Degree	5
	700.0000	Retail Fraud 13t Degree	ATTEMPTS
	750.357	Larceny from Person	10
			ATTEMPTS
	750.357B	Weapons - Firearms - Larceny	'
	750.270	Language Dellation	ATTEMPTS
	750.360	Larceny in Building	4 ATTEMPTS
	750.3622A	Larceny by Conversion \$20,00	
	700.00227.	or More	ATTEMPTS
	750.3623A	Larceny By Conversion \$1,000	- 5
		< \$20,000	ATTEMPTS
	750.3623B	Larceny By Conversion \$200	
		< \$1,000, 2nd+Offense	ATTEMPTS
	750.377A1B1	Mal. Destr. Pers. Prop.	5
	750 0775	\$1,000 - < \$20,000	ATTEMPTS
	750.377B	Mal. Destr. Fire/Police Prop.	4 ATTEMPTS
	750.377C	School Bus - Intentional Damag	e 5
			ATTEMPTS
	750.3802A	Mal. Destr. Bldg. \$20,000 or Mor	e 10 ATTEMPTS
	750.3803A	Mal. Destr. Bldg. \$1,000 -	5
		< \$20,000	ATTEMPTS
	750.383A	MDOP - Utility Property	4 ATTEMPTS
	750.3875A	Mal. Destr. Tombs/Memorials	5
		\$1,000 - < \$20,000	ATTEMPTS
	750.411A1B	False Report of a Felony	4
			ATTEMPTS

TOTAL*	.5	1	1.5	2	2.5	3	3.5	4	4.5	5	10	15	20	25	>25	LIFE	AVG
10,130	253	1,749	1,873	2,399	537	698	181	303	152	372	856	314	32	196	80	109	3.5
9,770	211		1,797		521	691	179	302	152	372	856	314	32	196	80	109	3.5
334	42	113	76	77	16	7	2	1									1.3
4			3	1													1.6
1								1									4.0
34	2	17	8	3	2	1	1										1.3
219	12	2 69	/ /	44	11	10	1	5		1							.9 1.5
1	12	09	64 1	44	11	12	'	5		1							1.5
89	1	11	15	29	13	8	1	4		4	2					1	2.1
10		3	2	3	1	1	·	·			_						1.7
7		1	3	2	1												1.6
116	9	30	46	18	3	5	3	1			1						1.5
4		4															.9
5		1		3						1							2.3
14		3	6	3							2						2.1
1		1															1.0
1		1															1.0
17		3	6	6	1	1											1.6
30	2	13	10	2	1	1		1									1.3
1	_		1	_				•									1.3
1			1														1.5
2			2														1.4
6			1	5													1.8
4		2	1	1													1.3
1		1															1.0
8		3	2	2		1											1.4

D - 20

2009 Commitments by Minimum Term Distribution—All Offenses Includes Additional Sentences Imposed

Page 12 of 18

		GRAN	ND TOTALS
		\	/IOLATIONS
			ATTEMPTS
Comp	iled Laws	Offense Ma	ax. Penalty
750.4	11A3A	False Report/Threat of Bomb/	4
		Harmful Device	ATTEMPTS
750.4	111	Stalking - Aggravated	5
			ATTEMPTS
750.4	11I2B	Stalking a Minor - Aggravated	10
			ATTEMPTS
750.4	11S2A	Unlawful Posting of Message	2
			ATTEMPTS
750.4	13	Motor Vehicle - Unlawful Drive	5
		Away	ATTEMPTS
750.4	14	Motor Vehicle - Unlawful Use	2
			ATTEMPTS
750.4	156	Motor Vehicle - Buy/Receive	10
		Part w/ID Removed/Altered	ATTEMPTS
750.4	22-A	Perjury - Court Proceeding	LIFE
		Capital Crime	ATTEMPTS
750.4	22-B	Perjury - Court Proceeding	15
			ATTEMPTS
750.4	25-B	Perjury - Incite/Procure, Court	
750.4	2/24	Proceeding	ATTEMPTS
750.4	362A	Poison - Food/Drink/Medicine/	15 ATTEMPTS
750.4	E1 D	Water Supply Prostitution - 3rd+ Offense	
750.4	טו-ט	Prostitution - 3rd+ Offense	2 ATTEMPTS
750.4	57	Prostitution - Accept Earnings	20
730.4	57	Frostitution - Accept Larmings	ATTEMPTS
750.4	79-B	Police Officer/Public Officer -	2
		Resist/Obstruct	ATTEMPTS
750.4	79A2	Police Officer - Flee (Penal Code)	2
		4th Degree	ATTEMPTS
750.4	79A3	Police Officer - Flee (Penal Code)	5
		3rd Degree	ATTEMPTS
750.4	79A4-A	Police Officer - Flee (Penal Code)	10
		2nd Degree	ATTEMPTS
750.4	79B1	Peace Officer - Disarm	4
		Non-Firearm	ATTEMPTS

TOTAL*	.5	1	1.5	2	2.5	3	3.5	4	4.5	5	10	15	20	25	>25	LIFE	AVG
10,130	253		1,873		537	698	181	303	152	372	856	314	32	196	80	109	3.5
9,770	211		1,797		521	691	179	302	152	372	856	314	32	196	80	109	3.5
334	42	113	76	77	16	7	2	1									1.3
3			2	1													1.6
40 1		11	10 1	10	5	2	1				1						1.7 1.3
1				1													1.9
1			1														1.2
· '			'														
132	2	37	42	40	4	3		3			1						1.5
3 17	1	1	2 8	3	1												1.2
1		1															1.0
1												1					12.0
1			1														1.5
1 2			1			1											1.3 2.2
1				1													2.0
13	3	8	1	1													.9
1		1															1.0
1			1														1.1
8			4	1	2	1											1.8
39		4	14	13	2	2	1	1			2						1.9
7				3		1		1		1	1						3.7
1				1													2.0

Page 13 of 18

		GRA	ND TOTALS
			VIOLATIONS
			ATTEMPTS
	Compiled Laws	s Offense M	lax. Penalty
ľ	750.479B2	Peace Officer - Disarm Firearr	n 10
			ATTEMPTS
	750.483A2B	Interfere w/Crime Report	10
		Threat to Kill/Injure	ATTEMPTS
	750.483A4B	Interfere w/Police Investigation	
		Threat to Kill/Injure	ATTEMPTS
	750.483A6A	Tamper w/Evidence	4
	750.40.4		ATTEMPTS
	750.49-A	Animals - Fighting	4 ATTEMPTS
	750.49-B	Animals Attend Fight	
	/50.49-b	Animals - Attend Fight	4 ATTEMPTS
	750.492A1A	Medical Records - False Info o	
		Chart by Health Care Provider	ATTEMPTS
	750.505-A	Obstruction of Justice	5
			ATTEMPTS
	750.505-B	Accessory After the Fact to Felon	
			ATTEMPTS
	750.50B	Animals - Kill/Torture	4
			ATTEMPTS
	750.520B	CSC - 1st Degree - Multiple	LIFE
		Variables	ATTEMPTS
	750.520B1A	CSC - 1st Degree - Person	LIFE ATTEMPTS
	750.520B1B	Under 13	
	/50.520B1B	CSC - 1st Degree - Relationshi	ip LIFE ATTEMPTS
	750.520B1C	CSC - 1st Degree - During	LIFE
		Felony	ATTEMPTS
	750.520B1D	CSC - 1st Degree - Accomplice	es LIFE
			ATTEMPTS
	750.520B1E	CSC - 1st Degree - Weapon	LIFE
		Used	ATTEMPTS
	750.520B1F	CSC - 1st Degree - Personal	LIFE
		Injury	ATTEMPTS
	750.520B1H	CSC - 1st Degree - Mentally	LIFE
		Disabled Relationship	ATTEMPTS

	TOTAL*	.5	1	1.5	2	2.5	3	3.5	4	4.5	5	10	15	20	25	>25	LIFE	AVG
	10,130	253	1,749	1,873	2,399	537	698	181	303	152	372	856	314	32	196	80	109	3.5
	9,770	211		1,797		521	691	179	302	152	372	856	314	32	196	80	109	3.5
	334	42	113	76	77	16	7	2	1									1.3
Ī	1								1									3.9
	1										1							4.8
_	1			1														1.5
	4																	1 2
-	3			1	2				1									1.3 2.6
	3				_				'									2.0
	1				1													2.0
	1			1														1.5
_																		
	1			1														1.4
-	1			1														1.2
	-			*														1.2
-	3				2		1											2.3
	1			1														1.5
_																		
	35					1				1		9	11	1	8	4		16.4
-	77						1	1	2	1	3	17	24	5	16	6	1	15.6
	, ,								_			.,	27	5	10			13.0
	44										6	7	18	6	5	2		14.4
	3											1				2		24.3
-	4																	22.7
	4											2				2		23.7
-	5												1		1	3		27.2
	5												·		'			
	9												4	1	2	1	1	16.4
	1							1										3.2
	2											1	1					8.9

2009 Commitments by Minimum Term Distribution—All Offenses Includes Additional Sentences Imposed

Page 14 of 18

	GRA	ND TOTALS
	,	VIOLATIONS
		ATTEMPTS
Compiled Laws	Offense M	ax. Penalty
750.520B2B	CSC - 1st Degree - Person < 13	B, LIFE
	Defendant 17 yrs. or Older	ATTEMPTS
750.520B2C	CSC - 1st Degree - Person < 13 Defendant 17 yrs. or Older, 2nd	, LIFE ATTEMPTS
750.520C	CSC - 2nd Degree - Multiple	15
	Variables	ATTEMPTS
750.520C1A	CSC - 2nd Degree - Person Under 13	15 ATTEMPTS
750.520C1B	CSC - 2nd Degree - Relationship	15 ATTEMPTS
750.520C1C	CSC - 2nd Degree - During Felony	15 ATTEMPTS
750.520C1F	CSC - 2nd Degree - Personal	15 ATTEMPTS
750.520C1H	CSC - 2nd Degree - Mentally	15 ATTEMPTS
750.520C1K	Disabled Relationship CSC - 2nd Degree - County	15
750 500041	Prisoner	ATTEMPTS
750.520C1L	CSC - 2nd Degree - Detained Juvenile	15 ATTEMPTS
750.520C2B	CSC - 2nd Degree - Person < 13 Defendant 17 yrs. or Older	, 15 ATTEMPTS
750.520D	CSC - 3rd Degree - Multiple Variables	15 ATTEMPTS
750.520D1A	CSC - 3rd Degree - Person 13-15	15 ATTEMPTS
750.520D1B	CSC - 3rd Degree - Force/	15 ATTEMPTS
750.520D1C	CSC - 3rd Degree -	15 ATTEMPTS
750.520D1D	Incapacitated Victim CSC - 3rd Degree - Incest	15 ATTEMPTS
750.520D1E	CSC - 3rd Degree - Student	15
750.520E	16 < 18 CSC - 4th Degree - Multiple	ATTEMPTS 2
	Variables	ATTEMPTS

	TOTAL*	.5	1	1.5	2	2.5	3	3.5	4	4.5	5	10	15	20	25	>25	LIFE	AVG
	10,130	253	1,749	1,873	2,399	537	698	181	303	152	372	856	314	32	196	80	109	3.5
	9,770	211	1,636	1,797	2,322	521	691	179	302	152	372	856	314	32	196	80	109	3.5
	334	42	113	76	77	16	7	2	1									1.3
	26											4	4		13	5		23.9
	3																3	
	3																3	
	40		2	2	8	1	1		7	2	8	7	1		1			4.7
	1				1													2.0
	110 7		6 1	7 1	22 4	8 1	15		7	2	14	25	3		1			4.3 1.8
-	24		'	2	4	1	6	1	2		3	5						3.7
	3		1				1					1						4.0
-	7				1	2	1		1		2							3.3
	,				'	_					_							0.0
	3			1			1		1									2.6
	1						1											3.0
							'											3.0
-	1				1													2.0
	26		1	1	3	2	3		2	1	5	8						4.8
-	46		3	3	4	3	2	1	3	4	4	14	5					5.8
	2			1	1													1.7
	108		3	10	12	6	9	3	9	8	12	33	2		1			4.6
-	16		2 1	1 2	10	2 1	1		3	1	7	11	1	1	1			1.9 6.6
	31 1		'		'	'	1		3		/	11	'	'	'			3.0
	8			2	2	1				1		2						4.1
	2				1		1											2.5
	21			1	1		2	3		1	3	9	1					6.1
	3				1	1	1					1						2.0 5.1
	5					'	'					'						5.1
	5		1	2			1		1									2.1

2009 Commitments by Minimum Term Distribution—All Offenses Includes Additional Sentences Imposed

Page 15 of 18

GRAND TOTA	LS
VIOLATIO	NS
ATTEMP	TS
Compiled Laws Offense Max. Pena	lty
750.520E1A-A CSC - 4th Degree - Victim	2
13-16 ATTEMP	TS
750.520E1A CSC - 4th Degree - Force/	2
Coercion ATTEMP	TS
750.520E1B CSC - 4th Degree -	2
Incapacitated Victim ATTEMP	TS
750.520E1G CSC - 4th Degree - Incest	2
ATTEMP	TS
750.520G1 CSC - Assault w/Intent to	10
Commit Sexual Penetration ATTEMP	TS
750.520G2 CSC - 2nd Degree Assault	5
ATTEMP	TS
	FE
ATTEMP	_
	FE
ATTEMP	_
750.530 Robbery - Unarmed	15
ATTEMP	_
	FE
ATTEMP	_
- constant of the constant of	FE
ATTEMP	_
	FE
ATTEMP	_
750.535 Stolen Property - Rec & Conc	10
ATTEMP	
750.5352A Stolen Property - Rec & Conc \$20.000 or More ATTEMP	10 TS
120/000 01 111010	
750.5352B Stolen Property - Rec & Conc \$1,000 - < \$20,000, 3rd+ Offense ATTEMP	10 TS
750.5353A Stolen Property - Rec & Conc	5
\$1,000 - < \$20,000 ATTEMP	- 1
750.5353B Stolen Property - Rec & Conc	5
\$200 - < \$1,000, 2nd+ Offense ATTEMP	TS
750.5357 Stolen Property - Rec & Conc	5
Motor Vehicle ATTEMP	TS

	TOTAL*	.5	1	1.5	2	2.5	3	3.5	4	4.5	5	10	15	20	25	>25	LIFE	AVG
	10,130	253	1,749	1,873	2,399	537	698	181	303	152	372	856	314	32	196	80	109	3.5
	9,770	211	1,636	1,797	2,322	521	691	179	302	152	372	856	314	32	196	80	109	3.5
	334	42	113	76	77	16	7	2	1									1.3
	12		1	10	1													1.3
	18		1	14	1		1		1									1.5
	1			1														1.3
	_			_														
	2			2														1.3
	F.4			10	40		- 4.4											
	54		2	10	10	7	11	2	3	1	5	3						2.7
	17		3		9	2	2				1							2.1
	516		8	6	26	25	34	25	21	31	30	168	84	7	43	8		8.3
	3		1		2	3		- 4				25	,		2	1		1.5
	85		'		6	3	8	4	5	5	8	35	6		3	'		6.9
·	248	2	19	25	49	25	39	7	19	6	21	33	3					3.3
	3		1		2													1.4
	36		1	2	3	5	5	1	2	4	2	7	3		1			4.9
	19			2	6		4		2		2	1	1	1				4.0
	19				0		4					'	'	'				4.0
	1										1							4.8
	1		1															1.0
	11			1	6		1	1	1			1						2.6
				'			'	'	'			'						2.0
	1						1											3.0
	63	4	19	22 1	12	3	1	1	1									1.4
	1			 '	1													1.5
					'													,
	160	5	92	33	21	3	2	3	1									1.2
	5	1	1	2	1													1.1

2009 Commitments by Minimum Term Distribution—All Offenses Includes Additional Sentences Imposed

Page 16 of 18

	GRA	ND TOTALS
		VIOLATIONS
		ATTEMPTS
Compiled Laws	o Offense M	lax. Penalty
750.535A2	Motor Vehicles - Operate a	10
	Chop Shop	ATTEMPTS
750.535B	Weapons - Firearms - Receive	e 10
	& Conceal	ATTEMPTS
750.539F	Eavesdropping - Manufac/Pos	s 2
	Device	ATTEMPTS
750.539J2A1	Surveil Unclothed Person	2
		ATTEMPTS
750.539J2B	Capture/Distribute Image of	5
	Unclothed Person	ATTEMPTS
750.5405A	Interfer w/Electronic Communi	- 2
	cations	ATTEMPTS
750.5405B	Interfer w/Electronic Commun	i- 4
	cations Cause Injury/Death	ATTEMPTS
750.543M	False Report or Threat	20
	of Terrorism	ATTEMPTS
750.72-A	Arson - Dwelling House	20
	_	ATTEMPTS
750.72-B	Arson - Dwelling House Curtilag	e 20
		ATTEMPTS
750.72	Arson - Dwelling House/Curtilag	je 20
		ATTEMPTS
750.73	Arson - Real Property	10
	. ,	ATTEMPTS
750.741C1	Arson - Pers. Prop. \$1,000 -	5
	< \$20,000	ATTEMPTS
750.741D1	Arson - Pers. Prop. \$20,000	10
	or More	ATTEMPTS
750.75	Arson - Insured Property	10
	. ,	ATTEMPTS
750.771C1	Arson - Prepare to Burn Prop	. 5
	\$1,000 - < \$20,000	ATTEMPTS
750.771D1	Arson - Prepare to Burn Prop	. 10
	\$20,000 or More	ATTEMPTS
750.81	Assit or Assit and Battery	MISD
	-	ATTEMPTS

TOTAL*	.5	1	1.5	2	2.5	3	3.5	4	4.5	5	10	15	20	25	>25	LIFE	AVG
10,130	253		1,873		537	698	181	303	152	372	856	314	32	196	80	109	3.5
9,770	211		1,797		521	691	179	302	152	372	856	314	32	196	80	109	3.5
334	42	113	76	77	16	7	2	1									1.3
4		2	1	1													1.3
2		2	,														1.0
23		3	6	6	3	4		1									1.9
1		1															1.0
1			1														1.3
1					1												2.3
10	1	2	6	1													1.2
2		1	1														1.1
1		1															1.0
2										1	1						6.2
30				3	2	3	1		4	6	10			1			5.4
1				1							- 1						1.6
'											1						8.0
1											1						9.0
21		2	5	1 4	2	3	1	1		2	1						2.0
2			1	4	1	3	'	'			'						2.5
1				1													1.8
2	1		1														.9
2		1				1											1.9
1								1									4.0
1		1															1.0
1			1														1.5
1				1													1.9
3	3																.1

Q - 72

2009 Commitments by Minimum Term Distribution—All Offenses Includes Additional Sentences Imposed

Page 17 of 18

	GRA	ND TOTALS
	,	VIOLATIONS
		ATTEMPTS
Compiled Laws	Offense M	ax. Penalty
750.814	Domestic Violence, 3rd Offense	. 2
		ATTEMPTS
750.81A2	Domestic Violence -	1
	Aggravated	ATTEMPTS
750.81A3	Domestic Violence -	2
	Aggravated 2nd Offense	ATTEMPTS
750.81C2	AssIt/Battery of DHS Employee	2
		ATTEMPTS
750.81D1	Police Officer - Asslt/Resist/	2
	Obstruct	ATTEMPTS
750.81D2	Police Officer - Asslt/Resist/	4
	Obstruct Cause Injury	ATTEMPTS
750.81D3	Police Officer - Asslt/Resist/	15
	Obstruct Serious Impairment	ATTEMPTS
750.82	Felonious Assault	4
		ATTEMPTS
750.822	Weapon-Free Schools - AssIt	4
	with Dangerous Weapon	ATTEMPTS
750.83	Asslt w/Intent to Murder	LIFE
		ATTEMPTS
750.84	AssIt w/Intent to do Great	10
	Body Harm Less Than Murder	ATTEMPTS
750.85	Torture	LIFE
		ATTEMPTS
750.86	AssIt w/Intent to Maim	10
		ATTEMPTS
750.87	AssIt w/Intent to Commit	10
	Felony	ATTEMPTS
750.88	Asslt w/Intent to Rob While	15
	Unarmed	ATTEMPTS
750.89	Asslt w/Intent to Rob While	LIFE
	Armed	ATTEMPTS
750.90BA	AssIt - Pregnant Indiv. Cause	15
	Miscarriage/Stillbirth	ATTEMPTS
750.90DA	Pregnant Indiv OUIL Cause	15
	Miscarriage/Stillbirth	ATTEMPTS

			ı	ı	ı											ı		
L	TOTAL*	.5		_	2	2.5	3	3.5	4	4.5	5	10	15	20	25	>25	LIFE	AVG
	10,130	253		1,873		537	698	181	303	152	372	856	314	32	196	80	109	3.5
	9,770	211		1,797	2,322	521	691	179	302	152	372	856	314	32	196	80	109	3.5
	334	42	113	76	77	16	7	2	1									1.3
L																		
	89	2	22	42	18	3	1	1										1.4
_							1											3.0
	1						'											3.0
-	2			2														1.2
	1			1														1.2
_	172	9	46	79	17	12	7	1	1									1.3
	1/2	9	40	/9	1/	12	/	1	1									1.5
	21	1	4	8	5	2					1							1.6
	1			1														1.4
	4				2		1		1									2.7
-	207	10	42	60	66	12	11	2	3	1								1.6
	9	10	42	4	00	12	11		3	'								1.0
-	1		·	1														1.4
	82		1	1		1	4	1	2	2	2	22	25	5	10	4	2	12.0
H	264	3	18	14	1.4	14	46	11	23	3	35	40	6		1			3.7
	16	1	1	16 4	46 7	16 3	40	''	23	3	35	40	0		'			1.6
	3		_	<u> </u>	<u> </u>								1		2			18.0
	2		1									1						3.5
-	2											1	1					12.2
	1					1												2.5
	28		3	4	4	2	5	2	3		1	3	1					3.4
	0.1		2	2	8	5	9	6	4	4	3	27	1.6		5			7.2
	91		2	2	8	٦	9	0	4	4	3	2/	16		٥			/.2
	1				1													2.0
	- 1										1							F 0
	1										1							5.0
				<u> </u>												<u> </u>		

R - 70

2009 Commitments by Minimum Term Distribution—All Offenses Includes Additional Sentences Imposed

Page 18 of 18

		TOTAL	* .5	1	1.5	2	2.5	3	3.5	4	4.5	5	10	15	20	25	>25	LIFE	AVG
	GRAND TO			1,749		 	537	698	181	303	152	372	856	314	32	196	80	109	3.5
		TIONS 9.77		1,636	I .		521	691	179	303		372	856	314	32	196	80	109	3.5
		EMPTS 33		113	I	77	16	7	2	1	132	372	030	314	32	170	00	107	1.3
Compiled L			72	'''	'	''	10	,		'									1.5
750.91	Homicide - Attempted Murder		3					-					-	1		2		-	18.5
	ATTI	EMPTS												'		2			
752.10542	1 3	5 EMPTS	2 1		1														.8
752.542A	Prisons - Riots	10 EMPTS	1									2	2						6.3
752.79730	C Computers - Use to Commit		1	1															1.0
752.7973	Computers - Use to Commit	7 1	2	3		5			2			2							2.3
752.7973E	Computers - Use to Commit		1									1							5.0
752.7973F	Computers - Use to Commit	20	2								1			1					8.7
750.0111	<u> </u>	EMPTS																	4.5
752.811A		EMPTS	3	2				1											1.5
769.12	Habitual Offender - 4th Offense ATTI	LIFE EMPTS	3															3	
800.2811	Prisons - Furnish Contraband to Prisoner In Prison ATTI	5 EMPTS	3 1	2															.8
800.2813	Prisons - Bring Contraband Into		2 1		1														.9
			1																.5
800.2814	Prisons - Prisoner Possess	5 1		7	8	2		1											1.2
000 000 1					1	10													1.1
800.2834	Prisons - Prisoner Possessing Weapon ATTI	5 6 EMPTS) 2	22	18	13		4		1									1.3
800.283A	Prisons - Furnish Cellphone		1	3	 '														.5
333.2337		EMPTS																	.5
801.2622	Jails - Prisoner Possess Weapon ATTI	5 EMPTS			1														1.5
801.2631	Jails - Furnish Contraband to Prisoner ATTI	5 EMPTS	2	1	1														1.1
801.2632	Jails - Prisoner Possessing				1														1.1

NOTE: Be sure to check for related offense codes when examining a particular type of crime. They may or may not be in sequential order or even on the same page.

*Sentences with Insufficient Information = 26.

Largest minimum term is reported. When minimum terms exceed maximum penalties, that may be due to anomalies in criminal justice practices, habitualized offenses, database errors, etc. Each minimum term category is rounded up from the preceding category (for example, the ten-year category includes all minimums longer than five years up to exactly ten years). Minimum term averages are based on raw data (with life sentences excluded from the calculations).

SOURCE: Corrections Management Information System (CMIS)

Page 1 of 8

	GRAN	ND TOTALS
	VI	OLATIONS
		ATTEMPTS
Compiled Law	s Offense Ma	ax. Penalty
28.2951A-A	State ID Card - Alter/Forge/Use	e 10
20.270	to Commit Felony	ATTEMPTS
28.729	Sex Offender - Fail to Register	4
		ATTEMPTS
28.7291B	Sex Offender - Fail to Register	7
	2nd Offense	ATTEMPTS
28.7291C	Sex Offender - Fail to Register	10
	3rd Offense	ATTEMPTS
28.7292C	Sex Offender - Fail to Report 3rd	
257.254	MN/ Code listent to Door	ATTEMPTS
257.254	MV Code - Intent to Pass	10 ATTEMPTS
257.257	False Title License Documents/Plates	ATTEMPTS 5
257.257	_	ATTEMPTS
257.3109	Forgery Driver's License-Forge Poss 2	5
237.3107	or More	ATTEMPTS
257.6251-A	Operate - While Intoxicated	MISD
		ATTEMPTS
257.6256D	OWI - Impaired w/Contr. Sub,	5
	3rd Offense	ATTEMPTS
257.6257A2	OWI - w/Occupant Less Than 16	
	2nd+ Offense	ATTEMPTS
257.9041C	Operate - Allow Suspd/Revoked	
	Denied to Operate, 2nd+ Offense	
328.2321	Funeral Contracts - Conversion	5 ATTEMPTS
333.16294	Health Profession - Unauthorized	
333.10294	Practice Felony	ATTEMPTS
400.602-B	Fraud - Welfare (Fail to Inform)	
400.002 B	\$500 or More	ATTEMPTS
432.2182	Gambling Activities - Felony	10
	Violations	ATTEMPTS
440.95016	File False/Fraudulent Financial	5
	Statement	ATTEMPTS
445.4083	Second Hand Dealer - Buy/Sell	5
	Stolen Utility Co. Scrap Metal	ATTEMPTS
445.65	Identity Theft	5
		ATTEMPTS

4,542 141 1,067 1,032 1,468 238 250 55 95 16 95 73 6 1 5 5 5 73 6 1 5 5 5 73 6 1 5 5 5 73 6 1 5 5 5 73 6 1 5 5 5 73 6 1 5 5 5 73 6 1 5 5 5 73 6 1 5 5 5 73 6 1 5 5 7 6 1 1 5 7 6 1	TOTAL	.5	1	1.5	2	2.5	3	3.5	4	4.5	5	10	15	20	25	>25	LIFE	AVG
4,403 121 1,017 993 1,442 236 248 55 95 16 95 73 6 1 5 7 1 1 1 1 1 1 1 1 1 82 5 17 34 17 3 2 1 3 1 1 1 5 2 4 2 1					-				-			-			23	723		1.8
1 1																		1.8
82 5 17 34 17 3 2 1 3 1 <td>139</td> <td>20</td> <td>50</td> <td>39</td> <td>26</td> <td>2</td> <td>2</td> <td></td> <td>1.2</td>	139	20	50	39	26	2	2											1.2
82 5 17 34 17 3 2 1 3 1 <td></td> <td>1.0</td>																		1.0
3 3 4 2 1	1				1													1.8
8 2 4 2 1		5		34	17	3	2	1	3									1.4
5 2 1			2	4	2													.8 1.4
1 1																		
1 1 1 1 1 4 1 1 1 1 2 2 1 1 1 1 1 1 1 1 2 1 1 1 2 596 10 151 206 172 23 27 3 4 1 4 3 1 1 1 1 1 1 1 1 1 1 1 1 1 1 1 1 1 1 1 1 1 1 1 1 1 1 1 1 1 1 1 1 1 1 1 1 1 1 1 1 1 1 1 1 1 1 1 1 1 1 1 1 1 1 1 1 1 1 1 1 1			2		1		1											1.6 1.5
2																		1.3
1 1 1 1 2 1 1 1 596 10 151 206 172 23 27 3 4 4 3 1 1 1 1 1 1 1 1 1 1 1 1 1 1 1 1 1 1 1 1 1 1 1 1 1 1 1 1 1 1 1 1 1 1 1 3 3 3	4		1	1	1		1											1.8
2 1 1 1 596 10 151 206 172 23 27 3 4 1 4 3 1 1 1 1 1 1 1 1 1 1 1 1 1 1 1 1 1 1 1 1 1 1 1 1 1 1 1 1 1 1 1 1 1 3	2		2															1.0
596 10 151 206 172 23 27 3 4 1 4 3 1 1 1 1 1 1 1 1 1 1 1 1 1 1 1 1 1 1 1 1 1 1 1 1 1 1 1 1 1 1 1 1 1 1 1 1 1 1 1 3	1		1															1.0
596 10 151 206 172 23 27 3 4 1 4 3 1 1 1 1 1 1 1 1 1 1 1 1 1 1 1 1 1 1 1 1 1 1 1 1 1 1 1 1 1 1 1 1 1 1 1 1 1 1 1 3	2			1		1												2.0
4 3 1 1 1 1 1 1 1 1 1 1 1 1 1 1 1 1 1 1 1 1 3																		
	596	10	151	206	172	23	27	3	4									1.5
	4			3			1											1.7
	1		1															1.0
	1				1													1.7
	1			1														1.2
	1			1														1.2
		1																.5
		'					1											3.0
	1			1														1.5
37 3 11 10 11 2	37	3	11	10	11		2											1.4

R - 78

2009 Commitments by Minimum Term Distribution—Non-Assaultive Offenses *Includes Additional Sentences Imposed*

Page 2 of 8

		ND TOTALS
	V	IOLATIONS
		ATTEMPTS
Compiled Lav	ws Offense N	lax. Penalty
445.67	Identity Theft - Obtain/Poss/	5
	Transfer ID w/Intent	ATTEMPTS
500.45111	Insurance - Fraudulent Acts	4
		ATTEMPTS
570.152	Contractor - Fraudulent Use of	f 3
	Building Contract Fund	ATTEMPTS
750.110-A	B & E - Unoccupied Bldg. w/Inte	nt 10
		ATTEMPTS
750.110	B & E - A Building w/Intent	15
		ATTEMPTS
750.110A3	Home Invasion - 2nd Degree	15
		ATTEMPTS
750.110A4	Home Invasion - 3rd Degree	5
		ATTEMPTS
750.111	B & E - Entry w/o Breaking	5
	w/Intent	ATTEMPTS
750.116	Burglar's Tools - Possess	10
		ATTEMPTS
750.1227A	Witness - Bribe/Intimidate/	4
	Interfere	ATTEMPTS
750.1313C	Check - NSF \$500 or More	2
		ATTEMPTS
750.131A1	Check - No Account	2
		ATTEMPTS
750.131A2	Check - NSF - 3 Within 10 Day	
		ATTEMPTS
750.147B	Ethnic Intimidation	2
		ATTEMPTS
750.157A	Compounding Offenses	5
		ATTEMPTS
750.157N1	Financial Transaction Device -	4
	Steal/Retain w/o Consent	ATTEMPTS
750.157N2	Financial Transaction Device -	4
750 4555	Possess Fraudulent One	ATTEMPTS
750.157P	Financial Transaction Device -	4
750 4570	Possess w/Intent to Use/Sell	ATTEMPTS
750.157Q	Financial Transaction Device -	4
	Illegal Sale/Use	ATTEMPTS

TOTAL	.5	1	1.5	2	2.5	3	3.5	4	4.5	5	10	15	20	25	>25	LIFE	AVG
				-		_								25	>23		-
4,542 4,403	141 121		1,032	1,468	238 236	250 248	55 55	95 95	16 16	95 95	73 73	6 6	1 1			5 5	1.8 1.8
139	20	50	39	26	230	240	55	95	10	95	/3	0	')	1.0
139	20	50	39	20		2											1.2
	2	2		1	1												1.0
8	2	2	2	1	'												1.2
3		1	1	1													1.4
2			2														1.3
1											1						
1		1									ı						6.0 .8
384	9	86	68	123	26	37	6	10	2	9	8						1.9
39	2	13	11	13													1.3
519	10	57	49	135	64	80	19	35	10	25	34		1				2.7
18	1	5	6	5		1											1.4
109	1	28	35	26	9	5	1	4									1.6
4	1		3														1.2
25	1	6	10	6		1										1	1.4
11		2	4	3	1					1							1.8
4	2	2															.7
3			2	1													1.5
9		2	4	3													1.4
18	1	6	8	3													1.2
1					1												2.1
1				1													2.0
·				'													2.0
1		1															1.0
35	3	13	11	1	2	2		1		1	1						1.6
1		1															1.0
2		1	1														1.1
8		3		3		2											1.7
6		3	2	1													1.3
1			1														1.2

Page 3 of 8

	GRA	ND TOTALS
	V	IOLATIONS
		ATTEMPTS
Compiled Law	vs Offense M	lax. Penalty
750.157V	Financial Transaction Device -	4
	False ID	ATTEMPTS
750.15911	Criminal Enterprise - Conduct	20
		ATTEMPTS
750.15913	Criminal Enterprise -	20
	Racketeering Proceeds	ATTEMPTS
750.161	Desertion/Abandon/Non-Suppor	
		ATTEMPTS
750.165	Child Support - Fail to Pay	4
750 170	Distriction the Description	ATTEMPTS MISD
750.170	Disturbing the Peace	ATTEMPTS
750.1744A	Embezzle - Agent or Trustee	5
	\$1,000 - < \$20,000	ATTEMPTS
750.1745A	Embezzle - Agent or Trustee	10
	\$20,000 - < \$50,000	ATTEMPTS
750.1746	Embezzle - \$50,000 - < \$100,00	
		ATTEMPTS
750.1747	Embezzle - \$100,000 or More	15
		ATTEMPTS
750.174A4A	Embezzle - Vulnerable Adult	5 ATTEMPTS
750.174A5A	\$1,000 - < \$20,000 Embezzle - Vulnerable Adult	ATTEMPTS 10
750.174A5A	\$20,000 or More	ATTEMPTS
750.1815A	Embezzle - Jointly Held Propert	
750.1015A	\$20,000 or More	ATTEMPTS
750.193	Escape - Prison	5
7001.70	200460 11.001.	ATTEMPTS
750.1951	Escape - From Misdemeanor Ja	
	Sentence	ATTEMPTS
750.1952	Escape - From Felony Jail	4
	Sentence	ATTEMPTS
750.1971	Escape - Awaiting Trial For	2
	Misdemeanor	ATTEMPTS
750.1972	Escape - Awaiting Trial for Felon	
		ATTEMPTS
750.199A	Bond - Abscond or Forfeit	4
		ATTEMPTS

TOTAL	.5	1	1.5	2	2.5	3	3.5	4	4.5	5	10	15	20	25	>25	LIFE	AVG
4,542	141	1,067	1,032	1,468	238	250	55	95	16	95	73	6	1			5	1.8
4,403	121	1,017	993	1,442	236	248	55	95	16	95	73	6	1			5	1.8
139	20	50	39	26	2	2											1.2
																	-
2				2													1.8
27			2	1	3	2	1	2	1	4	8	3					5.9
1										1							5.0
3				3													1.9
54		13	24	11	5	1											1.4
1	1	1															1.0
'	'																.3
12	1	2	6	3													1.3
1			1														1.3
11 2			2	7 2							2						2.5 1.7
3			1			2											2.5
10			1	1	2			4		1	1						3.6
3		2	1														1.1
5			1	2	1			1									2.2
1		1															1.0
4		1	1	1				1									2.0
2		1	1														1.0
		'	'														1.0
4			2	1		1											1.9
1			1														1.3
1			1														1.5
5		3	1	1													1.2
1	1																.3
11		2	5	4													1.5

2009 Commitments by Minimum Term Distribution—Non-Assaultive Offenses *Includes Additional Sentences Imposed*

Page 4 of 8

		AND TOTALS
	\	/IOLATIONS
		ATTEMPTS
Compiled Lav	ws Offense N	Max. Penalty
750.2184A	False Pretenses - \$1,000 -	5
	< \$20,000	ATTEMPTS
750.2185A	False Pretenses - \$20,000 or Mo	re 10
		ATTEMPTS
750.2241-A	Weapons - Dangerous Weapo	n, 5
	Misc.	ATTEMPTS
750.224B	Weapons - Firearms, Short-Barr	
	Shotgun/Rifle	ATTEMPTS
750.224F	Weapons - Firearms, Poss by Fel	
		ATTEMPTS
750.226	Weapons - Dangerous Weapo	
	Carry w/Unlawful Intent	ATTEMPTS
750.227	Weapons - Carry Concealed	5
		ATTEMPTS
750.227B-A	Weapons - Felony Firearm	2
750 0075 5		ATTEMPTS
750.227B-B	Weapons - Felony Firearm,	5 ATTEMPTS
750.227C	2nd Offense	
750.2270	Weapons - Firearms, Poss Loade in Vehicle	ATTEMPTS
750.237A1	Weapon-Free School Zones,	5
750.257A1	General Felony Violations	ATTEMPTS
750.248	Forgery	14
700.210	1 31 g 31 y	ATTEMPTS
750.249	Utter & Publish	14
		ATTEMPTS
750.253	Utter & Publish - Counterfeit	5
	Bills/Notes	ATTEMPTS
750.254	Utter & Publish - Poss Counterfe	eit 5
	Bank/State/Bills	ATTEMPTS
750.260	Counterfeiting - Coins/Poss 5	LIFE
	or More	ATTEMPTS
750.261	Counterfeiting - Coins/Poss	10
	Less Than 5	ATTEMPTS
750.285	Obtain Personal Identity Info	5
	w/o Permission	ATTEMPTS
750.3522B	Larceny By Conversion \$1,000	
	< \$20,000 3rd+ Offense	ATTEMPTS

TOTAL	.5	1	1.5	2	2.5	3	3.5	4	4.5	5	10	15	20	25	>25	LIFE	AVG
4,542	141	1,067	1,032	1,468	238	250	55	95	16	95	73	6	1			5	1.8
4,403	121	1,017	993	1,442	236	248	55	95	16	95	73	6	1			5	1.8
139	20	50	39	26	2	2											1.2
22		8	4	6		2	1	1									1.6
8		2		2	1		1	1			1						3.0
2		2															1.0
6		4	1	1													1.1
212	13	75	27	37	15	21	7	6	2	2	6	1					1.9
1			1														1.5
11		1	2	5	1		1			1							2.1
98	5	34	23	25	6	4		1									1.4
478	1			478													2.0
				478													
33										33							5.0
1			1														1.3
1				1													2.0
35		8	7	16	3					1							1.7
2		1	1		4.0												.9
238 13	8	74 5	67 1	62 2	18 1	1				5	3						1.5 1.0
5	4	2	1	1	1												1.5
1			1														1.2
1				1													1.7
2		1	1														1.2
2			1			1											2.2
1			1							_							1.5

Page 5 of 8

GRAN	ND TOTALS
VI	OLATIONS
	ATTEMPTS
Compiled Laws Offense Ma	ax. Penalty
750.3562A Larceny - \$20,000 or More	10
	ATTEMPTS
750.3563A Larceny - \$1,000 - < \$20,000	5
	ATTEMPTS
750.3563B Larceny - \$200 - < \$1,000,	5
2nd+ Offense	ATTEMPTS
750.356A Larceny - From Motor Vehicle	10
750 25/ M1 Laurana Faran Matan Valaisla	ATTEMPTS
750.356A1 Larceny - From Motor Vehicle	5 ATTEMPTS
750.356A2C1 B & E - Vehicle Steal Property	5 5
\$1,000 - < \$20,000	ATTEMPTS
750.356A2D2 B & E - Vehicle Steal Prop \$1,000	
< \$20,000, 3rd+ Offense	ATTEMPTS
750.356A3 B & E - Vehicle With Damage	5
	ATTEMPTS
750.356C Retail Fraud - 1st Degree	5
	ATTEMPTS
750.357 Larceny from Person	10
750.057D W 5'	ATTEMPTS
750.357B Weapons - Firearms - Larceny	5 ATTEMPTS
750.360 Larceny in Building	4
730.300 Editerry III Building	ATTEMPTS
750.3622A Larceny by Conversion \$20,000	
or More	ATTEMPTS
750.3623A Larceny By Conversion \$1,000	- 5
< \$20,000	ATTEMPTS
750.3623B Larceny By Conversion \$200 -	5
< \$1,000, 2nd+Offense	ATTEMPTS
750.377A1B1 Mal. Destr. Pers. Prop.	5
\$1,000 - < \$20,000	ATTEMPTS
750.3802A Mal. Destr. Bldg. \$20,000 or More	e 10 ATTEMPTS
750.3803A Mal. Destr. Bldg. \$1,000 -	5
/50.3605A Wal. Desti. Blug. \$1,000 - < \$20,000	ATTEMPTS
750.383A MDOP - Utility Property	4
	ATTEMPTS

TOTAL	.5	1	1.5	2	2.5	3	3.5	4	4.5	5	10	15	20	25	>25	LIFE	AVG
4,542	141	1,067	1,032	1,468	238	250	55	95	16	95	73	6	1			5	1.8
4,403	121	1,017	993	1,442	236	248	55	95	16	95	73	6	1			5	1.8
139	20	50	39	26	2	2											1.2
7		1		5			1										1.9
37	1	12	12	6	3	2				1							1.5
1		1															.9
3		1	1	1													1.5
1						1											3.0
44		17	16	9	1			1									1.4
4			3	1													1.6
1								1									4.0
34	2	17	8	3	2	1	1										1.3
2		2															.9
219 1	12	69	64 1	44	11	12	1	5		1							1.5 1.1
89	1	11	15	29	13	8	1	4		4	2					1	2.1
10		3	2	3	1	1											1.7
7		1	3	2	1												1.6
116	9	30	46	18	3	5	3	1			1						1.5
4 5		1		3						1							.9 2.3
5		'		ی ا						'							۷.۵
14		3	6	3							2						2.1
1		1															1.0
1		1															1.0
17		3	6	6	1	1											1.6
2			2														1.4
6			1	5													1.8
4		2	1	1													1.3

Page 6 of 8

age e e, e		
	GRA	ND TOTALS
	V	IOLATIONS
		ATTEMPTS
Compiled Law	vs Offense M	lax. Penalty
750.3875A	Mal. Destr. Tombs/Memorials	5
700.00707	\$1,000 - < \$20,000	ATTEMPTS
750.411A1B	False Report of a Felony	4
	-	ATTEMPTS
750.411A3A	False Report/Threat of Bomb/	4
	Harmful Device	ATTEMPTS
750.413	Motor Vehicle - Unlawful Drive	5
	Away	ATTEMPTS
750.414	Motor Vehicle - Unlawful Use	2
750 4157	Matan Vahiala Duu/Daasiya	ATTEMPTS
750.4156	Motor Vehicle - Buy/Receive	10 ATTEMPTS
750.422-A	Part w/ID Removed/Altered Perjury - Court Proceeding	LIFE
730.422-A	Capital Crime	ATTEMPTS
750.422-B	Perjury - Court Proceeding	15
700.122 3	. organy ocurrenced and g	ATTEMPTS
750.425-B	Perjury - Incite/Procure, Court	: 5
	Proceeding	ATTEMPTS
750.451-D	Prostitution - 3rd+ Offense	2
		ATTEMPTS
750.457	Prostitution - Accept Earnings	20
750 100111		ATTEMPTS
750.483A6A	Tamper w/Evidence	4
750.49-A	Animala Fighting	ATTEMPTS 4
750.49-A	Animals - Fighting	ATTEMPTS
750.49-B	Animals - Attend Fight	4
700.17 B	7 minutes 7 minu	ATTEMPTS
750.492A1A	Medical Records - False Info or	
	Chart by Health Care Provider	
750.505-A	Obstruction of Justice	5
		ATTEMPTS
750.505-B	Accessory After the Fact to Felon	-
		ATTEMPTS
750.50B	Animals - Kill/Torture	4
		ATTEMPTS
750.535	Stolen Property - Rec & Conc	10
		ATTEMPTS

TOTAL	.5	1	1.5	2	2.5	3	3.5	4	4.5	5	10	15	20	25	>25	LIFE	AVG
4,542	141	1,067			238	250	55	95	16	95	73	6	1			5	1.8
4,403	121	1,017		1,442	236	248	55	95	16	95	73	6	1			5	1.8
139	20	50	39	26	2	2											1.2
1		1															1.0
8		3	2	2		1											1.4
3			2	1													1.6
132		27	40	40	4						1						4.5
3	2	37 1	42 2	40	4	3		3			I						1.5 1.2
17	1	4	8	3	1												1.2
1		1															1.0
1												1					12.0
1			1														1.5
2			1			1											1.3 2.2
2			_ '			'											
13	3	8	1	1													.9
1		1															1.0
3				2				1									2.6
1				1													2.0
1			1														1.5
1			1														1.4
1			1														1.2
3				2		1											2.3
1			1														1.5
1		1															1.0

2009 Commitments by Minimum Term Distribution—Non-Assaultive Offenses *Includes Additional Sentences Imposed*

Page 7 of 8

		GRA	ND TOTALS
		V	IOLATIONS
			ATTEMPTS
	Compiled Law	vs Offense M	ax. Penalty
ľ	750.5352A	Stolen Property - Rec & Conc	10
	730.33327	\$20,000 or More	ATTEMPTS
ĺ	750.5352B	Stolen Property - Rec & Conc	10
		\$1,000 - < \$20,000, 3rd+ Offense	ATTEMPTS
	750.5353A	Stolen Property - Rec & Conc	5
		\$1,000 - < \$20,000	ATTEMPTS
Î	750.5353B	Stolen Property - Rec & Conc	5
		\$200 - < \$1,000, 2nd+ Offense	ATTEMPTS
	750.5357	Stolen Property - Rec & Conc	5
		Motor Vehicle	ATTEMPTS
Î	750.535A2	Motor Vehicles - Operate a	10
		Chop Shop	ATTEMPTS
	750.535B	Weapons - Firearms - Receive	10
		& Conceal	ATTEMPTS
	750.539F	Eavesdropping - Manufac/Poss	2
		Device	ATTEMPTS
	750.5405A	Interfer w/Electronic	2
		Communications	ATTEMPTS
	750.543M	False Report or Threat	20
		of Terrorism	ATTEMPTS
	752.10542	Copy Audio/Video For Gain -	5
		Felony	ATTEMPTS
	752.7973C	Computers - Use to Commit	4
		Crime Max 2 - < 4 yrs	ATTEMPTS
	752.7973D	Computers - Use to Commit	7
		Crime Max 4 - < 10 yrs	ATTEMPTS
	752.7973E	Computers - Use to Commit	10
		Crime Max 10 - < 20 yrs	ATTEMPTS
	752.7973F	Computers - Use to Commit	20
		Crime Max 20 yrs or More	ATTEMPTS
	752.811A	B & E - Coin-Operated Device	3
			ATTEMPTS
	769.12	Habitual Offender - 4th Offens	
			ATTEMPTS
	800.2811	Prisons - Furnish Contraband t	
		Prisoner In Prison	ATTEMPTS
	800.2813	Prisons - Bring Contraband Int	
			ATTEMPTS

TOTAL	.5	1	1.5	2	2.5	3	3.5	4	4.5	5	10	15	20	25	>25	LIFE	AVG
4,542		1,067			238	250	55	95	16	95	73	6	1			5	1.8
4,403		1,017		1,442	236	248	55	95	16	95	73	6	1			5	1.8
139	20	50	39	26	2	2											1.2
11			1	6		1	1	1			1						2.6
1						1											3.0
		- 10															
63 1	4	19	22 1	12	3	1	1	1									1.4 1.5
1				1													1.7
160 5	5 1	92 1	33 2	21 1	3	2	3	1									1.2 1.1
4	'	2	1	1													1.3
2		2															1.0
23		3	6	6	3	4		1									1.9
1		1															1.0
10	1	2	6	1													1.2
			0	'													
2										1	1						6.2
2	1		1														.8
1		1															1.0
12		3		5			2			2							2.3
1										1							5.0
2									1			1					8.7
3		2				1											1.5
3																3	
3	1	2															.8
2	1		1														.9
1	1																.5

ω -32

2009 Commitments by Minimum Term Distribution—Non-Assaultive Offenses *Includes Additional Sentences Imposed*

Page 8 of 8

	TOTAL	.5	1	1.5	2	2.5	3	3.5	4	4.5	5	10	15	20	25	>25	LIFE	AVG
GRAND TOTALS	4,542	141	1,067	1,032	1,468	238	250	55	95	16	95	73	6	1			5	1.8
VIOLATIONS	4,403	121	1,017	993	1,442	236	248	55	95	16	95	73	6	1			5	1.8
ATTEMPTS	139	20	50	39	26	2	2											1.2
Compiled Laws Offense Max. Penalty																		
800.2814 Prisons - Prisoner Possess 5	19	1	7	8	2		1											1.2
Contraband ATTEMPTS	1			1														1.1
800.2834 Prisons - Prisoner Possessing 5	60	2	22	18	13		4		1									1.3
Weapon ATTEMPTS	9	5	3	1														.6
800.283A Prisons - Furnish Cellphone 5	1	1																.5
to Prisoner ATTEMPTS																		
801.2622 Jails - Prisoner Possess Weapon 5	1			1														1.5
ATTEMPTS																		
801.2631 Jails - Furnish Contraband 5	2		1	1														1.1
to Prisoner ATTEMPTS																		
801.2632 Jails - Prisoner Possessing 5	1			1														1.1
Contraband ATTEMPTS																		

NOTES: Be sure to check for related offense codes when examining a particular type of crime. They may or may not be in sequential order or even on the same page.

Largest minimum term is reported.

When minimum terms exceed maximum penalties, that may be due to anomalies in criminal justice practices, habitualized offenses, database errors, etc.

Each minimum term category is rounded up from the preceding category (for example, the ten-year category includes all minimums longer than five years up to exactly ten years).

Minimum term averages are based on raw data (with life sentences excluded from the calculations).

SOURCE: Corrections Management Information System (CMIS)

Page 1 of 3

	GRAI	ND TOTALS
		IOLATIONS
		ATTEMPTS
Compiled Laws	Offense M	ax. Penalty
333.73413	Contr. Sub - Imitation Mfg/	2
	Distribution	ATTEMPTS
333.74012A1	Contr. Sub - Del/Mfg (Narc. c	
222 7401242	Cocaine) 1,000 or More Grams Contr. Sub - Del/Mfg (Narc. o	
333.74012A2	Cocaine) 450 - 999 Grams	or 30 ATTEMPTS
333.74012A3	Contr. Sub - Del/Mfg (Narc. c	or 20
	Cocaine) 50 - 449 Grams	ATTEMPTS
333.74012A4	Contr. Sub - Del/Mfg (Narc. c	or 20
	Cocaine) Under 50 Grams	ATTEMPTS
333.74012B-A	Contr. Sub - Del/Mfg (Schedu	ıles 7
	1-3), Except Marijuana	ATTEMPTS
333.74012B1	Contr. Sub - Del/Mfg Meth/Ecst	asy 20 ATTEMPTS
333.74012C-A	Contr. Sub - Del/Mfg (Schedule 4	1) 4
	3 (ATTEMPTS
333.74012C-B	Contr. Sub - Del/Mfg (Added to	о 4
	Schedule 4 by Board Rule)	ATTEMPTS
333.74012D1	Contr. Sub - Del/Mfg 45 or More	e 15
	Kilograms Marijuana	ATTEMPTS
333.74012D2	Contr. Sub - Del/Mfg 5 - $<$ 45	5 7
	Kilograms Marijuana	ATTEMPTS
333.74012D3	Contr. Sub - Del/Mfg Marijuana	a 4 ATTEMPTS
333.74012F	Prescription Forms -	7(112)(1113
333.740121	Del/Mfg/Intent	ATTEMPTS
333.7401C2A	Contr. Sub - Operate/Maintain	
333.740102A	A Lab	ATTEMPTS
333.7401C2C	Contr. Sub - Operate/Maintain	20
	Lab Involve Hazardous Waste	ATTEMPTS
333.7401C2D	Contr. Sub - Operate/Maintai	n 20
	Lab Near Specified Places	ATTEMPTS
333.7401C2F	Contr. Sub - Operate/Maintai	
	Lab Involve Meth	ATTEMPTS
333.74022A	Contr. Sub - Create/Del/Counterl	
	Sub (Narc/Meth/Ecstasy)	ATTEMPTS

TOTAL	.5	1	1.5	2	2.5	3	3.5	4	4.5	5	10	15	20	25	>25	LIFE	AVG
1,476	69	327	312	351	81	132	25	29	22	23	89	12		3		1	2.2
1,391	51	287	300	341	77	132	25	28	22	23	89	12		3		1	2.3
85	18	40	12	10	4			1									1.1
4		1	2	1													1.3
18						2		1		1	6	5		2		1	9.4
1 9								1	- 1								4.0
						3			1		5						6.3
101		6	9	14	5	17	1	3	7	5	28	5		1			4.7
3	10	1	1	1	27	0.7		1.5		3	11						1.5
459 55	12 12	105 35	112 5	140 2	26 1	27	8	15		3	11						1.8 .9
31	2	8	8	11		1	1										1.5
	_																
66	1	1	3	16	5	19	2	2	7	4	6						3.1
8	1	3	2	2													1.2
2				2													1.7
1			1														1.4
6		1	1	2		1					1						2.4
11		3	3	2	1	1				1							1.9
173	13	61	51	40	6	2											1.3
6	4	1	1														.6
2				2													1.9
13		2	4	4	2		1										1.8
1				1													1.9
8						4	1				3						4.2
6		1		1		3					1						3.3
129	1	1	3	25	14	41	3	5	6	7	22	1					3.5
1					1												2.4
1			1														1.3

Page 2 of 3

	GRAN	ND TOTALS
	VI	OLATIONS
	•	ATTEMPTS
Compiled Laws	Offense Ma	ax. Penalty
333.74022B	Contr. Sub - Create/Del/Counter Sub (Schedules 1-3)	rfeit 5 ATTEMPTS
333.74022E	Contr. Sub - Create/Del/Analogue	e 15 ATTEMPTS
333.74032A1	Contr. Sub - Poss (Narcotic/ Cocaine) 1,000 or More Grams	LIFE ATTEMPTS
333.74032A2	Contr. Sub - Poss (Narcotic/	30
00017 1002712	Cocaine) 450 - 999 Grams	ATTEMPTS
333.74032A3	Contr. Sub - Poss (Narcotic/	20
	Cocaine) 50 - 449 Grams	ATTEMPTS
333.74032A4	Contr. Sub - Poss (Narcotic/	4
	Cocaine) 25 - 49 Grams	ATTEMPTS
333.74032A5	Contr. Sub - Poss (Narcotic/	4
	Cocaine) Under 25 Grams	ATTEMPTS
333.74032B-A	Contr. Sub - Poss Analogues or	
	Schedules 1-4	ATTEMPTS
333.74032B1	Contr. Sub - Poss Meth/Ecstasy	y 10 ATTEMPTS
333.74032D	Contr. Sub - Poss Marijuana	1 ATTEMPTS
333.74042A	Contr. Sub - Use (Narcotic/	1
00017 10 1271	Cocaine/Meth/Ecstasy)	ATTEMPTS
333.74042D	Contr. Sub - Use of Marijuana	MISD ATTEMPTS
333.7405D	Contr. Sub - Maintain a Drug	2
	House	ATTEMPTS
333.74071C	Contr. Sub - Obtain by Fraud	4 ATTEMPTS
333.74071G	Contr. Sub - Counterfeit	4
	Prescription Form	ATTEMPTS
333.7407A1-A	Contr. Sub - Attempt Felony	LIFE ATTEMPTS
333.74101-D	Contr. Sub - Deliver to Minor	8
	(Sched. 4 and Marijuana)	ATTEMPTS
333.74102-A	Contr. Sub - Del School/Library	/ 60
	Prop (Narc/Cocaine) < 50 gms	ATTEMPTS

TOTAL 1.5																			
1,391 51 287 300 341 77 132 25 28 22 23 89 12 3 1 2.3 1<	_		.5	1	1.5	2	2.5	3	3.5	4	4.5	5	10	15	20	25	>25	LIFE	AVG
85 18 40 12 10 4 1 1 5.0 1 1 1 1 3.2 4 1 1 2 1 9.1 1 2 1 4.0 14 2 3 1 1 1 3.9 5 3 2 2.5 1.4 199 16 64 58 40 15 5 1 1.4 199 16 64 58 40 15 5 1 1.7 7 1 9 21 27 2 3 3 1 16 1 8 7 7 1 1 1.7 7 1 1 2 2 1 1.3 8 2 2 2 1 1.3 7 1 1 2 1 1.5 1 1 1 1 1.5 1 1 1 1.5 1.5				I .															
1 0 0 1 0 5.0 1 0 1 0 3.2 4 0 1 1 2 1 9.1 1 1 0 1 1 3.2 1 4.0 14 2 3 3 1 1 1 3 3.9 2.5 5 3 2 0 1 1 3 3.9 2.5 1.4 1.4 1.4 1.4 1.4 1.4 1.5 1.4 1.4 1.5 1.4 1.4 1.5 1.5 1.1 1.7 1.8 1.6 7 1.7 1.8 1.0 1.7 1.8 1.0 1.0 3.3 8 8 2 2 2 1.5 1.3 1.3 3 3 3 1.5 1.5 1.5 1.5 1.5 1.5 1.5 1.5 1.5 1.5 1.5 1.5 1.5 1.5 1.2 1.0 1.0 1.0 1.0 1.0 1.0 1.0 1.0								132	25		22	23	89	12		3		1	
1 1 1 2 1 9,1 1 1 1 2 1 9,1 1 4,0 4,0 4,0 4,0 4,0 14 2 3 1 1 1 3 3,9 2,5 3 2 1 1 1 3 3,9 2,5 5 3 2 1 1 1 3 3,9 2,5 14 1 6 7 1 1 1 1 1,4 15 5 1 1 1 1 1,4 1 1 1,4 1 1 1,4 1 1 1,4 1 1 1,4 1 1 1,4 1 1 1,4 1 1 1,4 1 1 1,4 1 1 1,4 1 1,4 1 1,4 1 1,4 1 1,4 1 1,4 1 1,4 1 1,4 1 1,4 1 1,4 1 1,4		85	18	40	12	10	4			1									1.1
1 1 1 2 1 9,1 1 1 1 2 1 9,1 1 4,0 4,0 4,0 4,0 4,0 14 2 3 1 1 1 3 3,9 2,5 3 2 1 1 1 3 3,9 2,5 5 3 2 1 1 1 3 3,9 2,5 14 1 6 7 1 1 1 1 1,4 15 5 1 1 1 1 1,4 1 1 1,4 1 1 1,4 1 1 1,4 1 1 1,4 1 1 1,4 1 1 1,4 1 1 1,4 1 1 1,4 1 1 1,4 1 1,4 1 1,4 1 1,4 1 1,4 1 1,4 1 1,4 1 1,4 1 1,4 1 1,4 1 1,4	H											_							
4 1 1 2 1 9.1 1 4.0 4.0 14 2 3 1 1 3.9 5 3 2 1.4 5 14 1 6 7 1.4 5 14 1 6 7 1.7 1.8 16 1 8 7 1.7 1.8 16 1 8 7 1.0 3.3 3 3 3 3 3.3 4 1 1 1 1.7 1.8 16 1 8 7 1 1.0 3.3 3 3 3 3 3 3.3 4 5 1 3.3 4.0 4.0 1 1 1 1.0 1.0 3 3 3 3 4.1 4.0 1 1 1 1.3 1.3 1.3 2 2 1 1.3 1.5 1.5		7										1							5.0
4 1 1 2 1 9.1 1 4 2 3 3 1 1 3 3.9 1 2 3 1 1 1 3 3.9 2.5 5 3 2 3 1 1 1 3 3.9 2.5 5 3 2 4 4 4 4 4 4.0 4.0 199 16 64 58 40 15 5 4 1.4 5 4 1.4 5 1.4 5 1.4 1.4 5 1.4 1.4 5 1.4 1.5 1.1 1.1 1.1 1.1 1.1 1.1 1.1 1.1 1.1 1.1 1.7 1.8 1.6 1.8 7 1.0 1.0 1.0 1.0 1.0 1.0 1.3 1.3 1.3 1.3 1.5 1.5 1.5 1.5 1.5 1.5 1.2 1.0 1.0 1.0 1.0 1.0 1.0 1.0 1	_	1							1										3.2
1 4.0 14 2 3 1 1 1 3 3.9 2.5 5 3 2 3 1 1 1 3 3.9 2.5 5 3 2 3 1 1 1 3 3.9 2.5 5 3 2 3 1 1 1 3 3.9 2.5 1.4 1.4 1.4 1.5 1.4 1.4 1.5 1.4 1.5 1.4 1.5 1.1 1.4 1.5 1.1 1.1 1.4 1.5 1.1 1.1 1.4 1.5 1.5 1.1 1.7 1.4 1.5 1.5 1.1 1.7 1.8 1.7 1.8 1.0 1.0 1.0 1.0 1.0 1.0 1.0 1.0 1.5 1.5 1.5 1.2 1.0 <td></td>																			
14 2 3 1 3 1 1 1 3 9 2.5 5 3 2 1 1 1 1 3.9 2.5 5 3 2 1 1 1 1.4 1.4 199 16 64 58 40 15 5 1 1 1.4 .5 14 1 6 7 7 2 2 3 3 1 1.7 1.8 16 1 8 7 7 1 1 1.0 1.0 3 3 3 3 3 3 8 8 2 2 1 1 1 1.3 1.3 7 1 1 2 2 1 1.5 1.5 1 1 1 1 1.5 1.2 1.0 1.0		4							1				2	1					9.1
14 2 3 1 3 1 1 1 3 9 2.5 5 3 2 1 1 1 1 3.9 2.5 5 3 2 1 1 1 1.4 1.4 199 16 64 58 40 15 5 1 1 1.4 .5 14 1 6 7 7 2 2 3 3 1 1.7 1.8 16 1 8 7 7 1 1 1.0 1.0 3 3 3 3 3 3 8 8 2 2 1 1 1 1.3 1.3 7 1 1 2 2 1 1.5 1.5 1 1 1 1 1.5 1.2 1.0 1.0	-	1								1									4.0
1 2 1 2.5 5 3 2 1.4 199 16 64 58 40 15 5 14 1 6 7 1.1 1.4 .5 14 1 6 7 1.7 7 1 9 21 27 2 3 3 1 16 1 8 7 1.8 1.0 3 3 3 8 3 8 2 2 2 1 1.3 7 1 1 2 2 1 1 1 1 1.5 1 1 1 1.5 1 1 1 1.5 1 1 1 1.5 1 1 1 1.0		'								'									4.0
5 3 2 1.4 199 16 64 58 40 15 5 14 1 6 7 1.1 67 1 9 21 27 2 3 3 1 16 1 8 7 7 1.8 1.0 3 3 3 8 8 2 2 1 1.3 1.3 6 5 1 1.3 1.5 1 1 1 1.5 1.5 1 1 1 1.5 1.2 1 1 1 1.0 1.0		14		2		3		3	1		1	1	3						
199 16 64 58 40 15 5 1 1 1.4 .5 14 1 6 7 7 2 2 3 3 1 1.7 1.8 16 1 8 7 7 1 1.0 1.0 3 3 3 8 8 1.3 1.3 6 5 1 1 1.5 1.5 1 1 1 1.5 1.5 1 1 1 1.5 1.2 1 1 1 1.0 1.0	_						1												
1 1 1 6 7 1.1 67 1 9 21 27 2 3 3 1 1.7 7 7 2 4 1 3 1.0 1.8 1.0 3 3 3 8 8 2 2 3 3 1.3 1.3 1.3 1.3 1.3 1.5 1.5 1.5 1.5 1.5 1.2 1.0 <td< td=""><td></td><td>5</td><td></td><td>3</td><td></td><td>2</td><td></td><td></td><td></td><td></td><td></td><td></td><td></td><td></td><td></td><td></td><td></td><td></td><td>1.4</td></td<>		5		3		2													1.4
14 1 6 7 1 1.1 67 1 9 21 27 2 3 3 1 1.7 7 1 8 7 7 1.0 1.0 3 3 3 8 8 2 2 2 3 3 1.3 6 5 1 1 1.3 1.5 1 1 1 1.9 1.5 1.5 1 1 1 1.5 1.2 1.0 1 1 1 1.0 1.0 1.0	-	199	16	64	58	40	15	5					1						1.4
67 1 9 21 27 2 3 3 1.7 1.8 16 1 8 7 1.0 1.0 3 3 8 3 3 3 1.3 6 5 1 1.3 1.3 1.5 1.5 1.9 1 1 1 1 1.5 1.2 1.0 1.0 1.0																			
7 2 4 1 1.8 16 1 8 7 1.0 3 3 8 8 2 2 3 3 6 5 1 1.3 7 1 1 2 2 1 1 1 1 1.5 1 1 1 1.5 1 1 1 1.5 1 1 1 1.0		14	1	6	7														1.1
7 2 4 1 1.8 16 1 8 7 1.0 3 3 8 8 2 2 3 3 6 5 1 1.3 7 1 1 2 2 1 1 1 1 1.5 1 1 1 1.5 1 1 1 1.5 1 1 1 1.0		67	1	9	21	27	2	3	3	1									1.7
3 3 3 8 2 2 3 3 6 5 1 1.3 7 1 1 2 2 1 1 1 1 1.5 1 1 1 1.5 1 1 1 1.5 1 1 1 1.5 1 1 1 1.2 1 1 1 1.0			·																
2 2 3 6 5 1 7 1 2 2 1 1 1 1 1 1 1 1 1 1 1 1 1 1 1 1 1 1 1 1 1 1 1 1 1 1 1 1 1 1 1 1 1		16	1	8	7														1.0
2 2 3 6 5 1 7 1 2 2 1 1 1 1 1 1 1 1 1 1 1 1 1 1 1 1 1 1 1 1 1 1 1 1 1 1 1 1 1 1 1 1 1	_	2		2															
6 5 1 7 1 1 1 1 <td></td> <td>3</td> <td></td> <td>3</td> <td></td> <td>.0</td>		3		3															.0
7 1 1 2 2 1 1.5 1 1 1 1.9 1 1 1 1.5 1 1 1.2 1 1 1.0		2	2																.3
7 1 1 2 2 1 1.5 1 1 1 1.9 1 1 1 1.5 1 1 1.2 1 1 1.0	_																		
1 1 1 1 1 1 1 1 1 1 1 1 1 1 1 1 1 1 1 1 1 1 1 1		6			5	1													1.3
1 1 1 1 1 1 1 1 1 1 1 1 1 1 1 1 1 1 1 1 1 1 1 1		7	1	1	2	2	1												1.5
1 1 1 1 1.0 1.0 1.0																			
1 1 1 1 1 1		1				1													1.9
1 1 1 1 1 1	-	1			1														1.5
1 1 1.0																			
5 4 1 2.3				1															
	_																		
		5				4			1										2.3

ر ا ا

2009 Commitments by Minimum Term Distribution—Drug Offenses Includes Additional Sentences Imposed

Page 3 of 3

	GR	AND TOTALS
		VIOLATIONS
		ATTEMPTS
Compiled Laws	Offense I	Max. Penalty
333.74103	Contr. Sub - Poss w/Int Del Scho Library (Narc/Cocaine) <50 gm:	
333.74104-D	Contr. Sub - Poss Marijuana o School/Library Property	on 2 ATTEMPTS
333.7416	Contr. Sub - Induce Minor	LIFE

TOTAL	_		1 -		۵	2	2.5		4.5		10	4.5	20	ا م	ا م	Luce	0.10
TOTAL	.5		1.5	2	2.5	3	3.5	4	4.5	5	10	15	20	25	>25	LIFE	AVG
1,476	69	327	312	351	81	132	25	29	22	23	89	12		3		1	2.2
1,391	51	287	300	341	77	132	25	28	22	23	89	12		3		1	2.3
85	18	40	12	10	4			1									1.1
1				1													2.0
1			1														1.5
1							1										3.5

NOTES: Be sure to check for related offense codes when examining a particular type of crime. They may or may not be in sequential order or even on the same page.

Largest minimum term is reported.

When minimum terms exceed maximum penalties, that may be due to anomalies in criminal justice practices, habitualized offenses, database errors, etc.

Each minimum term category is rounded up from the preceding category (for example, the ten-year category includes all minimums longer than five years up to exactly ten years). Minimum term averages are based on raw data (with life sentences excluded from the calculations).

Source: Corrections Management Information System (CMIS)

Page 1 of 8

	GRA	AND TOTALS
	\	/IOLATIONS
		ATTEMPTS
Compiled Laws	Offense N	Max. Penalty
257.602A2	Police Officer - Flee - 4th	2
	Degree Vehicle Code	ATTEMPTS
257.602A3-A	Police Officer - Flee - 3rd	5
	Degree Vehicle Code	ATTEMPTS
257.602A4-A	Police Officer - Flee - 2nd	10
	Degree Vehicle Code	ATTEMPTS
257.617	Fail to Stop at Accident - Seriou	ıs 5
	Impairment/Death	ATTEMPTS
257.6173	Fail to Stop at Accident -	15
	At Fault Death Result	ATTEMPTS
257.6254	OWI - Cause Death	15
		ATTEMPTS
257.6254A	OWI - Cause Death	15
		ATTEMPTS
257.6255-A	OWI - Cause Serious Injury	5 ATTEMPTS
257 (255	0\\\\\\\\\\\\\\\\\\\\\\\\\\\\\\\\\\\\\\	
257.6255	OWI - Cause Incapacitating Injury	5 ATTEMPTS
257.9045	Operate - Lic Suspd/Revoked	d/ 5
	Denied Cause Serious Injury	ATTEMPTS
287.3231	Animals - Dangerous Animal	15
	Cause Death	ATTEMPTS
287.3232	Animals - Dangerous Animal	
	Cause Serious Injury	ATTEMPTS
333.5210	AIDS - Sexual Penetration with	
	Uninformed Partner	ATTEMPTS
436.17012	Alcohol - Sell/Furnish to Min	
	Cause Death	ATTEMPTS
722.675	Children - Distribute Obscen	
750 44222	Matter to	ATTEMPTS
750.110A2	Home Invasion - 1st Degree	
750 40070	With a Daile - Martine 1 1 1	ATTEMPTS
750.1227B	Witness - Bribe/Intimidate/	10 ATTEMPTS
750.1227C	Interfere Max > 10 yrs	
130.12276	Witness - Intimidate/Threater	n 15 ATTEMPTS
750.1228	to Kill or Injure Witness - Retaliate Against	10
750.1220	withess - Retailate Against	ATTEMPTS
		=.••••

TOTAL		1	1 -	ا ما	ا ء د	3	اء د ا	4	4.5	5	10	15	20	25	. 25	Luce	AVG
TOTAL	.5		1.5	2	2.5		3.5		4.5		10		20	25	>25	LIFE	-
4,086 3,976	43 39	355 332	529 504	580 539	218 208	316 311	101 99	179 179	114 114	254 254	694 694	296 296	31 31	193 193	80 80	103 103	5.8 5.9
110	4	23	25	41	10	5	2	1,,,		254	074	270	31	173	00	103	1.6
16		5	9	1	1												1.3
120	4	44	35	30	4	1	1		1								1.4
43		1 8	6	15	2	3	3	1	2		3						1.0 2.2
43		٥	0	13		3	3	'	2		3						2.2
12	1		3	4	1		2	1									2.0
4					1	1			1	1							3.7
27			2	3		2		7	1	6	6						4.4
1						1											3.0
·						'											3.0
26		2	10	6	2		3				2	1					2.5
1		1	1														1.4
1		1															1.0
5			2	2				1									2.0
1								1									3.6
1			1														1.5
1		1															1.0
1				1													2.0
1			1														1.3
327	1	11	8	46	23	32	8	22	16	28	103	18	1	8	2		5.6
17		9	1	6	1												1.4
5 1				1 1	1					3							3.8 1.9
2				1							1						3.8
3		1	1	1													1.3

Page 2 of 8

	GRA	AND TOTALS
	,	/IOLATIONS
		ATTEMPTS
Compiled Laws	Offense M	Max. Penalty
750.136B2	Child Abuse - 1st Degree	15
		ATTEMPTS
750.136B3	Child Abuse - 2nd Degree	4
		ATTEMPTS
750.136B4	Child Abuse - 3rd Degree	2
		ATTEMPTS
750.145A-A	Children - Accost for Immora	
750 4 450 4	Purposes	ATTEMPTS
750.145BA	Children - Accost for Immora	
750 14500	Purposes, 2nd+ Offense	ATTEMPTS
750.145C2	Child Sexually Abusive Activit	y 20 ATTEMPTS
750.145C3	Child Sexually Abusive Activit	
	Promote or Distribute	ATTEMPTS
750.145C4-A	Child Sexually Abusive	4
	Material, Poss	ATTEMPTS
750.145D2D	Computer/Internet - Comm w/O	
	Plan Crime Max 4 - < 10 yrs	ATTEMPTS
750.145D2F	Computer/Internet - Comm v	
	Other Plan Crime Max 15+ yrs	
750.145N2	Vulnerable Adult Abuse - 2nd	d 4 ATTEMPTS
750.157B2	Degree Homicide - Solicitation of Murde	
750.15762	norniciae - Solicitation of Marae	ATTEMPTS
750.197C-A	Assault of Prison Employee	4
	, , , , , , , , , , , , , , , , , , , ,	ATTEMPTS
750.197C	Escape - From Jail Through Violer	nce 4
	or AssIt Prison Employee	ATTEMPTS
750.200J1A-A	Harmful Devices - Imitation	_
	Irritants Unlawful Poss/Use	ATTEMPTS
750.2102A	Explosives - Poss Bomb	15
=======================================	w/Unlawful Intent	ATTEMPTS
750.2102C	Explosives - Poss Bomb w/Unlaw Intent Cause Physical Injury	vful 25 ATTEMPTS
750.211A2A-A	Exposives - Mfg/Poss Moloto	
750.211A2A-A	Cocktail	ATTEMPTS
750.211A2A	Exposives - Mfg/Poss Explosiv	re/ 15
	Other w/Malicious Intent	ATTEMPTS

TOTAL	.5	1	1.5	2	2.5	3	3.5	4	4.5	5	10	15	20	25	>25	LIFE	AVG
4,086	43	355	529	580	218	316	101	179	114	254	694	296	31	193	80	103	5.8
3,976	39	332	504	539	208	311	99	179	114	254	694	296	31	193	80	103	5.9
110	4	23	25	41	10	5	2										1.6
19			2	3	1	2		2	1	2	6						4.9
3			1	2													1.7
13 1		2	5	3 1	2			1									1.8 1.7
7			2	3		1		1									2.1
12		1	4	7													1.6
1			1														1.3
1			1														1.2
28		3	1	2	2	3	1				8	8					6.7
3			1			2											2.4
- 10																	4.7
12 1		1	5 1	4	2												1.7 1.3
12		1	3	5		3											1.9
29		14	9	3						1	2						1.7
1						1											2.7
5							1		1	1	1			1			9.4
1						1											3.0
25		5	9	8	1	1	1										1.5
3 1	1	1	1			1											.8 3.0
'						'											3.0
1				1													2.0
1				1													2.0
1												1					14.3
1			1														1.1
5				1		1				3							4.0

Page 3 of 8

	GRAI	ND TOTALS
	V	IOLATIONS
		ATTEMPTS
Compiled Laws	Offense M	ax. Penalty
750.211A2B	Exposives - Mfg/Poss Molotov	, 20
	Cocktail/Other w/Prop Damage	
750.213	Extortion	20
750 00 10		ATTEMPTS
750.234B	Weapons - Firearms, Discharge	e 4 ATTEMPTS
750.01/ 4	in/at Bldg.	
750.316-A	Homicide - Murder 1st Degree	, LIFE ATTEMPTS
750.316-B	Premeditated Homicide - Felony Murder	LIFE
/ 30.3 TO-D	normiciae - reiony wurder	ATTEMPTS
750.316-C	Homicide - Open Murder,	LIFE
	Statutory Short Form	ATTEMPTS
750.316	Homicide	LIFE
		ATTEMPTS
750.317	Homicide - Murder 2nd Degree	e LIFE
		ATTEMPTS
750.317A	Deliver Controlled Substance	LIFE
	Cause Death	ATTEMPTS
750.321-A	Homicide - Manslaughter,	15
	Statutory Short Form	ATTEMPTS
750.321-C	Homicide - Manslaughter,	15
	Involuntary	ATTEMPTS
750.321-E	Homicide - Manslaughter with	
750 224	Motor Vehicle	ATTEMPTS
750.321	Homicide - Manslaughter	15 ATTEMPTS
750.324	Homicide - Negligent Homicide	
	ggo	ATTEMPTS
750.329	Homicide - Manslaughter, Death	າ 15
	by Weapon Aimed w/out Malice	ATTEMPTS
750.335A2B	Aggravated Indecent Exposure	
		ATTEMPTS
750.335A2C	Indecent Exposure by Sexually	
=== ===	Delinquent Person	ATTEMPTS
750.338B	Gross Indecency Male and	5
750.240	Female, Commit/Procure	ATTEMPTS
750.349	Kidnapping	LIFE ATTEMPTS
		ALLEMETS

TOTAL	.5	1	1.5	2	2.5	3	3.5	4	4.5	5	10	15	20	25	>25	LIFE	AVG
4,086	43	355	529	580	218	316	101	179	114	254	694	296	31	193	80	103	5.8
3,976	39	332	504	539	208	311	99	179	114	254	694	296	31	193	80	103	5.9
110	4	23	25	41	10	5	2										1.6
2									1		1						6.1
6				2				1			3						5.5
5		3	1			1											1.4
5		3	Į.			'											1.4
45																45	
25																25	
14																14	
5																5	
152										3	10	30	2	65	37	5	22.8
6					1	1					1	2		1			10.3
20				1	1	1		1	4	4	8						5.5
20				1	'	'		'	4	4	0						0.0
11			1					1	1	2	6						6.0
5						1		2		1	1						4.3
6							1	1		1	2	1					6.9
4			4														1.2
																	'
2								1			1						6.0
12	1	2	7	1		1											1.3
1 6		1		1	1	1				1	1	1					1.0 5.8
6				'	'	'				'	'	'					5.8
3				2								1					5.6
				_								,					
18										2	6	5	1	1	2	1	13.0

Page 4 of 8

	GRA	ND TOTALS
	V	IOLATIONS
		ATTEMPTS
Compiled Laws	Offense M	ax. Penalty
750.349B	Unlawful Imprisonment	15
	(restraint)	ATTEMPTS
750.350	Kidnapping - Child Enticement	LIFE ATTEMPTS
750.350A1	Kidnapping - Custodial	1
	Interference	ATTEMPTS
750.377B	Mal. Destr. Fire/Police Prop.	4 ATTEMPTS
750.377C	School Bus - Intentional Damag	
750.5770	School bus - Interitional Dalilag	ATTEMPTS
750.411I	Stalking - Aggravated	5
		ATTEMPTS
750.411I2B	Stalking a Minor - Aggravated	
		ATTEMPTS
750.411S2A	Unlawful Posting of Message	2 ATTEMPTS
750.4362A	Poison - Food/Drink/Medicine	
	Water Supply	ATTEMPTS
750.479-B	Police Officer/Public Officer -	2
	Resist/Obstruct	ATTEMPTS
750.479A2	Police Officer - Flee (Penal Code) 2
	4th Degree	ATTEMPTS
750.479A3	Police Officer - Flee (Penal Code	·
	3rd Degree	ATTEMPTS
750.479A4-A	Police Officer - Flee (Penal Code	′
	2nd Degree	ATTEMPTS
750.479B1	Peace Officer - Disarm	4
750 47002	Non-Firearm Peace Officer - Disarm Firearm	ATTEMPTS
750.479B2	reace Officer - Disarm Firearm	n 10 ATTEMPTS
750.483A2B	Interfere w/Crime Report	10
	Threat to Kill/Injure	ATTEMPTS
750.483A4B	Interfere w/Police Investigation	
	Threat to Kill/Injure	ATTEMPTS
750.520B	CSC - 1st Degree - Multiple	LIFE
750 500011	Variables	ATTEMPTS
750.520B1A	CSC - 1st Degree - Person	LIFE ATTEMPTS
	Under 13	ALILIVIFIS

TOTAL	.5	1	1.5	2	2.5	3	3.5	4	4.5	5	10	15	20	25	>25	LIFE	AVG
4,086	43	355	529	580	218	316	101	179	114	254	694	296	31	193	80	103	5.8
3,976	39	332	504	539	208	311	99	179	114	254	694	296	31	193	80	103	5.9
110	4	23	25	41	10	5	2										1.6
21 2			1	2	1	1	2 1	1	2	2	4	4			1	1	9.7 2.7
2										1	1						5.8
1		1															.7
30	2	13	10	2	1	1		1									1.3
1			1														1.3 1.5
			ı '														
40		11	10	10	5	2	1				1						1.7
1			1	1													1.3 1.9
1			1														1.2
1				1													2.0
1			1														1.1
8			4	1	2	1											1.8
39		4	14	13	2	2	1	1			2						1.9
7				3		1		1		1	1						3.7
1				1													2.0
1								1									3.9
1										1							4.8
1			1														1.5
1			1														1.3
35					1				1		9	11	1	8	4		16.4
77						1	1	2	1	3	17	24	5	16	6	1	15.6

Page 5 of 8

	age o or o		
		GPAI	ND TOTALS
			IOLATIONS
		V	ATTEMPTS
	Compiled Laws	Offense M	ax. Penalty
	· · · · · · · · · · · · · · · · · · ·		
	750.520B1B	CSC - 1st Degree - Relationship	LIFE ATTEMPTS
	750.520B1C	CSC - 1st Degree - During Felony	LIFE ATTEMPTS
	750.520B1D	CSC - 1st Degree - Accomplices	LIFE ATTEMPTS
	750.520B1E	CSC - 1st Degree - Weapon Used	LIFE ATTEMPTS
	750.520B1F	CSC - 1st Degree - Personal Injury	LIFE ATTEMPTS
	750.520B1H	CSC - 1st Degree - Mentally Disabled Relationship	LIFE ATTEMPTS
	750.520B2B	CSC - 1st Degree - Person < 13 Defendant 17 yrs. or Older	, LIFE ATTEMPTS
	750.520B2C	CSC - 1st Degree - Person < 13 Defendant 17 yrs. or Older, 2nd	, LIFE ATTEMPTS
	750.520C	CSC - 2nd Degree - Multiple Variables	15 ATTEMPTS
	750.520C1A	CSC - 2nd Degree - Person Under 13	15 ATTEMPTS
	750.520C1B	CSC - 2nd Degree - Relationship	
	750.520C1C	CSC - 2nd Degree - During Felony	15 ATTEMPTS
	750.520C1F	CSC - 2nd Degree - Personal	15 ATTEMPTS
	750.520C1H	Injury CSC - 2nd Degree - Mentally	15 ATTEMPTS
٠	750.520C1K	Disabled Relationship CSC - 2nd Degree - County	15
	750.520C1L	Prisoner CSC - 2nd Degree - Detained	
	750.520C2B	Juvenile CSC - 2nd Degree - Person < 13	
	750.520D	Defendant 17 yrs. or Older CSC - 3rd Degree - Multiple	ATTEMPTS 15
	750.520D1A	Variables CSC - 3rd Degree - Person	ATTEMPTS 15
		13-15	ATTEMPTS

TOTAL	.5	1	1.5	2	2.5	3	3.5	4	4.5	5	10	15	20	25	>25	LIFE	AVG
4,086	43	355	529	580	218	316	101	179	114	254	694	296	31	193	80	103	5.8
3,976 110	39 4	332 23	504 25	539 41	208 10	311 5	99 2	179	114	254	694	296	31	193	80	103	5.9 1.6
110	4	23	25	41	10	5											1.0
44										6	7	18	6	5	2		14.4
3											1				2		24.3
4											2				2		23.7
5												1		1	3		27.2
9							1					4	1	2	1	1	16.4 3.2
2											1	1					8.9
26											4	4		13	5		23.9
3																3	
40 1		2	2	8 1	1	1		7	2	8	7	1		1			4.7 2.0
110 7		6 1	7 1	22 4	8	15		7	2	14	25	3		1			4.3 1.8
24			2	4	1	6	1	2		3	5						3.7
3		1				1					1						4.0
7				1	2	1		1		2							3.3
3			1		_	1		1									2.6
1						1											3.0
1				1													2.0
26		1	1	3	2	3		2	1	5	8						4.8
46 2		3	3 1	4	3	2	1	3	4	4	14	5					5.8 1.7
108		3	10	12	6	9	3	9	8	12	33	2		1			4.6
16		2	1	10	2	1											1.9

Page 6 of 8

	GRA	AND TOTALS
	\	/IOLATIONS
		ATTEMPTS
Compiled Laws	Offense N	Max. Penalty
750.520D1B	CSC - 3rd Degree - Force/	15
	Coercion	ATTEMPTS
750.520D1C	CSC - 3rd Degree -	15
	Incapacitated Victim	ATTEMPTS
750.520D1D	CSC - 3rd Degree - Incest	15
		ATTEMPTS
750.520D1E	CSC - 3rd Degree - Student	15
	16 < 18	ATTEMPTS
750.520E	CSC - 4th Degree - Multiple	2
	Variables	ATTEMPTS
750.520E1A-A	CSC - 4th Degree - Victim	2
750 500544	13-16	ATTEMPTS
750.520E1A	CSC - 4th Degree - Force/	2 ATTEMPTS
750.520E1B	Coercion	
750.520E1B	CSC - 4th Degree -	2 ATTEMPTS
750.520E1G	Incapacitated Victim CSC - 4th Degree - Incest	2
750.520E IG	CSC - 4th Degree - Incest	ATTEMPTS
750.520G1	CSC - Assault w/Intent to	10
	Commit Sexual Penetration	ATTEMPTS
750.520G2	CSC - 2nd Degree Assault	5
		ATTEMPTS
750.529	Robbery - Armed	LIFE
		ATTEMPTS
750.529A	Carjacking	LIFE
		ATTEMPTS
750.530	Robbery - Unarmed	15 ATTEMPTS
750.531-A	Bank Robbery	LIFE
750.55T-A	Darik Kubbery	ATTEMPTS
750.531-B	Safe Breaking	LIFE
. 55.551 5	ca.e zrodking	ATTEMPTS
750.531	Bank Robbery/Safe Breaking	
	, , , , , , , , , , , , , , , , , , ,	ATTEMPTS
750.539J2A1	Surveil Unclothed Person	2
		ATTEMPTS
750.539J2B	Capture/Distribute Image of	5
	Unclothed Person	ATTEMPTS

TOTAL	.5	1	1.5	2	2.5	3	3.5	4	4.5	5	10	15	20	25	>25	LIFE	AVG
4,086	43	355	529	580	218	316	101	179	114	254	694	296	31	193	80	103	5.8
3,976	39	332	504	539	208	311	99	179	114	254	694	296	31	193	80	103	5.9
110	4	23	25	41	10	5	2										1.6
31		1	2	1	1	1		3	1	7	11	1	1	1			6.6
1						1											3.0
8			2	2	1				1		2						4.1
2				1		1											2.5
21 1			1	1 1		2	3		1	3	9	1					6.1 2.0
3				'	1	1					1						5.1
					·	·											
5		1	2			1		1									2.1
12		1	10	1													1.3
18		1	14	1		1		1									1.5
10		'	14	'		'		'									1.5
1			1														1.3
2			2														1.3
54		2	10	10	7	11	2	3	1	5	3						2.7
54		2	10	10	/	11		3	'	5	3						2.1
17		3		9	2	2				1							2.1
516		8	6	26	25	34	25	21	31	30	168	84	7	43	8		8.3
3		1		2													1.5
85		1		6	3	8	4	5	5	8	35	6		3	1		6.9
248	2	19	25	49	25	39	7	19	6	21	33	3					3.3
3	-	1	20	2	20	0,	, í	' '	Ĭ			Ĭ					1.4
36		1	2	3	5	5	1	2	4	2	7	3		1			4.9
19			2	6		4		2		2	1	1	1				4.0
1										1	-	-					4.8
1										'							4.0
1			1														1.3
1					1												2.3

Page 7 of 8

	GRA	ND TOTALS
	V	IOLATIONS
		ATTEMPTS
Compiled Laws	Offense N	lax. Penalty
750.5405B	Interfer w/Electronic Commun	ni- 4
730.3403B	cations Cause Injury/Death	ATTEMPTS
750.72-A	Arson - Dwelling House	20
	and a second of the second	ATTEMPTS
750.72-B	Arson - Dwelling House Curtila	ge 20
	3	ATTEMPTS
750.72	Arson - Dwelling House/Curtilag	e 20
		ATTEMPTS
750.73	Arson - Real Property	10
		ATTEMPTS
750.741C1	Arson - Pers. Prop. \$1,000 -	5
	< \$20,000	ATTEMPTS
750.741D1	Arson - Pers. Prop. \$20,000	10
	or More	ATTEMPTS
750.75	Arson - Insured Property	10
		ATTEMPTS
750.771C1	Arson - Prepare to Burn Prop	
750 77101	\$1,000 - < \$20,000	ATTEMPTS
750.771D1	Arson - Prepare to Burn Prop	. 10 ATTEMPTS
750.81	\$20,000 or More AssIt or AssIt and Battery	MISD
750.61	ASSIT OF ASSIT AND BATTERY	ATTEMPTS
750.814	Domestic Violence, 3rd Offense	
700.011	Domestic Violence, ord Chens	ATTEMPTS
750.81A2	Domestic Violence -	1
	Aggravated	ATTEMPTS
750.81A3	Domestic Violence -	2
	Aggravated 2nd Offense	ATTEMPTS
750.81C2	Asslt/Battery of DHS Employee	2
		ATTEMPTS
750.81D1	Police Officer - AssIt/Resist/	2
	Obstruct	ATTEMPTS
750.81D2	Police Officer - AssIt/Resist/	4
	Obstruct Cause Injury	ATTEMPTS
750.81D3	Police Officer - AssIt/Resist/	15
	Obstruct Serious Impairment	ATTEMPTS
750.82	Felonious Assault	4
		ATTEMPTS

	-	- 1			- 1							1					
TOTAL	.5	1	1.5	2	2.5	3	3.5	4	4.5	5	10	15	20	25	>25	LIFE	AVG
4,086	43	355	529	580	218	316	101	179	114	254	694	296	31	193	80	103	5.8
3,976	39	332	504	539	208	311	99	179	114	254	694	296	31	193	80	103	5.9
110	4	23	25	41	10	5	2										1.6
2		1	1														1.1
1		1															1.0
30				3	2	3	1		4	6	10			1			5.4
1				1													1.6
1											1						8.0
1 1				1							1						9.0
21		2	5	1 4	2	3	1	1		2	1						2.0
2			1	- 1	1	J	'	'			'						2.0
1				1													1.8
2	1		1														
2		1				1											.9 1.9
1								1									4.0
1		1	4														1.0
1			1	1													1.5 1.9
'				'													1.9
3	3																.1
89	2	22	42	18	3	1	1										1.4
1						1											3.0
2			2														1.2
1			1														1.2
'I			'														1.2
172	9	46	79	17	12	7	1	1									1.3
''^		70	' '	''	'-	'	'	'									'
21	1	4	8	5	2					1							1.6
1			1														1.4
4				2		1		1									2.7
207	10	42	60	66	12	11	2	3	1								1.6
9	1	4	4														1.0

Page 8 of 8

	GR/	AND TOTALS
	,	VIOLATIONS
		ATTEMPTS
Compiled Laws	Offense	Max. Penalty
750.822	Weapon-Free Schools - Assl	t 4
	with Dangerous Weapon	ATTEMPTS
750.83	AssIt w/Intent to Murder	LIFE
		ATTEMPTS
750.84	AssIt w/Intent to do Great	10
	Body Harm Less Than Murder	
750.85	Torture	LIFE ATTEMPTS
750.86	Asslt w/Intent to Maim	10
750.66	ASSIT W/TITTETIT TO Main	ATTEMPTS
750.87	Asslt w/Intent to Commit	10
	Felony	ATTEMPTS
750.88	AssIt w/Intent to Rob While	15
	Unarmed	ATTEMPTS
750.89	AssIt w/Intent to Rob While	LIFE
	Armed	ATTEMPTS
750.90BA	AssIt - Pregnant Indiv. Caus	
	Miscarriage/Stillbirth	ATTEMPTS
750.90DA	Pregnant Indiv OUIL Caus	e 15 ATTEMPTS
750.91	Miscarriage/Stillbirth Homicide - Attempted Murde	
730.71	nomiciae - Attempted Murdi	ATTEMPTS
752.542A	Prisons - Riots	10
		ATTEMPTS

TOTAL	.5	1	1.5	2	2.5	3	3.5	4	4.5	5	10	15	20	25	>25	LIFE	AVG
4,086	43	355	529	580	218	316	101	179	114	254	694	296	31	193	80	103	5.8
3,976	39	332	504	539	208	311	99	179	114	254	694	296	31	193	80	103	5.9
110	4	23	25	41	10	5	2										1.6
1			1														1.4
82		1	1		1	4	1	2	2	2	22	25	5	10	4	2	12.0
264	3	18	16	46	16	46	11	23	3	35	40	6		1			3.7
16	1	1	4	7	3												1.6
3												1		2			18.0
2		1									1						3.5
2					1						1	1					12.2 2.5
28		3	4	4	2	5	2	3		1	3	1					3.4
91		2	2	8	5	9	6	4	4	3	27	16		5			7.2
1				1													2.0
1										1							5.0
3												1		2			18.5
4										2	2						6.3

NOTES: Be sure to check for related offense codes when examining a particular type of crime. They may or may not be in sequential order or even on the same page.

Largest minimum term is reported.

When minimum terms exceed maximum penalties, that may be due to anomalies in criminal justice practices, habitualized offenses, database errors, etc.

Each minimum term category is rounded up from the preceding category (for example, the ten-year category includes all minimums longer than five years up to exactly ten years). Minimum term averages are based on raw data (with life sentences excluded from the calculations).

SOURCE: Corrections Management Information System (CMIS)

Page 1 of 7

	GRA	ND TOTALS
		VIOLATIONS
		ATTEMPTS
Compiled Laws	s Offense M	Max. Penalty
257.254	MV Code - Intent to Pass False Title	10 ATTEMPTS
257.602A3-A	Police Officer - Flee - 3rd	5
	Degree Vehicle Code	ATTEMPTS
257.602A4-A	Police Officer - Flee - 2nd	10
	Degree Vehicle Code	ATTEMPTS
257.617	Fail to Stop at Accident - Seriou	s 5
	Impairment/Death	ATTEMPTS
257.6173	Fail to Stop at Accident -	15
	At Fault Death Result	ATTEMPTS
257.6254	OWI - Cause Death	15
		ATTEMPTS
257.6255-A	OWI - Cause Serious Injury	5
		ATTEMPTS
257.6256D	OWI - Impaired w/Contr. Sub	
257.6257A2	3rd Offense	ATTEMPTS
257.6257A2	OWI - w/Occupant Less Than	16, 5 ATTEMPTS
287.3231	2nd + Offense Animals - Dangerous Animal	15
207.3231	Cause Death	ATTEMPTS
333.16294	Health Profession - Unauthor	
000.10271	Practice Felony	ATTEMPTS
333.5210	AIDS - Sexual Penetration wi	th 4
	Uninformed Partner	ATTEMPTS
333.74012A1	Contr. Sub - Del/Mfg (Narc. or	LIFE
	Cocaine) 1,000 or More Grams	ATTEMPTS
333.74012A2	Contr. Sub - Del/Mfg (Narc. c	or 30
	Cocaine) 450 - 999 Grams	ATTEMPTS
333.74012A3	Contr. Sub - Del/Mfg (Narc. o	
	Cocaine) 50 - 449 Grams	
333.74012A4	Contr. Sub - Del/Mfg (Narc. c	
	Cocaine) Under 50 Grams	ATTEMPTS
333.74012B-A	Contr. Sub - Del/Mfg (Schedule	
000 5 : 5 : 5 : 5	1-3), Except Marijuana	ATTEMPTS
333.74012B1	Contr. Sub - Del/Mfg Meth/Ecsta	sy 20 ATTEMPTS

TOTAL*	.5	1	1.5	2	2.5	3	3.5	4	4.5	5	10	15	20	25	>25	LIFE	AVG
661	20	136	141	168	39	32	8	21	10	17	44	11		9	2	3	2.7
639	15	127	136	166	38	32	8	21	10	17	44	11		9	2	3	2.7
22	5	9	5	2	1												1.1
1		1															1.0
4		1	2						1								2.0
2		1									1						4.0
1				1													1.8
1					1												2.5
8			1			1		3	1	1	1						4.1
4		1	1	1			1										1.8
28		9	11	7	1												1.3
1						1											3.0
1								1									3.6
1			1														1.2
1		1															1.0
2						1					1						5.9
1						1											3.0
7		1		2					2		2						3.7
21		2	4	10	1	2		1		1							2.0
3			1	1			1										2.1
3 1	1		1	1		1											2.1 .3

Page 2 of 7

	GRA	ND TOTALS
	,	VIOLATIONS
		ATTEMPTS
Compiled Laws	o Offense M	ax. Penalty
·	Contr. Sub - Del/Mfg (Schedule	4) 4
		ATTEMPTS
333.74012D3	Contr. Sub - Del/Mfg Marijuan	a 4 ATTEMPTS
333.74012F	Prescription Forms -	7
	Del/Mfg/Intent	ATTEMPTS
333.7401C2A	Contr. Sub - Operate/Maintair	n 10
	A Lab	ATTEMPTS
333.7401C2C	Contr. Sub - Operate/Maintair	
	Lab Involve Hazardous Waste	ATTEMPTS
333.7401C2F	Contr. Sub - Operate/Maintair	
	Lab Involve Meth	ATTEMPTS
333.74032A1	Contr. Sub - Poss (Narcotic/	LIFE
222 7402242	Cocaine) 1,000 or More Grams	ATTEMPTS
333.74032A3	Contr. Sub - Poss (Narcotic/ Cocaine) 50 - 449 Grams	20 ATTEMPTS
333.74032A5	Contr. Sub - Poss (Narcotic/	4
333.74032A3	Cocaine) Under 25 Grams	ATTEMPTS
333.74032B-A	Contr. Sub - Poss Analogues o	r 2
	Schedules 1-4	ATTEMPTS
333.74032B1	Contr. Sub - Poss Meth/Ecstas	y 10
		ATTEMPTS
333.74032D	Contr. Sub - Poss Marijuana	1
		ATTEMPTS
333.74071C	Contr. Sub - Obtain by Fraud	4 ATTEMPTS
400.602-B	Fraud - Welfare (Fail to Inform	
400.002 B	\$500 or More	ATTEMPTS
432.2182	Gambling Activities - Felony	10
-	Violations	ATTEMPTS
445.65	Identity Theft	5
		ATTEMPTS
445.67	Identity Theft - Obtain/Poss/	5
	Transfer ID w/Intent	ATTEMPTS
500.45111	Insurance - Fraudulent Acts	4
		ATTEMPTS

TOTAL*	.5	1	1.5	2	2.5	3	3.5	4	4.5	5	10	15	20	25	>25	LIFE	AVG
661	20	136	141	168	39	32	8	21	10	17	44	11		9	2	3	2.7
639	15	127	136	166	38	32	8	21	10	17	44	11		9	2	3	2.7
22	5	9	5	2	1												1.1
1				1													1.7
1		1															1.0
1				1													1.9
1				1													1.9
3						1	1				1						4.1
17		1	1	7	2	3					3						2.8
1							1										3.5
1						1											3.0
18		9	4	4	1												1.3
2		1	1														1.1
6		1	3	2													1.4
1			1														1.3
2				1	1												2.1
1			1														1.2
1	1																.5
12	1	3	4	4													1.3
1					1												2.4
2			1	1													1.7

D - 40

2009 Commitments by Minimum Term Distribution for Women — All Offenses *Includes Additional Sentences Imposed*

Page 3 of 7

	GRA	ND TOTALS
	,	VIOLATIONS
		ATTEMPTS
Compiled Laws	Offense M	ax. Penalty
750.110	B & E - A Building w/Intent	15 ATTEMPTS
750.110A2	Home Invasion - 1st Degree	20 ATTEMPTS
750.110A3	Home Invasion - 2nd Degree	15 ATTEMPTS
750.110A4	Home Invasion - 3rd Degree	5 ATTEMPTS
750.1227B	Witness - Bribe/Intimidate/ Interfere Max > 10 yrs	10 ATTEMPTS
750.1313C	Check - NSF \$500 or More	2 ATTEMPTS
750.131A1	Check - No Account	2 ATTEMPTS
750.136B2	Child Abuse - 1st Degree	15 ATTEMPTS
750.136B3	Child Abuse - 2nd Degree	4 ATTEMPTS
750.136B4	Child Abuse - 3rd Degree	2 ATTEMPTS
750.157B2	Homicide - Solicitation of Murd	
750.157N1	Financial Transaction Device - Steal/Retain w/o Consent	4 ATTEMPTS
750.157V	Financial Transaction Device - False ID	
750.15911	Criminal Enterprise - Conduct	
750.165	Child Support - Fail to Pay	4 ATTEMPTS
750.1744A	Embezzle - Agent or Trustee \$1,000 - < \$20,000	5 ATTEMPTS
750.1745A	Embezzle - Agent or Trustee	10 ATTEMPTS
750.1746	\$20,000 - < \$50,000 Embezzle - \$50,000 - < \$100,00	

TOTAL*	.5	1	1.5	2	2.5	3	3.5	4	4.5	5	10	15	20	25	>25	LIFE	AVG
661	20	136	141	168	39	32	8	21	10	17	44	11		9	2	3	2.7
639	15	127	136	166	38	32	8	21	10	17	44	11		9	2	3	2.7
22	5	9	5	2	1												1.1
_																	
9	1	1	2	2	1	1				1							2.0
19		1	1	8	2	2					5						3.6
30	1	5	3	9	3	2	1	3	1		2						2.3
7	1		4	1				1									1.7
1										1							5.0
1		1															1.0
·		·															
5		1	3	1													1.3
6				1	1	1			1	1	1						4.2
2		1		1													1.5
1			1														1.3
1										1							5.0
10		4	3		1	1					1						2.0
1		1															1.0
1				1													1.7
3				1	1						1						4.1
1			1														1.1
7	1	2	3	1													1.1 1.3
5			1	3							1						2.7
1				1													1.7
3			1			2											2.5

B - 49

2009 Commitments by Minimum Term Distribution for Women — All Offenses *Includes Additional Sentences Imposed*

Page 4 of 7

	GRA	ND TOTALS
		VIOLATIONS
		ATTEMPTS
Compiled Laws	s Offense M	lax. Penalty
750.1747	Embezzle - \$100,000 or More	
	· ,	ATTEMPTS
750.174A4A	Embezzle - Vulnerable Adult	5
	\$1,000 - < \$20,000	ATTEMPTS
750.174A5A	Embezzle - Vulnerable Adult	10
750 1070 1	\$20,000 or More	ATTEMPTS
750.197C-A	Assault of Prison Employee	4 ATTEMPTS
750.2184A	False Pretenses - \$1,000 -	5
	< \$20,000	ATTEMPTS
750.2185A	False Pretenses - \$20,000 or M	ore 10 ATTEMPTS
750.224F	Weapons - Firearms, Poss by Fe	
750.007		ATTEMPTS
750.226	Weapons - Dangerous Weapo	
750.227	Carry w/Unlawful Intent Weapons - Carry Concealed	ATTEMPTS 5
		ATTEMPTS
750.227B-A	Weapons - Felony Firearm	2
		ATTEMPTS
750.234B	Weapons - Firearms, Discharg	
750.040	in/at Bldg.	ATTEMPTS
750.248	Forgery	14 ATTEMPTS
750.249	Utter & Publish	14
		ATTEMPTS
750.253	Utter & Publish - Counterfeit	5
	Bills/Notes	ATTEMPTS
750.261	Counterfeiting - Coins/Poss	10
	Less Than 5	ATTEMPTS
750.285	Obtain Personal Identity Info	5
	w/o Permission	ATTEMPTS
750.316-A	Homicide - Murder 1st Degree	
750.067.5	Premeditated	ATTEMPTS
750.316-B	Homicide - Felony Murder	LIFE ATTEMPTS

TOTAL*	.5	1	1.5	2	2.5	3	3.5	4	4.5	5	10	15	20	25	>25	LIFE	AVG
661	20	136	141	168	39	32	8	21	10	17	44	11		9	2	3	2.7
639	15	127	136	166	38	32	8	21	10	17	44	11		9	2	3	2.7
22	5	9	5	2	1												1.1
6			1	1				2		1	1						3.9
1		1															1.0
2			1	1													1.6
4			3	1													1.3
· ·																	
3		1	1			1											1.7
2				2													1.9
1	1																.5
' '	'																.5
2				1	1												2.2
1		1															1.0
15				15													2.0
2		2															1.0
																	1.0
11		2	2	5	1					1							1.9
1			1	- 10													1.1
74 8	4 2	27 4	14	19 1	6 1	1				1	2						1.6 1.1
1					1												2.5
2		1	1														1.2
1			1														1.5
1																1	
1																1	

R - PO

2009 Commitments by Minimum Term Distribution for Women — All Offenses *Includes Additional Sentences Imposed*

Page 5 of 7

	GRAI	ND TOTALS
	•	VIOLATIONS
		ATTEMPTS
Compiled Laws	Offense M	ax. Penalty
750.317	Homicide - Murder 2nd Degre	e LIFE ATTEMPTS
750.317A	Deliver Controlled Substance Cause Death	LIFE ATTEMPTS
750.321-C	Homicide - Manslaughter,	15 ATTEMPTS
750.321	Involuntary Homicide - Manslaughter	15
		ATTEMPTS
750.324	Homicide - Negligent Homicid	e 2 ATTEMPTS
750.349	Kidnapping	LIFE ATTEMPTS
750.350A1	Kidnapping - Custodial Interference	1 ATTEMPTS
750.3563A	Larceny - \$1,000 - < \$20,000	
750.356C	Retail Fraud - 1st Degree	5 ATTEMPTS
750.357	Larceny from Person	10 ATTEMPTS
750.360	Larceny in Building	4 ATTEMPTS
750.3622A	Larceny by Conversion \$20,000 or More) 10 ATTEMPTS
750.377B	Mal. Destr. Fire/Police Prop.	4 ATTEMPTS
750.413	Motor Vehicle - Unlawful Drive Away	5 ATTEMPTS
750.414	Motor Vehicle - Unlawful Use	2 ATTEMPTS
750.422-B	Perjury - Court Proceeding	15 ATTEMPTS
750.4362A	Poison - Food/Drink/Medicine/ Water Supply	/ 15 ATTEMPTS
750.451-D	Prostitution - 3rd+ Offense	2 ATTEMPTS

TOTAL*	.5	1	1.5	2	2.5	3	3.5	4	4.5	5	10	15	20	25	>25	LIFE	AVG
661	20	136	141	168	39	32	8	21	10	17	44	11		9	2	3	2.7
639	15	127	136	166	38	32	8	21	10	17	44	11		9	2	3	2.7
22	5	9	5	2	1												1.1
_																	
20										2	4	5		8	1		15.2
1						1											3.0
2									1		1						7.2
2							1				1						6.6
2			2														1.2
2										1						1	5.0
1		1															.7
1				1													1.7
20		10	10	10	1	1											1./
39	2	10	12	10	'	'		3									1.6
8			2	3	1	2											2.1
2		2	- 10														1.0
20 1		6 1	10	2	1	1											1.4 1.0
1				1													1.9
2		1						1									2.4
10		2	7		1												1.4
1			1														1.4
2		2															.9
1			1														1.5
1				1													2.0
11	3	7	1														.8

7 . 2

2009 Commitments by Minimum Term Distribution for Women — All Offenses *Includes Additional Sentences Imposed*

Page 6 of 7

	GRAI	ND TOTALS
	,	VIOLATIONS
		ATTEMPTS
Compiled Laws	Offense M	ax. Penalty
750.457	Prostitution - Accept Earnings	20
		ATTEMPTS
750.479A2	Police Officer - Flee (Penal Code	e) 2
	4th Degree	ATTEMPTS
750.492A1A	Medical Records - False Info o	n 4
	Chart by Health Care Provider	ATTEMPTS
750.520B1A	CSC - 1st Degree - Person	LIFE
	Under 13	ATTEMPTS
750.520B1B	CSC - 1st Degree - Relationship	o LIFE
		ATTEMPTS
750.520C	CSC - 2nd Degree - Multiple	15
	Variables	ATTEMPTS
750.520C1A	CSC - 2nd Degree - Person	15
	Under 13	ATTEMPTS
750.520C1L	CSC - 2nd Degree - Detained	15
	Juvenile	ATTEMPTS
750.520D	CSC - 3rd Degree - Multiple	15
	Variables	ATTEMPTS
750.520D1A	CSC - 3rd Degree - Person	15
	13-15	ATTEMPTS
750.520D1E	CSC - 3rd Degree - Student	15
	16 < 18	ATTEMPTS
750.520G2	CSC - 2nd Degree Assault	5
		ATTEMPTS
750.529	Robbery - Armed	LIFE
		ATTEMPTS
750.529A	Carjacking	LIFE
		ATTEMPTS
750.530	Robbery - Unarmed	15
750 504 4	D 1 D 11	ATTEMPTS
750.531-A	Bank Robbery	LIFE ATTEMPTS
7E0 E21 D	Safa Prophing	
750.531-B	Safe Breaking	LIFE ATTEMPTS
750.5353A	Stolen Property - Rec & Conc	5
730.3333A	\$1,000 - < \$20,000	ATTEMPTS
	ψ1,000 - < φ20,000	

TOTAL*	.5	1	1.5	2	2.5	3	3.5	4	4.5	5	10	15	20	25	>25	LIFE	AVG
661	20	136	141	168	39	32	8	21	10	17	44	11	20	9	2	3	2.7
639	15	127	136	166	38	32	8	21	10	17	44	11		9	2	3	
22	5	9	5	2	1												1.1
1		1															1.0
1			1														1.3
1			1														1.4
1															1		30.0
1												1					15.0
1								1									4.0
2			1					1									2.7
1				1													2.0
1											1						5.7
5				2				2		1							3.2
1					1												2.5
1		1															1.0
17		1		1	3				1	2	6	3					5.9
1						1											3.0
16			1	9	1		1	1		2	1						2.8
3				1	1						1						3.4
2				1				1									3.0
4		2	1	1													1.3
1			1														1.5

R - 52

2009 Commitments by Minimum Term Distribution for Women — All Offenses *Includes Additional Sentences Imposed*

Page 7 of 7

	GRA	ND TOTALS
		VIOLATIONS
		ATTEMPTS
Compiled Laws	Offense M	lax. Penalty
750.5357	Stolen Property - Rec & Conc	5
	Motor Vehicle	ATTEMPTS
750.72-A	Arson - Dwelling House	20
		ATTEMPTS
750.73	Arson - Real Property	10
_		ATTEMPTS
750.741C1	Arson - Pers. Prop. \$1,000 -	5
750.0404	< \$20,000 Police Officer - Asslt/Resist/	ATTEMPTS
750.81D1	Obstruct	2 ATTEMPTS
750.81D2	Police Officer - AssIt/Resist/	4
700.0122	Obstruct Cause Injury	ATTEMPTS
750.82	Felonious Assault	4
		ATTEMPTS
750.83	AssIt w/Intent to Murder	LIFE
		ATTEMPTS
750.84	AssIt w/Intent to do Great	10
	Body Harm Less Than Murder	
750.86	AssIt w/Intent to Maim	10 ATTEMPTS
750.89	AssIt w/Intent to Rob While	LIFE
	Armed	ATTEMPTS
752.7973D	Computers - Use to Commit	7
	Crime Max 4 - < 10 yrs	ATTEMPTS
801.2632	Jails - Prisoner Possessing	5
	Contraband	ATTEMPTS

TOTAL*	.5	1	1.5	2	2.5	3	3.5	4	4.5	5	10	15	20	25	>25	LIFE	AVG
													20				
661	20 15	136	141	168	39 38	32 32	8	21 21	10 10	17 17	44 44	11 11		9	2	3	2.7 2.7
639 22	15 5	127 9	136 5	166 2	38 1	32	8	21	10	17	44	11		9	2	3	2.7 1.1
22	5	9	5		'												1.1
6		3	2	1													1.2
			_														1.2
3				1			1		1								3.2
2		1		1													1.4
1	1																.5
3			3														1.3
1					1												2.2
' '					'												2.3
12		2	5	5													1.5
1		1															1.0
4											2	1		1			12.2
12		2	1	3	1	2			1		2						2.8
1											1						6.0
3						1					1	1					9.3
2		1		1													1.3
		·		'													1.5
1			1														1.1

NOTES: Be sure to check for related offense codes when examining a particular type of crime. They may or may not be in sequential order or even on the same page.

*Sentences with Insufficient Information = 8

Largest minimum term is reported.

When minimum terms exceed maximum penalties, that may be due to anomalies in criminal justice practices, habitualized offenses, database errors, etc.

Each minimum term category is rounded up from the preceding category (for example, the ten-year category includes all minimums longer than five years up to exactly ten years).

Minimum term averages are based on raw data (with life sentences excluded from the calculations).

SOURCE: Corrections Management Information System (CMIS)

Prisoner Population



This section presents descriptions of Michigan's correctional facilities and statistics regarding the characteristics of the prisoner population.

The map on page C-2 shows the location of each Michigan prison and camp, as well as a geographic breakdown of the Correctional Facilities Administration (CFA) regions. The map is followed by a description of each facility starting on page C-3.

The chart on page C-14 shows a breakdown of the net operating capacity of the institutions and camps by security level.

On page C-15 the endof-year institution and camp population from 1995 through 2009 is displayed.

The table on page C-16 shows total prisoner population, prison commitments and Michigan census data. The data is charted on page C-17 displaying trends in the prisoner population, prison commitments and Michigan census as far back as 1950.

Beginning on page C-18, the total prisoner population broken down by minimum sentence and offense is shown. The total

population includes prisoners housed in institutions, camps, the SAI-Prison program and Community ReEntry Program.

The tables appearing on pages C-41 through C-65 show the prisoner population broken down by major crime categories (i.e., non-assaultive, drug and assaultive). The total female prisoner population broken down by minimum sentence and offense appears on page C-66.

The offenses in the tables showing total prisoner population by minimum term distribution are sorted by Michigan Compiled Law (MCL) numbers and Prosecuting Attorney's Coordinating Council (PACC) codes (the sort order used since 1999). Since this sort order keeps sequential codes together, similar crimes that have identical maximum penalties are not consolidated. This level of detail provides much richer information, but the reader must be careful to watch for related codes when attempting to examine the prison population frequency and minimum term distribution for a particular type of crime. For example, several separate offense codes

now appear for the crime of first degree criminal sexual conduct (750.520B--) because each code represents a specific characteristic of the offense.

The tables on pages C-76 through C-81 summarize the 2009 total prisoner population broken down by age, race and location.

The movement of prisoners into and out of the institution and camp population during 2009 is summarized in the table on page C-82. To demonstrate the effect of prisoner movement on the size of the institution and camp population, the table reports only the movements onto and off of the institution/camp count. In other words, the table ignores movement types that do not affect the total count (e.g., movements between institutions). It also does not show prisoner movements that do not involve prison/camp locations (e.g., prisoner movements to parole from CRP locations).

The table on page C-83 shows the number of escapes from secure DOC custody from 2002 through 2009.

Michigan Department of Corrections Correctional Facilities As of December 31, 2009 Kewee Houghton Ontonagon Baraga Gogebic Luce Marquette •5 Chippewa Alger • 1 ••6 Schoolcraft Iron Mackinac Dickinsor Delta Cheboy-Emmet Presque Isle **REGION I** Charlevoix Alpena Mont-Otsego Antrim norency **Correctional Facilities (35)** Leelana Grand 1. Ojibway Correctional Facility Oscoda Alcona Kalkaska Benzie Traverse 2. Baraga Max. Correctional Facility Crawford 3. Marquette Branch Prison* losco Ogemaw Alger Correctional Facility 4. Manistee Wexford Missau-Roscommon 68 kee 5. Newberry Correctional Facility Arenac 6. Chippewa Correctional Facility 6. Kinross Correctional Facility Gladwin Lake Mason Osceola Clare 7. Pugsley Correctional Facility 8. Oaks Correctional Facility Вау Midland Isabella Mecosta 9. Earnest C. Brooks Correctional Facility 9. Muskegon Correctional Facility Huron Ĭ2 9. West Shoreline Correctional Facility Saginaw 10. Carson City Correctional Facility Tuscola Oceana Neway-11. Mid-Michigan Correctional Facility Sanilac 11. Pine River Correctional Facility **e**l 1 Muske-Montcalm 11. St. Louis Correctional Facility Gratiot 10**•** 12. Saginaw Correctional Facility 14 St. Clair 13. Richard A. Handlon Correctional Facility Genesee Lapeer Shia-13 Ionia Clinton Ottawa Kent 13. Ionia Maximum Correctional Facility **REGION II** Oakland 13. Michigan Reformatory Living-ston 13. Bellamy Creek Correctional Facility Ingham Eaton Barry Allegan 14. Thumb Correctional Facility 20**•** 15. Macomb Correctional Facility¹ ●17 Washtenaw ●19 16. G. Robert Cotton Correctional Facility 16 Van Buren Calhoun 16. Charles E. Egeler RGC* Jackson 16. Parnall Correctional Facility Lenawee 16. Cooper Street Correctional Facility Monroe 2100 Cass Hillsdale 17. Special Alternative Incarceration Facility Joseph Branch 22 Berrier 18. Mound Correctional Facility 18. Ryan Correctional Facility

*Includes reception centers

Source: Correctional Facilities Administration

Women's Huron Valley Correctional Facility*1
 Woodland Center Correctional Facility1
 Florence Crane Correctional Facility
 Lakeland Correctional Facility
 Gus Harrison Correctional Facility

REGION III

¹Inpatient psychiatric units operated by the Michigan Dept. of Community Health

Michigan Department of Corrections Facilities

December 31, 2009

FACILITIES

- Alger Maximum Correctional Facility (LMF)
- Baraga Maximum Correctional Facility (AMF)
- Bellamy Creek Correctional Facility (IBC)
- Boyer Road Correctional Facility (OTF) Consolidated with Carson City Correctional Facility (DRF) August 2009
- Brooks, Earnest C. Correctional Facility (LRF)
- Carson City Correctional Facility (DRF)
- Chippewa Correctional Facility (URF)
- Cooper Street Correctional Facility (JCS)
- Cotton, G. Robert Correctional Facility (JCF)
- Crane, Florence Correctional Facility (ACF) -Information regarding this facility under Lakeland Correctional Facility (LCF)
- Deerfield Correctional Facility (ITF) Closed March 2009
- Egeler, Charles E. Reception and Guidance Center (RGC)
- Handlon, Richard A. Correctional Facility (MTU)
- Harrison, Gus Correctional Facility (ARF)
- Hiawatha Correctional Facility (HTF) Closed August 2009
- Ionia Maximum Correctional Facility (ICF)
- Kinross Correctional Facility (KCF)
- Lakeland Correctional Facility (LCF)
- Macomb Correctional Facility (MRF)
- Marquette Branch Prison (MBP)
- Michigan Reformatory (RMI)
- Mid-Michigan Correctional Facility (STF) Information regarding this facility under St. Louis
 Correctional Facility (SLF)
- Mound Correctional Facility (NRF)
- Muskegon Correctional Facility (MCF)
- Newberry Correctional Facility (NCF)
- Oaks Correctional Facility (ECF)
- Ojibway Correctional Facility (OCF)
- Parnall Correctional Facility (SMT)
- Parr Highway Correctional Facility (ATF) Consolidated with Gus Harrison Correctional Facility (ARF)
 August 2009

- Pine River Correctional Facility (SPR)
- Pugsley Correctional Facility (MPF)
- Ryan Correctional Facility (RRF)
- Saginaw Correctional Facility (SRF)
- Scott, Robert Correctional Facility (SCF) -Closed May 2009
- Special Alternative Incarceration Facility (SAI) -Information regarding this facility under Cooper Street Correctional Facility (JCS)
- St. Louis Correctional Facility (SLF)
- Standish Maximum Correctional Facility (SMF) -Closed October 2009
- Straits Correctional Facility (KTF) Consolidated with Chippewa Correctional Facility (URF) August 2009
- Thumb Correctional Facility (TCF)
- West Shoreline Correctional Facility (MTF) Information regarding this facility under Earnest
 C. Brooks Correctional Facility (LRF)
- Women's Huron Valley Correctional Facility (WHV) Renamed May 2009 (formerly Huron Valley Complex)
- Woodland Center Correctional Facility (WCC)

CAMPS - The Michigan Prisoner ReEntry Initiative and the implementation of policies that influence the MDOC's ability to manage the prisoner population that has served its minimum sentence, has renderd the Michigan's camp system effectively obsolete, resulting in closure of all the MDOC Camps during 2009.

- Camp Branch (CDW) Closed February 2009
- Camp Cusino (CCU) Closed July 2009
- Camp Kitwen (CKT) Closed July 2009
- Camp Lehman (CLE) Closed October 2009
- Camp Ottawa (COT) Closed July 2009
- Camp Valley (CVH) Closed February 2009
- Camp White Lake (CWL) Closed September 2009

2009 Facility Descriptions

Alger Maximum Correctional Facility (LMF)

Warden Catherine S. Bauman Deputy Warden Dan Lesatz N6141 Industrial Park Drive Munising, MI 49862

(906) 387-5000; FAX (906) 387-5019

Opened: August 1990 Total Capacity: 893

Net Operating Capacity: 824 Age Limits: Males, all ages

Security Level: IV

Appropriation for FY 2009: \$31,092,000 Appropriated per capita for prisoner care and

custody: \$100.33

Camp Cusino (CCU)

Deputy Warden Dan Lesatz N5398 Percy Road Shingleton, MI 49884

(906) 452-6248; FAX (906) 452-6585

Closed: July 2009; Opened: 1951

Baraga Maximum Correctional Facility (AMF)

Warden Gary J. Capello Deputy Warden Linda Tribley 13924 Wadaga Road Baraga, MI 49908-9204

(906) 353-7070; FAX (906) 353-8759

Opened: June 1993 Total Capacity: 896

Net Operating Capacity: 856 Age Limits: Males, all ages Security Level: I and V

Appropriation for FY 2009: \$36,255,700 Appropriated per capita for prisoner care and

custody: \$84.75

Camp Kitwen (CKT)

ADW Terri Smith M-26 South, P.O. Box 7 Painesdale, MI 49955

(906) 288-3791; FAX (906) 288-3009

Closed: July 2009; Opened: July 1991

Bellamy Creek Correctional Facility (IBC)

Warden Ken McKee Deputy Warden Cathleen Stoddard 1727 W. Bluewater Hwy.

Ionia, MI 48846

(616) 527-2510; FAX (616) 527-7089

Opened: December 2001 Total Capacity: 1,887

Net Operating Capacity: 1,857 Age Limits: Males, all ages Security Level: I, II and IV

Appropriation for FY 2009: \$36,258,700 Appropriated per capita for prisoner care and

custody: \$53.70

Brooks, Earnest C. Correctional Facility (LRF)

Warden Mary Berghuis Deputy Warden Rick Smith 2500 S. Sheridan Road Muskegon Heights, MI 49444 (231) 773-9200; FAX (231) 777-2097

Opened: June 1989 Total Capacity: 1,246

Net Operating Capacity: 1,231 Age Limits: Males, all ages Security Level: I, II and IV

Appropriation for FY 2009: \$45,409,100 Appropriated per capita for prisoner care and

custody: \$50.99

West Shoreline Correctional Facility (MTF)

Warden Mary Berghuis Deputy Warden Bobbi Smith 2500 S. Sheridan Drive Muskegon Heights, MI 49444

(231) 773-1122; FAX (231) 777-2097

Opened: October 1987 Total Capacity: 1,282

Net Operating Capacity: 1,280 Age Limits: Males, all ages Security Level: Secure Level I

Appropriation for FY 2009: Included in the budget of Earnest C. Brooks Correctional Facility (LRF) Appropriated per capita for prisoner care and custody: Included in the budget of LRF

Shaded Information Groups list camps and facilities under the facility that administered them.

Carson City Correctional Facility (DRF) WEST

Warden Blaine C. Lafler Deputy Warden Tony Trierweiler 10274 Boyer Rd. Carson City, MI 48811 (989) 584-3941; FAX (989) 584-6535

Opened: August 1989 Total Capacity: 2,528

Net Operating Capacity: 2,514 Age Limits: Males, all ages Security Level: I, II and IV

Appropriation for FY 2009: \$46,904,200 Appropriated per capita for prisoner care and

custody: \$52.67

Boyer Road Correctional Facility (OTF) EAST

Warden Blaine C. Lafler Deputy Warden Lori Gidley 10522 Boyer Road Carson City, MI 48811

(989) 584-3941; FAX (989) 584-6535

Consolidated: With Carson City Correctional Facility

August 2009

Opened: November 1987 Age Limits: Males, all ages Security Level: Secure Level I

Appropriation for FY 2009: Included in the budget of Carson City Correctional Facility (DRF)
Appropriated per capita for prisoner care and custody: Included in the budget of DRF

Chippewa Correctional Facility (URF) EAST

Warden Greg McQuiggin Deputy Warden John Boynton 4269 W. M-80 Kincheloe, MI 49784 (906) 495-2275; FAX (906) 495-5836

Opened: August 1989 Total Capacity: 2,272

Net Operating Capacity: 2,249 Age Limits: Males, all ages Security Level: I, II and IV

Appropriation for FY 2009: \$49,188,700 Appropriated per capita for prisoner care and

custody: \$59.06

Straits Correctional Facility (KTF) WEST

A/Warden John Boynton Deputy Warden Mitch Perry 4387 W. M-80 Kincheloe, MI 49785 (906) 495-5674; FAX (906) 495-5836

Consolidated: With Chippewa Correctional Facility

August 2009 Opened: May 1988 Age Limits: Males, all ages Security Level: Level II

Appropriation for FY 2009: Included in the budget of Chippewa Correctional Facility (URF) Appropriated per capita for prisoner care and cutody: Included in the budget of URF

Cooper Street Correctional Facility (JCS)

A/Warden Frederic Goff Deputy Warden Will Riley 3100 Cooper Street Jackson, MI 49201

(517) 780-6175; FAX (517) 780-6811

Opened: 1997 Total Capacity: 1,752

Net Operating Capacity: 1,751 Age Limits: Males, all ages Security Level: Secure Level I

Appropriation for FY 2009: \$28,151,800 Appropriated per capita for prisoner care and

custody: \$44.02

Special Alternative Incarceration Facility (SAI)

A/Warden Frederic Goff 18901 Waterloo Road Chelsea, MI 48118 (734) 475-1368

Opened in 1988 for male probationers. In 1992, expanded to include both male and female prisoners and probationers.

Level I facility housing male (ZLI) and female (ZLW) prisoners participating in the Special Alternative Incarceration (SAI) Program.

Effective June 2004, the responsibility for the SAI Program transferred from the Field Operations Administration to the Correctional Facilities Administration with Cooper Street Correctional Facility providing administrative oversight. Appropriation for FY 2009: \$10,764,000 Appropriated per capita for prisoner care and

custody: \$73.73

Egeler, Charles E. Reception and Guidance Center (RGC)

Warden Heidi Washington Deputy Warden John Ocwieja 3855 Cooper Street Jackson, MI 49201-7547 (517) 780-5600; FAX (517) 780-5814 Duane Waters Hospital (517) 780-5600; FAX (517) 780-5677

Opened as Charles Egeler Reception and Guidance

Center (RGC) in July 2002 Total Capacity: 1,380

Net Operating Capacity: 1,376 Age Limits: Males, all ages

Security Levels: I and II and Reception (Quarantine)

Appropriation for FY 2009: \$38,698,000 Appropriated per capita for prisoner care and

custody: \$95.69

Handlon, Richard A. Correctional Facility (MTU)

Warden John Prelesnik Deputy Warden Mark Gassman 1728 Bluewater Highway Ionia, MI 48846 (616) 527-3100; FAX (616) 527-3161

Opened: January 1958 Total Capacity: 1,296

Net Operating Capacity: 1,244 Age Limits: Males, all ages

Security Level: II

Appropriation for FY 2009: \$22,938,200 Appropriated per capita for prisoner care and

custody: \$47.61

Cotton, G. Robert Correctional Facility (JCF)

Warden Debra Scutt Deputy Warden Joe Barrett 3500 N. Elm Road Jackson, MI 49201 (517) 780-5000; FAX (517) 780-5100

Opened: December 1985 Total Capacity: 1,974

Net Operating Capacity: 1,933 Age Limits: Males, all ages

Security Level: I, Secure I, II and IV Appropriation for FY 2009: \$38,273,500 Appropriated per capita for prisoner care and

custody: \$56.56

Harrison, Gus Correctional Facility (ARF)

Warden Thomas K. Bell Deputy Warden Lee McRoberts 2727 E. Beecher Street Adrian, MI 49221

(517) 265-3900; FAX (517) 265-9542

Opened: March 1991 Total Capacity: 2,364

Net Operating Capacity: 2,334 Age Limits: Males, all ages Security Level: I, II and IV

Appropriations for FY 2009: \$46,740,300 Appropriated per capita for prisoner care and

custody: \$54.68

Parr Highway Correctional Facility (ATF)

Warden Thomas K. Bell Deputy Warden William Ray 2727 E. Beecher

Adrian, MI 49221 (517) 263-3500; FAX (517) 264-9542

Consolidated: With Gus Harrison Correctional

Facility August 2009 Opened: May 1989 Total Capacity: 1,246

Net Operating Capacity: 1,233 Age Limits: Males, all ages Security Level: Secure Level I

Appropriation for FY 2009: Included in the budget of Gus Harrison Correctional Facility (ARF) Appropriated per capita for prisoner care and custody: Included in the budget of ARF

Ionia Maximum Correctional Facility (ICF)

Warden Willie Smith Deputy Warden Nannette Norwood 1576 W. Bluewater Highway Ionia, MI 48846

10111a, IVII 48846

(616) 527-6331; FAX (616) 527-6863

Opened: May 1987 Total Capacity: 706

Net Operating Capacity: 688 Age Limits: Males, all ages Security Level: II and V

Appropriation for FY 2009: \$29,168,900 Appropriated per capita for prisoner care and

custody: \$113.03

Kinross Correctional Facility (KCF)

Warden Jeffrey Woods Deputy Warden Thomas Mackie 16770 S. Water Tower Drive Kincheloe, MI 49788

(906) 495-2282; FAX (906) 495-5837

Opened: January 1978 Total Capacity: 1,916

Net Operating Capacity: 1,888 Age Limits: Males, all ages Security Level: I and II

Appropriation for FY 2009: \$53,928,900 Appropriated per capita for prisoner care and

custody: \$49.27

Hiawatha Correctional Facility (HTF)

Warden Jeffrey Woods Deputy Warden Duncan MacLaren 4533 W. Industrial Park Dr. Kincheloe, MI 49786-0001

(906) 495-5661; FAX (906) 495-5291

Closed: August 2009 Opened: February 1989 Age Limits: Men, 17 or older Security Level: Secure Level I

Appropriation for FY 2009: Included in the budget

of Kinross Correctional Facility (KCF)
Appropriated per capita for prisoner care and
custody: Included in the budget of KCF

Lakeland Correctional Facility (LCF)

Warden Carol Howes Deputy Warden Bonita Hoffner 141 First Street Coldwater, MI 49036 (517) 278-6942; FAX (517) 279-0327

Opened: Annex - December 1985;

Medium Unit - June 1986 Total Capacity: 1,424

Net Operating Capacity: 1,414 Age Limits: Males, all ages

Security Level: II

Appropriation for FY 2009: \$56,947,100 Appropriated per capita for prisoner care and

custody: \$50.30

Crane, Florence Correctional Facility (ACF)

Warden Carol Howes @ LCF Deputy Warden Paul Klee 38 Fourth Street Coldwater, MI 49036 (517) 279-9165; FAX (517) 279-0327 @ LCF

Opened: April 1985/Re-opened for men November

2000

Total Capacity: 1,223

Net Operating Capacity: 1,222 Age Limits: Males, all ages Security Level: Secure Level I

Appropriation for FY 2009: Included in the budget of Lakeland Correctional Facility (LCF) Appropriated per capita for prisoner care and custody: Included in the budget of LCF

Camp Branch (CDW)

ADW Rick Jansen 19 Fourth Street Coldwater, MI 49036 (517) 278-3204 or 278-3476 FAX (517) 279-0327

Closed: February 2009

Opened June 1994 for Level I female prisoners; converted to male facility August 2001 Appropriated per capita for prisoner care and custody: Included in the budget of LCF

Macomb Correctional Facility (MRF)

Warden Hugh Wolfenbarger Deputy Warden Randall W. Haas 34625 26 Mile Road New Haven, MI 48048 (586) 749-4900; FAX (586) 749-4927

Opened: January 1993 Total Capacity: 1,300

Net Operating Capacity: 1,277 Age Limits: Males, all ages Security Level: Level I, II and IV

Appropriation for FY 2009: \$27,110,600 Appropriated per capita for prisoner care and

custody: \$60.49

Marquette Branch Prison (MBP)

Warden Gerald Hofbauer Deputy Warden Robert Napel 1960 U.S. 41 South Marquette, MI 49855 (906) 226-6531; FAX (906) 226-6556

Opened: 1889 Total Capacity: 1,262

Net Operating Capacity: 1,247 Age Limits: Males, 21 and older

Security Level: I and V

Appropriation for FY 2009: \$37,147,100 Appropriated per capita for prisoner care and

custody: \$84.74

Michigan Reformatory (RMI)

Warden Carmen Palmer Deputy Warden Tim Kipp 1342 West Main Street Ionia, MI 48846

(616) 527-2500; FAX (616) 527-2936

Re-opened November, 2007 to house staff and prisoners vacated from the closure of Riverside Correctional Facility (RCF)

Opened 1877, closed 2001 when Bellamy Creek

Correctional Facility opened. Total Capacity: 1,307

Net Operating Capacity: 1,287 Age Limits: Males, all ages Security Level: II and IV

Appropriation for FY 2009: \$39,029,500 Appropriated per capita for prisoner care and

custody: \$42.13

Deerfield Correctional Facility (ITF)

Warden Carmen Palmer @RMI Deputy Warden Doug Dingeldey 1755 Harwood Road Ionia, MI 48846

(616) 527-6320; FAX (616) 527-2936

Closed: April 2009 Opened: December 1985 Age Limits: Males, all ages Security Level: Secure Level I

Appropriation for FY 2009: Included in the budget of

Michigan Reformatory (RMI)

Appropriated per capita for prisoner care and custody: Included in the budget of RMI

Mound Correctional Facility (NRF)

Warden Jeffrey T. White Deputy Warden Darrell Stewart 17601 Mound Road Detroit, MI 48212 (313) 368-8300; FAX (313) 368-8972

Opened: July 1994 Total Capacity: 1,069

Net Operating Capacity: 1,043 Age Limits: Males, all ages

Security Level: II

Appropriation for FY 2009: \$25,889,900 Appropriated per capita for prisoner care and

custody: \$67.49

Muskegon Correctional Facility (MCF)

Warden Shirlee Harry Deputy Warden Michael J. Singleton 2400 S. Sheridan Drive Muskegon, MI 49442 (231) 773-3201; FAX (231) 773-3657

Opened: August 1974 Total Capacity: 690 Net Operating Capacity: 684 Age Limits: Males, all ages Security Level: II

Appropriation for FY 2009: \$23,068,200

Appropriated per capita for prisoner care and

custody: \$47.66

Newberry Correctional Facility (NCF)

Warden Barry Davis
Deputy Warden Mitch Perry
3001 Newberry Avenue
Newberry, MI 49868
(206) 283 6200: EAX (206) 28

(906) 293-6200; FAX (906) 293-0011

Opened: January 1996 Total Capacity: 1,108 Net Operating Capacity: 1,107 Age Limits: Males, all ages

Security Level: II (medium)
Appropriation for FY 2009: \$26,002,000
Appropriated per capita for prisoner care and

custody: \$72.84

Oaks Correctional Facility (ECF)

Warden Cindi Curtin Deputy Warden Tim Ball 1500 Caberfae Highway Manistee, MI 49660-9200 (231) 723-8272; FAX (231) 723-4278

(20.) 720 02727 7707 (20.) 720

Opened: March 1992 Total Capacity: 1,156

Net Operating Capacity: 1,096 Age Limits: Males, all ages

Security Level: IV

Appropriation for FY 2009: \$33,477,400 Appropriated per capita for prisoner care and

custody: \$91.81

Ojibway Correctional Facility (OCF)

Warden Michael Curley Deputy Warden Dan Quigley N. 5705 Ojibway Road Marenisco, MI 49947-9771

(906) 787-2217; FAX (906) 787-2324

Opened: July 2000 Total Capacity: 1,182

Net Operating Capacity: 1,181 Age Limits: Males, all ages Security Level: Secure Level I

Appropriated per capita for prisoner care and custody: Included in the budget of OCF Appropriation for FY 2009: \$23,837,300 Appropriated per capita for prisoner care and

custody: \$47.39

Camp Ottawa (COT)

ADW Ken Tribley 216 Gendron Road Iron River, MI 49935

(906) 265-6431 or 265-6432; FAX (906) 265-6661

Closed: July 2009 Built in 1991

Parnall Correctional Facility (SMT)

Warden Sherry L. Burt Deputy Warden Cascelia Brown-Brandon 1780 E. Parnall

Jackson, MI 49201-7138

(517) 780-6004; FAX (517) 780-6399

Opened: 1839 (Became separate facility under State Prison of Southern Michigan break-up plan,

October 1994) Total Capacity: 1,696

Net Operating Capacity: 1,692 Age Limits: Males, 21 or older

Security Level: I

Appropriation for FY 2009: \$26,006,500 Appropriated per capita for prisoner care and

custody: \$41.62

Pine River Correctional Facility (SPR)

Warden Tom Birkett A/Deputy Warden Susan Kohloff 320 N. Hubbard St. Louis, MI 48880

(989) 681-6668; FAX (989) 681-6678

Opened: January 2000 Total Capacity: 1,282

Net Operating Capacity: 1,280 Age Limits: Males, all ages

Security Level: II

Appropriation for FY 2009: \$20,161,800 Appropriated per capita for prisoner care and

custody: \$46.03

Pugsley Correctional Facility (MPF)

A/Warden Dave Pratt A/Deputy Warden Kevin Smiley 7401 E. Walton Road Kingsley, MI 49649 (231) 263-5253; FAX (231) 263-7606

Opened: January, 2001 Total Capacity: 1,344 Net Operating Capacity: 1,342

Age Limits: Males, all ages Security Level: Secure Level I

Appropriation for FY 2009: \$20,125,400 Appropriated per capita for prisoner care and

custody: \$47.61

Ryan Correctional Facility (RRF)

Warden Raymond Booker Deputy Warden Scott Nobles 17600 Ryan Road Detroit, MI 48212 (313) 368-3200; FAX (313) 368-3224

Opened: August 1991 Total Capacity: 1,077

Net Operating Capacity: 1,049 Age Limits: Males, all ages

Security Level: II

Appropriation for FY 2009: \$28,702,500 Appropriated per capita for prisoner care and

custody: \$74.26

Saginaw Correctional Facility (SRF)

Warden Lloyd Rapelje Deputy Warden O'Bell T. Winn 9625 Pierce Road Freeland, MI 48623

(989) 695-9880; FAX (989) 695-6662

Opened: August 1993 Total Capacity: 1,486

Net Operating Capacity: 1,476 Age Limits: Males, all ages Security Level: I, II and IV

Appropriation for FY 2009: \$30,993,700 Appropriated per capita for prisoner care and

custody: \$57.37

Scott, Robert Correctional Facility (SCF)

A/Warden Heidi Washington A/Deputy Warden Chris Crysler 47500 Five Mile Road Plymouth, MI 48170 (734) 459-7400; FAX (734) 459-6148

Closed: May 2009

Opened: December 1986; opened as female

institution May 1991 Age Limits: Females, all ages Security Level: i, II, IV and V

Appropriation for FY 2009: \$18,485,000 Appropriated per capita for prisoner care and

custody: \$86.44

Scott Reception Center (SRC)

Warden Clarice Stovall 47500 Five Mile Road Plymouth, MI 48170 (734) 459-7400

Closed: May 2009 Opened: January 1992

Age Limits: All female commitments processed

through this center.

Appropriation for FY 2009: Included in the budget of Robert Scott Correctional Facility (SCF)
Appropriated per capita for prisoner care and custody: Included in the budget of SCF

St. Louis Correctional Facility (SLF)

Warden Nick J. Ludwick Deputy Warden Steven Rivard 8585 N. Croswell Road St. Louis, MI 48880 (989) 681-6444; FAX (989) 681-2425

Opened: 1999 Total Capacity: 1,224 Net Operating Capacity: 1,107 Age Limits: Males, all ages Security Level: III and IV

Appropriation for FY 2009: \$51,063,300 Appropriated per capita for prisoner care and

custody: \$57.67

Mid-Michigan Correctional Facility (STF)

Warden Nick J. Ludwick @ SLF A/Deputy Warden Mike Olson 8201 N. Croswell Road St. Louis, MI 48880

(989) 681-4361; FAX (989) 681-2425 @ SLF

Opened: February 1990 Total Capacity: 1,282 Net Operating Capacity: 1,280

Age Limits: Males, all ages Security Level: Secure Level I

Appropriation for FY 2009: Included in the budget of St. Louis Correctional Facility (SLF)
Appropriated per capita for prisoner care and custody: Included in the budget of SLF

Standish Maximum Correctional Facility (SMF)

Warden Thomas Birkett Deputy Warden O'Bell Winn 4713 West M-61 Standish, MI 48658 (989) 846-7000; FAX (989) 846-7021

Closed: October 2009 Opened: April 1990 Age Limits: Males, all ages

Security Level: V

Appropriation for FY 2009: \$36,462,900 Appropriated per capita for prisoner care and

custody: \$83.11

Camp Lehman (CLE)

ADW Tim Ball 5135 Hartwick Pines Road Grayling, MI 49738 (989) 348-8101; FAX (989) 348-4912

Closed: October 2009

Opened: Operational since 1964

Thumb Correctional Facility (TCF)

Warden David Bergh Deputy Warden Lori Gidley 3225 John Conley Drive Lapeer, MI 48446

(810) 667-2045; FAX (810) 667-2048

Opened: October 1987 Total Capacity: 1,216

Net Operating Capacity: 1,205 Age Limits: Males, all ages

Security Level: II

Appropriation for FY 2009: \$28,966,400 Appropriated per capita for prisoner care and

custody: \$65.10

Women's Huron Valley Correctional Facility (WHV)

Warden Millicent Warren Deputy Warden Custody Lucille Evans Deputy Warden Programs Mary Jo Pass Deputy Warden Housing Carol Vallie 3201 Bemis Road Ypsilanti, MI 48197-0911

(734) 434-5888; FAX (734) 572-9499

Effective May 2009 the Huron Valley Complex changed to Women's Huron Valley Correctional Facility

In 2004, the Huron Valley Correctional Facility (HVM) and the Huron Valley Center (HVC) were integrated into the Huron Valley Complex.

Age Limits: Females, all ages Security Level: I, II and IV Total Capacity: 2,007 Net Operating Capacity: 1,871

Appropriation for FY 2009: \$67,617,100 Appropriated per capita for prisoner care and

custody: \$91.17

Camp Valley (CVH)

RUM: Laura Williams

P.O. Box 945 (or) 3413 Bemis Rd.

Ypsilanti, MI 48197

(734) 572-8700; FAX (734) 572-8898

Closed: February 2009.

Converted to a housing unit and is officially part of the Women's Huron Valley Correctional Facility. In March, 2007 this site was a work camp for female offenders and previously utilized as a Huron Valley TRV center for men.

Camp White Lake (CWL)

ADW Gerald G. Brown 8110 E. White Lake Road White Lake, MI 48386

(248) 625-6688; FAX (248) 625-2583

Closed: September 2009

In March, 2007 this site was a women's camp under the Robert Scott Correctional Facilty (SCF). Built in 1981 and formerly known as Camp Gilman

until its closure in 2004.

Woodland Center Correctional Facility (WCC)

Warden Kenneth A. Romanowski Deputy Warden Barbara Meagher 9036 E. M-36 Whitmore Lake, MI 48189 (734) 449-4422; FAX (734) 449-3022

Opened: April 2009 (Formerly W. J. Maxey Boy's

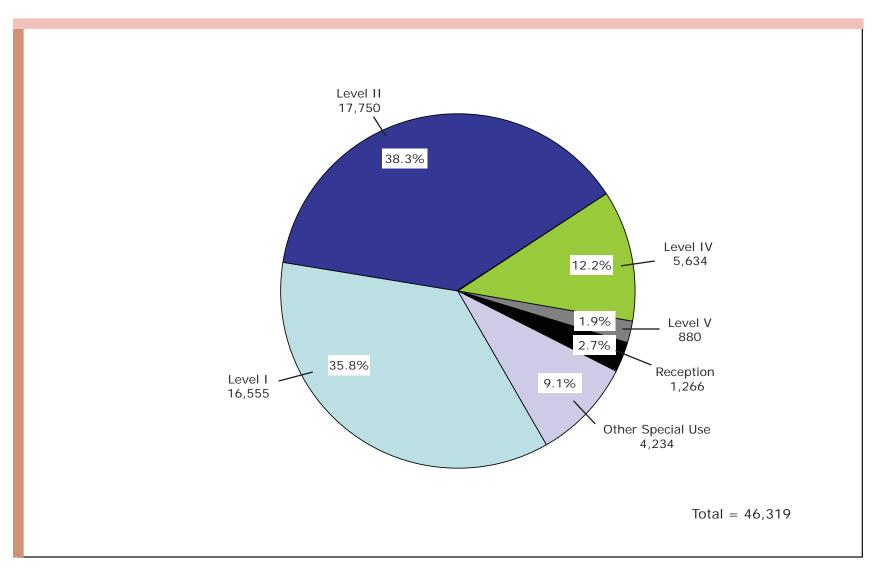
Training School)
Total Capacity: 110

Net Operating Capacity: 105 Age Limits: Males, all ages

Security Level: IV

Net Operating Capacity by Security Level*

As of December 31, 2009



^{*}Institutions only – last camp closed 9/26/09.

SOURCE: MDOC Capacity Certification Survey

Year-End Prison Population (Institutions and Camps)

Calendar Years 1995 - 2009

Year	Year-End Population	Numerical Change	Percent Change
1995	38,854		
1996	40,182	1,328	3.4
1997	42,426	2,244	5.6
1998	43,821	1,395	3.3
1999	44,500	679	1.5
2000	45,821	1,321	3.0
2001	47,317	1,496	3.3
2002	49,459	2,142	4.5
2003	48,887	(572)	(1.2)
2004	48,557	(330)	(0.7)
2005	49,377	820	1.7
2006	51,454	2,077	4.2
2007	50,203	(1,251)	(2.4)
2008	48,686	(1,517)	(3.0)
2009	45,478	(3,208)	(6.6)
55,000 50,000 45,000 40,000 35,000			
25,000			
20,000			
15,000			
5,000			
o			

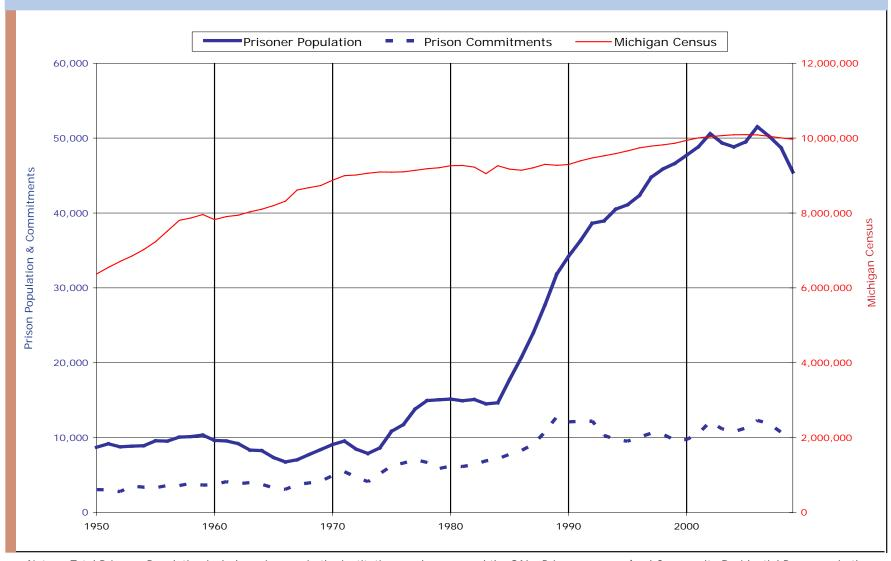
SOURCE: Prison Census Reports

Total Prisoner Population, Prison Commitments and Michigan Census: 1950 - 2009

	Total Prisoner	Prison Commitments	Michigan
Year	Population*	(Incl. Add. Sentence Imposed)	Census
	· ·		
1950	8,727	3,061	6,371,766
1951	9,176	3,041	6,545,000
1952	8,774	2,779	6,708,000
1953	8,870	3,530	6,852,000
1954	8,912	3,386	7,024,000
1955	9,571	3,270	7,236,000
1956	9,547	3,601	7,516,000
1957	10,071	3,588	7,803,000
1958	10,138	3,890	7,866,000
1959	10,334	3,667	7,960,000
1960	9,622	3,706	7,823,194
1961	9,550	4,123	7,903,000
1962	9,197	3,832	7,939,000
1963	8,338	3,990	8,030,000
1964	8,264	3,741	8,100,000
1965	7,345	3,280	8,199,283
1966	6,754	3,088	
1967	i		8,314,070
	7,037	3,719	8,615,000
1968	7,743	3,950	8,675,000
1969	8,409	4,169	8,734,000
1970	9,079	4,907	8,875,083
1971	9,547	5,446	8,996,000
1972	8,471	4,734	9,013,475
1973	7,874	4,114	9,061,000
1974	8,630	5,172	9,094,000
1975	10,855	6,218	9,092,000
1976	11,737	6,596	9,100,000
1977	13,824	7,071	9,138,000
1978	14,944	6,681	9,181,000
1979	15,063	5,843	9,207,000
1980	15,148	6,212	9,262,078
1981	14,923	6,138	9,270,000
1982	15,082	6,409	9,227,300
1983	14,508	6,897	9,050,282
1984	14,658	7,154	9,262,044
1985	i		
1986	17,744	7,767	9,170,000
	20,739	8,289	9,143,600
1987	23,977	9,092	9,205,800
1988	27,720	10,759	9,300,100
1989	31,834	12,760	9,273,300
1990	34,209	12,099	9,295,297 (actual)
1991	36,293	12,179	9,395,022
1992	38,628	12,191	9,470,323
1993	38,942	10,299	9,529,240
1994	40,501	9,751	9,584,481
1995	41,112	9,523	9,659,871
1996	42,349	10,047	9,739,184
1997	44,771	10,575	9,785,450
1998	45,879	10,433	9,820,231
1999	46,617	9,656	9,863,775
2000	47,718	9,743	9,938,444 (actual)
2001	48,849	10,498	10,004,341
2002	50,591	12,138	10,037,303
2002	49,357	11,167	10,065,881
2003	48,831	10,772	10,005,881
2005	· · · · · · · · · · · · · · · · · · ·		
	49,493	11,273	10,093,266
2006	51,515	12,283	10,083,878
2007	50,233	11,851	10,049,790
2008	48,713	10,678	10,003,422
2009	45,478	10,130	9,969,727

^{*}Total Prisoner Population includes prisoners in the institutions and camps, the SAI - Prison program (and Community Residential Programs in the relevant years). [Sources] Prisoner Population: Prisoner Census Report; Commitments: Corrections Management Information System (CMIS); Michigan Census: U.S. Census Bureau. The figure for Year 2000 reflects actual Census. Census figures since 2000 revised by the Census Bureau at http://factfinder.census.gov/servlet/GCTTable.

Trends in Prisoner Population, Prison Commitments and Michigan Census: 1950 - 2009



Notes: Total Prisoner Population includes prisoners in the institutions and camps and the SAI - Prison program (and Community Residential Programs in the relevant years). Prison Commitments include additional sentence imposed.

Sources: Prisoner Population: Prisoner Census Report; Commitments: Corrections Management Information System (CMIS); Michigan Census: U.S. Census Bureau at http://factfinder.census.gov/servlet/GCTTable

Page 1 of 23

rage rorzs																				
				ı	ı	ı	1						1					ı		
			TOTAL*	.5		1.5		2.5	3		4	4.5	5	10			25	>25		AVG
		ND TOTALS	45,478					1,703			1,740		2,650						4,987	8.4
	V	IOLATIONS	44,302	l .			5,776				1,733	879	2,635					2,014	4,961	8.5
		ATTEMPTS	798	49	165	135	211	42	32	29	7	6	15	30	16	18	8	9	26	3.2
Compiled Laws	Offense M	ax. Penalty																		
19.142 Sta	ate Property Violations	MISD ATTEMPTS	1	1																.2
28.2931 Sta	ate ID Card - False Application	on 5 ATTEMPTS	1			1														1.5
	ate ID Card - Alter/Forge Int Deliver/Possess 2 or More	ent 5 ATTEMPTS	1						1											3.0
28.729 Sex	ex Offender - Fail to Register	4 ATTEMPTS	177 4	5	40 4	65	46	9	5	1	6									1.5 .9
	ex Offender - Fail to Register and Offense	7 ATTEMPTS	27		7	12	3	1	1	1	2									1.6
28.7291C Sex	ex Offender - Fail to Register d Offense	10 ATTEMPTS	7		2	3 1	1		1											1.5 1.5
	ex Offender - Fail to Report 3	rd 4 ATTEMPTS	4		2	2														1.1
	V Code - Intent to Pass Ise Title	10 ATTEMPTS	5			1	1		1			1			1					4.8
	cense Documents/Plates Forç		1		1															1.0
	river's License-Forge Poss or More	5 ATTEMPTS	1		1															1.0
257.602A2 Pol	of Merce Flice Officer - Flee - 4th Degre Phicle Code	ee 2 ATTEMPTS	24		7	9	4	2		1	1									1.6
257.602A3-A Pol	olice Officer - Flee - 3rd Degraphicle Code	ee 5 ATTEMPTS	256 1	6	70	60 1	65	15	20	5	10	1	1	3						1.7 1.3
257.602A3 Pol	Hice Officer - Flee - 3rd Degraphicle Code		2				2													1.9
257.602A4-A Pol	Hice Officer - Flee - 2nd Degrehicle Code	ree 10 ATTEMPTS	86	1	8	6	27 1	3	12	5	5	4	6	9						3.0 2.0
257.602A5 Pol	Hice Officer - Flee - 1st Degre chicle Code	ee 15 ATTEMPTS	4									1		3						7.4
257.617 Fai	il to Stop at Accident - Serio		25	1	1	4	9	1	2	4	2		1							2.3
257.6173 Fai	il to Stop at Accident - At Fa		15					3	3			3	2	4						4.5
	perate - While Intoxicated	MISD ATTEMPTS	2			1										1				10.7
257.62510C Op	perate - OWI, 3rd Offense	1 ATTEMPTS	2				2													1.9

Page 2 of 23

Га	iye 2 01 2	3																				
							ı				ı			ı	ı	ı		ı	l			
		_		_	TOTAL*	.5	1	1.5	2	2.5		3.5	4	4.5	_	10	15		25	+	LIFE	AVG
		(GRAND TOTALS		45,478							981	l '	ı	2,650	l		2,578	ı	1		8.4
			VIOLATIONS		44,302				5,776	l	l	952	· .	l	2,635	l '	l '	2,560	l '	1 '	'	8.5
		255	ATTEMPTS		798	49	165	135	211	42	32	29	7	6	15	30	16	18	8	9	26	3.2
_	Compiled Law		Max. Penalty	_																-		
	257.6254	OWI - Cause Death	15		194			4	7	8		9	24	8	22	86	10	2		1	1	6.1
	257 / 2544	OWI Cours Dooth	ATTEMPTS	_	<u>3</u>				2		1	1			1							2.3
•	257.6254A	OWI - Cause Death	15 ATTEMPTS		5						'	1			1	2						4.6
	257.6254B	OWI - Cause Death to Eme	rgency 20		1						1											3.0
		Personnel	ATTEMPTS																			
1	257.6255-A	OWI - Cause Serious Injury	y 5 ATTEMPTS		61		2	13	20	4	4	7	1		3	5	2					2.9
	257.6255	OWI - Cause Incapacitating	g Injury 5 ATTEMPTS		1		1															1.0
	257.6256	OWI - Impaired, 3rd Felony	, 5		1								1									4.0
<u> </u>	257.6256D	OWI - Impaired w/Contr. S	ATTEMPTS ub. 5	-	872	6	142	236	292	66	73	23	21		7	5	1					1.8
1	257.0250D	3rd Offense	ATTEMPTS		872	0	142	236	1 292	00	/3	23	21		′)	'					1.8
	257.6257A2	OWI - w/Occupant Less Th			10		1	5	2		1				1							1.9
_		16, 2nd+ Offense	ATTEMPTS	_																		<u> </u>
	257.903	Motor Vehicle Code - False Certification	5 ATTEMPTS		1				1													1.9
	257.9041C	Operate - Allow Suspended/Re Denied to Operate, 2nd+ Offer			1		1															1.0
	257.9044	Operate - License Suspend	ed/ 15		17				1	4	1	1	1	1		6	1	1				6.0
	257.9045	Revoked/Denied Cause Deat Operate - License Suspended			7			2	3			1	1									2.1
	207 2224	Denied Cause Serious Injur	_	_	1								1									2.6
	287.3231	Animals - Dangerous Anima Cause Death	ATTEMPTS		'								'									3.6
1	287.3232	Animals - Dangerous Anima Cause Serious Injury	al 4 ATTEMPTS		1			1														1.5
-	324.20139	Hazardous Subs - Know Re False Statement [endanger			1	1																.5
-	324.31154	Water Resources Protection	Violation 5		1										1							5.0
	324.801764	Endangerment/Death	ATTEMPTS Death 15		2					1					_	1				-		5.3
		Marine Safety, OUIL Cause	ATTEMPTS																			
	328.2321	Funeral Contracts - Conver	sion 5 ATTEMPTS		1				1													1.7
	333.16294	Health Profession - Unauth Practice Felony	orized 4 ATTEMPTS		1			1														1.2
		Tractice Felolity										Ь					Ь					

Page 3 of 23

rage 3 or 23																		
			ı	ı										1 1				
	TOTAL*	.5	1	1.5	2	2.5	3	3.5	4	4.5	5	10	15		25	>25	LIFE	AVG
GRAND TOTALS	45,478		2,279			1,703			1,740					2,578			4,987	8.4
VIOLATIONS	44,302		2,114				2,617		1,733	879	2,635					2,014	4,961	8.5
ATTEMPTS	798	49	165	135	211	42	32	29	7	6	15	30	16	18	8	9	26	3.2
Compiled Laws Offense Max. Penalty																		
333.17766C1 Contr. Sub - Ephedrine/Pseudo- 2 ephedrine Poss Over 12 Grams ATTEMPTS	1			1														1.2
333.5210 AIDS - Sexual Penetration with 4 Uninformed Partner ATTEMPTS	4		1						3									3.2
333.73413 Contr. Sub - Imitation Mfg/ 2 Distribution ATTEMPTS	9	3	1	2	2		1											1.2
333.74012A Contr. Sub - Delivery/Manufacture LIFE (Narcotic or Cocaine) ATTEMPTS	3																3	
333.74012A1 Contr. Sub - Del/Mfg (Narc. or LIFE Cocaine) 1,000 or More Grams ATTEMPTS	203					1	2		3		4	36	34	33 1	10	10	70	14.7 21.3
333.74012A2 Contr. Sub - Del/Mfg (Narc. or 30	171						3		6	4	3	59	38	_	4	<u> </u>	1	12.9
Cocaine) 450 - 999 Grams ATTEMPTS						40	4.0	4.	0.0	40	40	057						
333.74012A3 Contr. Sub - Del/Mfg (Narc. or 20 Cocaine) 50 - 449 Grams ATTEMPTS	530		5	7 1	23 2	12	41 1	16	30	49	49	257	31	5	2		3	6.5 2.1
333.74012A4 Contr. Sub - Del/Mfg (Narc. or 20 Cocaine) Under 50 Grams ATTEMPTS	1,046 58	9 7	158 36	161 4	275 7	95 1	112 1	34	67	9	52	60 1	10 1		2		1	2.6 1.3
333.74012B-A Contr. Sub - Del/Mfg (Schedules 7	45	1	10	8	18	1	4	2				1						1.9
1-3), Except Marijuana ATTEMPTS 333.74012B1 Contr. Sub - Del/Mfg Meth/Ecstasy 20	207	1	1	2	15	12	31	9	12	35	20	63	6					4.7
<u>Ecstasy</u> ATTEMPTS	4		1		1	1						1						3.3
333.74012C-A Contr. Sub - Del/Mfg (Schedule 4) 4 ATTEMPTS	4		1		2		1											1.8
333.74012D1 Contr. Sub - Del/Mfg 45 or More 15 Kilograms Marijuana ATTEMPTS	15 1		1	2	3		2	1 1	2			4						3.4 3.3
333.74012D2 Contr. Sub - Del/Mfg 5 - < 45 7 Kilograms Marijuana ATTEMPTS	13		3	5	1	1	1		1		1							1.9
333.74012D3 Contr. Sub - Del/Mfg Marijuana 4 ATTEMPTS	205 4	9	49 2	49	63	18	13		4									1.6 .6
333.74012F Prescription Forms - Del/Mfg/Intent 7 ATTEMPTS	4	_	_		3		1											2.1
333.7401A Contr. Sub - Delivery to Commit 20 Criminal Sexual Conduct ATTEMPTS	1									1								4.3
333.7401C2A Contr. Sub - Operate/Maintain 10 A Lab ATTEMPTS	16 1		1	3	5 1	2					3	1	1					3.4 1.9
333.7401C2B Contr. Sub - Operate/Maintain Lab 20 Near Minor ATTEMPTS	5								1	1		3						5.7
333.7401C2C Contr. Sub - Operate/Maintain Lab 20 Involve Hazardous Waste ATTEMPTS	20						4	1		1	4	9		1				6.0

Page 4 of 23

		GRAN	ID TOTALS
		VI	OLATIONS
			ATTEMPTS
	Compiled Laws	Offense Ma	ax. Penalty
	333.7401C2D	Contr. Sub - Operate/Maintain Lab Near Specified Places	20 ATTEMPTS
	333.7401C2E	Contr. Sub - Operate/Maintain Lab Involve Firearm	25 ATTEMPTS
	333.7401C2F	Contr. Sub - Operate/Maintain Lab Involve Meth	20 ATTEMPTS
Ì	333.74022B	Contr. Sub - Create/Del/Counterfe Sub (Schedules 1-3)	eit 5 ATTEMPTS
	333.74022D	Contr. Sub - Create/Del/Counterfe Sub (Schedule 5)	eit 2 ATTEMPTS
	333.74022E	Contr. Sub - Create/Del/Analogu	
	333.7403	Contr. Sub - Possession	LIFE ATTEMPTS
	333.74032A1	Contr. Sub - Poss (Narcotic /Cocair 1,000 or More Grams	ne) LIFE ATTEMPTS
	333.74032A2	Contr. Sub - Poss (Narcotic/Cocair 450 - 999 Grams	ne) 30 ATTEMPTS
	333.74032A3	Contr. Sub - Poss (Narcotic/Cocair 50 - 449 Grams	ne) 20 ATTEMPTS
	333.74032A4	Contr. Sub - Poss (Narcotic/Cocair 25 - 49 Grams	ne) 4 ATTEMPTS
	333.74032A5	Contr. Sub - Poss (Narcotic/Cocair Under 25 Grams	ne) 4 ATTEMPTS
	333.74032B-A	Contr. Sub - Poss Analogues or Schedules 1-4	2 ATTEMPTS
	333.74032B1	Contr. Sub - Poss Meth/Ecstasy	10 ATTEMPTS
	333.74032D	Contr. Sub - Poss Marijuana	1 ATTEMPTS
	333.74042A	Contr. Sub - Use (Narcotic/Coo Meth/Ecstasy)	caine/ 1
	333.74042D	Contr. Sub - Use of Marijuana	MISD ATTEMPTS
	333.7405D	Contr. Sub - Maintain a Drug Hou	se 2 ATTEMPTS
	333.74071C	Contr. Sub - Obtain by Fraud	4 ATTEMPTS

TOTAL #	_	١ .								_					l	l	43.40
TOTAL* 45,478	.5 250					3 2,649	3.5	4 1,740	4.5 885						>25	LIFE 4 987	AVG 8.4
44,302						2,617		1,733							2,014		8.5
798	49	165	135		l .		29		6		30	16			I .	26	3.2
20						2		2	2	2	11	1					6.3
3									2		1						5.5
223	1		1	18	l .	42	9	15	29	23	66	4					4.5
<u>2</u>					1					1	1						<u>4.4</u> 5.0
1				1													2.0
3							2	1									3.3
1						1											3.0
						· ·											
32				1			1				5	1	1	1		22	10.4
18								1		3	5	3	6				12.1
65				4		6	2	2	3	6	36	3	2			1	7.1
1					1												2.5
4		1		2				1									2.2
314	16	84	88	75	25			2		2	5						1.6
<u>2</u> 19	1	6	7	5		1		1									1.6 1.5
								·									
85	1	6	19	36	3	5	5	4		2	4						2.2
6 13	1	5	1 7	4	1												1.9
3		3															.8
1	1																.3
8		2	3	1		2											1.6
12		1	4	4	1	2											1.8

Page 5 of 23

Page 5 01 23																			
		_	ı		1	1									ı	ı	1		
		TOTAL*	.5		1.5	2	2.5	3	3.5	4	4.5		10	15		25		LIFE	AVG
	AND TOTALS	45,478				5,987				1,740		2,650					2,023		8.4
\	/IOLATIONS	44,302	ı	2,114	l .				952	1,733	879	2,635			l .	1,698	2,014		8.5
	ATTEMPTS	798	49	165	135	211	42	32	29	7	6	15	30	16	18	8	9	26	3.2
Compiled Laws Offense N	lax. Penalty																		<u> </u>
333.74071G Contr. Sub - Counterfeit Presc Form	ription 4 ATTEMPTS	1				1													1.9
333.7410 Contr. Sub - Deliver to Minor/Po on School Property	oss 60 ATTEMPTS	1											1						10.0
333.74101-A Contr. Sub - Deliver to Minor (Narcotic/Cocaine) < 50 Grams	40 ATTEMPTS	5											3	2					11.0
333.74101-D Contr. Sub - Deliver to Minor (Sched. 4 and Marijuana)	8 ATTEMPTS	2			1	1													1.7
333.74102-A Contr. Sub - Del School/Library F (Narc/Cocaine) < 50 Grams	Prop 60 ATTEMPTS	15		1		10		2	2										2.2
333.74103 Contr. Sub-Poss w/Int Del Schl/Lik (Narc/Cocaine) <50 Grams	orary 40 ATTEMPTS	2				2													2.0
333.7416 Contr. Sub - Induce Minor to Commit Felony	LIFE ATTEMPTS	2						1	1										3.2
400.602-B Fraud - Welfare (Fail to Inform \$500 or More	ATTEMPTS	1			1														1.2
400.606 Medicaid Fraud - Conspiracy	10 ATTEMPTS	1										1							5.0
432.2182 Gambling Activities - Felony Violations	10 ATTEMPTS	1	1																.5
436.17012 Alcohol - Sell/Furnish to Minor Cause Death	10 ATTEMPTS	1				1													2.0
445.65 Identity Theft	5 ATTEMPTS	44	2	12	8	14	1	4	1	2									1.7
445.67 Identity Theft - Obtain/Posses Transfer ID w/Intent	s/ 5 ATTEMPTS	10	2	2	2	3	1												1.4
451.501 Blue Sky Laws - Fraudulent Schemes/Statements	10 ATTEMPTS	1											1						6.7
451.601D Blue Sky Laws - Unregistered Investment Advisor	10 ATTEMPTS	1						1											3.0
500.45111 Insurance - Fraudulent Acts	4 ATTEMPTS	3			2	1													1.6
570.111010D1 Contractor - False Sworn Statemers \$20,000 or More	ents 10 ATTEMPTS	1				1													1.9
570.152 Contractor - Fraudulent Use of Contract Fund		1			1														1.1
722.675 Children - Distribute Obscene Matter to		1			1														1.3

Page 6 of 23

	GR	AND TOTALS
	<u> </u>	VIOLATIONS
		ATTEMPTS
Camanilad Laura	Officials	
Compiled Laws	Offense	Max. Penalty
750.10A	Sexually Delinquent Person	LIFE ATTEMPTS
750.110-A	B & E - Unoccupied Bldg. w/In	tent 10 ATTEMPTS
750.110-B	B & E - Occupied Bldg. w/Int	ent 15 ATTEMPTS
750.110	B & E - A Building w/Intent	15
		ATTEMPTS
750.110A2	Home Invasion - 1st Degree	20 ATTEMPTS
750.110A3	Home Invasion - 2nd Degree	e 15 ATTEMPTS
750.110A4	Home Invasion - 3rd Degree	5 ATTEMPTS
750.111	B & E - Entry w/o Breaking	5 ATTEMPTS
750.116	w/Intent Burglar's Tools - Possess	10 ATTEMPTS
750.117	Public Officer - Bribery	4
750.1227A	Witness - Bribe/Intimidate/Inte	
		ATTEMPTS
750.1227B	Witness - Bribe/Intimidate/Inte Max > 10 yrs	erfere 10 ATTEMPTS
750.1227C	Witness - Intimidate/Threate Kill or Injure	en to 15 ATTEMPTS
750.1228	Witness - Retaliate Against	10 ATTEMPTS
750.1313B2	Check - NSF \$100 - < \$500,	2
	3rd+ Offense	ATTEMPTS
750.1313C	Check - NSF \$500 or More	2 ATTEMPTS
750.131A	Check - No Account or	2
	Insufficient Funds	ATTEMPTS
750.131A1	Check - No Account	2 ATTEMPTS
750.131A2	Check - NSF - 3 Within 10 D	

TOTAL*	.5	1	1.5	2	2.5		3.5	4	4.5	5	10	15	20	25	>25	LIFE	AVG
45,478	250	2,279	2,906	5,987	1,703	2,649	981	1,740	885	2,650	7,922	3,854	2,578	1,706	2,023	4,987	8.4
44,302	201	2,114	2,771	5,776	1,661	2,617	952	1,733	879	2,635	7,892	3,838	2,560	1,698	2,014	4,961	8.5
798	49	165	135	211	42	32	29	7	6	15	30	16	18	8	9	26	3.2
11	1			1		3				1	4	1					5.7
9				2	1	2	1	1		1				1			5.5
1		1														\square	.8
20	1	1	1	1	1		1			4	6	1	2		1		8.1
896	7	104	114	219	66	127	28	55	6	60	78	6	13	3	7	3	3.4
62	4	104	12	219	3		20 1	55	0	60	/0	0	13	3	'	٥	1.4
1,570	3	19	20	77	55	103	25	86	90	156	708	154	52	15	6	1	7.0
31		8	5	7	5	1					5						2.6
1,422	8	66	71	219	165	230	60	152	42	141	234	25	7		1	1	3.8
32	1	5	7	12		3				3	1						2.1
159	2	27	43	45	15	15	6	5		1							1.8
6	1		2	2												\square	1.2
39		8	14	11		3					2					1	1.9
30		4	5	10	4	2			1	1			1	1		1	3.3
4	2	2	5	10	4				1	'			'	'		'	.7
1						1											2.7
9			5	2		1	1										1.8
9				1				1		6	1						4.6
1				1 2	1				- 1								1.9
13				2	1		3		1	2	4						4.5
2		1	1													$\vdash \vdash$	1.2
		'	'														1.2
1				1													2.0
7			5	1		1											1.6
																\vdash	
1			1														1.3
14		3	6	3		1		1								$\vdash\vdash\vdash$	1.6
14		3				'		'									1.0
1					1												2.1

Page 7 of 23

			TOTAL*	.5	1	1.5	2	2.5	3	3.5	4	4.5	5	10	15	20	25	>25	LIFE	AVG
	GF	RAND TOTALS	45,478	250	2,279	2,906	5,987	1,703	2,649	981	1,740	885	2,650	7,922	3,854	2,578	1,706			8.4
		VIOLATIONS	44,302				5,776			952	1,733		2,635					2,014	I .	8.5
		ATTEMPTS	798	49	165	135		42	32	29	7	6	15		16	l .	8	1 '		3.2
Compiled Law	s Offense	Max. Penalty		''					-								`			
750.136A	Torturing Children	10	1															1		30.0
750.136A	forturing Children	ATTEMPTS	'															'		30.0
750.136B	Child Abuse	15 ATTEMPTS	1												1					15.0
750.136B2	Child Abuse - 1st Degree	15 ATTEMPTS	128		3		6	4	10	4	13	3	20	52	4	2	1	1	1	6.4
7EO 12/P2	Child Abuse - 2nd Degree	ATTEMPTS 4	34	1	6	2 7	10	5	1	2	3			1						2.2
750.136B3	Child Abuse - 2nd Degree	ATTEMPTS	34	'	0	/	10	O.	ı		3			ı						2.1
750.136B4	Child Abuse - 3rd Degree	2 ATTEMPTS	10		1	3	3	1	1		1									1.9
750.145A-A	Children - Accost for Immora		43		3	9	19	6	3		3									2.0
	Purposes	ATTEMPTS	1			1														1.3
750.145A	Accost/Solicit Child for Immo Purposes	oral 1 ATTEMPTS	1						1											3.0
750.145BA	Children - Accost for Immora Purposes, 2nd+ Offense	al 10 ATTEMPTS	1			1														1.2
750.145C	Child Sexually Abusive Activ	ity 20 ATTEMPTS	1											1						8.0
750.145C2	Child Sexually Abusive Activ	ity 20 ATTEMPTS	160 1		5	7 1	11	8	21	1	2	5	15	60	22	3				6.5 1.5
750.145C3	Child Sexually Abusive Activity Promote or Distribute	ity, 7 ATTEMPTS	12		1	2	3		3	2			1							2.4
750.145C4-A	Child Sexually Abusive Mater		37		4	12	16	3	1		1									1.7
750.145D2C	Possess Computer/Internet - Comm w/	ATTEMPTS Other 4	1 2			1		2												1.3 2.5
730.143020	Plan Crime Max 2 - < 4 yrs	ATTEMPTS																		2.5
750.145D2D	Computer/Internet - Comm w/Plan Crime Max 4 - < 10 yrs		20	1	3	3	7		4	1	1									1.9
750.145D2E	Computer/Internet - Comm w/ Plan Crime Max 10 - < 15 yrs		4				1		1		1			1						3.7
750.145D2F	Computer/Internet - Comm w/r Plan Crime Max 15+ yrs		84		26	17	12	3	4		4	3	5	10						2.6
750.145N2	Vulnerable Adult Abuse - 2nd D	egree 4 ATTEMPTS	1						1											2.7
750.145N3	Vulnerable Adult Abuse - 3rd De	egree 2 ATTEMPTS	1		1															1.0
750.147B	Ethnic Intimidation	2 ATTEMPTS	2		1		1													1.5

Page 8 of 23

			TOTAL*	.5	1	1.5	2	2.5	3	3.5	4	4.5	5	10	15	20	25	>25	LIFE	AVG
	GRA	ND TOTALS	45,478	250	2,279	2,906	5,987	1,703	2,649	981	1,740	885	2,650	7,922	3,854	2,578	1,706			8.4
	V	/IOLATIONS	44,302				5,776			952	1,733		2,635					2,014		8.5
		ATTEMPTS	798	49	165	135		42	32	29	7	6	l .	ı		18	8	I .	26	3.2
Compiled Lav	vs Offense N	Max. Penalty							-								-			
750.157A	Compounding Offenses	5	6								1				2				3	10.3
750.157A	Compounding Offerises	ATTEMPTS	0								'				_				3	10.3
750.157B	Homicide - Solicitation of Muro	der LIFE	8												2			4	2	27.8
		ATTEMPTS																		1
750.157B2	Homicide - Solicitation of Murc		29					1		2	1	1	3	10	2	3	1	5		15.4
		ATTEMPTS	1						1											3.0
750.157C	Minors - Induce to Commit Fe		1																1	
750 45714		ATTEMPTS		.		- 10														
750.157N1	Financial Transaction Device -	4 ATTEMPTS	52 1	4	14	19	3	4	4		2		1	1						1.7
750.157N2	Steal/Retain w/o Consent Financial Transaction Device -	4	4		1	1	1		1											.9 1.8
730.137112	PossessFraudulent One	ATTEMPTS	4		'	'	'		'											1.0
750.157P	Financial Transaction Device -	4	9		3		2		4											1.9
	Possess w/Intent to Use/Sell	ATTEMPTS																		
750.157Q	Financial Transaction Device -	4	10		5	3	1		1											1.3
	Illegal Sale/Use	ATTEMPTS	1			1														1.2
750.157V	Financial Transaction Device -		1				1													1.7
	False ID	ATTEMPTS																		
750.158	Sodomy	15 ATTEMPTS	4		1	1		1		1										2.0
750.15911	Criminal Enterprise - Conduct	20 ATTEMPTS	94			2	1	3	4	4	7	10	13	33	14	2	1			7.0
750 15012	Criminal Enterprise -		1 2							1			1	1						3.2
750.15913	Racketeering Proceeds	20 ATTEMPTS	2										'	'						7.5
750.159I4-A	Criminal Enterprise - Conspira		6						3				1	2						5.6
730.1371471	oriminal Enterprise Conspira	ATTEMPTS											'	_						3.0
750.160	Dead Bodies - Disinterment	10	4				1						1	2						4.6
	and Mutilation	ATTEMPTS																		
750.161	Desertion/Abandon/Non-Supp	ort 3	1				1													2.0
		ATTEMPTS																		
750.165	Child Support - Fail to Pay	4 ATTEMPTS	57		10	20	16	8	2	1										1.6
750.174-B	Embezzle - Agent or Trustee	10	2				1	1												2.2
	Over \$100	ATTEMPTS	1				1													2.0
750.1744A	Embezzle - Agent or Trustee	5	19	1		8	6	2	1	1										1.7
	\$1,000 - < \$20,000	ATTEMPTS	1			1														1.3
750.1745A	Embezzle - Agent or Trustee	10	22			4	7	1	4				3	3						3.0
	\$20,000 - < \$50,000	ATTEMPTS	2				2													1.7

Page 9 of 23

			TOTAL*	.5	1	1.5	2	2.5	3	3.5	4	4.5	5	10	15	20	25	>25	LIFE	AVG
	GRA	AND TOTALS	45,478	250	2,279	2,906	5,987		2,649	981	1,740	885	2,650	7,922	3,854	2,578	1,706			8.4
	\	/IOLATIONS	44,302				5,776			952	1,733		2,635							8.5
		ATTEMPTS	798	1	165	1		42	32	29	7	6	l	l	l .	l	8	l	26	3.2
Compiled Law	vs Offense N	Max. Penalty																		
750.1745B	Embezzle - Agent or Trustee \$1, < \$20,000, 3rd+ Offense	000 - 10 ATTEMPTS	1											1						6.3
750.1746	Embezzle - \$50,000 - < \$100,0	000 15 ATTEMPTS	5				1		3				1							3.2
750.1747	Embezzle - \$100,000 or More	15 ATTEMPTS	12				1	3			4		3	1						3.9
750.174A4A	Embezzle - Vulnerable Adult \$1,000 - < \$20,000	5 ATTEMPTS	2		1									1						3.5
750.174A5A	Embezzle - Vulnerable Adult \$20,000 or More	10 ATTEMPTS	5			1	1	1			1		1							2.9
750.183-A	Escape - Aiding Prisoner - Feld	ony 7 ATTEMPTS	1						1											3.0
750.193	Escape - Prison	5 ATTEMPTS	29	1	6	4	9			1	2		1	3	1	1				3.4 1.4
750.1951	Escape - From Misdemeanor Jail Sentence	2 ATTEMPTS	1			1														1.1
750.1952	Escape - From Felony Jail Sente	ence 4 ATTEMPTS	19	1		9	5	2	2											1.8
750.197	Escape - Awaiting Trial	4 ATTEMPTS	1		1															1.0
750.1972	Escape - Awaiting Trial for Fel	ony 4 ATTEMPTS	10		1	1	2	2	2	1			1							2.5
750.197C-A	Assault of Prison Employee	4 ATTEMPTS	114 12	1	20 10	25 1	29	16	6	3	8	2	4							2.0 .9
750.197C	Escape - From Jail Through Viole or AssIt Prison Employee	ence 4 ATTEMPTS	46	1	13	ı	14	2	6	1	1	1	1	4						2.5 1.0
750.1993	Harboring Felons	4 ATTEMPTS	1			<u> </u>	1													1.7
750.199A	Bond - Abscond or Forfeit	4 ATTEMPTS	17			3	13				1									1.9
750.206	Explosives - Place w/Intent to Damage	25 ATTEMPTS	1											1						7.5
750.207	Explosives - Place Near Prope		3												1				2	15.0
750.2072B	Explosives - Place Near Prope Cause Property Damage		1												1					11.7
750.208	Explosives - Aid/Abet Placeme		2													1		1		26.5

Page 10 of 23

Page 10 01	20																			
				ı	ı	ı	1		ı				ı	ı	ı	1	ı	ı		
			TOTAL*	.5		1.5	2	2.5	3	3.5	4	4.5		10						AVG
		AND TOTALS	45,478						2,649		1,740		2,650			1 '		2,023		8.4
	\	/IOLATIONS	44,302	ı	2,114	l .		l .	2,617	952	1,733		2,635	ı	l .		1,698	2,014		8.5
		ATTEMPTS	798	49	165	135	211	42	32	29	7	6	15	30	16	18	8	9	26	3.2
Compiled Law	rs Offense N	Max. Penalty											_							
750.209	Explosives - Place w/Intent	LIFE ATTEMPTS	1											1						7.0
750.209A	Explosives - Poss w/Intent to Terrorize	10 ATTEMPTS	1						1											2.7
750.2102A	Explosives - Poss Bomb w/Unlawful Intent	15 ATTEMPTS	1			1														1.2
750.2102C	Explosives - Poss Bomb w/Unlaw Intent Cause Physical Injury	vful 25 ATTEMPTS	1												1					14.3
750.211A2A-A	Cocktail	ATTEMPTS	1			1														1.1
750.211A2A	Exposives - Mfg/Poss Explosiv Other w/Malicious Intent	e/ 15 ATTEMPTS	13		1			1	1	1			6	3						5.0
750.211A2B	Exposives - Mfg/Poss Molotov Cocktail/Other w/Prop Damage		6			1					1	1	1	2						4.8
750.211A2C	Exposives - Mfg/Poss Molotov Cocktail/Other w/Phys Injury		1												1					15.0
750.213	Extortion	20 ATTEMPTS	40		1		3	1	3		4		3	14	4	5	1	1		9.5 13.3
750.218-B	False Pretenses - Over \$100	10 ATTEMPTS	5			2							1	1				1		9.0
750.218	False Pretenses w/Intent to Defraud	10 ATTEMPTS	1				1													2.0
750.2184A	False Pretenses - \$1,000 - < \$20,000	5 ATTEMPTS	30		4	3	12	2	3	2	4									2.1
750.2184B	False Pretenses - \$200 - < \$1,000, 2nd Offense	5 ATTEMPTS	2		<u> </u>		1	1												2.1
750.2185A	False Pretenses - \$20,000 or More	10 ATTEMPTS	17		1	1	4	2	2	1	1		2	3						3.8
750.2185B	False Pretenses - \$1,000 - < \$20,000, 3rd+ Offense	10 ATTEMPTS	1											1						6.0
750.219AB	Telephone - Obtain Serv False		1	1																.5
750.2241-A	Weapons - Dangerous Weapo Misc.		2		1					1										2.1
750.224B	Weapons - Firearms, Short-Ba Shotgun/Rifle		13		4	1	4	1	2	1										1.8
750.224F	Weapons - Firearms, Poss by Fe		397 1	3	34	47 1	97	38	61	23	31	5	16	25	8		3	3	3	3.4 1.5

C - 28

2009 Total Prisoner Population by Minimum Term Distribution - All Offenses

Page 11 of 23

	GRAN	ID TOTALS
	VI	OLATIONS
		ATTEMPTS
Compiled Laws	Offense Ma	ıx. Penalty
750.226	Weapons - Dangerous Weapon, Carry w/Unlawful Intent	5 ATTEMPTS
750.227	Weapons - Carry Concealed	5 ATTEMPTS
750.227B-A	Weapons - Felony Firearm	2 ATTEMPTS
750.227B-B	Weapons - Felony Firearm, 2nd Offense	5 ATTEMPTS
750.227B-C	Weapons - Felony Firearm, 3rd Offense	10 ATTEMPTS
750.227B	Weapons - Felony Firearm	10 ATTEMPTS
750.227C	Weapons - Firearms, Poss Load in Vehicle	ed 2 ATTEMPTS
750.234A	Weapons - Firearms, Discharge from Vehicle	4 ATTEMPTS
750.234B	Weapons - Firearms, Discharge in/at Bldg.	4 ATTEMPTS
750.237A1	Weapon-Free School Zones, General Felony Violations	5 ATTEMPTS
750.240	Willfully Raise False Fire Alarm	1 ATTEMPTS
750.248	Forgery	14 ATTEMPTS
750.249	Utter & Publish	14 ATTEMPTS
750.250	Forge State Warrant	7 ATTEMPTS
750.251	Forge Bank Bills/Promissory Notes	7 ATTEMPTS
750.253	Utter & Publish - Counterfeit Bills/Notes	5 ATTEMPTS
750.254	Utter & Publish - Poss Counterfei Bank/State/Bills	
750.255	Counterfeiting - Possess Tools	10 ATTEMPTS
750.260	Counterfeiting - Coins/Poss 5 or More	LIFE ATTEMPTS

		ı	l													
TOTAL* 45,478	.5			2 5,987			3.5	4 1,740	4.5					>25 2,023		AVG 8.4
44,302				5,776				1,733						2,023		8.5
798	49	165	135	211	42		29	7	6	15	30	16		9	26	3.2
20		1	6	7	3		1			1					1	1.9
194	3	35	38	67	12	15	8	6		3	3	2	1		1	2.2
1,693				1,681						5	1				6	2.0
19				19												2.0
258										258						5.0
3 18										3	17				1	5.0 10.0
											.,				· ·	10.0
5				4						1						2.6
2			1												1	1.3
2				2												2.0
5			1	2	1	1										2.1
1				1												2.0
1					1											2.5
55		5	15	18	3	4	2	2		1	4	1				2.6
4		1	1	440	1	1										1.8
391 16	6 3	83 5	89 3	113 3	39 2	24		12	1	11	10	3				2.0 1.3
1						1										2.8
1						1										3.0
7		1	1	3	2											1.8
4		1	2	1												1.3
1					1											2.5
1				1												1.7

Page 12 of 23

raye 12 01																				
			TOTAL #	l _	l .								_	١					l	
	CDA	ND TOTALS	TOTAL* 45,478	.5	2,279	1.5	2	2.5 1,703	2,649	3.5	4 1,740	4.5	2,650			20 2,578	25	>25 2,023	4,987	AVG 8.4
		TOLATIONS	45,478		2,279						1,740		2,635					2,023		8.4
	V	ATTEMPTS	798	49	165	135	211	42	32	29	7	6	l .	l	l .	18	1,096	2,014	26	3.2
Compiled Lav	vs Offense M	lax. Penalty	/90	49	100	133	211	42	32	29	/	0	15	30	10	10	0	9	20	3.2
																				4.0
750.261	Counterfeiting - Coins/Poss Let Than 5	ATTEMPTS	2		1	1														1.2
750.285	Obtain Personal Identity Info v Permission	v/o 5 ATTEMPTS	3		1	1			1											1.8
750.316-A	Homicide - Murder 1st Degree Premeditated	, LIFE ATTEMPTS	904				1								1	1	1	2	898 3	21.1
750.316-B	Homicide - Felony Murder	LIFE	554													1		1	552	30.0
750.316-C	Homicide - Open Murder,	ATTEMPTS LIFE	207													3	5	10	189	34.4
750 247 D	Statutory Short Form	ATTEMPTS LIFE	1																1	
750.316-D	Homicide - Murder of Peace/ Corrections Officer	ATTEMPTS	'																ı	
750.316	Homicide	LIFE ATTEMPTS	1,754 11												1		3	6	1,744 11	29.9
750.317	Homicide - Murder 2nd Degree	LIFE ATTEMPTS	3,728 23				1		2	1	1		15	172 1	489 2	763 7	735 2	868 4	681 7	24.5 22.8
750.317A	Deliver Controlled Substance Cause Death	LIFE ATTEMPTS	15				1	2	2			1		4	3	1		1		9.4
750.321-A	Homicide - Manslaughter, Statutory Short Form	15 ATTEMPTS	204				3	5	9	2	10	10	29	108	19	6		3		8.0 3.0
750.321-C	Homicide - Manslaughter,	15 ATTEMPTS	109			2	3	1	4	2	7	3	15	54	14	4				7.6
750.321-E	Involuntary Homicide - Manslaughter with	15	64				2		4		9	2		35	4	3				7.4
750.321	Motor Vehicle Homicide - Manslaughter	ATTEMPTS 15	1 55	1					2	2	2		1 6	25	7	7		3		5.0 11.3
		ATTEMPTS														·				
750.322	Homicide - Willful Killing of Unborn Child	15 ATTEMPTS	1													1				20.0
750.324	Homicide - Negligent Homicide	e 2 ATTEMPTS	6		1	4					1									1.6
750.329	Homicide - Manslaughter, Deat by Weapon Aimed w/out Malice		16						2		4	1	1	8						5.9
750.329A	Suicide - Assisting	5 ATTEMPTS	1						1											3.0
750.335A	Indecent Exposure (Sexually Delinquent Person)	1 ATTEMPTS	15	1			3		2		1	1	1	6						4.4
750.335A2B	Aggravated Indecent Exposure		17		3	8	3		1				1	1						1.9 1.0

Page 13 of 23

Page 13 01.	23																			
				ı	I	ı	ı		1				I	ı	l	ı	ı	1		
			TOTAL*	.5		1.5	2	2.5	3	3.5	4	4.5		10	15	20	25			AVG
		ND TOTALS	45,478	l			5,987	'	2,649		1,740		2,650					2,023		8.4
	V	IOLATIONS	44,302	201	2,114				2,617	952	1,733		2,635	ı			ı	2,014		8.5
		ATTEMPTS	798	49	165	135	211	42	32	29	7	6	15	30	16	18	8	9	26	3.2
Compiled Law	rs Offense M	lax. Penalty																		—
750.335A2C	Indecent Exposure by Sexually Delinquent Person	/ LIFE ATTEMPTS	12				2	3	2				2	2	1					4.6
750.336	Indecent Liberties with Child (nl WM)	10 ATTEMPTS	1										1							5.0
750.338	Gross Indecency Between Male Commit/Procure	ATTEMPTS	4	1		1		1						1						2.8
750.338B	Gross Indecency Male and Fen Commit/Procure	nale, 5 ATTEMPTS	17 1			2	8 1	2	2	1			1		1					2.9 1.7
750.349	Kidnapping	LIFE ATTEMPTS	326 5			1	1 2		2		2	2	10	55	63 2	49	29	49 1	63	19.5 11.5
750.349A	Prisoner Taking a Hostage	LIFE ATTEMPTS	7											1	1	1		2	2	30.3
750.349B	Unlawful Imprisonment (restraint)	15 ATTEMPTS	48 2			1	4	4	3	3 1	5	3	5	11	6	1		1	1	7.6 2.7
750.350	Kidnapping - Child Enticement	LIFE ATTEMPTS	19 1			1		1		1	1	3	3	4		2	1	2	1	12.1 2.4
750.350A1	Kidnapping - Custodial Interferen	nce 1 ATTEMPTS	1		1															.7
750.3522B	Larceny By Conversion \$1,000 < \$20,000 3rd+ Offense		1			1														1.5
750.356	Larceny	10 ATTEMPTS	4		1				2						1					4.7
750.3562A	Larceny - \$20,000 or More	10 ATTEMPTS	13		1		6			2	2		1	1						2.9
750.3563A	Larceny - \$1,000 - < \$20,000	5 ATTEMPTS	55 1		10 1	15	17	4	6		2		1							1.8
750.3563B	Larceny - \$200 - < \$1,000, 2nd+ Offense	5 ATTEMPTS	4		1	1	1	1												1.7
750.356A-B	B & E - Vehicle Steal Property Over \$5	5 ATTEMPTS	3		1	1	1													1.5
750.356A	Larceny - From Motor Vehicle	10 ATTEMPTS	3					1	1									1		11.7
750.356A1	Larceny - From Motor Vehicle	5 ATTEMPTS	65	2	25	19	13	5			1									1.4
750.356A2C1	B & E - Vehicle Steal Property \$1,000 - < \$20,000	5 ATTEMPTS	5			3	1		1											1.9
750.356A2D1	B & E - Vehicle Steal Property \$20,000 or More	10 ATTEMPTS	1					1												2.3

Page 14 of 23

	GRA	ND TOTALS
	V	IOLATIONS
		ATTEMPTS
Compiled Laws	offense M	ax. Penalty
750.356A2D2	B & E - Vehicle Steal Prop \$1,0 < \$20,000, 3rd+ Offense	000 - 10 ATTEMPTS
750.356A3	B & E - Vehicle With Damage	5 ATTEMPTS
750.356AB	Larceny From Motor Vehicle Over \$5.00	5 ATTEMPTS
750.356C	Retail Fraud - 1st Degree	5 ATTEMPTS
750.357	Larceny from Person	10 ATTEMPTS
750.357B	Weapons - Firearms - Larceny	5 ATTEMPTS
750.360	Larceny in Building	4 ATTEMPTS
750.362	Larceny By Conversion	10 ATTEMPTS
750.3622A	Larceny by Conversion \$20,00 or More	0 10 ATTEMPTS
750.3623A	Larceny By Conversion \$1,000 < \$20,000	- 5 ATTEMPTS
750.362A	Fail to Return Rented Property Over \$100 (obsolete)	10 ATTEMPTS
750.3673A	Larceny - Trees and Shrubs \$1,000 - < \$20,000	5 ATTEMPTS
750.377A	Mal. Destr. Pers. Prop.	10 ATTEMPTS
750.377A1B1	Mal. Destr. Pers. Prop. \$1,000 - < \$20,000	5 ATTEMPTS
750.377A1B2	Mal. Destr. Pers. Prop. \$200 - < \$1,000, 2nd+ Offense	5 ATTEMPTS
750.377AA	Mal. Destr. Pers. Prop.	4 ATTEMPTS
750.377B	Mal. Destr. Fire/Police Prop.	4 ATTEMPTS
750.377C	School Bus - Intentional Dama	ige 5 ATTEMPTS
750.380	Mal. Destr. Bldg.	10 ATTEMPTS

TOTAL* 45,478	.5	1		2 5,987			3.5	4 1,740	4.5	5		15 3,854					AVG 8.4
45,478				5,776				1,740				3,838					8.4
798	49	165	135	211	42	32	29	7	6	15	30	16	18	8	2,014	26	3.2
7,0	77	100	133	211	72	52	2,		O	15		10	10		,	20	5.2
2							1	1									3.6
-								<u> </u>									0.0
65	4	20	16	13	2	7	1	2									1.6
2		1				1											2.0
1											1						7.0
301	3	78	80	67	27	23	5	17		1							1.7
1		, ,	1	0,						·							1.1
258	4	22	30	66	23	37	10	23	3	13	25	2					2.9
18	1	3	5	4	2	2	1										1.8
15		2	3	7	1	1					1						2.3
186	8	34	60	43	18	11	5	4		1	2						1.7
5	1	2	2	10						·	_						1.0
2				1										1			13.5
7		1		3		2			1								2.4
18		3	7	3		2		1			2						2.3
1												1					15.0
1			1														1.5
· '			'														1.5
1					1												2.5
31		7	9	8	3	2	2										1.7
1	1			1													.5 2.0
· '				1													2.0
2		1	1														1.2
64	4	13	19	14	3	6	2	3									1.7
2			1		1												1.8 1.5
<u>'</u>			'														1.0
1										1							5.0

Page 15 of 23

	GRAN	ND TOTALS
	VI	OLATIONS
		ATTEMPTS
Compiled Laws	Offense Ma	ax. Penalty
750.3802A	Mal. Destr. Bldg. \$20,000 or Mo	ore 10 ATTEMPTS
750.3803A	Mal. Destr. Bldg. \$1,000 - < \$20,000	5 ATTEMPTS
750.3803B	Mal. Destr. Bldg. \$200 - < \$1,000 2nd+ Offense	D, 5 ATTEMPTS
750.3804A	Mal. Destr. Bldg. \$200 - < \$1,00	0 1 ATTEMPTS
750.383A	MDOP - Utility Property	4 ATTEMPTS
750.397	Mayhem	10 ATTEMPTS
750.411A1A	False Report of a Misdemeanor	MISD ATTEMPTS
750.411A1B	False Report of a Felony	4 ATTEMPTS
750.411A2	False Bomb Threat	4 ATTEMPTS
750.411A3A	False Report/Threat of Bomb/ Harmful Device	4 ATTEMPTS
750.411H2B	Stalking a Minor	5 ATTEMPTS
750.4111	Stalking - Aggravated	5 ATTEMPTS
750.411I2B	Stalking a Minor - Aggravated	10 ATTEMPTS
750.413	Motor Vehicle - Unlawful Drive Away	5 ATTEMPTS
750.414	Motor Vehicle - Unlawful Use	2 ATTEMPTS
750.422-A	Perjury - Court Proceeding Capital Crime	LIFE ATTEMPTS
750.422-B	Perjury - Court Proceeding	15 ATTEMPTS
750.422	Perjury - Court Proceeding	LIFE ATTEMPTS
750.423	Perjury - Other Than Court Proceeding	15 ATTEMPTS

		_															
TOTAL*	.5	1	1.5	2	2.5	3	3.5	4	4.5	5	10	15	20	25	>25	LIFE	AVG
45,478	250	2,279		5,987			981	1,740	885	2,650	7,922	3,854	2,578	1,706	2,023	4,987	8.4
44,302	201	2,114	2,771	5,776	1,661	2,617	952	1,733	879	2,635	7,892	3,838	2,560	1,698	2,014	4,961	8.5
798	49	165	135	211	42	32	29	7	6	15	30	16	18	8	9	26	3.2
1			1														1.5
1				1													1.7
18		3	4	7	1	1		1			1						2.1
1				1													1.7
'				'													1.7
1	1																.5
8		2	1	2	2			1									1.9
1 2		1		1							1						1.0 4.9
				'							'						4.7
1	1																.3
14	1	2	1	6		2		2									1.9
2		2			1						1						1.0 6.2
					'						1						0.2
2				2													1.8
5		1	1	2							1						3.2
103	1	10	21	22	11	7	5	7		3	4	3			1		2.8
2	1	18	21 2	22	11	/	5	/		3	4	3			1		1.3
4				3		1											2.2
243	1	45	63	76	17	15	6	7	3	4	5					1	1.9
5		2							1								1.7
19	2	6	7	3	1												1.2
3											2	1					8.5
7			1		1	1	1		1	2							3.5
1			1														1.3
4 1					1	1 1				1					1		10.1 3.0
1											1						9.0
`I																	7.5

Page 16 of 23

rage re er																				
			TOTAL*	.5	1	1.5	2	2.5	3	3.5	4	4.5	5	10	15	20	25	>25	LIFE	AVG
	GRA	ND TOTALS	45,478				5,987		2,649		1,740		2,650	-		_				8.4
	V	/IOLATIONS	44,302				5,776				1,733		2,635							8.5
		ATTEMPTS	798	49	1	1	I	42	32	29	7	6			16		8	l	26	3.2
Compiled Law	vs Offense M	lax. Penalty																		
750.424	Perjury - Subornation	15	1											1						10.0
750.424	religing - Subornation	ATTEMPTS												· '						10.0
750.425-B	Perjury - Incite/Procure, Court	t 5	4		1	1			1					1						3.8
	Proceeding	ATTEMPTS																		
750.4362A	Poison - Food/Drink/Medicine/		4				2				1			1						4.0
	Water Supply	ATTEMPTS																		<u> </u>
750.451-D	Prostitution - 3rd+ Offense	2 ATTEMPTS	14	1	10	2	1													1.0
750.452	Prostitution - Keeping House of		1					1												2.5
750.455		ATTEMPTS																		F 0
750.455	Prostitution - Pandering	20 ATTEMPTS	5				1		1					3						5.8
750.457	Prostitution - Accept Earnings	20	1		1															1.0
		ATTEMPTS																		l
750.459	Prostitution - Transport Female	e 20	6						3						2		1			9.8
	(perhaps compel)	ATTEMPTS																		—
750.479-B	Police Officer/Public Officer - Resist/Obstruct	2 ATTEMPTS	11	1	1	4	2	1	1	1										1.7
750.4792	Public Officer - Assault/Obstru	ct 2 ATTEMPTS	2		1	1														1.2
750.479A2	Police Officer - Flee (Penal Cod		16			8	2	5	1											1.7
	4th Degree	ATTEMPTS																		l
750.479A3	Police Officer - Flee (Penal Cod		104		3	24	27	12	16	2	6	3	4	7						2.6
	3rd Degree	ATTEMPTS																		—
750.479A4-A	Police Officer - Flee (Penal Coo	de) 10 ATTEMPTS	29				5	3	1	1	6	1	3	6	2	1				5.4
750.479A4	2nd Degree Police Officer - Flee (Penal Cod																	_		
750.479A4	2nd Offense	ATTEMPTS	1											1						8.0
750.479A5-A	Police Officer - Flee (Penal Cod		1						1											3.0
700117771071	1st Degree	ATTEMPTS																		1
750.479A5	Police Officer - Flee (Penal Cod	de) 15	1												1					15.0
	Serious Injury	ATTEMPTS																		
750.479B1	Peace Officer - Disarm Non-Fire	arm 4 ATTEMPTS	1								1									4.0
750.479B2	Peace Officer - Disarm Firearm	n 10	9				2				2		1	2	1				1	5.5
		ATTEMPTS	2				1			1										2.4
750.483A2B	Interfere w/Crime Report Thre Kill/Injure	eat to 10 ATTEMPTS	5				1		1		1		1	1						4.0

Page 17 of 23

			TOTAL*	.5	1	1.5	2	2.5	3	3.5	4	4.5	5	10	15	20	25	>25	LIFE	AVG
	GRA	AND TOTALS	45100	250	2279	2906	5987	1703	2649	981	1740	885	2650	7922	3854	2578	1706	2023	4987	8.4
	,	/IOLATIONS	44302	201	2114	2771	5776	1661	2617	952	1733	879	2635	7892	3838	2560	1698	2014	4961	8.5
		ATTEMPTS	798	49	165	135	211	42	32	29	7	6	l	30	16	18	8	9	26	3.2
Compiled Law	rs Offense M	Max. Penalty	, , ,	''					02			Ū						,		0.2
<u> </u>			1				\vdash							1						0.0
750.483A4B	Interfere w/Police Investigation	on 10 ATTEMPTS	1			1								'						9.0 1.3
750.483A6A	Threat to Kill/Injure Tamper w/Evidence	4	1			- '	1													1.9
730.463A0A	lamper w/Evidence	ATTEMPTS					'													1.7
750.49-A	Animals - Fighting	4	1				1													2.0
700.1771	7g	ATTEMPTS																		
750.49-C	Animals - Fighting, Possess	4	1			1														1.5
	Equipment	ATTEMPTS																		
750.492A1A	Medical Records - False Info o		1			1														1.4
	Chart by Health Care Provide																			
750.502D	Anhydrous Ammonia Containe	er, 4	2			1	1													1.7
	Unauthorized Tampering	ATTEMPTS																		
750.505-A	Obstruction of Justice	5 ATTEMPTS	3								1		1	1						5.0
750.505-B	Accessory After the Fact to Feld	ony 5 ATTEMPTS	10			2	3	1	2				1		1					3.4
750.505	Common Law Offenses	5 ATTEMPTS	2															2		35.0
750.50B	Animals - Kill/Torture	4 ATTEMPTS	3			1	1	1												1.9
750.520	Rape	LIFE ATTEMPTS	18											1	1		1	2	13	35.3
750.520B	CSC - 1st Degree - Multiple	LIFE	1,213				1	2	3	4	6	5	16	191	233	200	144	226	182	20.8
700.0200	Variables	ATTEMPTS	8				'	1	1			O		.,,	200	2	2		2	15.5
750.520B1A	CSC - 1st Degree - Person	LIFE	1,772		3	1	15	18	30	27	29	17	76	490	441	267	155	136	67	14.4
	Under 13	ATTEMPTS	11			1	4		1	3				1	1					4.2
750.520B1B	CSC - 1st Degree - Relationsh		426			1	3	1	2	3	4	6	23	109	133	64	39	29	9	14.2
		ATTEMPTS	1													1				20.0
750.520B1C	CSC - 1st Degree - During Fe		145				1		1		1	1	1	20	32	17	16	40	15	22.3
		ATTEMPTS	2				1								1					8.5
750.520B1D	CSC - 1st Degree - Accomplic	es LIFE ATTEMPTS	55						1				3	11	13	9	5	10	3	18.5
750.520B1E	CSC - 1st Degree - Weapon Us		216					1		1	1	1	2	27	50	42	24	46	21	20.9
		ATTEMPTS	4											1			1	2		26.2
750.520B1F	CSC - 1st Degree - Personal Inj	ury LIFE	258		1			1	3		2	1	4	44	56	49	46	38	13	19.2
		ATTEMPTS	4				\vdash	1		2				1						4.7
750.520B1G	CSC - 1st Degree - Injury to Incap. Victim	LIFE ATTEMPTS	6										1	1	2	1	1			14.1

Page 18 of 23

Page 18 01	23																			
			1																	
			TOTAL*	.5	1	1.5	2	2.5	3	3.5	4	4.5	5	10	15	20	25	_		AVG
	GRAND TOTAL		45,478		2,279			1,703	,		1,740		2,650					2,023		8.4
	VIOLATION	5	44,302	201	2,114	2,771	5,776	1,661	2,617	952	1,733	879	2,635	7,892	3,838	2,560	1,698	2,014	4,961	8.5
	ATTEMPT	5	798	49	165	135	211	42	32	29	7	6	15	30	16	18	8	9	26	3.2
Compiled Lav	vs Offense Max. Penalt	/																		
750.520B1H	CSC - 1st Degree - Mentally LIF Disabled Relationship ATTEMPT		17						1				1	4	3	5		3		15.6
750.520B2B	CSC - 1st Degree - Person < 13, LIF Defendant 17 yrs. or Older ATTEMPT		44					1					1	4	4	3	26	5		22.9
750.520B2C	CSC - 1st Degree - Person < 13, LIF Defendant 17 yrs. or Older, 2nd ATTEMPT		2																2	
750.520C	CSC - 2nd Degree - Multiple 1 Variables ATTEMPT	5	310 6	1	10	10 1	38 4	12	28	14 1	30	9	47	84	20	5	2			5.5 2.1
750.520C1A	CSC - 2nd Degree - Person 1 Under 13 ATTEMPT		1,272	1	33 4	50	149 12	67 1	144 1	50	90	15	196 1	400	57	19		1		5.3
750.520C1B	CSC - 2nd Degree - Relationship 1	_	26 206		3	14	24	6	33	2 10	17	2	32	60	3	1			1	2.3 4.6
	ATTEMPT		6			2	3			1										2.0
750.520C1C	CSC - 2nd Degree - During Felony 1 ATTEMPT		19		1	1		2	4	1	1		1	8						4.5
750.520C1D	CSC - 2nd Degree - Accomplices 1 ATTEMPT		10 1		1	1	2		1	1	1			4						4.3 1.0
750.520C1E	CSC - 2nd Degree - Weapon Used 1 ATTEMPT		12	1		1	2			1	1		1	4		1				5.5
750.520C1F	CSC - 2nd Degree - Personal 1 Injury ATTEMPT		71 4		1	3 2	8	3	6 1	3	10	2	13	16	2	3		1		5.8 4.4
750.520C1G	CSC - 2nd Degree - Injury 1 to Incap. Victim ATTEMPT		6				1	2	1				1	1						3.8
750.520C1H	CSC - 2nd Degree - Mentally 1 Disabled Relationship ATTEMPT		14			2	2		2	2	2		1	2	1					4.1
750.520C1I	CSC - 2nd Degree - State Prisoner 1 ATTEMPT		1								1									3.6
750.520C1K	CSC - 2nd Degree - County 1 Prisoner ATTEMPT		4			1			2	1	1									2.7 3.3
750.520C1L	CSC - 2nd Degree - Detained 1	5	2				1			1										2.6
750.520C2B	CSC - 2nd Degree - Person < 13, 1	5	52		2	1	3	6	7		3	1	10	18			1			5.3
750.520D	Defendant 17 yrs. or Older ATTEMPT CSC - 3rd Degree - Multiple 1	_	2 446		17	12	27	17	42	1 8	25	16	50	183	35	7	3	3	1	2.6 6.6
730.3200	Variables ATTEMPT		15		1	4	7	2	42	°	23	10	30	103	33	'	3		'	2.3
750.520D1A	CSC - 3rd Degree - Person 13-15 1		1,035		26	41	75	39	105	30	79	50	127	408	41	13			1	5.5
	ATTEMPT		72		5	17	36	5	4	4	1									1.9
750.520D1B	CSC - 3rd Degree - Force/Coercion 1		445		3	12	28	14	32	10	36	12	62	183	39	9	3	2		6.8
	ATTEMPT		16		3	5	3	2	2					1						2.3

		GRA	ND TOTALS
		\	/IOLATIONS
		•	ATTEMPTS
	Compiled Laws	Offense N	Max. Penalty
ľ	750.520D1C	CSC - 3rd Degree - Incapacita	ited 15
	750.520DTC	Victim	ATTEMPTS
	750.520D1D	CSC - 3rd Degree - Incest	15 ATTEMPTS
	750.520D1E	CSC - 3rd Degree - Student	15
	730.320DTL	16 < 18	ATTEMPTS
	750.520E	CSC - 4th Degree - Multiple	2
		Variables	ATTEMPTS
	750.520E1A-A	CSC - 4th Degree - Victim 13-	-16 2 ATTEMPTS
	750.520E1A	CSC - 4th Degree - Force/Coerc	
			ATTEMPTS
	750.520E1B	CSC - 4th Degree - Incapacitate Victim	ed 2 ATTEMPTS
	750.520E1G	CSC - 4th Degree - Incest	2
	750.520210		ATTEMPTS
	750.520F	CSC - 2nd+ Offense	LIFE ATTEMPTS
	750.520G	CSC - Assault w/Intent to Comm	nit 10
		Sexual Penetration	ATTEMPTS
	750.520G1	CSC - Assault w/Intent to Con	nmit 10
		Sexual Penetration	ATTEMPTS
	750.520G2	CSC - 2nd Degree Assault	5
			ATTEMPTS
	750.529	Robbery - Armed	LIFE
	750 5004	0 1 11	ATTEMPTS
	750.529A	Carjacking	LIFE ATTEMPTS
	750.530	Robbery - Unarmed	15
			ATTEMPTS
	750.531-A	Bank Robbery	LIFE ATTEMPTS
	750.531-B	Safe Breaking	LIFE
		3	ATTEMPTS
	750.531	Bank Robbery/Safe Breaking	LIFE
			ATTEMPTS
	750.535-A	Stolen Property - Rec & Conc	5
		Over \$100 (obsolete)	ATTEMPTS

TOTAL*	.5	1	1.5	2	2.5	3	3.5	4	4.5	5	10	15	20	25	>25	LIFE	AVG
45,478	250	2,279	2,906	5,987	1,703	2,649	981	1,740	885	2,650	7,922	3,854	2,578	1,706	2,023	4,987	8.4
44,302	201	2,114	2,771	5,776	1,661	2,617	952	1,733	879	2,635	7,892	3,838	2,560	1,698	2,014	4,961	8.5
798	49	165	135	211	42	32	29	7	6	15	30	16	18	8	9	26	3.2
70		5	3	10	2	5	2	2	4	7	23	6	1				5.8
3				1	1	1											2.4
94		1	2	3	4	9	12	3	3	12	43	2					5.9
2			1	1													1.7
4		1			1	1					1						4.1
14		5	4	1	2	1					1						2.1
14			7	'		'					'						2.1
35	2	4	20	3	2		1	1		1	1						1.7
50	3	4	26	6	4	2	1	1			3						1.8
6			4		1		1										1.8
3			3												_		1.3
ĭ																	1.0
17		1	1							4	7	2	2				9.0
8			1	1						3	2	1					5.8
401		9	45	94	28	49	26	30	7	40	67	2		2	2		3.6
5		9	1 1	2	20	1	1	30	,	40	07	_		_	_		2.2
80		7	11	27	15	9	7	1		2						1	2.1
4,304		9	13	83	92	157	111	129	193	256	1,362	872	422	201	234	170	11.5
29		3	1	7		2	1		2	1	4	3	1	2	1	1	8.4
548		1		20	18	27	30	34	29	50	190	96	28	12	9	4	8.6
10 1,099	4	1 45	1 52	1 143	97	159	39	142	3 36	1 117	203	34	17	2	4	5	4.2 4.5
1,099	4	45	2	3	7/	109	37	142	30	2	203	34	'/				3.9
201		3	5	16	8	18	7	11	4	20	67	18	15	4	4	1	7.8
3								1		1			1				9.1
87			4	6	5	13	4	6		12	20	11	4		2		6.6
1											1						9.5
22								2		2		4	5	4	1	4	16.8
12		2	1	2		5	1				1						2.9
12			'	1 1			'				'						2.9
' '																	2.0

Page 20 of 23

rage 20 01	20																			
				_	Ι.		_		_				l _					l		
	0.54		TOTAL*	.5		1.5	2	2.5	3	3.5	4	4.5			15	20	25			AVG
		ND TOTALS	45,478		2,279						1,740			7,922		2,578		2,023	4,987	8.4
	V	/IOLATIONS	44,302	l .	2,114	l .					1,733		I .	7,892				2,014		8.5
		ATTEMPTS	798	49	165	135	211	42	32	29	7	6	15	30	16	18	8	9	26	3.2
Compiled Laws	s Offense M	lax. Penalty																		<u> </u>
750.535	Stolen Property - Rec & Conc	10 ATTEMPTS	4								1				1			1	1	16.0
750.5352A	Stolen Property - Rec & Conc \$20,000 or More	10 ATTEMPTS	29 1		5	2 1	10	1	2		2		1	5	1					3.5 1.5
750.5352B	Stolen Property - Rec & Conc \$1,0 < \$20,000, 3rd+ Offense	000 - 10 ATTEMPTS	3				2		1											2.3
750.5353A	Stolen Property - Rec & Conc \$1,000 - < \$20,000	5 ATTEMPTS	110 2	1	21	34 1	33	10	6	2	1		1	1						1.7 2.5
750.5353B	Stolen Property - Rec & Conc \$2 < \$1,000, 2nd+ Offense	200 - 5 ATTEMPTS	1								1									4.0
750.5355	Rec & Conc Stolen Property Under \$200	MISD ATTEMPTS	1											1						6.0
750.5357	Stolen Property - Rec & Conc Motor Vehicle	5 ATTEMPTS	242	9	107	46 3	48 2	8	11	7	4	1		1						1.5 1.3
750.535A	Motor Vehicles - Operate a Chop Shop	10 ATTEMPTS	2	·					1						1					9.0
750.535A2	Motor Vehicles - Operate a Chop Shop	10 ATTEMPTS	8 2		4 2	2			1		1									1.7 1.0
750.535B	Weapons - Firearms - Receive & Conceal		44		4	7	14	5	8		4		2							2.3
750.539D	Eavesdropping - Install/Use	2 ATTEMPTS	2			1	1													1.7
750.539D3B	Eavesdropping - Dist/Dissemin		1				1													2.0
750.539J2A1	Transmit Recording/Image Surveil Unclothed Person	2 ATTEMPTS	2			1	1													1.5
750.539J2B	Capture/Distribute Image of Unclothed Person	5 ATTEMPTS	5			2		2					1							2.5
750.540	Telephone - Tap/Cut Lines	2 ATTEMPTS	1				1													2.0
750.5405A	Interfer w/Electronic Communications	2 ATTEMPTS	8		1	5	2													1.4
750.5405B	Interfer w/Electronic Communica Cause Injury/Death	tions 4 ATTEMPTS	5 1		1	2	2													1.4 1.0
750.543M	False Report or Threat of Terrori	sm 20 ATTEMPTS	7						1	1	1		1	3						5.5
750.72-A	Arson - Dwelling House	20 ATTEMPTS	152 5		3	1	9	3	15	2 1	7	18	21	54 1	14	4		1		6.5 3.2

	GRAN	ID TOTALS
	VI	OLATIONS
		ATTEMPTS
Compiled Laws	Offense Ma	ax. Penalty
750.72-B	Arson - Dwelling House Curtilag	ge 20 ATTEMPTS
750.72	Arson - Dwelling House/Curtilag	ge 20 ATTEMPTS
750.73	Arson - Real Property	10 ATTEMPTS
750.741C1	Arson - Pers. Prop. \$1,000 - < \$20,000	5 ATTEMPTS
750.741D1	Arson - Pers. Prop. \$20,000 or More	10 ATTEMPTS
750.74B	Arson - Pers. Prop. Over \$50	4 ATTEMPTS
750.75	Arson - Insured Property	10 ATTEMPTS
750.77-B	Arson - Prepare to Burn Real/ Pers. Prop. Over \$50	4 ATTEMPTS
750.771C1	Arson - Prepare to Burn Prop. \$1,000 - < \$20,000	5 ATTEMPTS
750.771D1	Arson - Prepare to Burn Prop. \$20,000 or More	10 ATTEMPTS
750.814	Domestic Violence, 3rd Offense	2 ATTEMPTS
750.81A	Asslt - Aggravated	1 ATTEMPTS
750.81A2	Domestic Violence - Aggravated	d 1 ATTEMPTS
750.81A3	Domestic Violence - Aggravated 2nd Offense	d 2 ATTEMPTS
750.81C2	Asslt/Battery of DHS Employee	2 ATTEMPTS
750.81D1	Police Officer - AssIt/Resist/ Obstruct	2 ATTEMPTS
750.81D2	Police Officer - AssIt/Resist/	4 ATTEMPTS
750.81D3	Obstruct Cause Injury Police Officer - Asslt/Resist/	15
750.82	Obstruct Serious Impairment Felonious Assault	ATTEMPTS 4 ATTEMPTS
		WILLIAL IS

TOTAL*	.5	1	1.5	2	2.5	3	3.5	4	4.5							LIFE	AVG
45,478	250	2,279	2,906	5,987	1,703	2,649	981	1,740	885	2,650	7,922	3,854	2,578	1,706	2,023	4,987	8.4
44,302	201	2,114	2,771	5,776	1,661	2,617	952	1,733	879	2,635	7,892	3,838	2,560	1,698	2,014	4,961	8.5
798	49	165	135	211	42	32	29	7	6	15	30	16	18	8	9	26	3.2
12			1			1				3	6	1					6.7
14			1					2		3	5	1	1		1		8.9
4	1	2		1													1.0
63 1		4	7 1	12	4	7	4	3		9	7	3	2			1	4.3 1.5
9		1	4	2		2											1.7
2	1	·	1	_		_											.9
4		1	2			1											.9 1.7
1										1							5.0
																	0.0
6			1	2				3									2.8
1					1												2.3
					ı '												2.0
1		1															1.0
1			1														1.5
5				2		1				1	1						4.3
2		22	1 49	1	,	8	1	4		1							1.5 1.6
132		32	49	31	6	8	ı	4		1							1.6
1	1																.5
1						1											3.0
8		2	4		2												1.4
2		1	1														1.0
2		'	'														1.0
262	9	61	106	37	22	14	3	7		1	2						1.5
46	1	7	15	11	2	6		1		2	1						1.9
11				2		3		2			2		2				6.7
494	9	64	121	174	41	49	3	15	2	7	6		1		1	1	2.0
17	1					47	٥	13			"		'		'	'	1.1
				_ '													1.1

Page 22 of 23

rage 22 or																				
			TOTAL*	.5	1	1.5	2	2.5	3	3.5	4	4.5	5	10	15	20	25	>25	LIFE	AVG
	G	RAND TOTALS	45,478		2,279						1,740		2,650			2,578			4,987	8.4
	G	VIOLATIONS	44,302		2,114						1,733		2,635			2,560		2,014		8.5
		ATTEMPTS	798	49	165	135		42	32	29	7	6	15	30	16	18	8	9	26	3.2
Compiled Lav	ws Offense	Max. Penalty																		
750.83	Assit w/Intent to Murder	LIFE ATTEMPTS	1,391 8			1	5	2	9	4	8	11	27	288 2	350 2	216 3	154 1	184	132	17.8 16.1
750.84	Assit w/Intent to do Great E Harm Less Than Murder	Body 10 ATTEMPTS	1,274 39	6	37 3	31 6	138 15	73 6	169 2	87 2	133	31	170 1	326 1	49	8	6	1	9	4.8 2.2
750.85	Torture	LIFE ATTEMPTS	24										1	5	10	6		2		15.0
750.86	AssIt w/Intent to Maim	10 ATTEMPTS	7		1				1	1			1	3						5.0
750.87	Asslt w/Intent to Commit Fe	elony 10 ATTEMPTS	9				1	1	1		1			4	2					7.4 2.5
750.88	Asslt w/Intent to Rob While Unarmed	15 ATTEMPTS	136 1		7	11	12	13	17	5	14	2	17 1	24	11	1		2		5.3 5.0
750.89	AssIt w/Intent to Rob While Armed	LIFE ATTEMPTS	703 5		1	2	16	17	23	28	19 1	32	45	240	140 1	64 2	23	26	27 1	10.4 13.7
750.90A	Assit - Pregnant Indiv. Inter Cause Miscarriage/Stillbirth		2											1		1				13.0
750.90BA	AssIt - Pregnant Indiv. Caus Miscarriage/Stillbirth		1				1													2.0
750.90BB	Assit - Pregnant Indiv. Caus Harm to Embryo/Fetus	e 10 ATTEMPTS	1							1										3.3
750.90DA	Pregnant Indiv OUIL Caus Miscarriage/Stillbirth		2										1	1						6.0
750.91	Homicide - Attempted Murd		18											6	4	2	1	1	4	14.2 10.5
752.10542	Copy Audio/Video For Gain Felony		1	1											'					.5
752.541	Riot	10 ATTEMPTS	1				1													1.6
752.542	Riot - Inciting	10 ATTEMPTS	1						1											3.0
752.542A	Prisons - Riots	10 ATTEMPTS	9							1	1	1	2	3	1					6.5
752.7973C	Computers - Use to Commit (Max 2 - < 4 yrs	Crime 4 ATTEMPTS	1		1															1.0
752.7973D	Computers - Use to Commit C Max 4 - < 10 yrs	rime 7 ATTEMPTS	27		4	1	9	2	2	4	1		4							2.5
752.7973E	Computers - Use to Commit C Max 10 - < 20 yrs	crime 10 ATTEMPTS	6				1					1	2	2						4.7

- 40

2009 Total Prisoner Population by Minimum Term Distribution - All Offenses

Page 23 of 23

				-	TOTAL*	.5	1	1.5	2	2.5	3	3.5	4	4.5	5	10	15	20	25	>25	LIFE	AVG
		GRA	ND TOTALS		45,478	250	2,279	2,906	5,987	1,703	2,649	981	1,740	885	2,650	7,922	3,854	2,578	1,706	2,023	4,987	8.4
		V	IOLATIONS		44,302	201	2,114	2,771	5,776	1,661	2,617	952	1,733	879	2,635	7,892	3,838	2,560	1,698	2,014	4,961	8.5
			ATTEMPTS		798	49	165	135	211	42	32	29	7	6	15	30	16	18	8	9	26	3.2
	Compiled Law	s Offense M	lax. Penalty																			ı
	752.7973F	Computers - Use to Commit Cr Max 20 yrs or More	rime 20 ATTEMPTS		11					1	1		3	1	1	2	2					5.7
	752.811A	B & E - Coin-Operated Device	3 ATTEMPTS		3		2				1											1.5
	767A.91B	Prosecutor's Investigative Subpoe Life Offense - Perjury	na - LIFE ATTEMPTS		2											2						8.0
	769.12	Habitual Offender - 4th Offens	ATTEMPTS		8																8	
	800.2811	Prisons - Furnish Contraband t In Prison	o 5 ATTEMPTS		2		2 1															1.0 .7
	800.2813	Prisons - Bring Contraband Int	o 5 ATTEMPTS		2	1	1		1													1.5 .5
	800.2814	Prisons - Prisoner Possess Contraband	5 ATTEMPTS		36 4	1 1	14 2	11 1	6	3	1											1.4 .9
	800.2833	Prisons - Bring Weapon Into	5 ATTEMPTS		1			1														1.3
·	800.2834	Prisons - Prisoner Possessing Weapon	5 ATTEMPTS		106 29	2 14	30 12	36 3	21	2	8	1	1		1	1	2	1				1.9 .7
	800.283A	Prisons - Furnish Cellphone to Prisoner	5 ATTEMPTS		1	1																.5
	801.2622	Jails - Prisoner Possess Weapon	n 5 ATTEMPTS		5			1		2			1			1						3.3
	801.2631	Jails - Furnish Contraband to Prisoner	5 ATTEMPTS		2		1	1														1.1
	801.2632	Jails - Prisoner Possessing Contraband	5 ATTEMPTS		6			4			2											1.8

NOTES: Be sure to check for related offense codes when examining a particular type of crime. They may or may not be in sequential order or even on the same page.

Largest minimum term is reported.

When minimum terms exceed maximum penalties, that may be due to anomalies in criminal justice practices, habitualized offenses, database errors, etc.

Each minimum term category is rounded up from the preceding category (for example, the ten-year category includes all minimums longer than five years up to exactly ten years).

Minimum term averages are based on raw data (with life sentences excluded from the calculations).

SOURCE: Corrections Management Information System (CMIS)

^{*}Sentences with Insufficient Information = 378

	0.00	ND TOTAL C
		ND TOTALS
	V	IOLATIONS
		ATTEMPTS
Compiled Lav	vs Offense N	lax. Penalty
19.142	State Property Violations	MISD ATTEMPTS
28.2931	State ID Card - False Application	n 5 ATTEMPTS
28.2952-A	State ID Card - Alter/Forge Inte	ent 5
	to Deliver/Posess 2 or More	ATTEMPTS
28.729	Sex Offender - Fail to Register	4 ATTEMPTS
28.7291B	Sex Offender - Fail to Register 2nd Offense	7 ATTEMPTS
28.7291C	Sex Offender - Fail to Register 3rd Offense	10 ATTEMPTS
28.7292C	Sex Offender - Fail to Report 3r	d 4 ATTEMPTS
257.254	MV Code - Intent to Pass False	10
	Title	ATTEMPTS
257.257	License Documents/Plates Forg	ery 5 ATTEMPTS
257.3109	Driver's License-Forge Poss 2 or More	5 ATTEMPTS
257.6251-A	Operate - While Intoxicated	MISD ATTEMPTS
257.62510C	Operate - OWI, 3rd Offense	1
		ATTEMPTS
257.6256	OWI - Impaired, 3rd Felony	5 ATTEMPTS
257.6256D	OWI - Impaired w/Contr. Sub, 3rd Offense	5 ATTEMPTS
257.6257A2	OWI - w/Occupant Less Than 1 2nd+ Offense	6, 5 ATTEMPTS
257.903	Motor Vehicle Code - False	5
207.700	Certification	ATTEMPTS
257.9041C	Operate - Allow Suspended/Revoke	ed/ 1
	Denied to Operate, 2nd+ Offense	ATTEMPTS
324.20139	Hazardous Subs - Know Release False Statement [endanger]	e/ 2 ATTEMPTS

TOTAL	.5	1	1.5	2	2.5	3	3.5	4	4.5	5	10	15	20	25	>25	LIFE	AVG
9,673		_	1,427		618	795	223	406	78	589	505	78	28	11	18	32	2.6
9,419			1,376		610	786	219	406	77	583	504	78	28	11	18	32	2.7
254	33	70	51	71	8	9	4		1	6	1						1.5
1	1																.2
1			1														1.5
1						1											3.0
177	5	40	65	46	9	5	1	6									1.5
4		4	10			- 1	- 1										.9
27		7	12	3	1	1	1	2									1.6
7		2	3	1		1											1.5
1		_	1 2														1.5
4		2	2														1.1
5			1	1		1			1			1					4.8
1		1															1.0
1		1															1.0
2			1										1				10.7
2				2													1.9
1								1									4.0
872	6	142	236	292	66	73	23	21		7	5	1					1.8
1				1 2		4				4							1.7
10		1	5			1		_		1			_				1.9
1				1													1.9
1		1															1.0
1	1																.5

Page 2 of 11

		ND TOTALS
	VI	OLATIONS
		ATTEMPTS
Compiled Law	s Offense Ma	ax. Penalty
328.2321	Funeral Contracts - Conversion	5 ATTEMPTS
333.16294	Health Profession - Unauthorized	d 4
	Practice Felony	ATTEMPTS
400.602-B	Fraud - Welfare (Fail to Inform)	4
	\$500 or More	ATTEMPTS
400.606	Medicaid Fraud - Conspiracy	10 ATTEMPTS
432.2182	Gambling Activities - Felony	10
	Violations	ATTEMPTS
445.65	Identity Theft	5
		ATTEMPTS
445.67	Identity Theft - Obtain/Possess/	5
	Transfer ID w/Intent	ATTEMPTS
451.501	Blue Sky Laws - Fraudulent	10 ATTEMPTS
451.601D	Schemes/Statements Blue Sky Laws - Unregistered	10
451.6010	Investment Advisor	ATTEMPTS
500.45111	Insurance - Fraudulent Acts	4
		ATTEMPTS
570.111010D1	Contractor - False Sworn	10
	Statements \$20,000 or More	ATTEMPTS
570.152	Contractor - Fraudulent Use of	3
	Building Contract Fund	ATTEMPTS
750.110-A	B & E - Unoccupied Bldg. w/Intent	10 ATTEMPTS
750.110-B	B & E - Occupied Bldg.	15
	w/Intent	ATTEMPTS
750.110	B & E - A Building w/Intent	15
		ATTEMPTS
750.110A3	Home Invasion - 2nd Degree	15 ATTEMPTS
750.110A4	Home Invasion - 3rd Degree	5
		ATTEMPTS
750.111	B & E - Entry w/o Breaking	5
	w/Intent	ATTEMPTS

		ı	ı														
TOTAL	.5	1	1.5	2	2.5	3	3.5	4	4.5	5	10	15	20	25	>25	LIFE	AVG
9,673	130		1,427	3,550	618	795	223	406	78	589	505	78	28	11	18	32	2.6
9,419			I .	3,479	610	786	219	406	77	583	504	78	28	11	18	32	2.7
254	33	70	51	71	8	9	4		1	6	1						1.5
1				1													1.7
1			1														1.2
1			1														1.2
1										1							5.0
1	1																.5
44	2	12	8	14	1	4	1	2									1.7
10	2	2	2	3	1												1.4
1											1						6.7
ı '																	0.7
1						1											3.0
3			2	1													1.6
1				1													1.9
1			1														1.1
9				2	1	2	1	1		1				1			5.5
1		1															.8
20	1	1	1	1	1		1			4	6	1	2		1		8.1
896	7	104	114	219	66	127	28	55	6	60	78	6	13	3	7	3	3.4
62	4	19	12	22	3	1	1										1.4
1,422	8	66	71	219	165	230	60	152	42	141	234	25	7		1	1	3.8
32 159	1 2	5 27	7 43	12 45	15	3 15	6	5		3 1	1						2.1 1.8
6	1	1	2	2	15	10	U	ا		'							1.0
39	·	8	14	11		3					2					1	1.9

Page 3 of 11

	GR.	AND TOTALS
	•	VIOLATIONS
		ATTEMPTS
Compiled Lav	vs Offense	Max. Penalty
750.116	Burglar's Tools - Possess	10
		ATTEMPTS
750.117	Public Officer - Bribery	4
750.1227A	Witness - Bribe/Intimidate/	ATTEMPTS 4
750.1227A	Interfere	ATTEMPTS
750.1313B2	Check - NSF \$100 - < \$500,	2
	3rd+ Offense	ATTEMPTS
750.1313C	Check - NSF \$500 or More	2
		ATTEMPTS
750.131A	Check - No Account or	2
750 404 44	Insufficient Funds	ATTEMPTS
750.131A1	Check - No Account	2 ATTEMPTS
750.131A2	Check - NSF - 3 Within	2
	10 Days	ATTEMPTS
750.147B	Ethnic Intimidation	2
		ATTEMPTS
750.157A	Compounding Offenses	5
750 45714		ATTEMPTS
750.157N1	Financial Transaction Device -	4
750.157N2	Steal/Retain w/o Consent Financial Transaction Device -	ATTEMPTS 4
/50.15/NZ	Possess Fraudulent One	4 ATTEMPTS
750.157P	Financial Transaction Device -	4
730.1371	Possess w/Intent to Use/Sell	ATTEMPTS
750.157Q	Financial Transaction Device -	4
	Illegal Sale/Use	ATTEMPTS
750.157V	Financial Transaction Device -	4
	False ID	ATTEMPTS
750.15911	Criminal Enterprise - Conduct	20
750.15913	Criminal Enterprise Destrates	ATTEMPTS
750.15913	Criminal Enterprise - Racketeeri Proceeds	ing 20 ATTEMPTS
750.159I4-A	Criminal Enterprise - Conspirad	cy 20
		ATTEMPTS

TOTAL	.5	1	1.5	2	2.5	3	3.5	4	4.5	5	10	15	20	25	>25	LIFE	AVG
9,673		1,185	_	3,550	618	795	223	406	78	589	505	78	28	11	18	32	2.6
9,419		1,115	ı	3,479	610	786	219	406	77	583	504	78	28	11	18	32	
254	33	70	51	71	8	9	4		1	6	1						1.5
30 4	2	4 2	5	10	4	2			1	1			1	1		1	3.3 .7
1						1											2.7
9			5	2		1	1										1.8
1				1													2.0
				1		1											1 (
7			5	1		1											1.6
1			1														1.3
1.4			,					1									1 (
14		3	6	3		1		1									1.6
1					1												2.1
2		1		1													1.5
2		'		'													1.5
6								1				2				3	10.3
52	4	14	19	3	4	4		2		1	1						1.7
1 4		1	1	1		1											.9 1.8
4		'	'	'		'											1.0
9		3		2		4											1.9
10		5	3	1		1											1.3
1			1	1													1.2
'				1													1.7
94			2	1	3	4	4	7	10	13	33	14	2	1			7.0
1 2							1			1	1						3.2 7.5
2										'	'						7.5
6						3				1	2						5.6

	ND TOTALS
V	IOLATIONS
	ATTEMPTS
Compiled Laws Offense M	ax. Penalty
750.160 Dead Bodies - Disinterment and	10
Mutilation	ATTEMPTS
750.161 Desertion/Abandon/Non-Suppor	
750 1/5 01 1/10 1/15 1/15 0	ATTEMPTS
750.165 Child Support - Fail to Pay	4 ATTEMPTS
750.174-B Embezzle - Agent or Trustee	10
Over \$100	ATTEMPTS
750.1744A Embezzle - Agent or Trustee	5
\$1,000 - < \$20,000	ATTEMPTS
750.1745A Embezzle - Agent or Trustee	10
\$20,000 - < \$50,000	ATTEMPTS
750.1745B Embezzle - Agent or Trustee	10
\$1,000 - < \$20,000, 3rd+ Offense	ATTEMPTS
750.1746 Embezzle - \$50,000 - < \$100,000	
750.1747 Embezzle - \$100.000 or More	ATTEMPTS
750.1747 Embezzle - \$100,000 or More	15 ATTEMPTS
750.174A4A Embezzle - Vulnerable Adult	5
\$1,000 - < \$20,000	ATTEMPTS
750.174A5A Embezzle - Vulnerable Adult	10
\$20,000 or More	ATTEMPTS
750.183-A Escape - Aiding Prisoner - Felon	
	ATTEMPTS
750.193 Escape - Prison	5
	ATTEMPTS
750.1951 Escape - From Misdemeanor	2
Jail Sentence	ATTEMPTS
750.1952 Escape - From Felony Jail	4
Sentence	ATTEMPTS
750.197 Escape - Awaiting Trial	4
750 1072 Feedba Awaiting Trial for Felan	ATTEMPTS
750.1972 Escape - Awaiting Trial for Felon	y 4 ATTEMPTS
750.1993 Harboring Felons	ATTLIVIF 13
7 3 3 . 1 7 7 3 Tidi boi ing i cions	ATTEMPTS

TOTAL	.5	1	1.5	2	2.5	3	3.5	4	4.5	5	10	15	20	25	>25	LIFE	AVG
9,673	130	1.185	_		618	795	223	406	78	589	505	78	28	11	18	32	2.6
9,419			1,376		610	786	219	406	77	583	504	78	28	11	18	32	2.7
254	33	70	51	71	8	9	4		1	6	1						1.5
4				1						1	2						4.6
1				1													2.0
57		10	20	16	8	2	1										1.6
2				1	1												2.2
1				1													2.0
19	1		8	6	2	1	1										1.7
1			1 4	7	1	4				3	3						1.3 3.0
22			4	7 2	'	4				3	3						1.7
1											1						6.3
5				1		3				1							3.2
12				1	3			4		3	1						3.9
2		1									1						3.5
5			1	1	1			1		1							2.9
1						1											3.0
29	1	6	4	9			1	2		1	3	1	1				3.4
1			1														1.4
					_												1.1
19	1		9	5	2	2											1.8
1		1															1.0
10		1	1	2	2	2	1			1							2.5
1				1													1.7

Page 5 of 11

	GRA	ND TOTALS
	V	/IOLATIONS
		ATTEMPTS
Compiled Lav	vs Offense N	Max. Penalty
750.199A	Bond - Abscond or Forfeit	4
		ATTEMPTS
750.218-B	False Pretenses - Over \$100	10
		ATTEMPTS
750.218	False Pretenses w/Intent	10
	to Defraud	ATTEMPTS
750.2184A	False Pretenses - \$1,000 -	5
750 010 4B	< \$20,000	ATTEMPTS
750.2184B	False Pretenses - \$200 - < \$1,000, 2nd Offense	5 ATTEMPTS
750.2185A	False Pretenses - \$20,000	10
730.2103A	or More	ATTEMPTS
750.2185B	False Pretenses - \$1,000 -	10
	< \$20,000, 3rd+ Offense	ATTEMPTS
750.219AB	Telephone - Obtain Serv False	4
	ID Over \$100	ATTEMPTS
750.2241-A	Weapons - Dangerous Weapon,	5
	Misc.	ATTEMPTS
750.224B	Weapons - Firearms, Short-Bar	
	Shotgun/Rifle	ATTEMPTS
750.224F	Weapons - Firearms, Poss	5
750.007	by Felon	ATTEMPTS
750.226	Weapons - Dangerous Weapon,	5 ATTEMPTS
750.227	Carry w/Unlawful Intent Weapons - Carry Concealed	5
750.227	Weapons - Carry Concealed	ATTEMPTS
750.227B-A	Weapons - Felony Firearm	2
		ATTEMPTS
750.227B-B	Weapons - Felony Firearm,	5
	2nd Offense	ATTEMPTS
750.227B-C	Weapons - Felony Firearm,	10
	3rd Offense	ATTEMPTS
750.227B	Weapons - Felony Firearm	10
		ATTEMPTS
750.227C	Weapons - Firearms, Poss	2 ATTEMPTS
	Loaded in Vehicle	ATTEIVIPTS

TOTAL	.5	1	1.5	2	2.5	3	3.5	4	4.5	5	10	15	20	25	>25	LIFE	AVG
9,673	130	1,185	_	3,550	618	795	223	406	78	589	505	78	28	11	18	32	2.6
9,419			1,376		610	786	219	406	77	583	504	78	28	11	18	32	2.7
254	33	70	51	71	8	9	4		1	6	1						1.5
17			3	13				1									1.9
5			2							1	1				1		9.0
1				1													2.0
30		4	3	12	2	3	2	4									2.1
1 2		1		1	1												.9 2.1
17		1	1	4	2	2	1	1		2	3						3.8
1											1						6.0
1	1																.5
2		1					1										2.1
13		4	1	4	1	2	1										1.8
397 1	3	34	47 1	97	38	61	23	31	5	16	25	8		3	3	3	3.4 1.5
20		1	6	7	3		1			1						1	1.9
194	3	35	38	67	12	15	8	6		3	3	2		1		1	2.2
1,693				1,681						5	1					6	2.0
19 258				19						258							2.0 5.0
3										3							5.0
18											17					1	10.0
5				4						1							2.6
2			1													1	1.3

Page 6 of 11

	GRA	ND TOTALS
	V	IOLATIONS
		ATTEMPTS
Compiled Lav	vs Offense N	lax. Penalty
750.237A1	Weapon-Free School Zones,	5
	General Felony Violations	ATTEMPTS
750.248	Forgery	14
		ATTEMPTS
750.249	Utter & Publish	14
		ATTEMPTS
750.250	Forge State Warrant	7
		ATTEMPTS
750.251	Forge Bank Bills/Promissory Note	s 7
		ATTEMPTS
750.253	Utter & Publish - Counterfeit	5
	Bills/Notes	ATTEMPTS
750.254	Utter & Publish - Poss Counterfei	t 5
	Bank/State/Bills	ATTEMPTS
750.255	Counterfeiting - Possess Tools	10
		ATTEMPTS
750.260	Counterfeiting - Coins/Poss 5	LIFE
	or More	ATTEMPTS
750.261	Counterfeiting - Coins/Poss Less	
	Than 5	ATTEMPTS
750.285	Obtain Personal Identity Info	5
	w/o Permission	ATTEMPTS
750.3522B	Larceny By Conversion \$1,000	
	< \$20,000 3rd+ Offense	ATTEMPTS
750.356	Larceny	10
		ATTEMPTS
750.3562A	Larceny - \$20,000 or More	10
		ATTEMPTS
750.3563A	Larceny - \$1,000 - < \$20,000	5
		ATTEMPTS
750.3563B	Larceny - \$200 - < \$1,000,	5
750 05 () 5	2nd+ Offense	ATTEMPTS
750.356A-B	B & E - Vehicle Steal Property	5
750 25 / 4	Over \$5	ATTEMPTS
750.356A	Larceny - From Motor Vehicle	10 ATTEMPTS
		ALIENIPIS

TOTAL	.5	1	1.5	2	2.5	3	3.5	4	4.5	5	10	15	20	25	>25	LIFE	AVG
9,673			1,427		618	795	223	406	78	589	505	78	28	11	18	32	2.6
9,419			1,376		610	786	219	406	77	583	504	78	28	11	18	32	2.7
254	33	70	51	71	8	9	4		1	6	1						1.5
1				1													2.0
55		5	15	18	3	4	2	2		1	4	1					2.6
4		1	1		1	1											1.8
391	6	83 5	89 3	113 3	39 2	24		12	1	11	10	3					2.0 1.3
16	3	5	3	3		1											2.8
																	2.0
1						1											3.0
7		1	1	3	2												1.8
4		1	2	1													1.3
1					1												2.5
1				1													1.7
2		1	1														1.2
3		1	1			1											1.8
1			1														1.5
4		1				2						1					4.7
13		1		6			2	2		1	1						2.9
55		10	15	17	4	6		2		1							1.8
1 4		1	1	1	1												.9 1.7
					'												
3		1	1	1													1.5
3					1	1									1		11.7

	GRA	ND TOTALS
	V	IOLATIONS
		ATTEMPTS
Compiled Law	vs Offense M	lax. Penalty
750.356A1	Larceny - From Motor Vehicle	5
700.00071.	zar cerry 1. c.m. meter 1 crimere	ATTEMPTS
750.356A2C1	B & E - Vehicle Steal Property	5
	\$1,000 - < \$20,000	ATTEMPTS
750.356A2D1	B & E - Vehicle Steal Property	10
	\$20,000 or More	ATTEMPTS
750.356A2D2	B & E - Vehicle Steal Prop \$1,000	
	< \$20,000, 3rd+ Offense	ATTEMPTS
750.356A3	B & E - Vehicle With Damage	5
		ATTEMPTS
750.356AB	Larceny From Motor Vehicle	5
	Over \$5.00	ATTEMPTS
750.356C	Retail Fraud - 1st Degree	5
750.357	Lancard frame Dancar	ATTEMPTS
750.357	Larceny from Person	10 ATTEMPTS
750.357B	Weapons - Firearms - Larceny	5
730.3376	Weapons - Thearms - Larceny	ATTEMPTS
750.360	Larceny in Building	4
700.000	Largerly in Bananing	ATTEMPTS
750.362	Larceny By Conversion	10
		ATTEMPTS
750.3622A	Larceny by Conversion \$20,000	10
	or More	ATTEMPTS
750.3623A	Larceny By Conversion \$1,000	- 5
	< \$20,000	ATTEMPTS
750.362A	Fail to Return Rented Property	10
	Over \$100 (obsolete)	ATTEMPTS
750.3673A	Larceny - Trees and Shrubs	5
	\$1,000 - < \$20,000	ATTEMPTS
750.377A	Mal. Destr. Pers. Prop.	10
750 0774651	M.I. D. I. D. D.	ATTEMPTS
750.377A1B1	Mal. Destr. Pers. Prop.	5
750 2774400	\$1,000 - < \$20,000	ATTEMPTS
750.377A1B2	Mal. Destr. Pers. Prop. \$200 - < \$1,000,2nd+ Offense	5 ATTEMPTS
	< \$1,000,ZHQ+ OHEHSE	ATTLIVIE 13

TOTAL	.5	1	1.5	2	2.5	3	3.5	4	4.5	5	10	15	20	25	>25	LIFE	AVG
9,673	130	1,185	_	3,550	618	795	223	406	78	589	505	78	28	11	18	32	2.6
9,419			1,376		610	786	219	406	77	583	504	78	28	11	18	32	2.7
254	33	70	51	71	8	9	4		1	6	1	, 0	20			02	1.5
20.		"		, ,		,											
65	2	25	19	13	5			1									1.4
00	2	25	19	13	5			'									1.4
5			3	1		1											1.9
1					1												2.3
2							1	1									3.6
65	4	20	16	13	2	7	1	2									1.6
2	4	1	10	13		1	'										2.0
1											1						7.0
301	3	78	80	67	27	23	5	17		1							1.7
1			1														1.1
258	4	22	30	66	23	37	10	23	3	13	25	2					2.9
18	1	3	5 3	7	1	2 1	1				1						1.8
15		2	3	/	ı	I					1						2.3
186	8	34	60	43	18	11	5	4		1	2						1.7
5	1	2	2				Ü				_						1.0
2				1										1			13.5
7		1		3		2			1								2.4
10		3	7	3		2		1			2						2.2
18)	′)				'									2.3
1												1					15.0
1			1														1.5
1					1												2.5
31		7	9	8	3	2	2	\vdash									1 7
1	1	′		8	3	2	2										1.7 .5
1	1			1													2.0
·																	

		GRAI	ND TOTALS
		VI	OLATIONS
			ATTEMPTS
	Compiled Law	vs Offense Ma	ax. Penalty
	750.377AA	Mal. Destr. Pers. Prop.	4
			ATTEMPTS
	750.380	Mal. Destr. Bldg.	10
			ATTEMPTS
	750.3802A	Mal. Destr. Bldg. \$20,000 or More	10 ATTEMPTS
	750.3803A	Mal. Destr. Bldg. \$1,000 -	5
		< \$20,000	ATTEMPTS
	750.3803B	Mal. Destr. Bldg. \$200 - < \$1,000	, 5
		2nd+ Offense	ATTEMPTS
	750.3804A	Mal. Destr. Bldg. \$200 - < \$1,000	1
			ATTEMPTS
	750.383A	MDOP - Utility Property	4
-	750 44444	5.1.5.1.5.11.1	ATTEMPTS
	750.411A1A	False Report of a Misdemeanor	MISD ATTEMPTS
-	750.411A1B	False Report of a Felony	4
	750.411A1B	raise Report of a reform	ATTEMPTS
	750.411A2	False Bomb Threat	4
	700111112	raise Berrie IIII eat	ATTEMPTS
	750.411A3A	False Report/Threat of Bomb/	4
		Harmful Device	ATTEMPTS
	750.413	Motor Vehicle - Unlawful Drive	5
		Away	ATTEMPTS
	750.414	Motor Vehicle - Unlawful Use	2
-	750 100 1		ATTEMPTS
	750.422-A	Perjury - Court Proceeding	LIFE ATTEMPTS
-	750.422-B	Capital Crime Perjury - Court Proceeding	15
	700.422-6	reijuly - Coult Proceeding	ATTEMPTS
	750.422	Perjury - Court Proceeding	LIFE
		. .	ATTEMPTS
	750.423	Perjury - Other Than Court	15
		Proceeding	ATTEMPTS
	750.424	Perjury - Subornation	15
			ATTEMPTS

TOTAL	.5	1	1.5	2	2.5	3	3.5	4	4.5	5	10	15	20	25	>25	LIFE	AVG
9,673		1,185	_	3,550	618	795	223	406	78	589	505	78	28	11	18	32	2.6
9,419		1,115			610	786	219	406	77	583	504	78	28	11	18	32	2.7
254	33	70	51	71	8	9	4		1	6	1						1.5
2		1	1														1.2
1										1							5.0
1			1														1.5
18		3	4	1 7	1	1		1			1						1.7 2.1
18		3	4	/	'	'		ı			'						2.1
1				1													1.7
1	1																.5
8		2	1	2	2			1									1.9
1		1															1.0
1	1																.3
14	1	2	1	6		2		2									1.9
2		2			1						1						1.0 6.2
					'						'						0.2
2				2													1.8
243	1	45	63	76	17	15	6	7	3	4	5					1	1.9
5 19	2	2	2 7	3	1				1								1.7
19	2	6	_ ′	3	'												1.2
3											2	1					8.5
7			1		1	1	1		1	2							3.5
1 4			1		1	1				1					1		1.3
1					'	1				'					'		3.0
1											1						9.0
1											1						10.0

Page 9 of 11

	GRA	ND TOTALS
	V	'IOLATIONS
		ATTEMPTS
Compiled Lav	vs Offense N	lax. Penalty
750.425-B	Perjury - Incite/Procure, Court	5
	Proceeding	ATTEMPTS
750.451-D	Prostitution - 3rd+ Offense	2
		ATTEMPTS
750.452	Prostitution - Keeping House of	5
		ATTEMPTS
750.457	Prostitution - Accept Earnings	20
		ATTEMPTS
750.483A6A	Tamper w/Evidence	4
		ATTEMPTS
750.49-A	Animals - Fighting	4
750 10 0		ATTEMPTS
750.49-C	Animals - Fighting, Possess	4
750.492A1A	Equipment Medical Records - False Info on	ATTEMPTS
750.492ATA		4 ATTEMPTS
750.502D	Chart by Health Care Provider	
75U.5U2D	Anhydrous Ammonia Container, Unauthorized Tampering	4 ATTEMPTS
750.505-A	Obstruction of Justice	5 ATTEMETS
750.505-A	Obstruction of Justice	ATTEMPTS
750.505-B	Accessory After the Fact to Felon	
730.303-В	Accessory Arter the ract to relon	ATTEMPTS
750.505	Common Law Offenses	5
700.000	Common Law Chenses	ATTEMPTS
750.50B	Animals - Kill/Torture	4
		ATTEMPTS
750.535-A	Stolen Property - Rec & Conc	5
	Over \$100 (obsolete)	ATTEMPTS
750.535	Stolen Property - Rec & Conc	10
		ATTEMPTS
750.5352A	Stolen Property - Rec & Conc	10
	\$20,000 or More	ATTEMPTS
750.5352B	Stolen Property - Rec & Conc \$1,	
	< \$20,000, 3rd+ Offense	ATTEMPTS
750.5353A	Stolen Property - Rec & Conc	5
	\$1,000 - < \$20,000	ATTEMPTS

TOTAL	.5	1	1.5	2	2.5	3	3.5	4	4.5	5	10	15	20	25	>25	LIFE	AVG
9,673			1,427		618	795	223	406	78	589	505	78	28	11	18	32	2.6
9,419 254	97 33	1,115 70	1,376 51	3,479 71	610 8	786 9	219 4	406	77 1	583 6	504 1	78	28	11	18	32	2.7 1.5
254	33	/0	31	/ '	0	9	4		'	O	'						1.5
4		1	1			1					1						3.8
14	1	10	2	1													1.0
1					1												2.5
1		1															1.0
1				1													1.9
1				1													2.0
1			1														1.5
1			1														1.4
2			1	1													1.7
3								1		1	1						5.0
10			2	3	1	2				1		1					3.4
2															2		35.0
3			1	1	1												1.9
12 1		2	1	2 1		5	1				1						2.9 2.0
4								1				1			1	1	16.0
29 1		5	2 1	10	1	2		2		1	5	1					3.5 1.5
3				2		1											2.3
110 2	1	21	34 1	33	10	6	2 1	1		1	1						1.7 2.5

	GRAI	ND TOTALS
	VI	OLATIONS
		ATTEMPTS
Compiled Law	vs Offense Ma	ax. Penalty
750.5353B	Stolen Property - Rec & Conc	5
	\$200 - < \$1,000, 2nd+ Offense	ATTEMPTS
750.5355	Rec & Conc Stolen Property	MISD
	Under \$200	ATTEMPTS
750.5357	Stolen Property - Rec & Conc	5
	Motor Vehicle	ATTEMPTS
750.535A	Motor Vehicles - Operate a	10
	Chop Shop	ATTEMPTS
750.535A2	Motor Vehicles - Operate a	10
	Chop Shop	ATTEMPTS
750.535B	Weapons - Firearms - Receive	10
	& Conceal	ATTEMPTS
750.539D	Eavesdropping - Install/Use	2
		ATTEMPTS
750.539D3B	Eavesdropping - Dist/Disseminate/	
	Transmit Recording/Image	ATTEMPTS
750.540	Telephone - Tap/Cut Lines	2
		ATTEMPTS
750.5405A	Interfer w/Electronic	2
750 54014	Communications	ATTEMPTS
750.543M	False Report or Threat of Terrorism	20 ATTEMPTS
752.10542	Copy Audio/Video For Gain -	ATTEMPTS 5
752.10542	Felony	ATTEMPTS
752.7973C	Computers - Use to Commit	4
732.77730	Crime Max 2 - < 4 yrs	ATTEMPTS
752.7973D	Computers - Use to Commit Crime	. 7
	Max 4 - < 10 yrs	ATTEMPTS
752.7973E	Computers - Use to Commit Crime	10
	Max 10 - < 20 yrs	ATTEMPTS
752.7973F	Computers - Use to Commit Crime	20
	Max 20 yrs or More	ATTEMPTS
752.811A	B & E - Coin-Operated Device	3
		ATTEMPTS
767A.91B	Prosecutor's Investigative Subpoena	
	Life Offense - Perjury	ATTEMPTS

TOTAL	.5	1	1.5	2	2.5	3	3.5	4	4.5	5	10	15	20	25	>25	LIFE	AVG
9,673			1,427		618	795	223	406	78	589	505	78	28	11	18	32	2.6
9,419			1,376		610	786	219	406	77	583	504	78	28	11	18	32	2.7
254	33	70	51	71	8	9	4		1	6	1						1.5
1								1									4.0
1											1						6.0
242	9	107	46	48	8	11	7	4	1		1						1.5
7	1	1	3	2													1.3
2						1						1					9.0
8		4	2			1		1									1.7
2 44		2 4	7	14	5	8		4		2							1.0 2.3
		4			5	8		4		2							
2			1	1													1.7
1				1													2.0
1				1													2.0
8		1	5	2													1.4
7						1	1	1		1	3						5.5
1	1																.5
1		1															1.0
27		4	1	9	2	2	4	1		4							2.5
6				1					1	2	2						4.7
11					1	1		3	1	1	2	2					5.7
3		2				1											1.5
2											2						8.0

Page 11 of 11

	GRAN	ND TOTALS
	VI	OLATIONS
		ATTEMPTS
Compiled Lav	vs Offense Ma	ax. Penalty
769.12	Habitual Offender - 4th Offense	LIFE ATTEMPTS
800.2811	Prisons - Furnish Contraband to Prisoner In Prison	5 ATTEMPTS
800.2813	Prisons - Bring Contraband Into	5 ATTEMPTS
800.2814	Prisons - Prisoner Possess Contraband	5 ATTEMPTS
800.2833	Prisons - Bring Weapon Into	5 ATTEMPTS
800.2834	Prisons - Prisoner Possessing Weapon	5 ATTEMPTS
800.283A	Prisons - Furnish Cellphone to Prisoner	5 ATTEMPTS
801.2622	Jails - Prisoner Possess Weapon	5 ATTEMPTS
801.2631	Jails - Furnish Contraband to Prisoner	5 ATTEMPTS
801.2632	Jails - Prisoner Possessing Contraband	5 ATTEMPTS

TOTAL	.5	1	1.5	2	2.5	3	3.5	4	4.5	5	10	15	20	25	>25	LIFE	AVG
9,673	130	1,185	1,427	3,550	618	795	223	406	78	589	505	78	28	11	18	32	2.6
9,419	97	1,115	1,376	3,479	610	786	219	406	77	583	504	78	28	11	18	32	2.7
254	33	70	51	71	8	9	4		1	6	1						1.5
8																8	
2		2															1.0
1		1	-														.7
2		1		1													1.5
1	1																.5
36	1	14	11	6	3	1											1.4
4	1	2	1														.9
1			1														1.3
106	2	30	36	21	2	8	1	1		1	1	2	1				1.9
29	14	12	3														.7
1	1																.5
5			1		2			1			1						3.3
2		1	1														1.1
			ļ			_											
6			4			2											1.8
		l															

NOTE: Be sure to check for related offense codes when examining a particular type of crime. They may or may not be in sequential order or even on the same page.

Largest minimum term is reported.

When minimum terms exceed maximum penalties, that may be due to anomalies in criminal justice practices, habitualized offenses, database errors, etc.

Each minimum term category is rounded up from the preceding category (for example, the ten-year category includes all minimums longer than five years up to exactly ten years). Minimum term averages are based on raw data (with life sentences excluded from the calculations).

SOURCE: Corrections Management Information System (CMIS)

Page 1 of 3

		ND TOTALS IOLATIONS ATTEMPTS
Compiled Laws	s Offense M	ax. Penalty
333.17766C1	Contr. Sub - Ephedrine/Pseudo ephedrine Poss Over 12 Grams	- 2 ATTEMPTS
333.73413	Contr. Sub - Imitation Mfg/ Distribution	2 ATTEMPTS
333.74012A	Contr. Sub - Delivery/Manufactur (Narcotic or Cocaine)	e LIFE ATTEMPTS
333.74012A1	Contr. Sub - Del/Mfg (Narc. or Cocaine) 1,000 or More Grams	LIFE ATTEMPTS
333.74012A2	Contr. Sub - Del/Mfg (Narc. or Cocaine) 450 - 999 Grams	30 ATTEMPTS
333.74012A3	Contr. Sub - Del/Mfg (Narc. or Cocaine) 50 - 449 Grams	20 ATTEMPTS
333.74012A4	Contr. Sub - Del/Mfg (Narc. or Cocaine) Under 50 Grams	20 ATTEMPTS
333.74012B-A	Contr. Sub - Del/Mfg (Schedules 1-3), Except Marijuana	7 ATTEMPTS
333.74012B1	Contr. Sub - Del/Mfg Meth/ Ecstasy Ecstasy	20 ATTEMPTS
333.74012C-A	Contr. Sub - Del/Mfg (Schedule 4)	4 ATTEMPTS
333.74012D1	Contr. Sub - Del/Mfg 45 or More Kilograms Marijuana	15 ATTEMPTS
333.74012D2	Contr. Sub - Del/Mfg 5 - < 45 Kilograms Marijuana	7 ATTEMPTS
333.74012D3	Contr. Sub - Del/Mfg Marijuana	4 ATTEMPTS
333.74012F	Prescription Forms - Del/Mfg/ Intent	7 ATTEMPTS
333.7401C2A	Contr. Sub - Operate/Maintain A Lab	10 ATTEMPTS
333.7401C2B	Contr. Sub - Operate/Maintain Lab Near Minor	20 ATTEMPTS
333.7401C2C	Contr. Sub - Operate/Maintain Lab Involve Hazardous Waste	20 ATTEMPTS
333.7401C2D	Contr. Sub - Operate/Maintain Lab Near Specified Places	20 ATTEMPTS

TOTAL	.5	1	1.5	2	2.5	3	3.5	4	4.5	5	10	15	20	25	>25	LIFE	AVG
3,437	53	378	376	586	191	299	86	156	135	175	633	135	103	19	11	101	4.5
3,351	43	339	370	571	186	296	85	155	135	175	630	134	102	19	10	101	4.6
86	10	39	6	15	5	3	1	1			3	1	1		1		2.3
1			1														1.2
						4											1.0
9	3	1	2	2		1											1.2
3																3	
203 3					1	2		3 1		4	36	34	33 1	10	10 1	70	14.7 21.3
171						3		6	4	3	59	38	53	4	-	1	12.9
									·		0,						12.7
530		5	7	23	12	41	16	30	49	49	257	31	5	2		3	6.5
1,046	9	158	1 161	2 275	95	112	34	67	9	52	60	10	1	2		1	2.1
1,046	7	36	4	7	95 1	1 12	34	67	9	52	1	10	1	2		'	1.3
45	1	10	8	18	1	4	2				1						1.9
207	1	1	2	15	12	31	9	12	35	20	63	6					4.7
4		1 1		1 2	1	1					1						3.3 1.8
15		1	2	3		2	1	2			4						3.4
1 13		3	5	1	1	1	1	1		1							3.3 1.9
13		3				· ·		·									1.7
205	9	49	49	63	18	13		4									1.6
4	2	2		3		1											.6 2.1
4				١		'											2.1
16		1	3	5	2					3	1	1					3.4
1 5				1													1.9
5								1	1		3						5.7
20						4	1		1	4	9		1				6.0
20						2		2	2	2	11	1					6.3

Page 2 of 3

		ND TOTALS IOLATIONS ATTEMPTS
Compiled Laws	Offense M	ax. Penalty
333.7401C2E	Contr. Sub - Operate/Maintain Involve Firearm	Lab 25 ATTEMPTS
333.7401C2F	Contr. Sub - Operate/Maintain Lab Involve Meth	20 ATTEMPTS
333.74022B	Contr. Sub - Create/Del/ Counterfeit Sub (Schedules 1-3)	5 ATTEMPTS
333.74022D	Contr. Sub - Create/Del/ Counterfeit Sub (Schedule 5)	2 ATTEMPTS
333.74022E	Contr. Sub - Create/Del/ Analogue	15 ATTEMPTS
333.7403	Contr. Sub - Possession	LIFE ATTEMPTS
333.74032A1	Contr. Sub - Poss (Narcotic/ Cocaine) 1,000 or More Grams	LIFE ATTEMPTS
333.74032A2	Contr. Sub - Poss (Narcotic/ Cocaine) 450 - 999 Grams	30 ATTEMPTS
333.74032A3	Contr. Sub - Poss (Narcotic/ Cocaine) 50 - 449 Grams	20 ATTEMPTS
333.74032A4	Contr. Sub - Poss (Narcotic/ Cocaine) 25 - 49 Grams	4 ATTEMPTS
333.74032A5	Contr. Sub - Poss (Narcotic/ Cocaine) Under 25 Grams	4 ATTEMPTS
333.74032B-A	Contr. Sub - Poss Analogues or Schedules 1-4	2 ATTEMPTS
333.74032B1	Contr. Sub - Poss Meth/Ecstasy	y 10 ATTEMPTS
333.74032D	Contr. Sub - Poss Marijuana	1 ATTEMPTS
333.74042A	Contr. Sub - Use (Narcotic/ Cocaine/Meth/Ecstasy)	1 ATTEMPTS
333.74042D	Contr. Sub - Use of Marijuana	MISD ATTEMPTS
333.7405D	Contr. Sub - Maintain a Drug House	2 ATTEMPTS
333.74071C	Contr. Sub - Obtain by Fraud	4 ATTEMPTS

TOTAL	.5	1	1.5	2	2.5	3	3.5	4	4.5	5	10	15	20	25	>25	LIFE	AVG
3,437	53	378	376	586	191	299	86	156	135	175	633	135	103	19	11	101	4.5
3,351	43	339	370	571	186	296	85	155	135	175	630	134	102	19	10	101	4.6
86	10	39	6	15	5	3	1	1			3	1	1		1		2.3
3									2		1						5.5
									-		· ·						0.0
223	1		1	18	15	42	9	15	29	23	66	4					4.5
2					1						1						4.4
1										1							5.0
1				1													2.0
							_										
3							2	1									3.3
1						1											3.0
'						'											3.0
32				1			1				5	1	1	1		22	10.4
02							·										10.1
18								1		3	5	3	6				12.1
65				4		6	2	2	3	6	36	3	2			1	7.1
1					1												2.5
4		1		2				1									2.2
								_									
314	16	84	88	75	25	17		2		2	5						1.6
2 19	1	4	7	5		1		1									1.6 1.5
19		6	/	ם				'									1.5
85	1	6	19	36	3	5	5	4		2	4						2.2
6	'		1	4	1			'			'						1.9
13	1	5	7														1.0
3		3															.8
1	1																.3
8		2	3	1		2											1.6
10																	1.0
12		1	4	4	1	2											1.8
											i						

\circ

2009 Total Prisoner Population by Minimum Term Distribution - Drug Offenses

Page 3 of 3

	0.0	AND TOTALS
		ATTEMPTS
Compiled Laws	o Offense	Max. Penalty
333.74071G	Contr. Sub - Counterfeit Prescription Form	4 ATTEMPTS
333.7410	Contr. Sub - Deliver to Minor/ Possess on School Property	60 ATTEMPTS
333.74101-A	Contr. Sub - Deliver to Minor (Narcotic/Cocaine) < 50 Grams	40 ATTEMPTS
333.74101-D	Contr. Sub - Deliver to Minor (Sched. 4 and Marijuana)	8 ATTEMPTS
333.74102-A	Contr. Sub - Del Schl/Library Pro (Narc/Cocaine) < 50 Grams	op 60 ATTEMPTS
333.74103	Contr. Sub - Poss w/Int Del Schl Library (Narc/Cocaine) <50 Gram	
333.7416	Contr. Sub - Induce Minor to Commit Felony	LIFE ATTEMPTS

TOTAL	.5	1	1.5	2	2.5	3	3.5	4	4.5	5	10	15	20	25	>25	LIFE	AVG
3,437	53	378	376	586	191	299	86	156	135	175	633	135	103	19	11	101	4.5
3,351	43	339	370	571	186	296	85	155	135	175	630	134	102	19	10	101	4.6
86	10	39	6	15	5	3	1	1			3	1	1		1		2.3
1				1													1.9
1											1						10.0
5											3	2					11.0
2			1	1													1.7
15		1		10		2	2										2.2
2				2													2.0
2						1	1										3.2

NOTES: Be sure to check for related offense codes when examining a particular type of crime. They may or may not be in sequential order or even on the same page.

Largest minimum term is reported.

When minimum terms exceed maximum penalties, that may be due to anomalies in criminal justice practices, habitualized offenses, database errors, etc.

Each minimum term category is rounded up from the preceding category (for example, the ten-year category includes all minimums longer than five years up to exactly ten years).

Minimum term averages are based on raw data (with life sentences excluded from the calculations).

SOURCE: Corrections Management Information System (CMIS)

	GR	AND TOTALS
		VIOLATIONS
		ATTEMPTS
Compiled Laws	Offense	Max. Penalty
257.602A2	Police Officer - Flee -	2
	4th Degree Vehicle Code	ATTEMPTS
257.602A3-A	Police Officer - Flee -	5
	3rd Degree Vehicle Code	ATTEMPTS
257.602A3	Police Officer - Flee -	4
	3rd Degree Vehicle Code	ATTEMPTS
257.602A4-A	Police Officer - Flee -	10
	2nd Degree Vehicle Code	ATTEMPTS
257.602A5	Police Officer - Flee -	15
	1st Degree Vehicle Code	ATTEMPTS
257.617	Fail to Stop at Accident -	5
	Serious Impairment/Death	ATTEMPTS
257.6173	Fail to Stop at Accident -	15
	At Fault Death Result	ATTEMPTS
257.6254	OWI - Cause Death	15
		ATTEMPTS
257.6254A	OWI - Cause Death	15
		ATTEMPTS
257.6254B	OWI - Cause Death to	20
	Emergency Personnel	ATTEMPTS
257.6255-A	OWI - Cause Serious Injury	5
		ATTEMPTS
257.6255	OWI - Cause Incapacitating	5
	Injury	ATTEMPTS
257.9044	Operate - License Suspended	
	Revoked/Denied Cause Death	ATTEMPTS
257.9045	Operate - Lic Suspended/Revoke	
	Denied Cause Serious Injury	ATTEMPTS
287.3231	Animals - Dangerous Animal	
	Cause Death	ATTEMPTS
287.3232	Animals - Dangerous Animal	
	Cause Serious Injury	ATTEMPTS
324.31154	Water Resources Protection	5
	Violation Endangerment/Death	
324.801764	Marine Safety, OUIL Cause	15
	Death	ATTEMPTS
333.5210	AIDS - Sexual Penetration w	
	Uninformed Partner	ATTEMPTS

TOTAL 1 1.5 2 2.5 3 3.5 4 4.5 5 10 10 20 25 25 10 10 31,990 67 716 1,103 1,851 894 1,555 672 1,178 672 1,886 6,784 3,641 2,447 1,676 1,994 4,854 11,10 1,10																		
31,532	TOTAL	.5	1	1.5	2	2.5	3	3.5	4	4.5	5	10	15	20	25	>25	LIFE	AVG
458 6 56 78 125 29 20 24 6 5 9 26 15 17 8 8 26 4.5 24 7 9 4 2 1 1 1 0 0 0 1.6 256 6 70 60 65 15 20 5 10 1 1 3 0 1.7 1.3 1.3 1.9 1.9 24 6 9 0 0 1.7 1.3 1.9 1.9 24 6 9 0 0 1.0 1.1 1.3 1.0 </td <td>31,990</td> <td>67</td> <td>716</td> <td>1,103</td> <td>1,851</td> <td>894</td> <td>1,555</td> <td>672</td> <td>1,178</td> <td>672</td> <td>1,886</td> <td>6,784</td> <td>3,641</td> <td>2,447</td> <td>1,676</td> <td>1,994</td> <td>4,854</td> <td>11.0</td>	31,990	67	716	1,103	1,851	894	1,555	672	1,178	672	1,886	6,784	3,641	2,447	1,676	1,994	4,854	11.0
24 7 9 4 2 1	31,532	61	660	1,025	1,726	865	1,535	648	1,172	667	1,877	6,758	3,626	2,430	1,668	1,986	4,828	11.1
256	458	6	56	78	125	29	20	24	6	5	9	26	15	17	8	8	26	4.5
256																		
1 1 2 3 12 5 5 4 6 9 3.0 2.0 3.0 2.0 4 3.0 2.0 7.4 2.0 7.4 2.0 7.4 2.0 7.4 2.0 7.4 2.0 7.4 2.0 7.4 2.0 7.4 2.3 2.3 2.3 4 9 1 2 4 2 1 1 3 2.23 4 4.5 4.5 4.5 4.5 4.5 4.5 4.5 4.5 4.5 4.5 4.5 4.5 4.5 4.6 </td <td></td>																		
2 2 3 12 5 5 4 6 9 3.0 3.0 2.0 7.4 25 1 1 4 9 1 2 4 2 1 3 2 4 4 4.5 4.5 194 4 7 8 12 9 24 8 22 86 10 2 1 1 6.1 2 3.0 4.6 4.6 4.6 4.6 4.5 4.5 4.5 4.5 4.5 4.5 4.6 4.5 4.6		6	70		65	15	20	5	10	1	1	3						
86 1 8 6 27 3 12 5 5 4 6 9 3.0 7.4 25 1 1 4 9 1 2 4 2 1 3 4.5 4.5 194 4 7 8 12 9 24 8 22 86 10 2 1 1 6.1 2.3 4.6 1 3 4 7 8 12 9 24 8 22 86 10 2 1 1 6.1 2.3 5 4 4 7 8 12 9 24 8 22 86 10 2 1 1 6.1 2.3 5 4 4 7 1 3 5 2 2.9 2.9 2.9 2.9 2.9 2.9 2.1 3 3 3 3 3 3				1	2													
1 1 1 3 2.0 7.4 25 1 1 4 9 1 2 4 2 1 3 4.5 194 4 7 8 12 9 24 8 22 86 10 2 1 1 6.1 2.3 5 1 1 1 1 1 2 1 1 6.1 2.3 61 2 13 20 4 4 7 1 3 5 2 2.9 1 1 4 1 1 1 6 1 1 6.0 7 2 3 1 1 1 6 1 1 6.0 1 1 1 1 1 1 1 5.0 2 1 1 1 1 1 5.0	2																	
4 1 1 3 7.4 25 1 1 4 9 1 2 4 2 1 2.3 15 3 3 3 3 2 4 4 4.5 194 4 7 8 12 9 24 8 22 86 10 2 1 1 6.1 2 1 1 1 1 1 2 1 1 6.1 1 1 1 1 1 1 2 2 2.9 1 1 1 1 1 1 1 6 1 1 6.0 17 2 3 1 1 1 6 1 1 6.0 1 1 1 1 1 1 1 1 6 1 1 6.0 1 1 1 1 1 1 1 6 1 1 1 6.0 1 1		1	8	6		3	12	5	5	4	6	9						
25 1 1 4 9 1 2 4 2 1 0 2.3 15 3 3 3 3 2 4 0 4.5 194 4 7 8 12 9 24 8 22 86 10 2 1 1 6.1 2.3 5 1 1 1 1 1 2 3.0 4.6 1 1 1 1 3 5 2 2.9 1 1 1 1 1 3 5 2 2.9 1 1 4 1 1 1 6 1 1 6.0 7 2 3 1 1 1 4 1 1 1 4 5.0 1 1 1 1 1 4 1 1 4 4 7 1 4 4 7 1 4 4 7 1 4 4 7 <t< td=""><td></td><td></td><td></td><td></td><td>1</td><td></td><td></td><td></td><td></td><td>1</td><td></td><td>3</td><td></td><td></td><td></td><td></td><td></td><td></td></t<>					1					1		3						
15 3 3 3 2 4 4 4.5 194 4 7 8 12 9 24 8 22 86 10 2 1 1 6.1 2.3 5 1 1 1 1 1 2 4.6 1 1 1 1 3 5 2 2.9 1 1 1 1 1 3 5 2 2.9 1 1 4 1 1 1 6 1 1 6.0 7 2 3 1 1 1 6 1 1 6.0 1 1 1 1 1 1 5.0 2 1 1 1 1 5.3																		
194 4 7 8 12 9 24 8 22 86 10 2 1 1 6.1 2.3 5 1 1 1 1 1 2 4.6 3.0 61 2 13 20 4 4 7 1 3 5 2 2.9 1 1 4 1 1 1 6 1 1 6.0 7 2 3 1 1 6 1 1 6.0 1 1 1 1 1 1 5.0 2 1 1 1 1 5.3	25	1	1	4	9	1	2	4	2		1							2.3
3 2 1 1 1 2 4.6 1 1 1 1 3.0 3.0 61 2 13 20 4 4 7 1 3 5 2 2.9 1 1 4 1 1 1 6 1 1 6.0 7 2 3 1 1 6 1 1 6.0 1 1 1 1 1 3.6 1 1 1 1 5.0 2 1 1 1 5.3	15					3	3			3	2	4						4.5
5 1 1 1 2				4		8	12	9	24	8	22	86	10	2		1	1	
1 1 1 3.0 61 2 13 20 4 4 7 1 3 5 2 2.9 1 1 1 4 1 1 1 6 1 1 6.0 1 2 3 1 1 6 1 1 6.0 7 2 3 1 1 3.6 1 1 1 3.6 3.6 1 1 3 3.0 3.0 2 1 3 3.0 3.0 3.0 1 3 3 3.0 3.0 3.0 2 3 3 3 3.1 3.0 3.0 3 3 3 3 3.0 3.0 3.0 3.0 3.0 3 4 1 1 1 3 3.0 3.0 3.0 3.0 3.0 3.0 3.0 3.0 3.0 3.0 3.0 3.0 3.0 3.0 3.0 3.0	3				2													
61 2 13 20 4 4 7 1 3 5 2 29 1 1 1 4 1 1 1 6 1 1 60 7 2 3 1 1 6 1 1 2.1 1 1 1 1 1 3.6 1 1 1 1 5.0 2 1 1 1 5.3								1			1	2						
1 1 1 4 1 1 1 6 1 1 6.0 7 2 3 1 1 6 1 1 2.1 1 1 1 1 1 3.6 1 1 1 1 5.0 2 1 1 5.3	1						1											3.0
17 1 4 1 1 1 6 1 1 6.0 7 2 3 1 1 3.6 1 1 1 1 1 5.0 2 1 1 1 5.3	61		2	13	20	4	4	7	1		3	5	2					2.9
7 2 3 1 1 2.1 1 1 1 3.6 1 1 1 1.5 1 1 1 5.0 2 1 1 5.3	1		1															1.0
1 1 1 3.6 1 1 1.5 1 1 5.0 2 1 1 5.3	17				1	4	1	1	1	1		6	1	1				6.0
1 1 1 1 2 1 1 5.3	7			2	3			1	1									2.1
1 1 5.0 2 1 1 5.3	1								1									3.6
2 1 1 5.3	1			1														1.5
	1										1							5.0
4 1 3 3.2	2					1						1						5.3
	4		1						3									3.2

Page 2 of 11

rage 2 or 11																		
	TOTAL	.5	1	1.5	2	2.5	3	3.5	4	4.5	5	10	15	20	25	>25	LIFE	AVG
GRAND TOTALS	31,990	67	716	1,103	1,851	894	1,555	672	1,178	672	1,886	6,784	3,641	2,447	1,676	1,994	4,854	11.0
VIOLATIONS	31,532	61	660	1,025	1,726	865	1,535	648	1,172	667	1,877	6,758	3,626	2,430	1,668	1,986	4,828	11.1
ATTEMPTS	458	6	56	78	125	29	20	24	6	5	9	26	15	17	8	8	26	4.5
Compiled Laws Offense Max. Penalty																		
333.7401A Contr. Sub - Delivery to Commit 20 Criminal Sexual Conduct ATTEMPTS	1									1								4.3
436.17012 Alcohol - Sell/Furnish to Minor 10 Cause Death ATTEMPTS	1				1													2.0
722.675 Children - Distribute Obscene 2 Matter to ATTEMPTS	1			1														1.3
750.10A Sexually Delinquent Person LIFE ATTEMPTS	11	1			1		3				1	4	1					5.7
750.110A2 Home Invasion - 1st Degree 20 ATTEMPTS	1,570 31	3	19 8	20 5	77 7	55 5	103 1	25	86	90	156	708 5	154	52	15	6	1	7.0 2.6
750.1227B Witness - Bribe/Intimidate/ 10	9				1				1		6	1						4.6
Interfere Max > 10 yrs ATTEMPTS	1				1													1.9
750.1227C Witness - Intimidate/Threaten 15 to Kill or Injure ATTEMPTS	13				2	1		3		1	2	4						4.5
750.1228 Witness - Retaliate Against 10 ATTEMPTS	2		1	1														1.2
750.136A Torturing Children 10 ATTEMPTS	1															1		30.0
750.136B Child Abuse 15 ATTEMPTS	1												1					15.0
750.136B2 Child Abuse - 1st Degree 15 ATTEMPTS	128 6		3	4 2	6 2	4	10	4 2	13	3	20	52	4	2	1	1	1	6.4 2.2
750.136B3 Child Abuse - 2nd Degree 4 ATTEMPTS	34	1	6	7	10	5	1		3			1						2.1
750.136B4 Child Abuse - 3rd Degree 2 ATTEMPTS	10		1	3	3	1	1		1									1.9
750.145A-A Children - Accost for Immoral 4 Purposes ATTEMPTS	43		3	9	19	6	3		3									2.0 1.3
750.145A Accost/Solicit Child for 1	1						1											3.0
750.145BA Children - Accost for Immoral 10	1			1														1.2
2nd + Offense ATTEMPTS 750.145C Child Sexually Abusive Activity 20 ATTEMPTS	1											1						8.0
750.145C2 Child Sexually Abusive Activity 20	160		5	7	11	8	21	1	2	5	15	60	22	3				6.5
ATTEMPTS 750.145C3 Child Sexually Abusive Activity, 7	1 12		1	1 2	3		3	2			1							1.5 2.4
Promote or Distribute ATTEMPTS	12		1		٥		ا ا	2			1							2.4

Page 3 of 11

rage 5 or	, ,																			
			TOTAL	.5	1	1.5	2	2.5	3	3.5	4	4.5	5	10	15	20	25	>25	LIFE	AVG
	GRA	ND TOTALS	31,990	67	716	1,103	1,851	894	1,555	672	1,178	672	1,886	6,784	3,641	2,447	1,676	1,994	4,854	11.0
	V	/IOLATIONS	31,532	61		1,025	1 1	865	1,535	648	1,172	667	1,877	6,758	3,626	2,430	1,668	1,986	4,828	11.1
		ATTEMPTS	458	6	56	78	125	29	20	24	6	5	9	26	15	I	8	8	26	4.5
Compiled Law	s Offense N	Max. Penalty																		
750.145C4-A	,	4	37		4	12	16	3	1		1									1.7
	Material, Possess	ATTEMPTS	1			1														1.3
750.145D2C	Computer/Internet - Comm w/ Other Plan Crime Max 2 - < 4 yrs		2					2												2.5
750.145D2D		10	20	1	3	3	7		4	1	1									1.9
750.145D2E	Computer/Internet - Comm w/O	ther 15	4				1		1		1			1						3.7
750.145D2F	Plan Crime Max 10 - < 15 yrs Computer/Internet - Comm w/		84		26	17	12	3	4		4	3	5	10						2.6
7E0 14EN2	Other Plan Crime Max 15+ yrs	ATTEMPTS							1											2.7
750.145N2	Vulnerable Adult Abuse - 2nd Degree	4 ATTEMPTS	1						1											2.7
750.145N3	Vulnerable Adult Abuse - 3rd Degree	2 ATTEMPTS	1		1															1.0
750.157B	Homicide - Solicitation of Murder	r LIFE	8												2			4	2	27.8
750.157B2	Homicide - Solicitation of Murder	ATTEMPTS r LIFE	29					1		2	1	1	3	10	2	3	1	5		15.4
		ATTEMPTS	1						1											3.0
750.157C	Minors - Induce to Commit Felony	LIFE ATTEMPTS	1																1	
750.158	Sodomy	15 ATTEMPTS	4		1	1		1		1										2.0
750.197C-A	Assault of Prison Employee	4 ATTEMPTS	114	1	20	25	29	16	6	3	8	2	4							2.0
750.197C	Escape - From Jail Through Viol		12 46	1	10 13	1 3	14	2	6	1	1	1	1	4						.9 2.5
730.1370	or Asslt Prison Employee	ATTEMPTS	9	1	6	1	1	_		_		_	_							1.0
750.206	Explosives - Place w/Intent	25	1											1						7.5
750 207	to Damage	ATTEMPTS	3												1				2	15.0
750.207	Explosives - Place Near Property	LIFE ATTEMPTS	3												1				2	15.0
750.2072B	Explosives - Place Near Property		1												1					11.7
750 200	Cause Property Damage	ATTEMPTS														-		1		26.5
750.208	Explosives - Aid/Abet Placement	t 15 ATTEMPTS	2													1		1		26.5
750.209	Explosives - Place w/Intent	LIFE ATTEMPTS	1											1						7.0
750.209A	Explosives - Poss w/Intent	10	1						1											2.7
	to Terrorize	ATTEMPTS																		

		GRA	ND TOTALS
		\ <u>\</u>	IOLATIONS
		v	ATTEMPTS
	Compiled Laws		lax. Penalty
	750.2102A	Explosives - Poss Bomb	15
		w/Unlawful Intent	ATTEMPTS
	750.2102C	Explosives - Poss Bomb w/Unlaw	
-	=== =	Intent Cause Physical Injury	ATTEMPTS
	750.211A2A-A	Exposives - Mfg/Poss Molotov	4 ATTEMPTS
-	750.211A2A	Cocktail Exposives - Mfg/Poss Explosive	ATTEMPTS
	/50.211AZA	Other w/Malicious Intent	/ 15 ATTEMPTS
	750.211A2B	Exposives - Mfg/Poss Molotov	20
	750.211A2D	Cocktail/Other w/Prop Damage	ATTEMPTS
	750.211A2C	Exposives - Mfg/Poss Molotov	25
	, 55:227:25	Cocktail/Other w/Physical Injury	ATTEMPTS
	750.213	Extortion	20
			ATTEMPTS
	750.234A	Weapons - Firearms, Discharge	e 4
		from Vehicle	ATTEMPTS
	750.234B	Weapons - Firearms, Discharg	je 4
		in/at Bldg	ATTEMPTS
	750.240	Willfully Raise False Fire Alarm	
	750 246 4		ATTEMPTS
	750.316-A	Homicide - Murder 1st Degree	e, LIFE ATTEMPTS
	750.316-B	Premeditated Homicide - Felony Murder	LIFE
	/30.310-D	Hornicide - Felony Murder	ATTEMPTS
	750.316-C	Homicide - Open Murder,	LIFE
		Statutory Short Form	ATTEMPTS
	750.316-D	Homicide - Murder of Peace/	LIFE
		Corrections Officer	ATTEMPTS
	750.316	Homicide	LIFE
			ATTEMP[TS
	750.317	Homicide - Murder 2nd Degree	
			ATTEMPTS
	750.317A	Deliver Controlled Substance	LIFE
		Cause Death	ATTEMPTS
	750.321-A	Homicide - Manslaughter,	15
	750 221 0	Statutory Short Form	ATTEMPTS
	750.321-C	Homicide - Manslaughter,	15
		Involuntary	ATTEMPTS

TOTAL	.5	1	1.5	2	2.5	3	3.5	4	4.5	5	10	15	20	25	>25	LIFE	AVG
31,990	67		I	1,851		1,555	ı	1,178				I	2,447	ı	l		11.0
31,532	61	660	1,025	1,726	865	1,535	648	1,172	667	1,877	6,758	3,626	2,430	1,668	1,986	4,828	11.1
458	6	56	78	125	29	20	24	6	5	9	26	15	17	8	8	26	4.5
1			1									1					1.2 14.3
1												_					17.5
1			1														1.1
13		1			1	1	1			6	3						5.0
15		1				_	1										5.0
6			1					1	1	1	2						4.8
1												1					15.0
1																	13.0
40		1		3	1	3		4		3	14	4	5	1	1		9.5
<u>1</u>				2								1					13.3
2																	2.0
5			1	2	1	1											2.1
1					1								_				2.5
1					1												2.5
904				1								1	1	1	2	898	21.1
3																3	20.0
554													1		1	552	30.0
207													3	5	10	189	34.4
1																1	
1																1	
1,754												1		3	6	1,744	29.9
															11		
3,728				1		2	1	1		15	172	489	763	735 2	868	681 7	24.5 22.8
23 15				1	2	2			1		1 4	3	7	-	1		9.4
																	J. 1
204				3	5	9	2	10	10	29	108	19	6		3		8.0
1 109			2	3	1	1 4	2	7	3	15	54	14	4				3.0 7.6
109				3	1	4			٥	13	34	14	4				7.0

Page 5 of 11

raye 5 UI	1 1																			
			TOTAL	.5	1	1.5	2	2.5	3	3.5	4	4.5	5	10	15	20	25	>25	LIFE	AVG
	CDA	ND TOTALS	31,990	67		1,103	1,851	894			1,178	_				2,447		1.994	4,854	11.0
		/IOLATIONS	31,532	61	l .	1,025	1,726	865			1,170	667				2,447		1,994	4,828	11.0
	V	ATTEMPTS	458	6	56	I '	1,726	29	20	24	6	5	9	26	15	l .	8	1,960	26	4.5
Compiled Law	s Offense N	1	436	0	30	/ 6	123	29	20	24		5	9	20	13	'/	0	0	20	4.5
		Max. Penalty					2							25	4					7.4
750.321-E	Homicide - Manslaughter with Motor Vehicle	15 ATTEMPTS	64				2		4		9	2	5 1	35	4	3				7.4 5.0
750.321	Homicide - Manslaughter	15	55	1					2	2	2		6	25	7	7		3		11.3
		ATTEMPTS																		
750.322	Homicide - Willful Killing of	15	1													1				20.0
750.004	Unborn Child	ATTEMPTS																		4 (
750.324	Homicide - Negligent Homicide	e 2 ATTEMPTS	6		1	4					1									1.6
750.329	Homicide - Manslaughter, Death		16						2		4	1	1	8						5.9
750.329A	by Weapon Aimed w/out Malice Suicide - Assisting	5	1						1											3.0
750.525A	Suicide Assisting	ATTEMPTS	1						1											5.0
750.335A	Indecent Exposure (Sexually	1	15	1			3		2		1	1	1	6						4.4
	Delinquent Person)	ATTEMPTS																		
750.335A2B	Aggravated Indecent Exposur	e 2 ATTEMPTS	17 1		3 1	8	3		1				1	1						1.9 1.0
750.335A2C	Indecent Exposure by Sexually		12		<u>'</u>		2	3	2				2	2	1					4.6
	Delinquent Person	ATTEMPTS																		
750.336	Indecent Liberties with Child	10	1										1							5.0
750,220	(nl WM) Gross Indecency Between	ATTEMPTS 5	4	1		1		1						1						2.8
750.338	Males, Commit/Procure	ATTEMPTS	4	1		1		1						1						2.8
750.338B	Gross Indecency Male and	5	17			2	8	2	2	1			1		1					2.9
	Female, Commit/Procure	ATTEMPTS	1				1													1.7
750.349	Kidnapping	LIFE	326			1	1		2		2	2	10	55	63	49	29	49	63	19.5
750.349A	Prisoner Taking a Hostage	ATTEMPTS LIFE	<u>5</u>				2							1	2 1	1		1 2	2	11.5 30.3
/30.349A	rnsoner taking a nostage	ATTEMPTS	/												1	1				30.3
750.349B	Unlawful Imprisonment	15	48			1	4	4	3	3	5	3	5	11	6	1		1	1	7.6
	(restraint)	ATTEMPTS	2					1		1										2.7
750.350	Kidnapping - Child Enticemen		19			1		_		1	1	3	3	4		2	1	2	1	12.1
750.350A1	Kidnapping - Custodial	ATTEMPTS 1	1		1	-	\vdash	1												2.4
/30.330A1	Interference	ATTEMPTS	1																	.,
750.377B	Mal. Destr. Fire/Police Prop.	4	64	4	13	19	14	3	6	2	3									1.7
		ATTEMPTS	2			1		1												1.8
750.377C	School Bus - Intentional	5 ATTEMPTS	1			1														1.5
	Damage	ATTEMPTS				l										l				

Page 6 of 11

r ago o c																				
			TOTAL	.5	1	1.5	2	2.5	3	3.5	4	4.5	5	10	15	20	25	>25	LIFE	AVG
	G	RAND TOTALS	31,990	67	716	1,103	1,851	894	1,555	672	1,178	672	1,886	6,784	3,641	2,447	1,676	1,994	4,854	11.0
		VIOLATIONS	31,532	61	660	1,025	1,726	865	1,535	648	1,172	667	1,877	6,758	3,626	2,430	1,668	1,986	4,828	11.1
		ATTEMPTS	458	6	56	78	125	29	20	24	6	5	9	26	15	17	8	8	26	4.5
Compiled	Laws Offense	Max. Penalty																		
750.397	Mayhem	10 ATTEMPTS	2				1							1						4.9
750.411H	12B Stalking a Minor	5 ATTEMPTS	5		1	1	2							1						3.2
750.411I	Stalking - Aggravated	5 ATTEMPTS	103	1	18	21 2	22	11	7	5	7		3	4	3			1		2.8 1.3
750.4111	2B Stalking a Minor - Aggravat		4				3		1											2.2
750.4362	Poison - Food/Drink/Medicin Water Supply		4				2				1			1						4.0
750.455	Prostitution - Pandering	20 ATTEMPTS	5				1		1					3						5.8
750.459	Prostitution - Transport Fem (perhaps compel)	ale 20 ATTEMPTS	6						3						2		1			9.8
750.479-			11	1	1	4	2	1	1	1										1.7
750.4792		uct 2 ATTEMPTS	2		1	1														1.2
750.479A	A2 Police Officer - Flee (Penal Co 4th Degree	de) 2 ATTEMPTS	16			8	2	5	1											1.7
750.479A	-	de) 5 ATTEMPTS	104		3	24	27	12	16	2	6	3	4	7						2.6
750.479A		de) 10 ATTEMPTS	29				5	3	1	1	6	1	3	6	2	1				5.4
750.479A			1											1						8.0
750.479A			1						1											3.0
750.479A	<u> </u>	de) 15 ATTEMPTS	1												1					15.0
750.479B	<u> </u>	4 ATTEMPTS	1								1									4.0
750.479B			9 2				2			1	2		1	2	1				1	5.5 2.4
750.483A	A2B Interfere w/Crime Report Threat to Kill/Injure	10 ATTEMPTS	5				1		1	'	1		1	1						4.0
750.483A	A4B Interfere w/Police Investigat	ion 10	1											1						9.0
	Threat to Kill/Injure	ATTEMPTS	1			1														1.3

Page 7 of 11

rage / er r																				
			TOTAL	.5	1	1.5	2	2.5	3	3.5	4	4.5	5	10	15	20	25	>25	LIFE	AVG
	GR	AND TOTALS	31,990	67	716	1,103	1,851	894	1,555	672	1,178	672	1,886	6,784	3,641	2,447	1,676	1,994	4,854	11.0
		VIOLATIONS	31,532	61	660	1,025	1,726	865	1,535	648	1,172	667	1,877	6,758	3,626	2,430	1,668	1,986	4,828	11.1
		ATTEMPTS	458	6	56	78	125	29	20	24	6	5	9	26	15	17	8	8	26	4.5
Compiled Laws	Offense	Max. Penalty																		
750.520	Rape	LIFE ATTEMPTS	18											1	1		1	2	13	35.3
750.520B	CSC - 1st Degree - Multiple	LIFE	1,213				1	2	3	4	6	5	16	191	233	200	144	226	182	20.8
	Variables	ATTEMPTS	8					1	1							2	2		2	15.5
750.520B1A	CSC - 1st Degree - Person	LIFE	1,772		3	1	15	18	30	27	29	17	76	490	441	267	155	136	67	14.4
7F0 F20D1D	Under 13 CSC - 1st Degree - Relationshi	ATTEMPTS	11			1	4	1	1 2	3	4	6	22	100	133	C 4	20	20	9	4.2 14.2
750.520B1B	CSC - 1st Degree - Relationshi	p LIFE ATTEMPTS	426			1	3	1		3	4	Ь	23	109	133	64	39	29	9	20.0
750.520B1C	CSC - 1st Degree - During	LIFE	145				1		1		1	1	1	20	32	17	16	40	15	
750.520510	Felony	ATTEMPTS	2				1 1					_	*	20	1	-′	10	'0	13	8.5
750.520B1D	CSC - 1st Degree - Accomplice		55						1				3	11	13	9	5	10	3	18.5
750.520B1E	CSC - 1st Degree -	LIFE	216					1		1	1	1	2	27	50	42	24	46	21	20.9
	Weapon Used	ATTEMPTS	4											1			1	2		26.2
750.520B1F	CSC - 1st Degree -	LIFE	258		1			1	3		2	1	4	44	56	49	46	38	13	19.2
	Personal Injury	ATTEMPTS	4					1		2				1						4.7
750.520B1G	CSC - 1st Degree - Injury to Incap. Victim	LIFE ATTEMPTS	6										1	1	2	1	1			14.1
750.520B1H	CSC - 1st Degree - Mentally Disabled Relationship	LIFE ATTEMPTS	17						1				1	4	3	5		3		15.6
750.520B2B	CSC - 1st Degree - Person < 1 Defendant 17 yrs. or Older	.3, LIFE ATTEMPTS	44					1					1	4	4	3	26	5		22.9
750.520B2C	CSC - 1st Degree - Person < 1 Defendant 17 yrs. or Older, 2nd		2																2	
750.520C	CSC - 2nd Degree - Multiple	15	310	1	10	10	38	12	28	14	30	9	47	84	20	5	2			5.5
	Variables	ATTEMPTS	6			1	4			1										2.1
750.520C1A	CSC - 2nd Degree - Person	15	1,272	1	33	50	149	67	144	50	90	15	196	400	57	19		1		5.3
750 530615	Under 13	ATTEMPTS	26		4	14	12 24	1	33	2	17		32	60	3				1	2.3
750.520C1B	CSC - 2nd Degree - Relationshi	ip 15 ATTEMPTS	206 6		3	14	24	6	33	10 1	1/	2	32	60	3	1				4.6 2.0
750.520C1C	CSC - 2nd Degree -	15	19		1	1	3	2	4	1	1		1	8						4.5
750.520010	During Felony	ATTEMPTS	19					_												7.5
750.520C1D	CSC - 2nd Degree - Accomplice		10			1	2		1	1	1			4						4.3
		ATTEMPTS	1		1															1.0
750.520C1E	CSC - 2nd Degree -	15	12	1		1	2			1	1		1	4		1				5.5
	Weapon Used	ATTEMPTS																		
750.520C1F	CSC - 2nd Degree -	15	71		1	3	8	3	6	3	10	2	13	16	2	3		1		5.8
	Personal Injury	ATTEMPTS	4			2			1						1					4.4

Page 8 of 11

Page 8 of 11																		
	TOTAL	.5	1	1.5	2	2.5	3	3.5	4	4.5	5	10	15	20	25	>25	LIFE	AVG
ODAND TO		+ -					_						_	_				
GRAND TOT				1,103	,		1,555		1,178	- 1				2,447			4,854	11.0
VIOLATIO				1,025	1,726		1,535		I ' I	- 1			l .	2,430				11.1
ATTEM		6	56	78	125	29	20	24	6	5	9	26	15	17	8	8	26	4.5
Compiled Laws Offense Max. Per	alty	\perp														<u> </u>	igsquare	
750.520C1G CSC - 2nd Degree - Injury to	15 6				1	2	1				1	1					1 1	3.8
Incap. Victim ATTEN							_	_									\longmapsto	
750.520C1H CSC - 2nd Degree - Mentally Disabled Relationship ATTEM	15 14			2	2		2	2	2		1	2	1				1 1	4.1
Disabled Relationship ATTEN 750.520C1I CSC - 2nd Degree -	15 1	+							1								\vdash	3.6
State Prisoner ATTEN																'	1 1	5.0
750.520C1K CSC - 2nd Degree -	15 4			1			2		1									2.7
County Prisoner ATTEM								1								'	1 1	3.3
750.520C1L CSC - 2nd Degree -	15 2				1			1										2.6
Detained Juvenile ATTEN																		
750.520C2B	15 52		2	1	3	6	7		3	1	10	18			1		1 1	5.3
Defendant 17 yrs. or Older ATTEM			47	4.0	1		40	1	25	4.5		400	25					2.6
750.520D CSC - 3rd Degree - Multiple Variables ATTEM	15 446 PTS 15		17 1	12 4	27 7	17 2	42	8	25	16	50	183 1	35	7	3	3	1	6.6 2.3
750.520D1A CSC - 3rd Degree -	15 1,035		26	41	75	<u>_</u> 39	105	30	79	50	127	408	41	13			1	5.5
Person 13-15 ATTEM	,		5	17	36	5	4	4	1	30	12/	400	11	15			-	1.9
750.520D1B CSC - 3rd Degree -	15 445	_	3	12	28	14	32	10	36	12	62	183	39	9	3	2		6.8
Force/Coercion ATTEN			3	5	3	2	2					1						2.3
750.520D1C	15 70		5	3	10	2	5	2	2	4	7	23	6	1				5.8
Incapacitated Victim ATTEM					1	1	1											2.4
750.520D1D CSC - 3rd Degree - Incest	15 94		1	2	3	4	9	12	3	3	12	43	2				1 1	5.9
750.520D1E CSC - 3rd Degree -	PTS 2		1	1	1	1	1					1					\vdash	1.7 4.1
Student 16 < 18 ATTEN			1			1	1					1					1 1	4.1
750.520E CSC - 4th Degree -	2 14		5	4	1	2	1					1						2.1
Multiple Variables ATTEM					-	_	-					_						
750.520E1A-A CSC - 4th Degree -	2 35	2	4	20	3	2		1	1		1	1						1.7
Victim 13-16 ATTEN		\perp																
750.520E1A CSC - 4th Degree -	2 50	3	4	26	6	4	2	1	1			3						1.8
Force/Coercion ATTEM		+				-		4									$\vdash \vdash \vdash$	1.0
750.520E1B CSC - 4th Degree - Incapacitated Victim ATTEM	2 6 PTS			4		1		1										1.8
750.520E1G CSC - 4th Degree - Incest	2 3	+		3					\vdash							\vdash	$\vdash \vdash \vdash$	1.3
ATTEN																		1.5
	IFE 17		1	1							4	7	2	2				9.0
ATTEM		<u></u>																
750.520G CSC - Assault w/Intent to	10 8			1	1						3	2	1					5.8
Commit Sexual Penetration ATTEM	PTS																	

		GR	AND TOTALS
			VIOLATIONS
			ATTEMPTS
	Compiled Laws	Offense	Max. Penalty
ľ	750.520G1	CSC - Assault w/Intent to	10
	750.52001	Commit Sexual Penetration	ATTEMPTS
	750.520G2	CSC - 2nd Degree Assault	5
			ATTEMPTS
	750.529	Robbery - Armed	LIFE
			ATTEMPTS
	750.529A	Carjacking	LIFE
			ATTEMPTS
	750.530	Robbery - Unarmed	15 ATTEMPTS
	750.531-A	Dank Dahhami	LIFE
	/50.531-A	Bank Robbery	ATTEMPTS
	750.531-B	Safe Breaking	LIFE
	750.551 5	Sale Breaking	ATTEMPTS
	750.531	Bank Robbery/Safe Breaking	LIFE
			ATTEMPTS
	750.539J2A1	Surveil Unclothed Person	2
			ATTEMPTS
	750.539J2B	Capture/Distribute Image	5
	750 5405B	of Unclothed Person	ATTEMPTS
	750.5405B	Interfer w/Electronic Commun cations Cause Injury/Death	ni- 4 ATTEMPTS
	750.72-A	Arson - Dwelling House	20
	750.72 A	Arson Dwelling House	ATTEMPTS
	750.72-B	Arson - Dwelling House	20
		Curtilage	ATTEMPTS
	750.72	Arson - Dwelling House/	20
		Curtilage	ATTEMPTS
	750.73	Arson - Real Property	10
	750 74:5:		ATTEMPTS
	750.741C1	Arson - Pers. Prop. \$1,000 -	5 ATTEMPTS
	750.741D1	< \$20,000 Arson - Pers. Prop. \$20,000	10
	, 50., 4101	or More	ATTEMPTS
	750.74B	Arson - Pers. Prop. Over \$50	
			ATTEMPTS
	750.75	Arson - Insured Property	10
			ATTEMPTS

TOTAL	.5	1	1.5	2	2.5	3	3.5	4	4.5	5	10	15	20	25	>25	LIFE	AVG
31,990	67	716	1,103	1,851	894	1,555	672	1,178	672	1,886	6,784	3,641	2,447	1,676	1,994	4,854	11.0
31,532	61	660	1,025	1,726	865	1,535	648	1,172	667	1,877	6,758	3,626	2,430	1,668	1,986	4,828	11.1
458	6	56	78	125	29	20	24	6	5	9	26	15	17	8	8	26	4.5
401		9	45	94	28	49	26	30	7	40	67	2		2	2		3.6
5			1	2		1	1										2.2
80		7	11	27	15	9	7	1		2						1	2.1
4,304		9	13	83	92	157	111	129	193	256	1,362	872	422	201	234	170	11.5
29		3	1	7		2	1		2	1	4	3	1	2	1	1	8.4
548		1		20	18	27	30	34	29	50	190	96	28	12	9	4	8.6
10		1	1	1	1				3	1	2						4.2
1,099 9	4	45	52 2	143 3	97	159	39	142	36	117 2	203 2	34	17	2	4	5	4.5 3.9
201		3	5	16	8	18	7	11	4	20	67	18	15	4	4	1	7.8
3						10	,	1	· ·	1	0,		1	·		-	9.1
87			4	6	5	13	4	6		12	20	11	4		2		6.6
1											1						9.5
22								2		2		4	5	4	1	4	16.8
2			1	1													1.5
5			2		2					1			_				2.5
,					_					1							2.5
5		1	2	2													1.4
1		1															1.0
152		3	1	9	3	15	2	7	18	21	54	14	4		1		6.5
5 12			1	3		1	1			3	1 6	1					3.2 6.7
12			_ ๋									_ ๋					J.,
14			1					2		3	5	1	1		1		8.9
4	1	2	ļ.,	1													1.0
63		4	7	12	4	7	4	3		9	7	3	2			1	4.3
<u>1</u>		1	1 4	2		2											1.5 1.7
2	1		1														.9
4		1	2			1											1.7
1	+									1			-				5.0
6			1	2				3									2.8

	age 10 or	, ,					
				TOTAL	.5	1	1.5
		GRA	ND TOTALS	31,990	67	716	1,103
			IOLATIONS	31,532	61		1,025
		•	ATTEMPTS	458	6	56	78
	Compiled Laws	Offense M	ax. Penalty	100		00	"
	750.77-B	Arson - Prepare to Burn Real/ Pers. Prop. Over \$50	4 ATTEMPTS	1			
	750.771C1	Arson - Prepare to Burn Prop. \$1,000 - < \$20,000	5 ATTEMPTS	1 1		1	1
	750.771D1	Arson - Prepare to Burn Prop. \$20,000 or More	10 ATTEMPTS	5 2			1
	750.814	Domestic Violence, 3rd Offense	2 ATTEMPTS	132		32	49
	750.81A	Asslt - Aggravated	1 ATTEMPTS	1	1		
	750.81A2	Domestic Violence - Aggravated	1 ATTEMPTS	1			
C	750.81A3	Domestic Violence - Aggravated 2nd Offense	2 ATTEMPTS	8		2	4
: - 64	750.81C2	Asslt/Battery of DHS Employee	2 ATTEMPTS	2		1	1
4	750.81D1	Police Officer - Asslt/Resist/ Obstruct	2 ATTEMPTS	262	9	61	106
	750.81D2	Police Officer - Asslt/Resist/ Obstruct Cause Injury	4 ATTEMPTS	46	1	7	15
	750.81D3	Police Officer - Asslt/Resist/ Obstruct Serious Impairment	15 ATTEMPTS	11			
	750.82	Felonious Assault	4 ATTEMPTS	494 17	9	64 7	121 8
	750.83	Asslt w/Intent to Murder	LIFE ATTEMPTS	1,391		,	1
	750.84	Asslt w/Intent to do Great Body Harm Less Than Murder	10 ATTEMPTS	1,274 39	6	37 3	31 6
	750.85	Torture	LIFE ATTEMPTS	24			
	750.86	Asslt w/Intent to Maim	10 ATTEMPTS	7		1	
	750.87	Asslt w/Intent to Commit Felony	10 ATTEMPTS	9			
	750.88	Asslt w/Intent to Rob While Unarmed	15 ATTEMPTS	136		7	11
	750.89	Asslt w/Intent to Rob While Armed	LIFE ATTEMPTS	703		1	2

TOTAL	.5	1	1.5	2	2.5	3	3.5	4	4.5	5	10	15	20	25	>25	LIFE	AVG
31,990	67	716	1,103	1,851	894	1,555	672	1,178	672	1,886	6,784	3,641	2,447	1,676	1,994	4,854	11.0
31,532	61		ı	1,726		1,535		1,172			l .	ı	2,430	l .			11.1
458	6	56	l	125	29		24	6	5	9	l .	15	l	8	8	26	4.5
1					1												2.3
1		1	,														1.0
<u>1</u> 5			1	2		1				1	1						1.5 4.3
2			1	1		1				1	1						1.5
132		32	49	31	6	8	1	4		1							1.6
1	1																.5
1						1											3.0
8		2	4		2												1.4
			<u> </u>														
2		1	1														1.0
262	9	61	106	37	22	14	3	7		1	2						1.5
46	1	7	15	11	2	6		1		2	1						1.9
11				2		3		2			2		2				6.7
494	9	64	121	174	41	49	3	15	2	7	6		1		1	1	2.0
17 1,391	1	7	8	1 5	2	9	4	8	11	27	288	350	216	154	184	132	1.1 17.8
1,391			1	٥		9	4	0	11	2/	200	2	3	154	184	132	16.1
1,274	6	37	31	138	73	169	87	133	31	170	326	49	8	6	1	9	4.8
39		3	6	15	6	2	2	3		1	1						2.2
24										1	5	10	6		2		15.0
7		1				1	1			1	3						5.0
9				1		1		1			4	2					7.4
1 136		7	11	12	13	17	5	14	2	17	24	11	1		2		2.5 5.3
136		′	''	12	13	1/	٥	14		1	24	11					5.0
703		1	2	16	17	23	28	19	32	45	240	140	64	23	26	27	10.4
5								1				1				1	

Page 11 of 11

 \circ

2009 Total Prisoner Population by Minimum Term Distribution - Assaultive Offenses

	GRA	AND TOTALS
	\	/IOLATIONS
		ATTEMPTS
Compiled Laws	Offense N	Max. Penalty
750.90A	Asslt - Pregnant Indiv. Intentional Cause Miscarriage/Stillbirth	al LIFE ATTEMPTS
750.90BA	Asslt - Pregnant Indiv. Cause Miscarriage/Stillbirth	15 ATTEMPTS
750.90BB	Asslt - Pregnant Indiv. Cause Harm to Embryo/Fetus	10 ATTEMPTS
750.90DA	Pregnant Indiv OUIL Cause Miscarriage/Stillbirth	15 ATTEMPTS
750.91	Homicide - Attempted Murder	LIFE ATTEMPTS
752.541	Riot	10 ATTEMPTS
752.542	Riot - Inciting	10 ATTEMPTS
752.542A	Prisons - Riots	10 ATTEMPTS

1	TOTAL	.5	1	1.5	2	2.5	3	3.5	4	4.5	5	10	15	20	25	>25	LIFE	AVG
3	31,990	67	716	1,103	1,851	894	1,555	672	1,178	672	1,886	6,784	3,641	2,447	1,676	1,994	4,854	11.0
3	31,532	61	660	1,025	1,726	865	1,535	648	1,172	667	1,877	6,758	3,626	2,430	1,668	1,986	4,828	11.1
	458	6	56	78	125	29	20	24	6	5	9	26	15	17	8	8	26	4.5
	2											1		1				13.0
	1				1													2.0
	1							1										3.3
	2										1	1						6.0
	18											6	4	2	1	1	4	14.2
	1												1					10.5
	1				1													1.6
	1						1											3.0
	9							1	1	1	2	3	1					6.5

NOTES: Be sure to check for related offense codes when examining a particular type of crime. They may or may not be in sequential order or even on the same page.

Largest minimum term is reported.

When minimum terms exceed maximum penalties, that may be due to anomalies in criminal justice practices, habitualized offenses, database errors, etc.

Each minimum term category is rounded up from the preceding category (for example, the ten-year category includes all minimums longer than five years up to exactly ten years). Minimum term averages are based on raw data (with life sentences excluded from the calculations).

SOURCE: Corrections Management Information System (CMIS)

2009 Prisoner Population by Minimum Term Distribution for Women - All Offenses

Page 1 of 10

	CDAA	ID TOTALS
		OLATIONS
	VI	ATTEMPTS
Compiled Law	s Offense Ma	ax. Penalty
28.729	Sex Offender - Fail to Register	4
257 60242	Dalias Officer Flor 4th Danies	ATTEMPTS
257.602A2	Police Officer - Flee - 4th Degree Vehicle Code	2 ATTEMPTS
257.602A3-A	Police Officer - Flee - 3rd Degree	5
257.0027.07.	Vehicle Code	ATTEMPTS
257.602A4-A	Police Officer - Flee - 2nd Degree	
	Vehicle Code	ATTEMPTS
257.617	Fail to Stop at Accident - Serious	5
	Impairment/Death	ATTEMPTS
257.6173	Fail to Stop at Accident - At Fault	15
257.6254	Death Result OWI - Cause Death	ATTEMPTS
237.0234	OWI - Cause Death	15 ATTEMPTS
257.6255-A	OWI - Cause Serious Injury	5
		ATTEMPTS
257.6256D	OWI - Impaired w/Contr. Sub,	5
	3rd Offense	ATTEMPTS
257.6257A2	OWI - w/Occupant Less Than 16	
057.0044	2nd+ Offense	ATTEMPTS
257.9044	Operate - License Suspended/ Revoked/Denied Cause Death	15 ATTEMPTS
287.3231	Animals - Dangerous Animal	15
207.3231	Cause Death	ATTEMPTS
333.16294	Health Profession - Unauthorized	4
	Practice Felony	ATTEMPTS
333.5210	AIDS - Sexual Penetration with	4
	Uninformed Partner	ATTEMPTS
333.74012A1	Contr. Sub - Del/Mfg (Narc. or	LIFE
333.74012A2	Cocaine) 1,000 or More Grams	ATTEMPTS
333.74012A2	Contr. Sub - Del/Mfg (Narc. or Cocaine) 450 - 999 Grams	30 ATTEMPTS
333.74012A3	Contr. Sub - Del/Mfg (Narc. or	20
000.71012710	Cocaine) 50 - 449 Grams	ATTEMPTS
333.74012A4	Contr. Sub - Del/Mfg (Narc. or	20
	Cocaine) Under 50 Grams	ATTEMPTS
333.74012B-A	Contr. Sub - Del/Mfg (Schedules	7
	1-3), Except Marijuana	ATTEMPTS

TOTAL*	.5	1	1.5	2	2.5	3	3.5	4	4.5	5	10	15	20	25	>25	LIFE	AVG
1,755	12	123	165	255	82	107	35	83	47	86	268	112	87	53	43		6.6
1,711	9	118	159	251	80	106	35	83	47	86	268	112	86	53	43	175	6.7
23	3	5	6	4	2	1							1			1	2.3
1			1														1.3
' I			'														1.3
2		1			1												1.6
-		_															1.0
6		2	2	1					1								1.8
2		1									1						4.0
1				1													1.8
1					1												2.5
43			2	3	3	4		8	3	3	10						4.5
43			4	3	3	4	4	δ	3	3	13						4.5
6		1	2	2			1										1.8
		'	_				'										1.0
30		5	9	11	4		1										1.6
2			1			1											2.2
2				1		1											2.5
1								1									3.6
			-														1.2
1			1														1.2
1		1															1.0
-		1															1.0
8											5	1	2				11.4
4											2	1	1				12.9
25		1		3		3		1	4	3	10						5.1
35		2	4	13	2	7	1	3		3							2.4
			4														2.2
5			1	2			2										2.3

2009 Prisoner Population by Minimum Term Distribution for Women - All Offenses Page 2 of 10

		GRAN	ID TOTALS
		VI	OLATIONS
			ATTEMPTS
	Compiled Law	s Offense Ma	v Popalty
-	<u> </u>		ax. Penalty
	333./4012B1	Contr. Sub - Del/Mfg Meth/Ecstasy	
	333.74012C-A	Contr. Sub - Del/Mfg (Schedule 4)	ATTEMPTS 4
	333.74012C-A	Cond. Sub - Dei/Mig (Scriedule 4)	ATTEMPTS
	333.74012D2	Contr. Sub - Del/Mfg 5 - < 45	7
	333.74012D2	Kilograms Marijuana	ATTEMPTS
	333.74012D3	Contr. Sub - Del/Mfg Marijuana	4
	333.74012D3	Contr. Sub - Del/Wilg Warijuana	ATTEMPTS
	333.74012F	Prescription Forms - Del/Mfg/	7
	333.740121	Intent	ATTEMPTS
	333.7401A	Contr. Sub - Delivery to Commit	20
	333.740170	Criminal Sexual Conduct	ATTEMPTS
	333.7401C2A	Contr. Sub - Operate/Maintain	10
	000.7 10 1027	A Lab	ATTEMPTS
	333.7401C2C	Contr. Sub - Operate/Maintain	20
		Lab Involve Hazardous Waste	ATTEMPTS
	333.7401C2F	Contr. Sub - Operate/Maintain	20
		Lab Involve Meth	ATTEMPTS
	333.74022E	Contr. Sub - Create/Del/Analogue	15
			ATTEMPTS
	333.74032A1	Contr. Sub - Poss (Narcotic/	LIFE
		Cocaine) 1,000 or More Grams	ATTEMPTS
	333.74032A2	Contr. Sub - Poss (Narcotic/	30
		Cocaine) 450 - 999 Grams	ATTEMPTS
	333.74032A3	Contr. Sub - Poss (Narcotic/	20
		Cocaine) 50 - 449 Grams	ATTEMPTS
	333.74032A5	Contr. Sub - Poss (Narcotic/	4
		Cocaine) Under 25 Grams	ATTEMPTS
	333.74032B-A	Contr. Sub - Poss Analogues or	2
-		Schedules 1-4	ATTEMPTS
	333.74032B1	Contr. Sub - Poss Meth/Ecstasy	10
	000 7/0005	0 1 0 1 0 1 1	ATTEMPTS
	333.74032D	Contr. Sub - Poss Marijuana	1
	222 740740	Comto Cub. Obtain In Fig. 1	ATTEMPTS
	333.74071C	Contr. Sub - Obtain by Fraud	4
	222 7/101 ^	Contr Cub Doliver to Mir-	ATTEMPTS
	333.74101-A	Contr. Sub - Deliver to Minor	40
		(Narcotic/Cocaine) < 50 Grams	ATTEMPTS

TOTAL*	.5	1	1.5	2	2.5	3	3.5	4	4.5	5	10	15	20	25	>25	LIFE	AVG
1,755	12	123	165	255	82	107	35	83	47	86	268	112	87	53	43	176	6.6
1,711	9	118	159	251	80	106	35	83	47	86	268	112	86	53	43	175	6.7
23	3	5	6	4	2	1							1			1	2.3
13			1	1	1	3	2	1	3		1						3.4
13			1	1	- 1	3		- 1	3		1						3.4
1				1													1.7
																	1.7
1			1														1.1
2				2													1.9
1				1													1.9
1									1								4.3
2				2													1.9
4						1	1			1	1						4.3
14				3	2	3		1	1		4						3.7
1								1									3.6
							1										3.5
1							'										3.5
1										1							5.0
'										'							5.0
2						1					1						5.1
						'					'						5.1
26		10	5	7	2	1					1						1.8
					-												7.5
2		1		1													1.5
3			1	1							1						3.8
1			1														1.3
5			1	2	1	1											2.0
1												1					15.0

2009 Prisoner Population by Minimum Term Distribution for Women - All Offenses Page 3 of 10

		CDA	ND TOTAL C
			ND TOTALS
		V	IOLATIONS
			ATTEMPTS
	Compiled Law	s Offense M	ax. Penalty
	400.602-B	Fraud - Welfare (Fail to Inform) 4
		\$500 or More	ATTEMPTS
	432.2182	Gambling Activities - Felony	10
		Violations	ATTEMPTS
	445.65	Identity Theft	5
			ATTEMPTS
	445.67	Identity Theft - Obtain/Poss/	5
-	500 45444	Transfer ID w/Intent	ATTEMPTS
	500.45111	Insurance - Fraudulent Acts	4
-	750.110	B & E - A Building w/Intent	ATTEMPTS
	750.110	B & E - A Building W/Intent	15 ATTEMPTS
-	750.110A2	Home Invasion - 1st Degree	20
	750.110A2	Home mvasion - 1st begree	ATTEMPTS
	750.110A3	Home Invasion - 2nd Degree	15
	7001110110	Tierrie invaeien Zina Zegree	ATTEMPTS
	750.110A4	Home Invasion - 3rd Degree	5
			ATTEMPTS
	750.1227A	Witness - Bribe/Intimidate/	4
		Interfere	ATTEMPTS
	750.1227B	Witness - Bribe/Intimidate/	10
		Interfere Max > 10 yrs	ATTEMPTS
	750.131A1	Check - No Account	2
	750 10600		ATTEMPTS
	750.136B2	Child Abuse - 1st Degree	15
-	750.136B3	Child Abuse - 2nd Degree	ATTEMPTS 4
	/30.13063	Cilia Abuse - Zila Degree	ATTEMPTS
	750.136B4	Child Abuse - 3rd Degree	2
	750.15001	cilia Abase Sia begice	ATTEMPTS
	750.145A-A	Children - Accost for Immoral	4
		Purposes	ATTEMPTS
	750.145C2	Child Sexually Abusive Activity	20
		·	ATTEMPTS
	750.145D2E	Computer/Internet - Comm w/Othe	r 15
		Plan Crime Max 10 - < 15 yrs	ATTEMPTS
	750.145D2F	Computer/Internet - Comm wit	h 20
		Other Plan Crime Max 15+ yrs	ATTEMPTS

Total																		
1,711 9 118 159 251 80 106 35 83 47 86 268 112 86 53 43 175 6.7 1 0 1 0 0 0 0 0 0 0 0 0 1 2.3 1 1 0 0 0 0 0 0 0 0 0 0 0 1.2 1 1 0	TOTAL*	.5								4.5	5		15			>25	LIFE	AVG
23 3 5 6 4 2 1 1 1 1 2.3 1 1 1 1 1 1 1 1.2 1 1 1 1 1 1 1.2 1 1 4 3 4 1 1 1 2.4 2 1 1 1 1 1 2 1 1 1 1.7 14 1 1 3 2 1 2 1 1 2 2.5 52 2 1 5 2 7 1 2 2 4 24 1 1 1 5.8 2.4 48 1 6 1 8 5 6 4 8 1 3 5 3 3.3 3.1 2 1 1 1 1 1 1 1 4.4 3 2 1 1 1 1 1 1 4.4	1,755	12	123			82	107		83	47	86	268	112	87	53	43	176	6.6
1 1	1,711	9		159	251	80	106	35	83	47	86	268	112	86	53	43	175	
1 1 1 4 3 4 3 4 3 4 3 4 3 4 3 4 3 4 3 4 3 4 4 3 4 3 4 4 3 4 4 1 1 2 2 4 4 4 4 1 1 7 1 2 1	23	3	5	6	4	2	1							1			1	2.3
1 1 1 4 3 4 3 4 3 4 3 4 3 4 3 4 3 4 3 4 3 4 4 3 4 3 4 4 3 4 4 1 1 2 2 4 4 4 4 1 1 7 1 2 1																		
1 1 1 4 3 4 3 4 3 4 3 4 3 4 3 4 3 4 3 4 3 4 4 3 4 3 4 4 3 4 4 1 1 2 2 4 4 4 4 1 1 7 1 2 1																		
1 1 1 4 3 4 3 4 3 4 3 4 3 4 3 4 3 4 3 4 3 4 4 3 4 3 4 4 3 4 4 1 1 2 2 4 4 4 4 1 1 7 1 2 1	1			1														1.2
12 1 4 3 4 1 1 2.4 2 1 1 1 1 1 1 1.7 14 1 1 3 2 1 2 1 1 2 2.5 52 2 1 5 2 7 1 2 2 4 24 1 1 5.8 2.4 48 1 6 1 8 5 6 4 8 1 3 5 3.31 2.0 7 2 3 1 1 1 1 1 4.4 3 2 1 1 1 1 1 4.4 3 2 1 1 1 1 4.4 3 2 1 1 1 1 4.4 4 1 1 1 1 1 1.9 1 1 1 1 1 1 1.3 1.3 2 1 1 <td></td>																		
12 1 4 3 4 1 1 2.4 2 1 1 1 1 1 1 1.7 14 1 1 3 2 1 2 1 1 2 2.5 52 2 1 5 2 7 1 2 2 4 24 1 1 5.8 2.4 48 1 6 1 8 5 6 4 8 1 3 5 3.31 2.0 7 2 3 1 1 1 1 1 4.4 3 2 1 1 1 1 1 4.4 3 2 1 1 1 1 4.4 3 2 1 1 1 1 4.4 4 1 1 1 1 1 1.9 1 1 1 1 1 1 1.3 1.3 2 1 1 <td>1</td> <td>1</td> <td></td> <td>.5</td>	1	1																.5
2	12	1	4	3	4													1.2
2																		
14 1 1 3 2 1 2 1 1 2 2 4 24 1 1 1 5 8 2.4 48 1 6 1 8 5 6 4 8 1 3 5 3.1 2.0 7 2 3 1 1 1 1 1 1 2.8 2 3 1 1 1 1 1 1 4.4 3 2 1 1 1 1 1 1 4.4 24 1 1 1 1 1 1 4 11 1 5.6 5 1 1 1 1 1 1 1 1.3 1.3 2 1 1 1 1 1 1 1 1.3 1.3 3 1 1 1 1 1 1 1 1.3 1.3 4 1 1 1 1	1					1												2.4
14 1 1 3 2 1 2 1 1 2 2 4 24 1 1 1 5 8 2.4 48 1 6 1 8 5 6 4 8 1 3 5 3.1 2.0 7 2 3 1 1 1 1 1 1 2.8 2 3 1 1 1 1 1 1 4.4 3 2 1 1 1 1 1 1 4.4 24 1 1 1 1 1 1 4 11 1 5.6 5 1 1 1 1 1 1 1 1.3 1.3 2 1 1 1 1 1 1 1 1.3 1.3 3 1 1 1 1 1 1 1 1.3 1.3 4 1 1 1 1																		
52 2 1 5 2 7 1 2 2 4 24 1 1 1 5.8 2.4 48 1 6 1 8 5 6 4 8 1 3 5 3.31 2.0 7 2 3 1 1 1 1 1 1 1.6 1 1 1 1 1 1 1 1 4.4 3 2 1 1 1 1 1 4 11 1 5.6 5 1 1 1 1 1 1 1 1.3 2 1 1 1 1 1 1 1 1.3 2 1 1 1 1 1 1 1 1.3 2 1 1 1 1 1 1 1 1.3 2 1 1 1 1 1 1 1 1 1.3	2			1	1													1.7
52 2 1 5 2 7 1 2 2 4 24 1 1 1 5.8 2.4 48 1 6 1 8 5 6 4 8 1 3 5 3.31 2.0 7 2 3 1 1 1 1 1 1 1.6 1 1 1 1 1 1 1 1 4.4 3 2 1 1 1 1 1 4 11 1 5.6 5 1 1 1 1 1 1 1 1.3 2 1 1 1 1 1 1 1 1.3 2 1 1 1 1 1 1 1 1.3 2 1 1 1 1 1 1 1 1.3 2 1 1 1 1 1 1 1 1 1.3	1.1	1	1	2	2	1	2	1		1	2							2.5
1 0 1 0 1 0 2.4 48 1 6 1 8 5 6 4 8 1 3 5 0 3.1 2.0 7 2 3 1 1 1 0 1.6 1.6 1 0 1 1 1 1 1 1.6 1.6 2 0 0 1 1 1 1 1 4.4 3 2 1 0 1 1 1 1 4.4 24 1 1 1 1 1 1 1 5.6 5 1 1 1 1 1 1 1.3 2 1 1 1 1 1 2.7 3 3 3 7.1 1 1 1 1 3 3 7.1 3 3 3 3 3 3 3	14	'	'	3		'		'		'								2.5
1 0 1 0 1 0 2.4 48 1 6 1 8 5 6 4 8 1 3 5 0 3.1 2.0 7 2 3 1 1 1 0 1.6 1.6 1 0 1 1 1 1 1 1.6 1.6 2 0 0 1 1 1 1 1 4.4 3 2 1 0 1 1 1 1 4.4 24 1 1 1 1 1 1 1 5.6 5 1 1 1 1 1 1 1.3 2 1 1 1 1 1 2.7 3 3 3 7.1 1 1 1 1 3 3 7.1 3 3 3 3 3 3 3	52		2	1	5	2	7	1	2	2	4	24		1	1			5.8
48 1 6 1 8 5 6 4 8 1 3 5 1 2.0 7 2 3 1 1 1 1 1.6 1 1 1 1 1 1 4.4 3 2 1 1 1 1 4.4 24 1 1 1 1 5.6 5 1 1 1 1 1.9 1 1 1 1 1.3 2 1 1 1 2.7 3 3 7.1 1 1 1 3.0			_	•					_	_								
1 2 3 1 20 1		1	6	1	8		6	4	8	1	3	5						3.1
1 1 1 1 1 1 4.4 2 1 1 1 1 1 1.4 3 2 1 1 1 1 5.6 5 1 1 1 1 1 1.9 1 1 1 1 1 2.7 3 3 7.1 3 3.0					1													2.0
2 1 1 1 1 1 4.4 3 2 1 1 1 1 1.4 24 1 1 1 2 3 1 4 11 5.6 5 1 1 1 1 1 1.9 1 1 1 1 2.7 3 3 7.1 1 1 1 3.0	7	2		3	1				1									1.6
2 1 1 1 1 1 4.4 3 2 1 1 1 1 1.4 24 1 1 1 2 3 1 4 11 5.6 5 1 1 1 1 1 1.9 1 1 1 1 2.7 3 3 7.1 1 1 1 3.0																		
3 2 1 1 2 3 1 4 11 5.6 5 1 1 1 1 1 1 1 1.9 1 1 1 1 1 1 2.7 3 3 3 7.1 1 1 1 3 3 3.0	1						1											2.8
3 2 1 1 2 3 1 4 11 5.6 5 1 1 1 1 1 1 1 1.9 1 1 1 1 1 1 2.7 3 3 3 7.1 1 1 1 3 3 3.0									1		1							4.4
24 1 1 1 2 3 1 4 11 5.6 5 1 1 1 1 1 1.9 1 1 1 1 1 2.7 3 1 1 1 3 3 7.1 1 1 1 3 3 3.0	2								'		'							4.4
24 1 1 1 2 3 1 4 11 5.6 5 1 1 1 1 1 1.9 1 1 1 1 1 2.7 3 1 1 1 3 3 7.1 1 1 1 3 3 3.0	3			2	1													1 4
5 1 <td></td> <td></td> <td></td> <td>_</td> <td> - </td> <td></td>				_	-													
5 1 <td>24</td> <td></td> <td></td> <td>1</td> <td>1</td> <td>1</td> <td>2</td> <td></td> <td>3</td> <td>1</td> <td>4</td> <td>11</td> <td></td> <td></td> <td></td> <td></td> <td></td> <td>5.6</td>	24			1	1	1	2		3	1	4	11						5.6
1 1 1 1 1 1 1 1 1 1 2.7 3 3 3 7.1 1 1 3.0																		
2 1 1 2.7 3 3 7.1 1 1 3.0	5		1	1	1	1	1											1.9
2 1 1 2.7 3 3 7.1 1 1 3.0																		
3 3 7.1 1 1 3.0	1			1														1.3
3 3 7.1 1 1 3.0																		2 7
1 1 3.0	2								1									2./
1 1 3.0	2											2						7 1
	ا ا																	/.1
	1						1											3.0
2 1 5.6	[-											
	2				1							1						5.6

2009 Prisoner Population by Minimum Term Distribution for Women - All Offenses Page 4 of 10

		GRA	ND TOTALS
		V	IOLATIONS
			ATTEMPTS
	Compiled Law	s Offense M	ax. Penalty
	750.157A	Compounding Offenses	5
			ATTEMPTS
	750.157B2	Homicide - Solicitation of Murde	r LIFE
			ATTEMPTS
	750.157N1	Financial Transaction Device -	4
		Steal/Retain w/o Consent	ATTEMPTS
	750.157P	Financial Transaction Device -	4
		Possess w/Intent to Use/Sell	ATTEMPTS
	750.157Q	Financial Transaction Device -	4
		Illegal Sale/Use	ATTEMPTS
	750.157V	Financial Transaction Device -	4
		False ID	ATTEMPTS
	750.15911	Criminal Enterprise - Conduct	20
-			ATTEMPTS
	750.159I4-A	Criminal Enterprise - Conspiracy	20
ŀ	750.470	D 10 " D' 1	ATTEMPTS
	750.160	Dead Bodies - Disinterment	10
-	750.165	Child Company Fail to Day	ATTEMPTS
	/50.165	Child Support - Fail to Pay and Mutilation	4
	750.1744A	Embezzle - Agent or Trustee	ATTEMPTS 5
	/30.1/44A	\$1,000 - < \$20,000	ATTEMPTS
-	750.1745A	Embezzle - Agent or Trustee	10
	750.1745A	\$20,000 - < \$50,000	ATTEMPTS
	750.1745B	Embezzle - Agent or Trustee	10
	750117 155	\$1,000 - < \$20,000, 3rd+ Offense	
	750.1746	Embezzle - \$50,000 - < \$100,000	
	, 50.12, 10	25022.0 450/000 4 4200/000	ATTEMPTS
	750.1747	Embezzle - \$100,000 or More	15
		, ,,,,,,,,,,,,,,,,,,,,,,,,,,,,,,,,,,,,,	ATTEMPTS
	750.174A4A	Embezzle - Vulnerable Adult	5
		\$1,000 - < \$20,000	ATTEMPTS
	750.174A5A	Embezzle - Vulnerable Adult	10
		\$20,000 or More	ATTEMPTS
	750.193	Escape - Prison	5
			ATTEMPTS
	750.1952	Escape - From Felony Jail Sentence	e 4
			ATTEMPTS

TOTAL*	.5	1	1.5	2	2.5	3	3.5	4	4.5	5	10	15	20	25	>25	LIFE	AVG
1,755	12	123	165	255	82	107	35	83	47	86	268	112	87	53	43	176	6.6
1,711	9	118	159	251	80	106	35	83	47	86	268	112	86	53	43	175	6.7
23	3	5	6	4	2	1							1			1	2.3
2																2	
																_	
9					1		1			2	3		1		1		10.3
9		2	3		2	1					1						2.3
1						1											2.8
1						1											2.7
· ·						·											2.,
1				1													1.7
8				1	1		1	1	2		2						4.1
2						1					1						6.5
1										1							4.8
										'							4.0
2				2													1.9
8	1		3	3		1											1.5
1			1														1.3
13			3	2	1	2				3	2						3.4
1				1							1						1.7 6.3
1											1						0.3
3						3											3.0
																	3.0
5				1				2		1	1						4.4
1											1						6.0
																	~ -
3			1	1						1							2.7
1				1													1.7
'				'													1.7
4			3	1													1.6

2009 Prisoner Population by Minimum Term Distribution for Women - All Offenses Page 5 of 10

			ND TOTALS
		V	IOLATIONS
			ATTEMPTS
	Compiled Law	s Offense M	lax. Penalty
	750.197C-A	Assault of Prison Employee	4
			ATTEMPTS
	750.199A	Bond - Abscond or Forfeit	4
-	750.040	F. dankia	ATTEMPTS
	750.213	Extortion	20
-	750.2184A	False Pretenses - \$1,000 -	ATTEMPTS 5
	750.2104A	< \$20,000	ATTEMPTS
	750.2185A	False Pretenses - \$20,000	10
	700.21007	or More	ATTEMPTS
	750.224F	Weapons - Firearms, Possess	5
		by Felon	ATTEMPTS
	750.226	Weapons - Dangerous Weapon	ı, 5
		Carry w/Unlawful Intent	ATTEMPTS
	750.227	Weapons - Carry Concealed	5
			ATTEMPTS
	750.227B-A	Weapons - Felony Firearm	2
			ATTEMPTS
	750.248	Forgery	14
-	750 240	Libbar O Dudaliah	ATTEMPTS
	750.249	Utter & Publish	14
-	750.253	Utter & Publish - Counterfeit	ATTEMPTS 5
	750.255	Bills/Notes	ATTEMPTS
	750.261	Counterfeiting - Coins/	10
		Possess Less Than 5	ATTEMPTS
	750.285	Obtain Personal Identity Info	5
		w/o Permission	ATTEMPTS
	750.316-A	Homicide - Murder 1st Degree	, LIFE
		Premeditated	ATTEMPTS
	750.316-B	Homicide - Felony Murder	LIFE
			ATTEMPTS
	750.316-C	Homicide - Open Murder,	LIFE
	750.047	Statutory Short Form	ATTEMPTS
	750.316	Homicide	LIFE
	750.317	Hamisida Murdar 2nd Dagras	ATTEMPTS LIFE
	750.517	Homicide - Murder 2nd Degree	ATTEMPTS
			ALLEVIETS

TOTAL*	.5	1	1.5	2	2.5	3	3.5	4	4.5	5	10	15	20	25	>25	LIFE	AVG
1,755	12	123	165	255	82	107	35	83	47	86	268	112	87	53	43	176	6.6
1,711	9		159	251	80	106	35	83	47	86	268	112	86	53	43	175	6.7
23	3	5	6	4	2	1							1			1	2.3
6			3	2				1									1.9
0			3					'									1.9
3				3													1.9
3				٥													1.9
1											1						10.0
											'						10.0
3			1			1		1									2.7
6				4		1				1							2.6
4			1	2	1												1.8
3				2	1												2.1
3		1	1			1											1.8
45				44												1	2.0
14		1	4	2	1	2		1		1	2						3.0
1		25	1	27													1.1
88	2	25	13	27	9	2		5		2	3						2.0
5	1	2		1	1												1.3 2.5
1																	2.5
2		1	1														1.2
		'	'														1.2
1			1														1.5
·			'														
47																47	
31																31	
14													1	1		12	21.2
51														2	1	48	25.1
1																1	
230						1		1		2	24	49	59	38	35	21	19.9
1													1				20.0

2009 Prisoner Population by Minimum Term Distribution for Women - All Offenses

Page 6 of 10

			TOTAL*	.5		1.5	2	2.5	3	3.5	4	4.5	5	10	15	20	25	>25	LIFE	AVG
	CDA	ND TOTALS	1,755	12	123	165	255	82	107	3.5	83	4.5	86	268		87	53	>25	176	6.6
								80			83	47			I .	I I	53			6.7
	V	IOLATIONS	1,711	9	118	159	251		106	35	83	4 /	86	268	112	l	53	43	175	
		ATTEMPTS	23	3	5	6	4	2	1							1			1	2.3
Compiled Lav	ws Offense M	ax. Penalty																		
750.317A	Deliver Controlled Substance	LIFE	3						1					2						6.0
750 221 4	Cause Death	ATTEMPTS	- 10					4	_			2		9	-					C 1
750.321-A	Homicide - Manslaughter, Statutory Short Form	15	19					1	2			3	3	9	1					6.1
750.321-C	Homicide - Manslaughter,	ATTEMPTS 15	13				1					2	3	7						5.7
750.521-C	Involuntary	ATTEMPTS	13										٦	/						5.7
750.321-E	Homicide - Manslaughter	15	5				1							4						6.4
750.521 L	with Motor Vehicle	ATTEMPTS					1													0.4
750.321	Homicide - Manslaughter	15	4							1			1	2						7.0
	g	ATTEMPTS								_			_	_						
750.324	Homicide - Negligent Homicide		2			2														1.2
	0 0	ATTEMPTS																		i
750.329	Homicide - Manslaughter, Death	n 15	1										1							5.0
	by Weapon Aimed w/out Malice	ATTEMPTS																		i
750.349	Kidnapping	LIFE	11										3		1	1		1	5	14.5
		ATTEMPTS																		
750.349B	Unlawful Imprisonment (restraint)	· •	2				1		1											2.5
		ATTEMPTS																		
750.350A1	Kidnapping - Custodial	1	1		1															.7
	Interference	ATTEMPTS																		
750.356	Larceny	10	1						1											3.0
750.05404		ATTEMPTS																		
750.3563A	Larceny - \$1,000 - < \$20,000	5	1				1													1.7
750.356C	Retail Fraud - 1st Degree	ATTEMPTS 5	55		12	16	16	3	4		4									1.8
750.3560	Retail Fraud - 1St Degree	ATTEMPTS	55		12	10	16	3	4		4									1.8
750.357	Larceny from Person	10	14			2	5	2	3				1	1						2.5
750.557	Larceny month croom	ATTEMPTS	4		2	1		_	1				١. ١							1.6
750.357B	Weapons - Firearms - Larceny	5	1											1						10.0
700,0072	weapone meaning zaroony	ATTEMPTS																		
750.360	Larceny in Building	4	20		3	11	2	2	2											1.6
	,	ATTEMPTS				·		_												_
750.362	Larceny By Conversion	10	1				1													2.0
		ATTEMPTS																		
750.3622A	Larceny by Conversion \$20,000		1				1													1.9
	or More	ATTEMPTS																		
750.377B	Mal. Destr. Fire/Police Prop.	4	4			2	1				1									2.1
		ATTEMPTS																		

2009 Prisoner Population by Minimum Term Distribution for Women - All Offenses Page 7 of 10

			ID TOTALS
		VI	OLATIONS
			ATTEMPTS
	Compiled Law	rs Offense Ma	x. Penalty
	750.3802A	Mal. Destr. Bldg. \$20,000	10
		or More	ATTEMPTS
	750.411A1B	False Report of a Felony	4
			ATTEMPTS
	750.4111	Stalking - Aggravated	5
-	750 440		ATTEMPTS
	750.413	Motor Vehicle - Unlawful Drive	5
-	750.414	Away Motor Vehicle - Unlawful Use	ATTEMPTS
	750.414	Motor venicie - Uniawiui Use	2
	750.422-A	Perjury - Court Proceeding	ATTEMPTS LIFE
	750.422-A	Capital Crime	ATTEMPTS
	750.422-B	Perjury - Court Proceeding	15
	750.422 B	reijary court riocceanig	ATTEMPTS
	750.4362A	Poison - Food/Drink/Medicine/	15
		Water Supply	ATTEMPTS
	750.451-D	Prostitution - 3rd+ Offense	2
			ATTEMPTS
	750.457	Prostitution - Accept Earnings	20
			ATTEMPTS
	750.459	Prostitution - Transport Female	20
		(perhaps compel)	ATTEMPTS
	750.479A2	Police Officer - Flee (Penal Code)	2
-		4th Degree	ATTEMPTS
	750.479A3	Police Officer - Flee (Penal Code)	5
-	750 400 4 4 4	3rd Degree	ATTEMPTS
	750.492A1A	Medical Records - False Info on	4
ŀ	750.505-A	Chart by Health Care Provider Obstruction of Justice	ATTEMPTS 5
	750.505-A	Obstruction of Justice	ATTEMPTS
	750.520B	CSC - 1st Degree - Multiple	LIFE
	700.0208	Variables	ATTEMPTS
	750.520B1A	CSC - 1st Degree - Person	LIFE
		Under 13	ATTEMPTS
	750.520B1B	CSC - 1st Degree - Relationship	
		<u> </u>	ATTEMPTS
	750.520B1D	CSC - 1st Degree - Accomplices	LIFE
			ATTEMPTS

TOTAL*	.5	1	1.5	2	2.5	3	3.5	4	4.5	5	10	15	20	25	>25	LIFE	AVG
1,755	12	123	165	255	82	107	35	83	47	86	268	112	87	53	43	176	6.6
1,711	9	118	159	251	80	106	35	83	47	86	268	112	86	53	43	175	6.7
23	3	5	6	4	2	1							1			1	2.3
1			1														1.5
'			'														1.5
2				1		1											2.3
3		1	1								1						2.8
11		2	7	1	1												1.4
2		2															.9
1											1						6.5
2			1							1							3.2
			'							'							3.2
2				1							1						5.0
11	1	8	2														1.0
1		1															1.0
2						1						1					6.9
			-														1.3
1			1														1.3
2											2						8.5
																	0.5
1			1														1.4
2										1	1						5.5
10											1	1	3	1	1	3	19.3
																	4= :
21											4	8	5	2	1	1	15.6
6											4	2					9.5
6											4	۷					9.5
3											1	2					13.3
											'	-					. 5.0

2009 Prisoner Population by Minimum Term Distribution for Women - All Offenses Page 8 of 10

		AND TOTAL C
	GR	AND TOTALS
		VIOLATIONS
		ATTEMPTS
Compiled Law	s Offense	Max. Penalty
750.520C	CSC - 2nd Degree - Multiple	15
	Variables	ATTEMPTS
750.520C1A	CSC - 2nd Degree - Person	15
	Under 13	ATTEMPTS
750.520C1B	CSC - 2nd Degree - Relations	
		ATTEMPTS
750.520C1K	CSC - 2nd Degree - County	15
750 500041	Prisoner	ATTEMPTS
750.520C1L	CSC - 2nd Degree - Detained	
750 5000	Juvenile Multiple	ATTEMPTS
750.520D	CSC - 3rd Degree - Multiple	15
750.520D1A	Variables	ATTEMPTS
750.520DTA	CSC - 3rd Degree - Person 13-15	15 ATTEMPTS
750.520D1B	CSC - 3rd Degree - Force/	15
750.520DTB	Coercion	ATTEMPTS
750.520D1D	CSC - 3rd Degree - Incest	15
730.320010	oso sia begice intest	ATTEMPTS
750.520D1E	CSC - 3rd Degree - Student	15
	16 < 18	ATTEMPTS
750.520E1A	CSC - 4th Degree - Force/	2
	Coercion	ATTEMPTS
750.520G1	CSC - Assault w/Intent to	10
	Commit Sexual Penetration	ATTEMPTS
750.520G2	CSC - 2nd Degree Assault	5
		ATTEMPTS
750.529	Robbery - Armed	LIFE
		ATTEMPTS
750.529A	Carjacking	LIFE
		ATTEMPTS
750.530	Robbery - Unarmed	15
750 504 4	D 1 D 11	ATTEMPTS
750.531-A	Bank Robbery	LIFE
7EO E21 D	Cofo Propking	ATTEMPTS
750.531-B	Safe Breaking	LIFE ATTEMPTS
750.531	Bank Robbery/Safe Breaking	
750.551	Dank Nobber y/ Sale bleaking	ATTEMPTS
		ALLEVIETS

TOTAL*	.5	1	1.5	2	2.5	3	3.5	4	4.5	5	10	15	20	25	>25	LIFE	AVG
1,755	12	123	165	255	82	107	35	83	4.5	86	268	112	87	53	43	176	6.6
1,711	9	118	159	251	80	106	35	83	47	86	268	112	86	53	43	175	6.7
23	3	5	6	4	2	1	33	0.5	47	80	200	112	1	55	43	1/3	2.3
23	3	5	0	4		'							'			'	2.3
1								1									4.0
8			1		1	1	1	1		1	1		1				5.8
1				1													2.0
1						1											3.0
				- 1			1										2.4
2				1			1										2.6
3											3						7.5
1			1								3						1.5
13				2		2		3	2	1	2	1					4.5
1				1		_			_		_						2.0
1											1						6.5
2								1		1							4.5
1					1												2.5
1		1															1.0
2									1		1						5.6
1		1															1.0
110		4	4	3	9	5	3	3	40		4.4	19	,		1	3	7.7
112		1	1	3	9	5	3	3	10	6	41	19	6	1		3	/./
14						1	1	1		2	5	1	1	1	1		11.6
14						'	'	'			5	'	'	'	'		11.0
45		1	3	8	4	3	1	11	1	9	4						3.6
73							*	**			-						3.0
8				1	1			1		1	4						5.1
								'									0.1
2				1				1									3.0
1														1			25.0

2009 Prisoner Population by Minimum Term Distribution for Women - All Offenses Page 9 of 10

		00.44	ID TOTAL 0
			ND TOTALS
		VI	IOLATIONS
			ATTEMPTS
	Compiled Law	s Offense Ma	ax. Penalty
	750.535-A	Stolen Property - Rec & Conc	5
		Over \$100 (obsolete)	ATTEMPTS
	750.5352B	Stolen Property - Rec & Conc	10
-	750 50504	\$1,000 - < \$20,000, 3rd+ Offense	
	750.5353A	Stolen Property - Rec & Conc	5 ATTEMPTS
-	750.5357	\$1,000 - < \$20,000 Stolen Property - Rec & Conc	ATTEMPTS 5
	750.5557	Motor Vehicle	ATTEMPTS
	750.72-A	Arson - Dwelling House	20
		3	ATTEMPTS
	750.72-B	Arson - Dwelling House Curtilage	e 20
			ATTEMPTS
	750.72	Arson - Dwelling House/Curtilage	e 20
			ATTEMPTS
	750.73	Arson - Real Property	10
	750 74101	A D #1 000	ATTEMPTS
	750.741C1	Arson - Pers. Prop. \$1,000 -	5 ATTEMPTS
	750.75	< \$20,000 Arson - Insured Property	10
	730.73	Arson - msured rroperty	ATTEMPTS
	750.81D1	Police Officer - Asslt/Resist/	2
		Obstruct	ATTEMPTS
	750.81D2	Police Officer - Asslt/Resist/	4
		Obstruct Cause Injury	ATTEMPTS
	750.82	Felonious Assault	4
	75000		ATTEMPTS
	750.83	AssIt w/Intent to Murder	LIFE
-	750.84	Assit w/Intent to do Great Body	ATTEMPTS 10
	730.04	Harm Less Than Murder	ATTEMPTS
	750.85	Torture	LIFE
			ATTEMPTS
	750.86	Asslt w/Intent to Maim	10
			ATTEMPTS
	750.88	Asslt w/Intent to Rob While	15
		Unarmed	ATTEMPTS
	750.89	Asslt w/Intent to Rob While	LIFE
		Armed	ATTEMPTS

TOTAL*	.5	1	1.5	2	2.5	3	3.5	4	4.5	5	10	15	20	25	>25	LIFE	AVG
1,755	12	123	165	255	82	107	35	83	47	86	268	112	87	53	43	176	6.6
1,711	9	118	159	251	80	106	35	83	47	86	268	112	86	53	43	175	6.7
23	3	5	6	4	2	1							1			1	2.3
1			1														1.5
'			1														1.5
1				1													1.9
																	1.7
4		2	1	1													1.3
1			1														1.5
3		2	1														1.0
11				1		1	1	1	4	2	1						4.4
1			1														1.3
1			1														1.5
'			1														1.5
4		1		1		1				1							2.7
		'		'		'				<u>'</u>							2.7
1	1																.5
1								1									4.0
7			4	1	1	1											1.8
4		1		1	1	1											2.0
- 22		5		8	2			2									1.7
23		5	6	8	2			2									1.7
35							1	1	1	1	13	9	4	4	1		12.4
							'	'	'	'	'3		-1	-	'		12.4
37		2	2	4	3	6	2	5	1	6	5	1					3.8
1		1															1.0
6										1	1	4					11.6
1											1						6.0
7		1			1			1		1	2	1					5.6
											4.4	7					0 7
27					1	3	2		2		11	/		1			8.7

2009 Prisoner Population by Minimum Term Distribution for Women - All Offenses Page 10 of 10

	GRA	ND TOTALS
	\	/IOLATIONS
		ATTEMPTS
Compiled Law	rs Offense N	lax. Penalty
750.90A	Asslt - Pregnant Indiv. Intentiona	al LIFE
	Cause Miscarriage/Stillbirth	ATTEMPTS
750.91	Homicide - Attempted Murder	LIFE
		ATTEMPTS
752.7973D	Computers - Use to Commit	7
	Crime Max 4 - < 10 yrs	ATTEMPTS
752.7973F	Computers - Use to Commit	20
	Crime Max 20 yrs or More	ATTEMPTS
801.2632	Jails - Prisoner Possessing	5
	Contraband	ATTEMPTS

TOTAL*	.5	1	1.5	2	2.5	3	3.5	4	4.5	5	10	15	20	25	>25	LIFE	AVG
1,755	12	123	165	255	82	107	35	83	47	86	268	112	87	53	43	176	6.6
1,711	9	118	159	251	80	106	35	83	47	86	268	112	86	53	43	175	6.7
23	3	5	6	4	2	1							1			1	2.3
1											1						6.0
4											2	1				1	9.0
2		1		1													1.3
1											1						6.0
1											1						0.0
1			1														1.1

NOTES: Be sure to check for related offense codes when examining a particular type of crime. They may or may not be in sequential order or even on the same page.

When minimum terms exceed maximum penalties, that may be due to anomalies in criminal justice practices, habitualized offenses, database errors, etc. Each minimum term category is rounded up from the preceding category (for example, the ten-year category includes all minimums longer than five years up to exactly ten years). Minimum term averages are based on raw data (with life sentences excluded from the calculations).

^{*}Prisoners with Insufficient Information = 21 Largest minimum term for each prisoner is reported.

2009 Age Breakdown of Prisoner Population by Location *Page 1 of 2*

INSTITUTION	< 20	20-24	25-29	30-34	35-39	40-44	45-49	50-54	55-59	60-64	65-69	70-74	75-79	80+	MED AGE	AVG AGE	COUNT
Alger Max Corr Fac (LMF)	9	148	192	159	130	90	62	38	17	14	1	1	0	0	34	35	861
	1.0%	17.2%	22.3%	18.5%	15.1%	10.5%	7.2%	4.4%	2.0%	1.6%	0.1%	0.1%	0.0%	0.0%			
Baraga Max Corr Fac (AMF)	9	118	176	173	133	102	65	48	27	5	5	0	0	0	34	36	861
	1.0%	13.7%	20.4%	20.1%	15.4%	11.8%	7.5%	5.6%	3.1%	0.6%	0.6%	0.0%	0.0%	0.0%			
Bellamy Creek Corr Fac (IBC)	58	370	339	290	232	196	170	94	41	26	9	5	0	0	33	35	1,830
0 0 5 (DDF)	3.2%	20.2%	18.5%	15.8%	12.7%	10.7%	9.3%	5.1%	2.2%	1.4%	0.5%	0.3%	0.0%	0.0%		40	0.000
Carson City Corr Fac (DRF)	29 1.2%	228 9.5%	331 13.8%	356 14.8%	341 14.2%	342 14.3%	297 12.4%	211 8.8%	131 5.5%	72 3.0%	36 1.5%	17 0.7%	8 0.3%	0.0%	38	40	2,399
Chippewa Corr Facility (URF)	38	286	392	352	347	291	240	158	91	3.0%	1.5%	0.7%	0.3%	0.0%	32	35	2,245
Chippewa Con Facility (OKF)	1.7%	12.7%	17.5%	15.7%	15.5%	13.0%	10.7%	7.0%	4.1%	1.5%	0.4%	0.2%	0.1%	0.0%	32	35	2,243
Cooper Street Corr Fac (JCS)	21	148	246	257	257	251	216	151	80	43	17	10	5	2	37	38	1,704
300000 01.001 001. 1 00 (0 00)	1.2%	8.7%	14.4%	15.1%	15.1%	14.7%	12.7%	8.9%	4.7%	2.5%	1.0%	0.6%	0.3%	0.1%	"		.,,,
Earnest C. Brooks Corr Fac (LRF)	16	140	149	184	167	188	149	93	77	39	15	5	2	1	38	39	1,225
,	1.3%	11.4%	12.2%	15.0%	13.6%	15.3%	12.2%	7.6%	6.3%	3.2%	1.2%	0.4%	0.2%	0.1%			,
Egeler Reception & Guid (RGC)	59	181	195	197	161	147	144	90	39	35	20	19	6	7	35	37	1,300
	4.5%	13.9%	15.0%	15.2%	12.4%	11.3%	11.1%	6.9%	3.0%	2.7%	1.5%	1.5%	0.5%	0.5%			
Florence Crane Corr Fac (ACF)	12	96	170	158	165	196	171	108	71	39	17	6	1	0	42	41	1,210
	1.0%	7.9%	14.0%	13.1%	13.6%	16.2%	14.1%	8.9%	5.9%	3.2%	1.4%	0.5%	0.1%	0.0%			
G. Robert Cotton Corr (JCF)	31	189	216	226	259	273	258	188	119	79	54	23	14	3	41	41	1,932
	1.6%	9.8%	11.2%	11.7%	13.4%	14.1%	13.4%	9.7%	6.2%	4.1%	2.8%	1.2%	0.7%	0.2%			
Gus Harrison Corr Fac (ARF)	25	192	309	336	319	337	309	218	122	71	44	19	7	0	40	40	2,308
	1.1%	8.3%	13.4%	14.6%	13.8%	14.6%	13.4%	9.4%	5.3%	3.1%	1.9%	0.8%	0.3%	0.0%			
Huron Valley Men's Corr (HVM)	0	0	0	0	0	0	2	1	0	0	1	0	0	0	37	39	4
1 1 1 0 5 (105)	0.0%	0.0%	0.0%	0.0%	0.0%	0.0%	50.0%	25.0%	0.0%	0.0%	25.0%	0.0%	0.0%	0.0%	0.7		,,,
Ionia Max Corr Fac (ICF)	19	117	117	96	84	68	66	37	33	17	8	4	1 1 1 1 1 1 1 1	0	37	38	667
Kinross Corr Fac (KCF)	2.8%	17.5% 140	17.5% 271	14.4% 280	12.6% 291	10.2% 289	9.9% 220	5.5% 147	4.9%	2.5%	1.2%	0.6%	0.1%	0.0%	38	39	1,850
KITITOSS COTT FAC (KCF)	0.6%	7.6%	14.6%	15.1%	15.7%	15.6%	11.9%	7.9%	5.4%	3.4%	1.4%	0.5%	0.1%	0.1%	30	39	1,850
Lakeland Corr Fac (LCF)	19	85	134	188	190	177	165	161	109	71	55	25	17	9	42	44	1,405
Ediciaria dori Tac (Edi)	1.4%	6.0%	9.5%	13.4%	13.5%	12.6%	11.7%	11.5%	7.8%	5.1%	3.9%	1.8%	1.2%	0.6%	72		1,400
Macomb Corr Fac (MRF)	26	119	197	172	141	185	160	113	59	29	15	6	2	0.070	37	38	1,224
massing con rac (initi)	2.1%	9.7%	16.1%	14.1%	11.5%	15.1%	13.1%	9.2%	4.8%	2.4%	1.2%	0.5%	0.2%	0.0%	"		.,
Marquette Branch Prison (MBP)	7	152	192	203	152	148	145	98	68	32	15	2	0	0	38	39	1,214
, , ,	0.6%	12.5%	15.8%	16.7%	12.5%	12.2%	11.9%	8.1%	5.6%	2.6%	1.2%	0.2%	0.0%	0.0%			
Michigan Reformatory (RMI)	40	206	194	165	166	155	142	104	61	36	10	3	1	1	37	38	1,284
	3.1%	16.0%	15.1%	12.9%	12.9%	12.1%	11.1%	8.1%	4.8%	2.8%	0.8%	0.2%	0.1%	0.1%			
Mid-Mich Corr Fac (STF)	12	118	189	180	199	180	190	99	53	27	16	5	1	1	40	41	1,270
	0.9%	9.3%	14.9%	14.2%	15.7%	14.2%	15.0%	7.8%	4.2%	2.1%	1.3%	0.4%	0.1%	0.1%			
Mound Corr Fac (NRF)	22	122	126	159	151	141	123	100	51	27	7	4	3	1	38	39	1,037
	2.1%	11.8%	12.2%	15.3%	14.6%	13.6%	11.9%	9.6%	4.9%	2.6%	0.7%	0.4%	0.3%	0.1%			
Muskegon Corr Fac (MCF)	3	17	52	83	96	97	123	85	69	34	14	1	2	1	41	41	677
	0.4%	2.5%	7.7%	12.3%	14.2%	14.3%	18.2%	12.6%	10.2%	5.0%	2.1%	0.1%	0.3%	0.1%			
Newberry Corr Fac (NCF)	17	152	166	190	159	140	116	86	47	15	3	6	0	0	35	37	1,097
Oaka Cam Faa (FCF)	1.5%	13.9%	15.1%	17.3%	14.5%	12.8%	10.6%	7.8%	4.3%	1.4%	0.3%	0.5%	0.0%	0.0%	20	22	1.001
Oaks Corr Fac (ECF)	13	236	252	167	116	125	81	57	18	16	2	3	0	0	30	33	1,086
	1.2%	21.7%	23.2%	15.4%	10.7%	11.5%	7.5%	5.2%	1.7%	1.5%	0.2%	0.3%	0.0%	0.0%	<u> </u>		

2009 Age Breakdown of Prisoner Population by Location *Page 2 of 2*

INSTITUTION	< 20	20-24	25-29	30-34	35-39	40-44	45-49	50-54	55-59	60-64	65-69	70-74	75-79	+08	MED AGE	AVG AGE	COUNT
Ojibway Corr Fac (OCF)	17	175	223	161	167	129	117	80	50	30	7	3	2	0	37	38	1,161
	1.5%	15.1%	19.2%	13.9%	14.4%	11.1%	10.1%	6.9%	4.3%	2.6%	0.6%	0.3%	0.2%	0.0%			
Parnall Corr Fac (SMT)	25	151	240	208	213	242	248	145	84	49	28	12	2	2	41	41	1,649
	1.5%	9.2%	14.6%	12.6%	12.9%	14.7%	15.0%	8.8%		3.0%	1.7%	0.7%	0.1%	0.1%			
Pine River Corr Fac (SPR)	21	114	185	179	192	188	164	116	57	24	14	5	1	0	38	39	1,260
	1.7%	9.0%	14.7%	14.2%	15.2%	14.9%	13.0%	9.2%	4.5%	1.9%	1.1%	0.4%	0.1%	0.0%			
Pugsley Corr Fac (MPF)	16	150	220	210	194	175	144	107	56	25	21	3	3	2	37	38	1,326
	1.2%	11.3%		15.8%				8.1%		1.9%	1.6%	0.2%	0.2%	0.2%			
Rich. A. Handlon Corr Fac (MTU)	67	352	286	117	87	102	92	69	46	27	4	2	1	1	27	32	1,253
	5.3%	28.1%		9.3%	-	8.1%	7.3%	5.5%		2.2%	0.3%	0.2%	0.1%	0.1%			
Ryan Corr Fac (RRF)	19	80	140	146	140	147	133	102	83	36	19	8	0	2	40	41	1,055
	1.8%	7.6%			13.3%			9.7%		3.4%	1.8%	0.8%	0.0%	0.2%			
Saginaw Corr Fac (SRF)	45	252	266	232	185	175	117	84	60	23	18	4	1	0	34	36	1,462
	3.1%		18.2%	15.9%				5.7%		1.6%	1.2%	0.3%	0.1%	0.0%			
St. Louis Corr Fac (SLF)	38	255	252	180	106	101	88	59	21	13	5	1	0	0	31	34	1,119
	3.4%		22.5%	16.1%		9.0%		5.3%		1.2%	0.4%	0.1%	0.0%	0.0%			
Thumb Corr Fac (TCF)	211	91	73	98	92	96	99	88	69	28	14	4	4	0	35	36	967
	21.8%	9.4%	7.5%	10.1%			10.2%	9.1%		2.9%	1.4%	0.4%	0.4%	0.0%			
West Shoreline Corr Fac (MTF)	18	115	167	162	192	182	165	125	50	38	29	11	2	1	40	41	1,257
	1.4%		13.3%		15.3%			9.9%	4.0%	3.0%	2.3%	0.9%	0.2%	0.1%			
Women's Huron Valley Corr (WHV)	25	160	263	290	280	260	218	125	64	29	14	6	0	1	39	39	1,735
	1.4%	9.2%	15.2%		16.1%			7.2%		1.7%		0.3%	0.0%	0.1%			
Woodland Center Corr Fac (WCC)	3	6	14	21	15	14	8	10	3	5	3	1	0	0	39	38	103
	2.9%		13.6%		14.6%			9.7%	2.9%	4.9%	2.9%	1.0%	0.0%	0.0%			
Total	1,001	5,461	6,934	6,575	l ''	5,929	5,207	3,595	2,126	1,150	576	238	90	37	37	38	45,478*
	2.2%	12.1%	15.4%	14.6%	13.6%	13.2%	11.6%	8.0%	4.7%	2.6%	1.3%	0.5%	0.2%	0.1%			

^{*}Total unreported = 440 (excluded from calculations).

2009 Age Breakdown of White Prisoner Population by Location Page 1 of 2

Page 1 01 2																	
INSTITUTION	< 20	20-24	25-29	30-34	35-39	40-44	45-49	50-54	55-59	60-64	65-69	70-74	75-79	80+	MED AGE	AVG AGE	COUNT
Alger Max Corr Fac (LMF)	2	37	60	42	36	20	16	6	6	8	0	0	0	0	31	34	233
	0.9%	15.9%	25.8%	18.0%	15.5%	8.6%	6.9%	2.6%	2.6%	3.4%	0.0%	0.0%	0.0%	0.0%			
Baraga Max Corr Fac (AMF)	3	31	48	53	30	37	13	18	7	4	3	0	0	0	33	36	247
	1.2%	12.6%	19.4%	21.5%	12.1%		5.3%	7.3%	2.8%	1.6%	1.2%	0.0%	0.0%	0.0%			
Bellamy Creek Corr Fac (IBC)	15	154	159	170	118	105	90	49	23	15	6	4	0	0	33	35	908
Carson City Corr Fac (DRF)	1.7%	17.0% 87	17.5% 146	18.7% 147	13.0% 121	11.6% 158	9.9% 162	5.4%	2.5%	1.7%	0.7%	0.4%	0.0%	0.0%	41	41	1,114
Carson City Con Fac (DRF)	0.7%	7.8%	13.1%	13.2%	10.9%	14.2%	14.5%	12.0%	6.0%	3.5%	2.1%	1.3%	0.7%	0.0%	41	41	1,114
Chippewa Corr Facility (URF)	4	107	142	118	104	118	102	78	39	17	6	3	2	0.070	37	38	840
emplema con raomity (only	0.5%	12.7%	16.9%	14.0%	12.4%	14.0%	12.1%	9.3%	4.6%	2.0%	0.7%	0.4%	0.2%	0.0%	"		0.0
Cooper Street Corr Fac (JCS)	5	68	130	117	131	145	119	91	45	29	14	7	5	2	40	40	908
	0.6%	7.5%	14.3%	12.9%	14.4%	16.0%	13.1%	10.0%	5.0%	3.2%	1.5%	0.8%	0.6%	0.2%			
Earnest C. Brooks Corr Fac (LRF)	5	63	71	70	77	88	66	51	38	20	8	4	1	0	39	40	562
	0.9%	11.2%	12.6%	12.5%	13.7%	15.7%		9.1%	6.8%	3.6%	1.4%	0.7%	0.2%	0.0%			
Egeler Reception & Guid (RGC)	25	90	97	95	82	70	79	44	20	22	12	15	5	5	36	38	661
Flamence Overse Overs Face (AOF)	3.8%		14.7%	14.4%	12.4%	10.6%	12.0%	6.7%	3.0%	3.3%	1.8%	2.3%	0.8%	0.8%	40	40	770
Florence Crane Corr Fac (ACF)	0.6%	60	109 14.2%	101	102 13.2%	118 15.3%	121 15.7%	63 8.2%	44 5.7%	27 3.5%	13	6 0.8%	0.1%	0.0%	40	40	770
G. Robert Cotton Corr (JCF)	10	7.8% 75	113	13.1%	118	124	15.7%	104	49	51	1.7%	17	10	2	42	42	966
G. Robert Cotton Con (3C1)	1.0%	7.8%	11.7%	11.1%	12.2%	ı	15.6%	10.8%	5.1%	5.3%	3.6%	1.8%	1.0%	0.2%	42	42	700
Gus Harrison Corr Fac (ARF)	6	93	160	155	149	156	157	113	71	42	35	14	7	0	40	41	1,158
,	0.5%	8.0%	13.8%	13.4%	12.9%	ı		9.8%	6.1%	3.6%	3.0%	1.2%	0.6%	0.0%			,
Huron Valley Men's Corr (HVM)	0	0	0	0	0	0	1	0	0	0	0	0	0	0	46	46	1
	0.0%	0.0%	0.0%	0.0%	0.0%	0.0%	100.0%	0.0%	0.0%	0.0%	0.0%	0.0%	0.0%	0.0%			
Ionia Max Corr Fac (ICF)	5	37	44	28	30	26	27	22	10	9	3	1	1	0	36	37	243
	2.1%	15.2%	18.1%	11.5%	12.3%	10.7%	11.1%	9.1%	4.1%	3.7%	1.2%	0.4%	0.4%	0.0%			
Kinross Corr Fac (KCF)	3	62	119	108	105	119	100	70	56	39	17	6	2	2	40	41	808
Lakeland Corr Fac (LCF)	0.4%	7.7%	14.7% 56	13.4% 78	13.0% 62	14.7%	12.4% 73	8.7% 61	6.9% 52	4.8%	2.1%	0.7% 19	0.2%	0.2%	44	45	596
Lakeland Con Tac (LCI)	0.7%	6.5%	9.4%	13.1%	10.4%	11.1%		10.2%	8.7%	5.9%	5.4%	3.2%	1.8%	1.3%	44	45	370
Macomb Corr Fac (MRF)	4	59	98	78	69	94	84	46	26	16	10	5.276	2	0	38	39	591
,	0.7%	10.0%	16.6%	13.2%	11.7%	15.9%	14.2%	7.8%	4.4%	2.7%	1.7%	0.8%	0.3%	0.0%			
Marquette Branch Prison (MBP)	0	56	61	60	53	65	63	48	34	16	10	1	0	0	40	40	467
	0.0%	12.0%	13.1%	12.8%	11.3%	13.9%	13.5%	10.3%	7.3%	3.4%	2.1%	0.2%	0.0%	0.0%			
Michigan Reformatory (RMI)	5	59	63	42	57	51	43	31	20	14	7	2	1	0	37	38	395
	1.3%	14.9%	15.9%	10.6%	14.4%	12.9%	10.9%	7.8%	5.1%	3.5%	1.8%	0.5%	0.3%	0.0%			
Mid-Mich Corr Fac (STF)	6	53	92	88	79	99	105	52	33	21	15	4	1	1	40	40	649
Mound Corr Fac (NRF)	0.9%	8.2%	14.2% 36	13.6% 45	12.2% 37	15.3%	16.2%	8.0%	5.1%	3.2%	2.3%	0.6%	0.2%	0.2%	38	39	293
Mourid Corr Fac (NRF)	1.0%	13.3%	12.3%	15.4%	12.6%	9.2%	42 14.3%	32 10.9%	6.8%	8 2.7%	1.0%	0.0%	0.3%	0.0%	36	39	293
Muskegon Corr Fac (MCF)	1.076	13.376	30	42	40	50	54	41	24	2.778	1.078	1	2	1	43	44	326
managem dem ras (Mor)	0.6%	2.8%	9.2%	12.9%	12.3%	15.3%	16.6%	12.6%	7.4%	6.1%	3.1%	0.3%	0.6%	0.3%	"	''	020
Newberry Corr Fac (NCF)	3	28	58	49	44	45	36	28	19	8	2	5	0	0	38	39	325
	0.9%	8.6%	17.8%	15.1%	13.5%	13.8%	11.1%	8.6%	5.8%	2.5%	0.6%	1.5%	0.0%	0.0%			
Oaks Corr Fac (ECF)	1	59	80	63	41	57	27	20	6	12	1	2	0	0	33	35	369
	0.3%	16.0%	21.7%	17.1%	11.1%	15.4%	7.3%	5.4%	1.6%	3.3%	0.3%	0.5%	0.0%	0.0%			

2009 Age Breakdown of White Prisoner Population by Location Page 2 of 2

-															,		
INSTITUTION	< 20	20-24	25-29	30-34	35-39	40-44	45-49	50-54	55-59	60-64	65-69	70-74	75-79	+08	MED AGE	AVG AGE	COUNT
Ojibway Corr Fac (OCF)	6	59	91	56	70	58	59	46	31	19	6	2	2	0	37	39	505
	1.2%	11.7%	18.0%	11.1%	13.9%	11.5%	11.7%	9.1%	6.1%	3.8%	1.2%	0.4%	0.4%	0.0%			
Parnall Corr Fac (SMT)	11	81	151	121	118	150	137	88	58	39	23	10	2	2	40	40	991
	1.1%	8.2%	15.2%	12.2%	11.9%	15.1%	13.8%	8.9%	5.9%	3.9%	2.3%	1.0%	0.2%	0.2%			
Pine River Corr Fac (SPR)	5	47	78	52	67	73	71	52	25	14	10	3	1	0	40	40	498
	1.0%		15.7%	10.4%	13.5%					2.8%	2.0%	0.6%	0.2%	0.0%			
Pugsley Corr Fac (MPF)	7	77	96	82	92	85	95	55	32	21	18	2	2	2	39	39	666
	1.1%		14.4%		13.8%			8.3%		3.2%		0.3%	0.3%	0.3%			
Rich. A. Handlon Corr Fac (MTU)	22	161	131	47	47	51	50	38	29	13	3	1	0	1	28	34	594
	3.7%	27.1%		7.9%		8.6%		6.4%		2.2%	0.5%	0.2%	0.0%	0.2%			
Ryan Corr Fac (RRF)	5	27	68	45	44	46	45	42	29	14	6	7	0	1	40	40	379
	1.3%	7.1%		11.9%		12.1%				3.7%	1.6%	1.8%	0.0%	0.3%	-		
Saginaw Corr Fac (SRF)	9	76	103	89	67	74	61	37	23	13	11	4	1 1	0	35	37	568
	1.6%				11.8%			6.5%	4.0%	2.3%	1.9%	0.7%	0.2%	0.0%			
St. Louis Corr Fac (SLF)	3	56	70	49	24	37	30	25	/	10	3	1	0	0	32	35	315
TI 1 0 5 (TOF)	1.0%		22.2%	15.6%		11.7%		7.9%		3.2%	1.0%	0.3%	0.0%	0.0%		00	010
Thumb Corr Fac (TCF)	42	34	24	32	25	34	40	36	23	6	9	3	2	0	39	38	310
Mark Changling Comp. For (MTF)	13.5%	11.0% 56	7.7%	10.3%	100	11.0% 105	12.9%	11.6% 92	7.4%	1.9%	2.9%	1.0%	0.6%	0.0%	41	4.1	703
West Shoreline Corr Fac (MTF)	0.3%		J	l ''	14.2%		1 ''			4.4%	3.3%	1.3%	0.3%	0.0%	41	41	/03
Women's Huron Valley Corr (WHV)	0.3%	8.0%	146	153	139	14.9%	13.4%	13.1%	3.6%	20	3.3%	1.3%	0.3%	0.0%	37	38	914
women's huron valley con (whv)	0.9%	-			15.2%			6.6%		2.2%	0.8%	0.5%	0.0%	0.1%	1 -	36	914
Woodland Center Corr Fac (WCC)	0.9%	0.970	10.0%	10.7%	13.276	13.6%	5	0.076	2.376	2.270	2	0.576	0.0%	0.1%	38	39	52
Woodiand Center Con Fac (WCC)	3.8%	5.8%	17 3%	17 3%	11.5%	15.4%	ľ	7.7%	_	1.9%	3.8%	1.9%	0.0%	0.0%	30] 37	52
Total	246	2.123	3,026	2,668		2,703	2,538	1.777	1.024	673	3.6%	178	72	28	39	38	19.926
lotai	1.2%	l '	15.2%	,	12.5%		12.7%	8.9%		3.4%	1.9%	0.9%	0.4%	0.1%		50	17,720
	1 1.2 /6	10.770	13.270	13.70	12.570	13.070	12.770	L 0.776	3.170	1 3.770	1.770	0.770	0.470	0.170			

2009 Age Breakdown of Non-White Prisoner Population by Location

Page 1 of 2

aye i ui z																	
INSTITUTION	< 20	20-24	25-29	30-34	35-39	40-44	45-49	50-54	55-59	60-64	65-69	70-74	75-79	80+	MED AGE	AVG AGE	COUNT
Alger Max Corr Fac (LMF)	7 1.1%	111 17.7%	132 21.0%	117 18.6%	94 15.0%	70 11.1%	46 7.3%	32 5.1%	11 1.8%	6 1.0%	1 0.2%	1 0.2%	0 0.0%	0.0%	32	34	628
Baraga Max Corr Fac (AMF)	6 1.0%	87	128	120	103	65	52	30 4.9%	20	1	2	0	0	0	33	34	614
Bellamy Creek Corr Fac (IBC)	43	216	180	19.5%	16.8%	91	8.5%	45	3.3%	0.2%	0.3%	0.0%	0.0%	0.0%	30	33	922
Carson City Corr Fac (DRF)	4.7%	23.4%	19.5% 185	13.0% 209	12.4% 220	9.9% 184	8.7% 135	4.9% 77	2.0%	1.2% 33	0.3%	0.1%	0.0%	0.0%	36	37	1,285
Chippewa Corr Facility (URF)	1.6%	11.0% 179	14.4% 250	16.3% 234	17.1% 243	14.3% 173	10.5% 138	6.0%	5.0%	2.6%	1.0%	0.2%	0.0%	0.0%	35	36	1,405
Cooper Street Corr Fac (JCS)	2.4%	12.7% 80	17.8% 116	16.7% 140	17.3% 126	12.3% 106	9.8% 97	5.7% 60	3.7%	1.2% 14	0.3%	0.1%	0.0%	0.0%	37	37	796
Earnest C. Brooks Corr Fac (LRF)	2.0%	10.1% 77	14.6% 78	17.6% 114	15.8% 90	13.3%	12.2% 83	7.5% 42	4.4%	1.8% 19	0.4%	0.4%	0.0%	0.0%	37	38	663
Egeler Reception & Guid (RGC)	1.7%	11.6%	11.8% 98	17.2% 102	13.6%	15.1% 77		6.3%	5.9%	2.9%	1.1%	0.2%	0.2%	0.2%	34	36	639
	5.3%	14.2%	15.3%	16.0%	12.4%	12.1%	10.2%	7.2%	3.0%	2.0%	1.3%	0.6%	0.2%	0.3%			
Florence Crane Corr Fac (ACF)	1.6%	36 8.2%	61 13.9%	57 13.0%	63 14.3%	78 17.7%	50 11.4%	45 10.2%	27 6.1%	12 2.7%	4 0.9%	0 0.0%	0.0%	0 0.0%	39	39	440
G. Robert Cotton Corr (JCF)	21 2.2%	114 11.8%	103 10.7%	119 12.3%	141 14.6%	149 15.4%	107 11.1%	84 8.7%	70 7.2%	28 2.9%	19 2.0%	6 0.6%	4 0.4%	1 0.1%	39	39	966
Gus Harrison Corr Fac (ARF)	19 1.7%	99 8.6%	149 13.0%	181 15.7%	170 14.8%	181 15.7%	152	105 9.1%	51 4.4%	29 2.5%	9 0.8%	5 0.4%	0.0%	0.0%	38	39	1,150
Huron Valley Men's Corr (HVM)	0.0%	0.0%	0	0.0%	0.0%	0	1	1	0	0	1	0	0.0%	0	52	55	3
Ionia Max Corr Fac (ICF)	14	80	73	68	54	0.0%	33.3%	33.3%	0.0%	0.0%	33.3%	0.0%	0	0.0%	32	35	424
Kinross Corr Fac (KCF)	3.3%	18.9% 78	17.2% 152	16.0% 172	12.7% 186	9.9% 170	9.2% 120	3.5% 77	5.4%	1.9%	1.2%	0.7%	0.0%	0.0%	38	38	1,042
Lakeland Corr Fac (LCF)	0.8%	7.5% 46	14.6% 78	16.5% 110	17.9% 128	16.3% 111	11.5% 92	7.4%	4.1% 57	2.2%	0.9%	0.4%	0.0%	0.0%	41	42	809
Macomb Corr Fac (MRF)	1.9%	5.7%	9.6%	13.6% 94	15.8% 72	13.7% 91	11.4% 76	12.4% 67	7.0%	4.4% 13	2.8%	0.7%	0.7%	0.1%	38	38	633
Marquette Branch Prison (MBP)	3.5%	9.5%	15.6%	14.8%	11.4%	14.4%	12.0%	10.6%	5.2%	2.1%	0.8%	0.2%	0.0%	0.0%	34	37	747
·	0.9%	12.9%	17.5%	19.1%	13.3%	11.1%	11.0%	6.7%	4.6%	2.1%	0.7%	0.1%	0.0%	0.0%			
Michigan Reformatory (RMI)	35 3.9%	147 16.5%	131 14.7%	123 13.8%	109 12.3%	104 11.7%	99 11.1%	73 8.2%	41 4.6%	22 2.5%	3 0.3%	0.1%	0.0%	0.1%	35	36	889
Mid-Mich Corr Fac (STF)	1.0%	65 10.5%	97 15.6%	92 14.8%	120 19.3%	81 13.0%	85 13.7%	47 7.6%	20 3.2%	6 1.0%	0.2%	1 0.2%	0.0%	0 0.0%	37	37	621
Mound Corr Fac (NRF)	19 2.6%	83 11.2%	90 12.1%	114 15.3%	114 15.3%	114 15.3%	81 10.9%	68 9.1%	31 4.2%	19 2.6%	4 0.5%	4 0.5%	2 0.3%	1 0.1%	37	38	744
Muskegon Corr Fac (MCF)	0.3%	8 2.3%	22 6.3%	41 11.7%	56 16.0%	47	69 19.7%	44 12.5%	45 12.8%	14 4.0%	4 1.1%	0.0%	0.0%	0.0%	45	44	351
Newberry Corr Fac (NCF)	14	124	108	141	115	95	80	58	28	7	1	1	0	0	34	36	772
Oaks Corr Fac (ECF)	1.8%	16.1%	172	18.3%	14.9% 75	12.3%	10.4%	7.5%	3.6%	0.9%	0.1%	0.1%	0.0%	0.0%	29	32	717
	1.7%	24.7%	24.0%	14.5%	10.5%	9.5%	7.5%	5.2%	1.7%	0.6%	0.1%	0.1%	0.0%	0.0%			1

2009 Age Breakdown of Non-White Prisoner Population by Location Page 2 of 2

INSTITUTION	< 20	20-24	25-29	30-34	35-39	40-44	45-49	50-54	55-59	60-64	65-69	70-74	75-79	+08	MED AGE	AVG AGE	COUNT
Ojibway Corr Fac (OCF)	11	116	132	105	97	71	58	34	19	11	1	1	0	0	32	34	656
	1.7%	17.7%	20.1%	16.0%	14.8%	10.8%	8.8%	5.2%	2.9%	1.7%	0.2%	0.2%	0.0%	0.0%			
Parnall Corr Fac (SMT)	14	70	89	87	95	92	111	57	26	10	5	2	0	0	39	38	658
	2.1%	10.6%	13.5%	13.2%	14.4%	14.0%	16.9%	8.7%	4.0%	1.5%	0.8%	0.3%	0.0%	0.0%			
Pine River Corr Fac (SPR)	16	67	107	127	125	115		64	32	10	4	2	0	0	37	38	762
	2.1%		14.0%	16.7%			12.2%	8.4%	4.2%	1.3%	0.5%	0.3%	0.0%	0.0%			
Pugsley Corr Fac (MPF)	9	73	124	128	102	90		52	24	4	3	1	1	0	34	36	660
	1.4%		18.8%	19.4%				7.9%	3.6%	0.6%	0.5%	0.2%	0.2%	0.0%			
Rich. A. Handlon Corr Fac (MTU)	45	191	155	70	40	51	42	31	17	14	1	1	1	0	27	31	659
<u> </u>	6.8%		23.5%	10.6%				4.7%	2.6%	2.1%	0.2%	0.2%	0.2%	0.0%			
Ryan Corr Fac (RRF)	14	53	72	101	96	101	88	60	54	22	13	1	0	1	40	40	676
	2.1%		10.7%		14.2%			8.9%	8.0%	3.3%	1.9%	0.1%	0.0%	0.1%			
Saginaw Corr Fac (SRF)	36	176	163	143	118	101	56	47	37	10	7	0	0	0	32	34	894
	4.0%	19.7%		16.0%				5.3%	4.1%	1.1%	0.8%	0.0%	0.0%	0.0%			
St. Louis Corr Fac (SLF)	35	199	182	131	82	64	58	34	14	3	2	0	0	0	29	32	804
	4.4%		22.6%		10.2%			4.2%	1.7%	0.4%	0.2%	0.0%	0.0%	0.0%			
Thumb Corr Fac (TCF)	169	57	49	66	67	62	59	52	46	22	5	1	2	0	34	35	657
	25.7%	8.7%		10.0%				7.9%	7.0%	3.3%	0.8%	0.2%	0.3%	0.0%			
West Shoreline Corr Fac (MTF)	16	59	80	85	92	77	71	33	25	/	6	2	0	1	37	37	554
Wassasala Harasa Wallasa Oassa (MIII)	2.9%		14.4%	15.3%				6.0%	4.5%	1.3%	1.1%	0.4%	0.0%	0.2%	2/	0.7	004
Women's Huron Valley Corr (WHV)		79	,	137	141	116		65	34	9	/	0 10/	0	0	36	37	821
Woodland Center Cerr Fee (WCC)	2.1%	9.6%	14.3%	16.7%	17.2%	14.1%	11.9%	7.9%	4.1%	1.1%	0.9%	0.1%	0.0%	0.0%	38	39	51
Woodland Center Corr Fac (WCC)	2.0%	5.9%	_ ~	1	17.6%	0 11.8%	1	11.8%	2.0%	7.8%	2.0%	0.0%	0.0%	0.0%	38	39	51
Takal										477	190	60	18	0.0%	37	25	25 112
Total	755 3.0%	3,338 13.3%	3,908 15.6%	3,907 15.6%	3,635 14.5%	3,226 12.8%		1,818 7.2%	1,102 4.4%	1.9%	0.8%	0.2%	0.1%	0.0%	1 -	35	25,112
	3.0%	13.3%	13.0%	15.6%	14.5%	12.8%	10.6%	1.2%	4.4%	1.9%	0.8%	0.2%	0.1%	0.0%			

2009 Prisoner Movement Summary: Institutions and Camps Only

INTAKE
New Court Commitment
Probation Violator (Technical or New Sentence)
Parole Violator New Sentence
Escaper New Sentence
TOTAL
EXIT
Movement to Parole
Release to Court on Writ
Transfer to Community Residential Programs
Discharge from Sentence
Temporarily Housed at a County Jail
Death
Release to Mental Health Hospital or Criminal Justice Agency 5
Escape
TOTAL
RETURN
Return from Court <i>without</i> Additional Sentence
Technical Parole Violator Return
Return from Escape from Community Residential Programs
Return from Court with Additional Sentence Imposed
Return from County Jail
Direct Return from Community Residential Programs
Return While on Parole Status
Return from Mental Health Hospital or Criminal Justice Agency
Return from Escape from Institution, Camp, SAI-Prison, TRV, or non-DOC location 4
TOTAL 5,679
2009 Institution and Camp Population Change = - 3,208 (INTAKE - EXIT + RETURN = POPULATION CHANGE)

NOTES: Includes institution, camp, and SAI-Prison movements.

Only movements affecting the total population count are shown (e.g., excludes movements between institutions, and temperature movements to (from benefit)

institutions, and temporary movements to/from hospitals).

Escapes from Secure DOC Custody

Calendar Years 2002 - 2009

Escapes from secure DOC custody include any and all escapes from:

- CFA institutions and camps.
- CFA custody (i.e., while under CFA control, such as while in transit or hospitalized).
- Special Alternative Incarceration (for prisoners and probationers).
- Community ReEntry Program for CRP & parole violators.

Escapes from Secure DOC Custody Calendar Years 2002 - 2009

Location	2002	2003	2004	2005	2006	2007	2008	2009
CFA	3	4	2	6	4	4	2	2
SAI	0	0	0	0	1	0	0	0
Residential ReEntry	2	1	2	0	0	0	0	1
TOTALS	5	5	4	6	5	4	2	3

Source: Corrections Management Information System (CMIS)

Note: In 2009 there was also one escape of a Michigan prisoner from a non-DOC location while released to court on writ.

\sim	OI
U-	04

Parole and Commutation Board



This section summarizes 2009 data on offender movement to parole, and Parole and Commutation Board activity and decisions. It also examines the parole outcomes of offenders who paroled in 1998-2006.

The table and chart on page D-2 show the total number of prisoner movements to parole each year from 1995 through 2009.

On page D-3, the table compares 2009 Parole and Commutation Board activity and decisions to that of the previous twenty years. The table on page D-4 provides more detail regarding the 2009 activity of the Parole and Commutation Board.

The table on page D-5 in this report was the product of work to re-engineer the tracking of offender outcomes following parole. The new effort began with tracking outcomes for a standardized two years (shorter only in the event of return to prison as a failure). This has since been extended to a standardized follow-up period of three years to meet legislative reporting requirements—thus eliminating the table tracking outcomes for a standardized two years. The table shows outcomes for several annual parole release cohorts to enable comparisons over time.

Once again, the table on page D-5 represents a change from what was reported on this subject in annual MDOC Statistical Reports prior to 2005; so further explanation is warranted. The genesis of the

Michigan Prisoner Reentry Initiative (MRPI) - discussed in Section G - required a re-engineering of the old parole outcomes analysis methodology. The past table format was based on very old computer programming that tracked outcomes only until the parole terms expired. So, there were no controls on time at risk of failure in the tables because parole terms ranged from as short as a couple of months for parole-tomax cases to as long as four years for paroled lifers, while the most common parole terms are 18 to 24 months. Outcomes subsequent to the expiration of the parole terms were not reflected in the data.

The old production analysis that was generated by the data system for parole outcomes also provided only statewide results and could not be analyzed in greater depth than was present in the report tables. As the MPRI began to be planned and implemented, it quickly became apparent that a more robust method of outcome tracking would be needed. And that a bridge to the past would also be needed to enable new annual parole cohorts to be compared to older release years using a consistent methodology.

Calendar year 1998 was established as the baseline parole release year of the analysis for comparison with the outcomes of future annual parole cohorts. Calendar 1998 was selected as the baseline year because it was the most recent year that would provide a full four years of potential follow-up

for an entire cohort year before the follow-up periods would reach into calendar year 2003 when the MPRI initiative began.

As can be seen from the table on page D-5, the current primary definition of failure continues to be return to prison as either a parole violator technical return or with a new sentence (although the latter can now occur after the parole term expired).

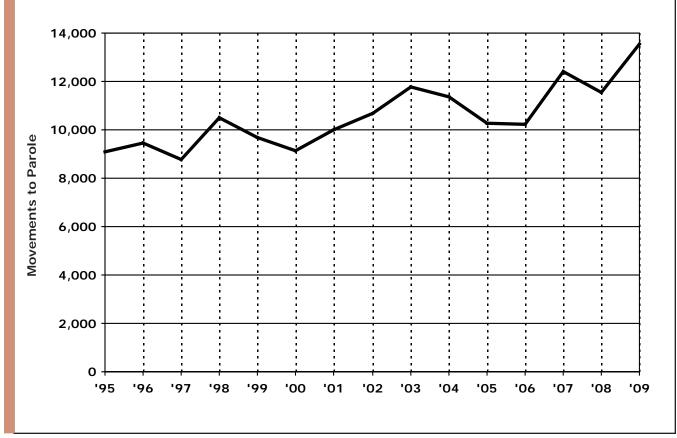
The table on page D-5 also shows offenders who were on parole absconder status at the end of the follow-up period. While on absconder status, parolees are obviously not succeeding at that point; but it is also important to note that they are not automatically headed back to prison. The determining factor in the disposition of a parole absconder is an assessment of offender risk. When risk is determined to be low (such as when an absconder is still employed and generally following parole rules, but failed to report), then the parole agent may continue to work with the case and impose local sanctions, possibly increase supervision of the case, and engage the community in service delivery designed to intervene in the behavior that led to the abscond and enable the absconder to become a successful parolee.

In the future, the Department will be working to gather data to expand the outcomes definition to include additional measures of re-offending such as arrests and convictions.

Annual Movements to Parole

Calendar Years 1995 - 2009

Year	Movement to Parole	Numerical Change	Percent Change
1995	9,078		
1996	9,465	387	4.3
1997	8,758	(707)	(7.5)
1998	10,506	1,748	20.0
1999	9,682	(824)	(7.8)
2000	9,133	(549)	(5.7)
2001	10,001	868	9.5
2002	10,697	696	7.0
2003	11,752	1,055	9.9
2004	11,344	(408)	(3.5)
2005	10,284	(1,060)	(9.3)
2006	10,240	(44)	(0.4)
2007	12,429	2,189	21.4
2008	11,556	(873)	(7.0)
2009	13,541	1,985	17.2



Parole and Commutation Board Activity

Calendar Years 1989 - 2009

Year	Interviews	Paroles Without Interview	Total Paroles Ordered	Parole Denials	Parole Violation Continuances	Actual Movement to Parole
1989	8,199	2,495	8,713	4,412	1,173	7,385
1990	11,433	3,164	10,748	5,004	1,424	8,895
1991	11,701	3,077	10,042	5,511	1,360	9,300
1992	9,624	3,360	11,854	7,553	1,602	9,240
1993	9,974	2,133	11,177	6,486	1,908	9,881
1994	10,884	1,879	9,795	7,262	1,952	8,370
1995	13,119	1,988	9,678	7,923	2,050	9,078
1996	15,288	2,235	10,306	7,480	2,228	9,465
1997	14,011	2,554	9,751	7,898	2,480	8,758
1998	13,814	2,837	10,366	9,845	2,675	10,506
1999	13,665	2,578	10,775	10,151	3,173	9,682
2000	19,445	2,116	10,479	11,664	2,942	9,133
2001	19,958	2,428	10,874	11,936	2,807	10,001
2002	21,106	1,766	11,736	12,533	2,921	10,697
2003	22,280	1,539	12,902	11,892	1,436	11,752
2004	22,131	1,412	12,391	11,669	1,891	11,344
2005	21,038	1,180	12,104	10,023	1,864	10,284
2006	22,784	858	11,807	10,983	1,913	10,240
2007	24,896	941	12,930	11,690	1,444	12,429
2008	22,244	596	13,373	9,645	1,155	11,556
2009	26,514	571	16,695	10,044	1,224	13,541

2009 Parole and Commutation Board Action *Total Actions – 43,567*

Code/Title	Number
PAROLES AND REINSTATEMENTS	
60 Reinstatement on Parole	198
61 Regular Parole	2,995
62 Parole in Custody	527
64 Special Parole	53
67 Reparoled on Same Term	518
68 Contract Special Parole	1
69 SAI Parole*	1,015
70 Michigan Prisoner ReEntry Intake (MPRI)	10,868
76 Paroled Without Interview	520
Total	16,695
SERVICE CONTINUED	
19 Technical Violation Sustained	1,224
20 Further Demonstration	7
29 Risk to Community	10,044
Total	11,275

^{*}SAI paroles are not subject to Parole and Commutation Board review.

Code/Title	Number
DISPOSITION DEFERRED	
42 Current Psychiatric Report	2,082
47 Mentally III Offender Reentry Plan	634
48 Satisfactory Placement	269
Total	2,985
LIFERS AND LONG INDETERMINATE	
92 Lifer Law Interview	198
93 Murder First Interview	525
97 Foster-Bey Class Action Lawsuit	269
Total	992
OTHER ACTION	
18 Board Referred to List	5,301
35 Board Denied Special	101
38 Rescinded Parole	1,979
39 Suspended Parole	1,002
52 Complete Program	2,916
81 Spec. Consideration Interview	321
Total	11,620
Total	11,020

Three-Year Follow-Up Outcomes of Offenders Who Paroled in 1998 to 2006 by Year

(Flat Three-Year Follow-Up Regardless of Parole Status)

П		S	SUCCES	s	FAILURE					BY PERCENT TO TOTAL							
YEAR	TOTAL CASES ¹	Total	Still on Parole ²	Dis- charged	Total	Absconds ³	Technical Violators⁴	New Sentence	Return To Prison ⁵	Total Success	Total Failure	Absconds	Technical Violators	New Sentence	Return To Prison ⁶		
1998	10,055	5,017	352	4,665	5,038	438	2,983	1,617	4,600	49.9	50.1	4.4	29.7	16.1	45.7		
1999	9,276	4,737	330	4,407	4,539	370	2,795	1,374	4,169	51.1	48.9	4.0	30.1	14.8	44.9		
2000	8,709	4,534	426	4,108	4,175	387	2,362	1,426	3,788	52.1	47.9	4.4	27.1	16.4	43.5		
2001	9,591	4,958	482	4,476	4,633	618	2,356	1,659	4,015	51.7	48.3	6.4	24.6	17.3	41.9		
2002	10,254	5,300	589	4,711	4,954	926	2,159	1,869	4,028	51.7	48.3	9.0	21.1	18.2	39.3		
2003	11,207	5,787	630	5,157	5,420	1,035	2,290	2,095	4,385	51.6	48.4	9.2	20.4	18.7	39.1		
2004	10,818	5,471	705	4,766	5,347	936	2,262	2,149	4,411	50.6	49.4	8.7	20.9	19.9	40.8		
2005	9,800	4,844	774	4,070	4,956	989	1,942	2,025	3,967	49.4	50.6	10.1	19.8	20.7	40.5		
2006	9,694	5,252	889	4,363	4,442	912	1,513	2,017	3,530	54.2	45.8	9.4	15.6	20.8	36.4		

¹Follow-up includes three years from parole for prisoners paroled to Michigan counties

²Still on Parole status after three years from parole; either parole term given is longer than three years or parole term extended

³On Abscond status after three years from parole

If a prisoner returned as a Technical Violator but also received a New Sentence within three years of parole without reparoling, the case is counted only in the New Sentence column.

⁵Return to Prison includes Technical Violators and New Sentence under FAILURE.

⁶Return to Prison includes Technical Violators and New Sentence under BY PERCENT TO FAILURE.

D -	6
-----	---

Probation and Parole Supervision



This section contains data and information regarding the supervision programs for probationers and parolees within the Department's Field Operations Administration (FOA).

FOA is responsible for the supervision of all adult felons on probation and parole. Selected parolees and probationers are also supervised on electronic monitoring.

In addition, FOA is responsible for administration and operation of the Department's residential reentry programs located in Tuscola and Lake Counties. These programs assist parolees with housing, employment, substance abuse treatment, and other adjustment problems. These programs are now included under the umbrella of the Michigan Prison ReEntry Program (MPRI), a collaborative effort between the Michigan Department

of Corrections and the departments of Community Health, Labor and Economic Growth, Human Services, and numerous community partners.

Field operations are administered through Regional and Area offices (see the map on page E-2). The Metropolitan Region covers Wayne, Oakland, Macomb, and Washtenaw counties; and the Outstate Region covers the rest of the lower peninsula and all of the upper peninsula.

The table on page E-3 shows the number of parolees returned to prison for technical violations and new sentences, broken down by gender and year. This table also shows the number of parole revocation hearings held each year.

The charts on page E-4 present breakdowns of Field Operations

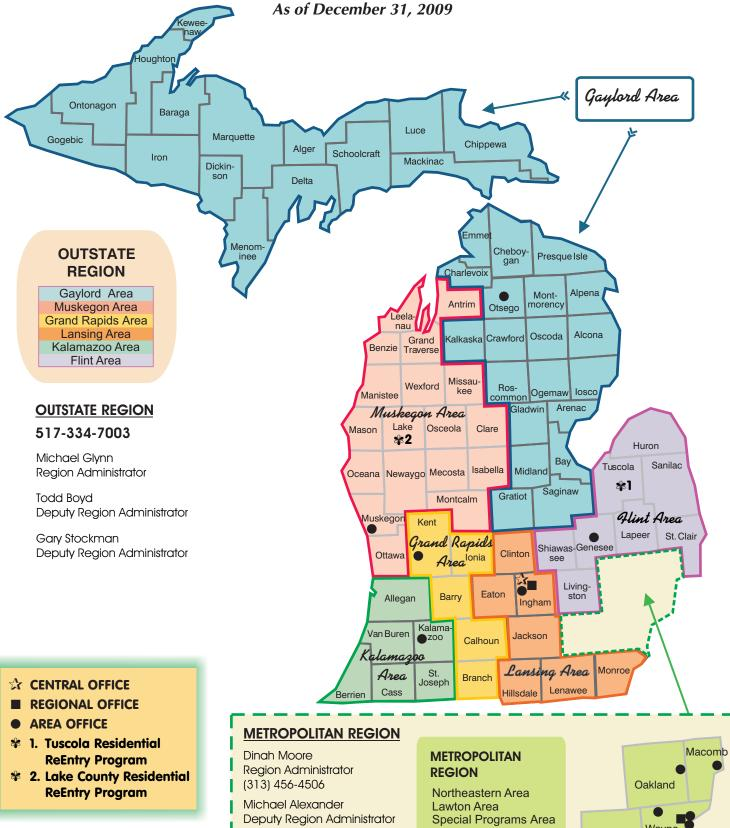
personnel by type of offender supervised and by employee job classification. Another chart also displays a breakdown of Field Operations *funds* by type of offender supervised.

The charts on page E-5 show the distribution of investigations conducted by type, and a breakdown of the average number of offenders supervised by type. The average agent workload was 88.0 to 1 in 2009.

The chart on page E-6 displays the number of pre-sentence investigations conducted each year for the last ten years.

The charts on pages E-7 and E-8 show the average number of parolees and probationers under supervision for the last ten years.

Michigan Department of Corrections Field Operations Administration Regions & Areas



Source: Field Operations Administration

Western Area

Central Area

Northwestern Area

(313) 456-4506

Sharee Booker

(313) 456-4502

Deputy Region Administrator

Wayr

Washtenaw

Violations of Parole Supervision 2000 - 2009

TECHNICAL VIOLATOR RETURNS (Includes Returns from Out-of-State)

Date Total Male **Female** 2,869 2000 242 3,111 2,977 3,236 2001 259 2002 3,030 259 3,289 2003 1,985 176 2,161 2004 2,763 250 3,013 2005 2,712 2,860 148 2,983 2006 189 3,172 2007 1,971 124 2,095 1,808 2008 77 1,885 2,057 2009 80 2,137

NEW SENTENCE RETURNS

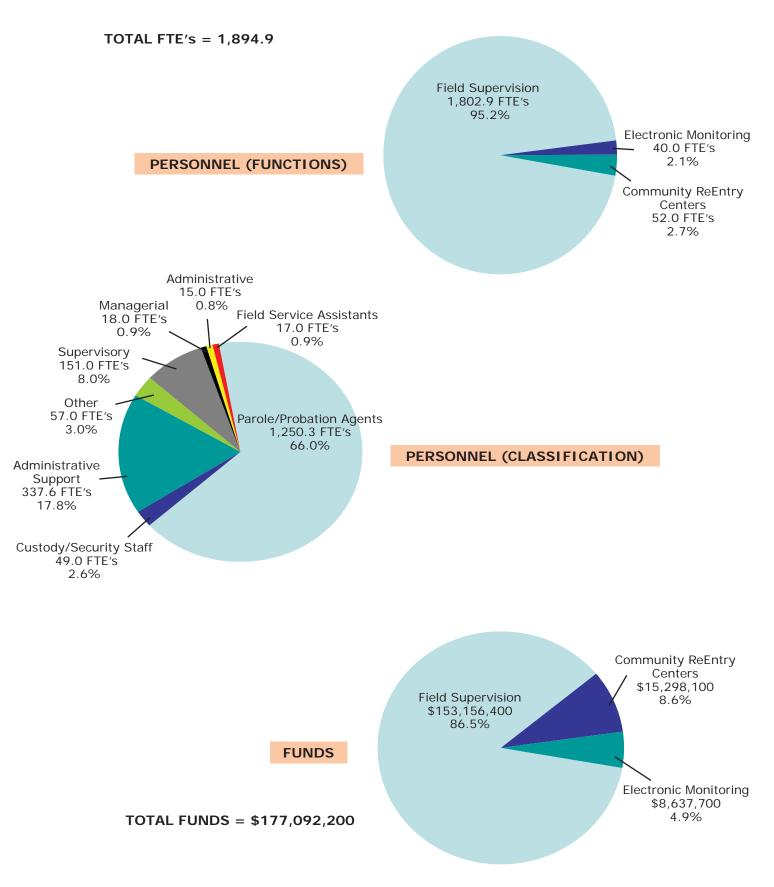
Date	Male	Female	Total
2000	1,100	66	1,166
2001	1,131	64	1,195
2002	1,350	91	1,441
2003	1,563	81	1,644
2004	1,717	85	1,802
2005	1,779	97	1,876
2006	1,910	109	2,019
2007	1,888	105	1,993
2008	1,941	88	2,029
2009	1,873	95	1,968

PAROLE REVOCATION HEARINGS

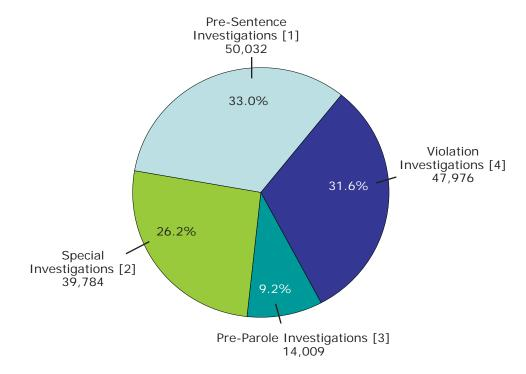
Date	Total
2000	659
2001	796
2002	999
2003	572
2004	650
2005	869
2006	1,283
2007	1,159
2008	1,013
2009	1,891

SOURCES: Corrections Management Information System (CMIS) and Field Operations Administration.

2009 Personnel and Funds Distribution

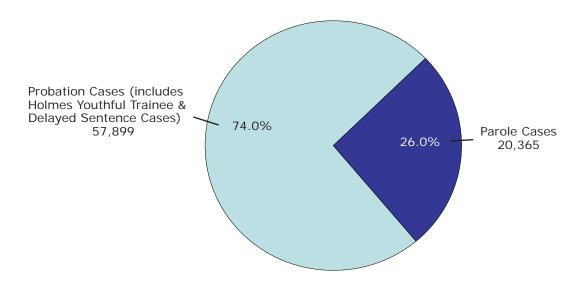


2009 Work Distribution



INVESTIGATIONS = 151,801

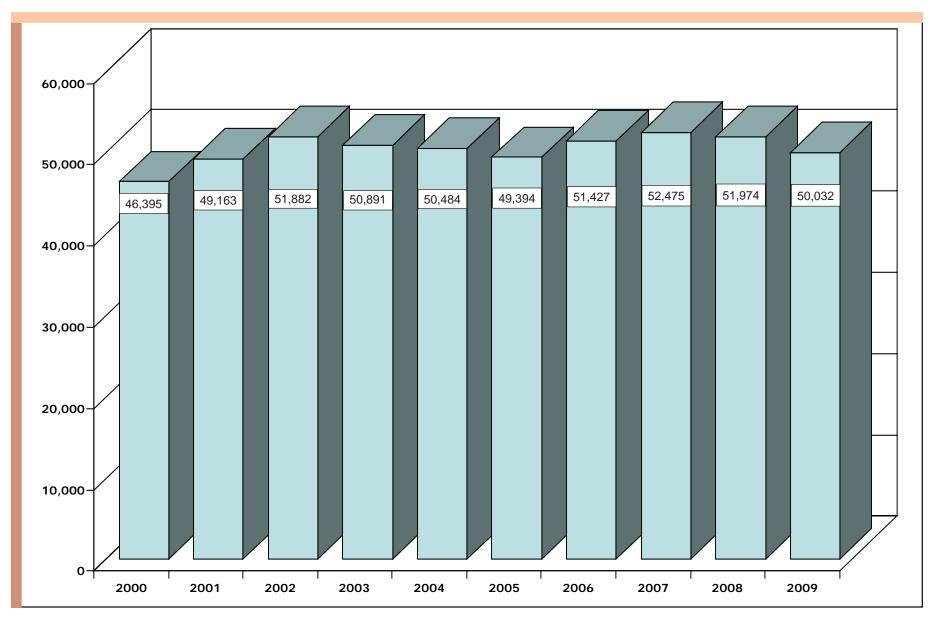
- [1] PRE-SENTENCE INVESTIGATIONS: in-depth analysis of the individual and circumstances of the offense.
- [2] SPECIAL INVESTIGATIONS: assignments completed at the request of the Governor, other states, the parole board, or the court.
- [3] PRE-PAROLE INVESTIGATIONS: prior to inmate release, living arrangements and job placement are investigated.
- [4] VIOLATION INVESTIGATIONS: reports prepared following a parole or probation violation.



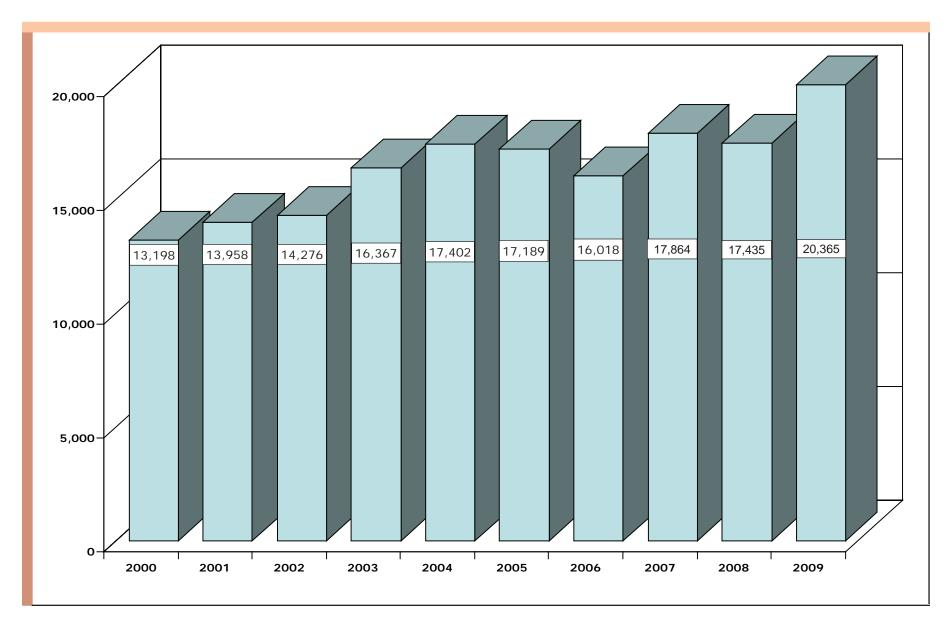
SUPERVISION - AVERAGE NUMBER OF OFFENDERS SUPERVISED = 78,264

Supervision is the process in which parole or probation agents work with offenders who are under the jurisdiction of the Department of Corrections (parole) or the jurisdiction of the Courts (probation, Holmes Youthful Trainee, and delayed sentences). The case numbers in the chart represent the average number of cases under supervision during the year.

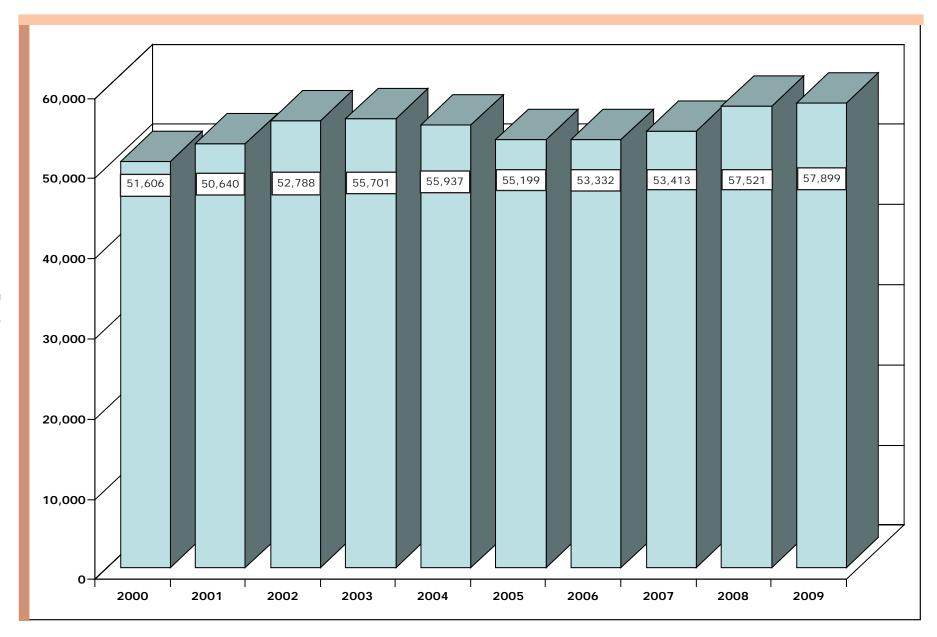
Number of Pre-Sentence Investigations 2000 - 2009



Average Number of *Parolees* Supervised 2000 - 2009



Average Number of *Probationers* Supervised 2000 - 2009 (Includes Holmes Youthful Trainees and Delayed Sentences)



Department Operations



This section contains data and information about a variety of Departmental programs and administrative functions, operations and services.

There are four subsections.

- Prisoner Program, Misconduct and Litigation Statistics
- Michigan State Industries
- Bureau of Health Care Services
- Department Expenditures and Personnel Summaries

г		$^{\circ}$
г	-	2

Department Operations



Prisoner Program, Misconduct and Litigation Statistics

The table on page F-4 provides statistics regarding prisoner participation in religious services broken down by faith preference.

The number of prisoners enrolled in academic and vocational programs is represented in the table on page F-5. The education statistical reporting format was revised in 2005. The year-to-date (YTD) figures represent cumulative totals for FY 2008-2009, while the enrollment figures are based on numbers enrolled during the month of September 2009.

The table on page F-6 shows the number and disposition of misconduct charges, by location, that were issued against prisoners in 2009.

On page F-7 is a summary of the number of lawsuits filed against the Department, by category and year (2006 - 2009).

2009 Prisoner Faith Preferences

This table represents the number of approved religions in the MDOC facilities and the number of prisoners claiming each as their religious preference.

	1	
Faith Preference	Number of Participants	Percent
ATHEIST	51	0.1%
BUDDHISM	1,198	2.6%
CATHOLICISM	4,369	9.6%
HARE KRISHNA	4	0.1%
JEHOVAH'S WITNESSES	701	1.5%
JEWISH	831	1.8%
MOORISH SCIENCE TEMPLE	2,595	5.7%
MUSLIM	1,774	3.9%
NATION OF ISLAM	2,200	4.8%
NATIVE AMERICAN TRADITIONAL WAYS	1,032	2.3%
NO PREFERENCE	5,514	12.1%
OTHER FAITHS/RELIGION	2,478	5.5%
PROTESTANT	20,781	45.7%
SCIENTOLOGY	34	0.1%
SEVENTH-DAY ADVENTISTS	398	0.9%
UNKNOWN FAITH	363	0.8%
ALL OTHER RELIGIONS	1,155	2.5%
TOTAL	45,478	100.0%

Note: Faith programming varies among the different facilities depending on

population and classification levels.

Institutional Academic and Vocational Program Statistics, FY 2008 - FY 2009

FAC.	FAC. SCHOOL		GED EXAMS PASSED (Subtest)		D GED EXAMS PASSED (Completions)		Number of PRISONERS PAROLED w/o GED		VOC. (CTE) PROGRAM COMPLETIONS		PRE-RELEASE COMPLETIONS		# ENROLLED Aca- SPEC. Pre- VOC			Number of Instructors - Academic and Vocational	# ON WAITING LIST		
		SEP 2009	YTD	SEP 2009	YTD	SEP 2009	YTD	SEP 2009	YTD	SEP 2009	YTD	demic	ED	Rel.	(CTE)	vocational	(GED)	Pre-Rel.	(CTE)
IBC	Bellamy Creek	46	513	13	93	3	94	5	118	0	35	370	71	15	58	14	2	5	38
OTF	Boyer Road Corr. Fac.	33	54	10	11	1	1	13	40	10	23	234	0	18	94	12	64	189	206
LRF	Brooks Corr. Fac.	28	248	1	39	1	14	1	40	0	13	238	0	6	46	6	58	216	206
CDW	Camp Branch	0	82	0	14	0		0	21	0	42	0	0	0	0	0		0	0
CCU	Camp Cusino	0	190	0	31	0	0	0	0	0	0	0	0	0	0	0	0	0	0
CLE	Camp Lehman	44	252	9	45	1	10	0	0	13	166	32	0	0	0	1	3	29	0
CWL	Camp White Lake	0	23	0	2	0		0	0	0	0	0	0	0	0	0	Ü	0	0
CVH	Camp Valley	0	98	0	19	0		0	0	0	0	0	0	0	0	0	0	0	0
DRF	Carson City Corr. Fac.	33	54	10	11	1	1	13	40	10	23	234	0	18	94	12	64	189	206
URF	Chippewa Corr. Fac.	55	477	8	79	0		11	114	9	153	412	0	26	92	13	168	205	318
JCS	Cooper Street Fac.	30	216	6	35	0	_	3	54	70	508	158	0	64	32	4		453	19
JCF	Cotton Corr. Fac.	0	0	0	44	5	29	1	31	5	151	248	29	7	54	8	163	0	122
ACF	Crane Corr. Fac.	36	347	4	53	4		8	50	13	171	205	3	14	63	/	0	689	123
ITF	Deerfield Corr. Fac.	0	143	0	27	0	4	0	57	0	14	0	0	0	0	0		0	0
RGC	Egeler Corr. Fac.	4	257		27	1	5	<u> </u>	/	5 22	25	13	0	5	0	- 1	0	0	<u>0</u> 94
ARF	Gus Harrison Corr. Fac.	6	271	5	42 70	4		5 3	62		212	187	4	55	65	5	103	329	41
MTU HTF	Handlon Corr. Fac	25 0	338	8	26	1	45	0	147 140	0	107 58	249	22	21 0	132	17 0	115 0	580 0	0
HVM	Hiawatha Corr. Fac.	0	137 9	0	<u>26</u>	0		0		0	0	0	0	0	0	0			0
WHV	Huron Valley Men's Huron Valley Women's	41	407	9	62	12	59	19	0 153	14	75	361	0	12	159	12	97	73	278
ICF	Ionia Max. Fac.	0	407 79	,	18	0		0	153	0	75	103	30	0	159	12	54	0	0
KCF	Kinross Corr. Fac.	5	89	0	14	0		16	226	7	76	62	0	26	233	<u></u> 11	95	22	246
LCF	Lakeland Corr. Fac.	38	295	6	44	0	_	10	28	0	63	173	0	23	52	7	0	73	182
MRF	Macomb Corr. Fac.	0	293	0	46	5	80		120	0	03	184	0	23	75	6	0	73	38
MBP	Marguette Branch Prison	30	355	4	40	1	7	0	7	27	210	137	0	60	26	6	63	95	50
RMI	Michigan Reformatory	0	225	0	43	0	2	2	23	0	0	137	14	00	26	5	174	0	94
STF	Mid-Michigan Corr. Fac.	1	114	1	21	1	12	3	161	85	342	118	0	0	90	7	52	81	379
NRF	Mound Corr. Fac.	0	78	0	6	0		0	91	0	217	0	0	0	0	8		0	0
MCF	Muskegon Corr. Fac.	82	509	14	77	1	24	219	126	10	68	161	8	10	113	8		158	135
NCF	Newberry Corr. Fac.	38	448	11	79	0	_	11	95	8	103	333	0	21	45	8	0	78	56
ECF	Oaks Corr. Fac.	67	298	10	49	0		0	0	0	23	189	0	0	0	4	U	15	0
OCF	Ojibway Corr. Fac.	52	535	5	66	1	13	3	44	0	165	287	0	37	22	7	27	223	525
SMT	Parnall Corr.Fac.	65	355	9	49	1	92	2	44	21	203	210	0	21	47	9		0	145
ATF	Parr Highway	0	200	4	39	0		1	18	17	129	128	0	60	25	4	55	104	61
SPR	Pine River Corr. Fac.	45	273	8	53	0		1	91	24	145	124	0	25	48	6	69	29	124
MPF	Pugsley Corr. Fac.	33	245	7	43	3	40	3	94	25	186	95	0	12	77	5	63	34	246
RRF	Ryan Corr. Fac.	0	83	0	28	0	50	0	64	0	149	0	0	0	0	7	135	0	0
SRF	Saginaw Corr. Fac.	0	197	0	50	5	61	7	82	47	254	231	0	0	91	7	76	24	218
SCF	Scott Corr. Fac	0	13	0	13	0	12	0	11	0	0	0	0	0	0	0	0	0	0
SLF	St. Louis Corr. Fac.	0	610	0	45	0	1	12	84	0	21	172	4	0	0	4	175	0	37
SMF	Standish Max.	0	39	2	7	0	5	0	0	0	11	0	5	0	0	2	68	28	0
KTF	Straits Corr. Fac.	55	477	8	79	0	0	11	114	9	153	412	0	26	92	13	168	205	318
TCF	Thumb Corr. Fac.	0	557	10	117	2	11	9	188	8	18	243	78	6	89	9	147	107	69
MTF	West Shoreline	12	170	2	29	11	126	14	14	11	58	185	0	8	23	4	8	0	307
	TOTAL	904	10,644	188	1,788	65	969	403	2,799	470	4,377	6,618	268	596	2,063	261	2,443	4,233	4,881

NOTES: The enrollment numbers reflect prisoners enrolled in programming during the month of September 2009. YTD figures represent cumulative totals for FY 2008-2009. Numbers do not include male facilities without education programs or Field Operations Administration programs.

SOURCE: Correctional Facilities Administration, Office of Employment Readiness.

2009 Major Misconduct Statistics: Calendar Year Totals

_							
				Percent of		Percent	Total Percent
Facility	Total	Total	Charges	Charges	Charges	of Charges Dismissed	Not Guilty & Dismissed
<u> </u>	Cases	Charges	Not Guilty	Not Guilty	Dismissed	-	
Alger Max. Corr Fac (LMF)	2,747	2,986	40	1.3%	178	6.0%	7.3%
Baraga Max. Corr Fac (AMF)	2,844	3,247	64	2.0%	92	2.8%	4.8%
Bellamy Creek Corr Fac (IBC)	3,786	4,213	261	6.2%	92	2.2%	8.4%
Boyer Road Corr Fac (OTF)	551	623	51	8.2%	15	2.4%	10.6%
Brooks, Earnest C. Corr Fac (LRF)	2,691	3,114	212	6.8%	319	10.2%	17.1%
Carson City Corr Fac (DRF)	1,880	2,162	215	9.9%	36	1.7%	11.6%
CFA Camps	1,151	1,259	29	2.3%	35	2.8%	5.1%
Chippewa Corr Fac (URF)	7,353	8,038	225	2.8%	332	4.1%	6.9%
Cooper Street Corr Fac (JCS)	1,673	1,914	129	6.7%	87	4.5%	11.3%
Cotton, G. Robert Corr Fac (JCF)	4,117	4,724	348	7.4%	107	2.3%	9.6%
Crane, Florence Corr Fac (ACF)	2,001	2,249	146	6.5%	40	1.8%	8.3%
Deerfield Corr Fac (ITF)	98	111	6	5.4%	0	0.0%	5.4%
Egeler, Charles E. Recep & Guid (RGC)	1,506	1,817	173	9.5%	98	5.4%	14.9%
Handlon, Richard A. Corr Fac (MTU)	5,081	5,709	169	3.0%	392	6.9%	9.8%
Harrison, Gus Corr Fac (ARF)	4,644	5,313	267	5.0%	288	5.4%	10.4%
Hiawatha Corr Fac (HTF)	705	759	17	2.2%	23	3.0%	5.3%
Huron Valley Complex - Men (HVM)	89	116	13	11.2%	9	7.8%	19.0%
Huron Valley Complex - Women (WHV)	2,040	2,421	533	22.0%	178	7.4%	29.4%
Ionia Max. Corr Fac (ICF)	3,077	3,489	141	4.0%	144	4.1%	8.2%
Kinross Corr Fac (KCF)	2,875	3,142	118	3.8%	127	4.0%	7.8%
Lakeland Corr Fac (LCF)	1,679	1,945	153	7.9%	157	8.1%	15.9%
Macomb Corr Fac (MRF)	2,190	2,483	124	5.0%	98	3.9%	8.9%
Marquette Branch Prison (MBP)	1,971	2,242	25	1.1%	85	3.8%	4.9%
Michigan Reformatory (RMI)	1,938	2,182	152	7.0%	85	3.9%	10.9%
Mid-Michigan Corr Fac (STF)	1,236	1,404	124	8.8%	60	4.3%	13.1%
Mound Corr Fac (NRF)	693	791	58	7.3%	43	5.4%	12.8%
Muskegon Corr Fac (MCF)	1,719	1,982	226	11.4%	174	8.8%	20.2%
Newberry Corr Fac (NCF)	2,228	2,398	3	0.1%	19	0.8%	0.9%
Oaks Corr Fac (ECF)	1,384	1,497	35	2.3%	108	7.2%	9.6%
Ojibway Corr Fac (OCF)	2,268	2,640	77	2.9%	82	3.1%	6.0%
Parnall Corr Fac (SMT)	1,928	2,199	178	8.1%	126	5.7%	13.8%
Parr Highway Corr Fac (ATF)	605	678	30	4.4%	30	4.4%	8.8%
Pine River Corr Fac (SPR)	841	960	103	10.7%	46	4.8%	15.5%
Pugsley Corr Fac (MPF)	1,245	1,340	47	3.5%	47	3.5%	7.0%
Ryan Corr Fac (RRF)	638	748	75	10.0%	37	4.9%	15.0%
SAI Boot Camp Program	122	133	11	8.3%	1	0.8%	9.0%
Saginaw Corr Fac (SRF)	3,016	3,502	189	5.4%	140	4.0%	9.4%
Scott, Robert Corr Fac (SCF)	469	547	57	10.4%	37	6.8%	17.2%
Southern MI Corr Fac (JMF)	1	1	0	0.0%	0	0.0%	0.0%
St. Louis Corr Fac (SLF)	2,238	2,580	148	5.7%	92	3.6%	9.3%
Standish Max. Corr Fac (SMF)	842	922	31	3.4%	35	3.8%	7.2%
Straits Corr Fac (KTF)	1,381	1,540	58	3.8%	74	4.8%	8.6%
Thumb Corr Fac (TCF)	2,351	2,834	201	7.1%	116	4.1%	11.2%
West Shoreline Corr Fac (MTF)	1,060	1,175	95	8.1%	60	5.1%	13.2%
Woodland Center Corr Fac (WCC)	19	28	0	0.0%	14	50.0%	50.0%
TOTAL	84,971	96,157	5,357	5.6%	4,358	4.5%	10.1%

Litigation Statistics, 2006 - 2009

CATEGORY	2006	2007	2008	2009
Access to Courts	6	18	12	8
Community Residential Program	2	0	0	0
Conditions of Confinement	20	25	21	18
Disciplinary Process	58	9	5	9
Discrimination	4	4	2	10
Employee - Civil Service Commission	2	0	0	0
Employee – Discrimination	9	8	9	7
Employee – Other	9	12	13	10
Failure to Protect – Prisoner	12	7	14	12
Failure to Protect - Public	1	1	0	0
Federal Habeas Corpus	644	628	633	487
Food	2	1	3	0
Freedom of Information Act	6	2	2	6
Harassment	39	41	47	35
Mail – Legal	0	0	11	14
Mail – Non Legal	4	7	4	7
Medical	43	71	69	61
Miscellaneous	17	8	13	15
Parole Appeal 1	87	46	73	57
Parole Revocation Process	58	60	51	46
Personal Injury - Prisoner	3	5	6	7
Personal Injury - Public	0	1	1	1
Petitions for Review – APA	104	123	163	155
Programming	11	8	4	3
Property	9	11	9	10
Property – Legal	2	5	3	2
Religion	25	26	24	19
Searches	1	2	1	0
Security Classification	23	22	23	10
State Habeas (Challenge Conviction)	88	96	110	96
Time Computation	31	25	42	23
Transfer	3	1	1	5
Uncategorized	0	9	0	0
Use of Force	7	15	20	13
Use of Restraints	0	2	0	0
Visits	1	1	3	0
TOTAL LAWSUITS	1,338	1,306	1,392	1,146

¹ This category includes all appeals of Parole Board decisions to Circuit Court under MCL 791.234(7). It includes most cases which were in the "Parole Release Process" category in earlier years.

Source: Operations Support Administration, Office of Legal Affairs

F	-	8
---	---	---

Department Operations



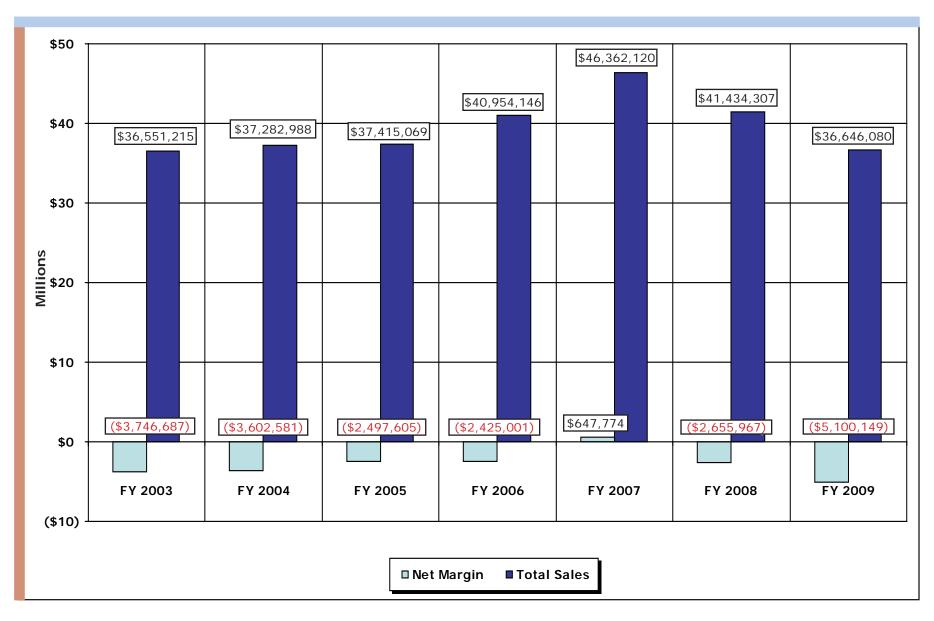
Michigan State Industries

On page F-10 is a seven-year history of total sales and net margin for Michigan State Industries.

The table on page F-11 provides a comparison of total sales and net margin from factory operations, broken down by individual factory and fiscal years (FY 2008 and FY 2009).

The hourly pay schedule for prisoners employed in correctional industries is shown on page F-12.

Industries Seven-Year History of Total Sales and Net Margin, FY 2003 - FY 2009



Source: Correctional Facilities Administration, Office of Employment Readiness

Comparison of Total Sales and Net Margin From Factory Operations FY 2008 - FY 2009 (In Thousands)

FACTORY SALES NET MARGIN or (Loss)

Operations	FY 2008	FY 2009
Brooks Laundry	\$ 1,572	\$ 1,763
Carson City Garment	3,231	3,273
Carton	166	170
Chippewa Garment	1,001	978
Chippewa Laundry	1,845	1,725
Computer Operations	· -	_
Dental Lab	225	183
Ionia Furniture	1,015	816
Jackson Dairy	4,515	4,144
Jackson Garment	671	785
Jackson Laundry	1,113	1,254
Janitorial Products	3,226	3,206
Kinross Garment	1,923	1,816
License/Plate	4,670	1,418
Marquette Dairy	321	253
Marquette Garment	896	786
Mattress	1,320	1,095
Meat Processing	3,760	3,790
Metal Furniture	540	613
Newberry Potatoes	202	-
Optical Lab	288	285
Print Shop	762	749
Ryan Building	-	-
Sawmill	486	333
Shoe	2,125	1,852
Sign Shop	526	358
Textile	3,536	3,463
Thumb Laundry	1,452	1,503
Vinyl Products	47	35
TOTAL	\$ 41,434	\$ 36,646

=1/	=>/.0000
FY 2008	FY 2009
\$ (55)	\$ 194
1,066	640
(25)	(34)
(34)	(39)
(62)	(274)
(106)	-
(35)	(57)
(1,310)	(921)
(393)	(381)
133	182
(377)	(354)
139	(321)
187	(227)
625	(390)
(362)	(480)
(10)	(102)
217	94
(440)	(938)
(804)	(507)
(73)	-
(154)	(143)
(217)	(195)
(56)	(61)
(234)	(221)
324	12
(172)	(193)
(257)	(255)
(86)	(98)
(85)	(31)
\$ (2,656)	\$ (5,100)

NOTES: Dollar amounts are rounded to the nearest thousand.

Negative Net Margin represents a loss.

Differences between figures in Tables F5 and F6 are due to miscellaneous revenue.

SOURCE: Correctional Facilities Administration, Office of Employment Readiness

F7 2009 Hourly Pay Schedule

INDUSTRIES HOURLY PAY SCHEDULE

	Auton	omatic Increases			
CLASS	Start 30-Day 60-				
	А	В	С		
1. Trainee	.25	.27	.30		
2. Semi-Skilled	.35	.40	.45		
3. Skilled	.50	.55	.60		
4. Highly Skilled	.65	.70	.75		
7. Specialist	.80	.85	.90		

NOTE: Merit increases have been eliminated. Anyone currently at a pay rate which exceeds the maximum rate for that classification will be frozen.

SOURCE: Correctional Facilities Administration, Office of Employment Readiness

Department Operations



Bureau of Health Care Services

This section presents charts regarding the cost of health care services for prisoners. Services are provided by the Bureau of Health Care Services. The Bureau has two main goals:

- · Provide cost-effective care.
- · Provide quality care.

The charts on pages F-14 and F-15 summarize the Department's prisoner health care costs.

 On page F-14 is a table/graph combination showing costs per prisoner health care for FY 2000 through FY 2009. Further, the Health Care Expenditures Profile distinguishes between *medical, dental and psychological services* provided or controlled directly by the Department of Corrections versus *mental health* care costs provided directly by the Department of Community Health (DCH) for prisoners with serious mental illness.

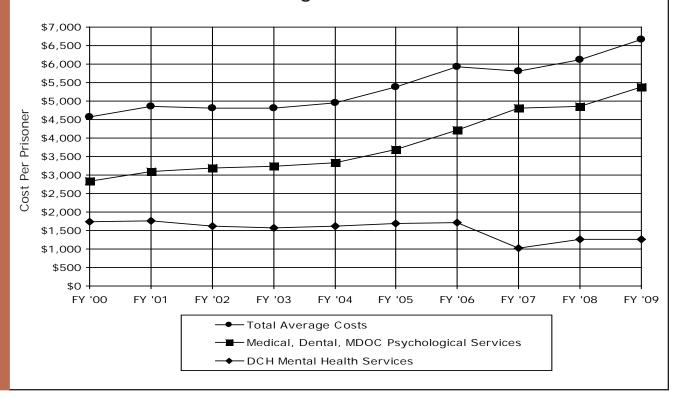
 The chart on page F-15 shows a detailed breakdown of the trend of prisoner health care costs for FY 2000 through FY 2009 under direct control of the Department of Corrections, (i.e. excluding the DCH costs).

Health Care Expenditures Profile

FY 2000 - FY 2009

			Average Cost Per Prisoner				
Fiscal Year	Average Population*	Annual Percent Change	Medical, Dental, MDOC Psychological Services (MDPS)	MDPS Annual Percent Change	DCH** Mental Health	TOTAL	
2000	46,986	2.1%	2,839	8.6%	1,735	4,574	
2001	48,528	3.3%	3,101	9.2%	1,766	4,867	
2002	49,855	2.7%	3,197	3.1%	1,615	4,812	
2003	50,561	1.4%	3,250	1.7%	1,560	4,810	
2004	49,179	(2.7%)	3,322	2.2%	1,624	4,946	
2005	48,907	(0.6%)	3,690	11.1%	1,698	5,388	
2006	50,595	3.5%	4,223	14.4%	1,706	5,929	
2007	51,397	1.6%	4,801	13.7%	1,019	5,820	
2008	50,577	(1.6%)	4,849	1.0%	1,260	6,109	
2009	48,435	(4.2%)	5,392	11.2%	1,265	6,657	





^{*} Based on Service Population. Service population includes Correctional Facilities and ReEntry Centers.

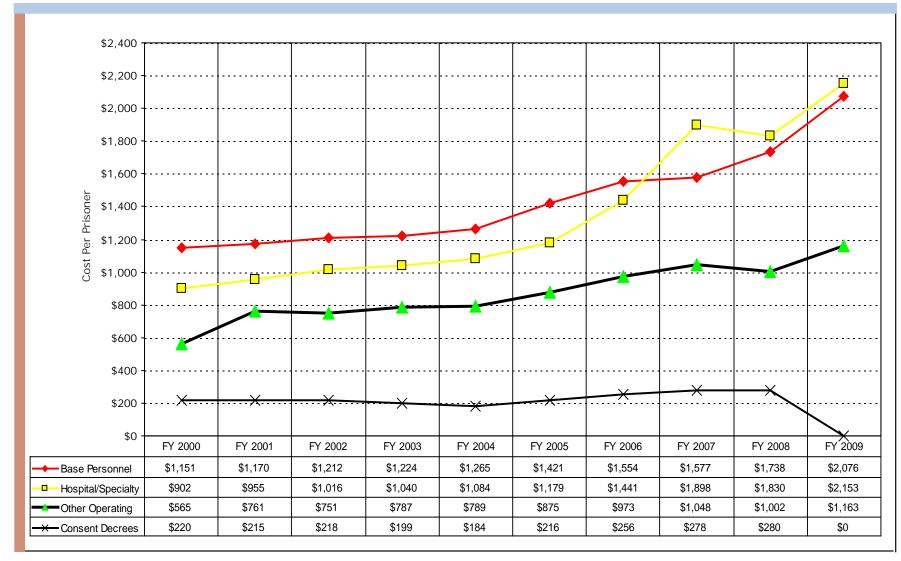
^{**} Mental Health costs under direct control of the Department of Community Health (DCH) for prisoners with serious mental illness.

NOTE: Numbers in this table reflect a system of reporting expenditures in the year they were paid.

Source: Correctional Facilities Administration, Bureau of Health Care Services

Trend of Per Prisoner Health Care Expenditures Under Direct Control of MDOC

FY 2000 - FY 2009*



^{*}Excludes mental health costs under the direct control of the Department of Community Health. Costs in this table are reported based on a system of reporting expenditures in the year they were paid. Hadix and DOJ Consent Decree funding transferred to various accounts.

SOURCE: Correctional Facilities Administration, Bureau of Health Care Services

F	-	16	

Department Operations



Department Expenditures and Personnel Summaries

This section summarizes how the Department spent its fiscal year 2009 appropriations and presents statistics regarding the Department's employees.

The table on page F-18 shows spending broken down by facilities and other Departmental operations.

On page F-19 is a summary chart of Department spending by function.

The tables on pages F-20 and F-21 present information about the number and characteristics of Department employees by location.

Gross Expenditures and Encumbrances Excluding Capital Outlay - FY 2009*

Location	Percent	Expenditures
Central Office Administration ^{1,2}	1.28	\$ 25,528,993
Department-Wide Costs:		
County Jail Reimbursement	0.55	11,022,306
Equipment and Special Maintenance	0.12	2,425,500
Human Resources ^{1,2}	0.00	0
Inmate Legal Services Program	0.04	704,900
Prisoner Reintegration Programs	2.18	43,481,467
Prosecutorial and Detainer Expenses	0.26	5,111,000
Substance Abuse Programs	0.94	18,758,256
Training (New Employee/Projects)	0.18	3,545,667
Workers Compensation	0.83	16,671,836
Office of Community Corrections	1.61	32,211,924
Field Operations, including CRP	9.24	184,414,091
Health Care/Clinical ²	13.49	269,417,844
Consent Decree ²	2.46	49,212,178
Information Technology	0.94	18,808,800
Correctional Facilities:		
Correctional Facilities Administration	2.40	47,844,035
Prison Food Service	4.16	83,036,500
Transportation	1.39	27,745,328
Prison Store Operations ³	0.23	4,602,035
Alger Maximum Correctional Facility 4	1.52	30,389,034
Baraga Maximum Correctional Facility ⁵	1.77	35,313,481
Bellamy Creek Correctional Facility	1.92	38,348,818
E. C. Brooks Correctional Facility	2.28	45,615,500
Carson City Correctional Facility	2.32	46,353,330
Chippewa Correctional Facility	2.40	48,001,199
Cooper Street Correctional Facility	1.37	27,364,285
G. Robert Cotton Correctional Facility	1.91	38,147,950

Location	Percent	Expenditures
Charles E. Egeler RGC ²	1.92	\$ 38,434,400
Richard A. Handlon Correctional Facility	1.22	24,309,181
Gus Harrison Correctional Facility	2.23	44,575,868
Huron Valley Complex ⁶	3.45	68,801,200
Ionia Area Support & Services ⁷	0.58	11,532,152
Ionia Maximum Correctional Facility	1.44	28,785,400
Jackson Area Support and Services ²	0.90	18,049,200
Kinross Correctional Facility ⁸	2.56	51,090,590
Lakeland Correctional Facility ⁹	2.63	52,523,322
Macomb Correctional Facility	1.34	26,772,388
Marquette Branch Prison ²	1.81	36,042,908
Michigan Reformatory ¹⁰	1.93	38,480,018
Mound Correctional Facility	1.46	29,185,497
Muskegon Correctional Facility	1.13	22,651,278
Newberry Correctional Facility	1.29	25,698,800
Oaks Correctional Facility	1.52	30,304,599
Ojibway Correctional Facility ¹¹	1.11	22,177,383
Parnall Correctional Facility ²	1.32	26,394,499
Pine River Correctional Facility	1.01	20,167,033
Pugsley Correctional Facility	1.02	20,305,343
Ryan Correctional Facility	1.55	31,018,900
Saginaw Correctional Facility	1.52	30,374,499
Scott Correctional Facility ⁶	0.92	18,442,404
Special Alternative Incarceration Program	0.57	11,398,893
St. Louis Correctional Facility	2.53	50,585,000
Standish Maximum Correctional Facility	1.76	35,223,676
Thumb Correctional Facility	1.47	29,335,188
TOTAL	100.00%	\$1,996,735,878

^{*}This report includes all funds. FY 2009 gross expenditures report contains costs funded by \$189,600,000 in government services funding, \$17,040,052 in offender collections, \$5,270,130 in grants, and \$7,080,806 in other collections. These amounts total \$218,990,989.

Human Resources transferred to Central Office Administration and Michigan Department of Civil Service
Hadix and Department of Justice consent decree funding transferred to various accounts

Prison Store Operations appropriation established, reducing facility lines
 Camp Cusino under Alger Maximum Correctional Facility closed June 2009

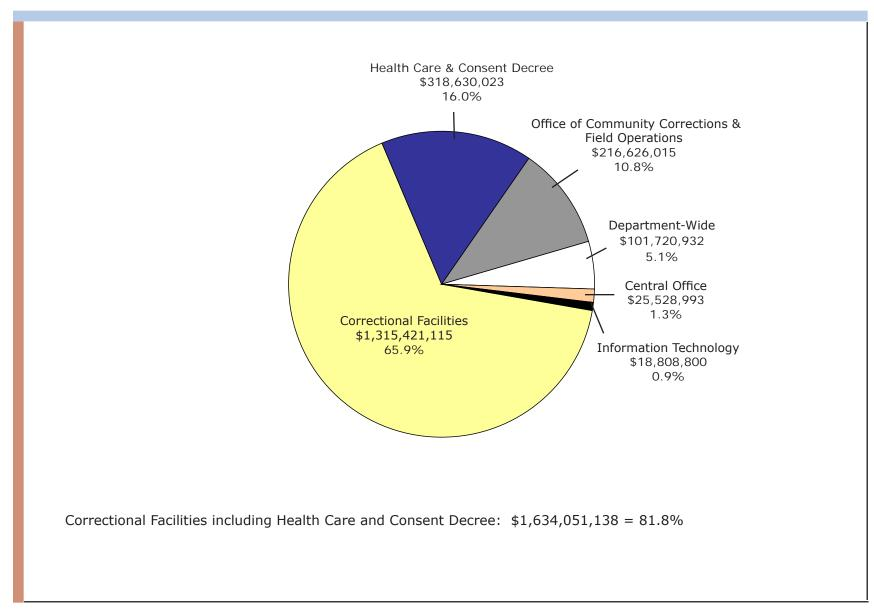
Camp Kitwen under Baraga Maximum Correctional Facility closed July 2009
Scott Correctional Facility closed and Huron Valley converted to female facility May 2009

Fuel and Utilities costs for Ionia facilities moved to Ionia Area Support & Services, reducing facility lines

Hiawatha Correctional Facility under Kinross Correctional Facility closed August 2009

⁹ Camp Branch under Lakeland Correctional Facility closed February 2009
10 Deerfield Correctional Facility under Michigan Reformatory closed March 2009
11 Camp Ottawa under Ojibway Correctional Facility closed July 2009
12 Source: Operations Support Administration, Bureau of Fiscal Management

FY 2009 Corrections Operating Expenditures: \$1,996,735,878



Source: Operations Support Administration, Bureau of Fiscal Management

Number of Employees as of December 26, 2009

Location	Total Employees	Total Minority Employees	Total Corrections Officers ¹	Total Female Corrections Officers	Total Minority Corrections Officers
Alger Maximum Correctional Facility (LMF)	308	22	211	30	13
Baraga Maximum Correctional Facility (AMF)	390	25	271	23	18
Bellamy Creek Correctional Facility (IBC)	471	53	303	41	39
Brooks, Earnest C. Correctional Facility ² (LRF)	521	147	315	74	93
Carson City Correctional Facility ³ (DRF)	546	38	338	53	23
Central Office (CO)	541	109	0	0	0
Chippewa Correctional Facility ⁴ (URF)	604	76	368	54	57
Cooper Street Correctional Facility (JCS)	468	89	216	35	32
Correctional Facilities Admin. (CFA) Regional Offices	182	24	23	4	6
Cotton, G. Robert Correctional Facility (JCF)	462	86	315	57	59
Crane, Florence Correctional Facility (ACF)	261	17	151	31	8
Egeler, Charles E. Recep & Guid Center (RGC)	625	106	319	49	46
Field Operations Administration (FOA)	1,900	640	44	8	6
Handlon, Richard A. Corr. Facility (MTU)	318	23	189	36	11
Harrison, Gus Correctional Facility ⁵ (ARF)	541	64	343	44	42
Ionia Maximum Correctional Facility (ICF)	340	52	239	37	29
Jackson Central Region	128	19	0	0	0
Kinross Correctional Facility (KCF)	406	71	297	37	60
Lakeland Correctional Facility (LCF)	298	18	192	30	12
Macomb Correctional Facility (MRF)	354	110	231	52	71
Marquette Branch Prison (MBP)	416	23	255	20	15
Michigan Reformatory (RMI)	354	53	231	30	36
Michigan State Industries (BCI)	165	13	0	0	0
Mound Correctional Facility (NRF)	346	267	237	53	185
Muskegon Correctional Facility (MCF)	240	77	142	34	46
Newberry Correctional Facility (NCF)	308	32	206	33	23
Oaks Correctional Facility (ECF)	355	10	244	33	8
Ojibway Correctional Facility (OCF)	272	7	164	16	5
Parnall Correctional Facility (SMT)	328	77	197	31	47
Pine River Correctional Facility (SPR)	266	15	164	26	8
Pugsley Correctional Facility (MPF)	278	12	170	19	7
Ryan Correctional Facility (RRF)	350	267	234	65	180
Saginaw Correctional Facility (SRF)	386	58	244	51	40
Southern Michigan Correctional Facility (JMF)*	1	0	0	0	0
St. Louis Correctional Facility6 (SLF)	624	54	410	47	28
Standish Maximum Correctional Fac. (SMF)*	3	0	0	0	0
Thumb Correctional Facility (TCF)	358	70	230	51	45
Women's Huron Valley Corr. Facility ⁷ (WHV)	648	366	439	342	287
Woodland Center Correctional Facility (WCC)	157	54	116	2	40
TOTALS	15,519	3,244	8,048	1,548	1,625

INCLUDES: ¹Corrections Officers, Corrections Medical Aides, Resident Unit Officers and Work Camp Supervisors ²West Shoreline Corr. Fac. ³Boyer Road Corr. Fac. consolidated with Carson City ⁴Straits Corr. Fac. consolidated with Chippewa ⁵Parr Highway Corr. Fac. consolidated with Gus Harrison ⁴Mid-Michigan Corr. Fac. ¹Formerly Huron Valley Complex

SOURCE: Operations Support Administration, Bureau of Human Resources

^{*}These were building maintenance, janitorial staff to complete closure of these facilities.

Corrections Officers as of December 26, 2009¹

INSTITUTION	MALES	FEMALES	TOTAL
Alger Maximum Correctional Facility (LMF)	181	30	211
Baraga Maximum Correctional Facility (AMF)	248	23	271
Bellamy Creek Correctional Facility (IBC)	262	41	303
Brooks, Earnest C. Correctional Facility ² (LRF)	241	74	315
Carson City Correctional Facility3 (DRF)	285	53	338
Chippewa Correctional Facility ⁴ (URF)	314	54	368
Cooper Street Correctional Facility (JCS)	181	35	216
Correctional Facilities Administration (CFA) Regional Office	19	4	23
Cotton, G. Robert Correctional Facility (JCF)	258	57	315
Crane, Florence Correctional Facility (ACF)	120	31	151
Egeler, Charles E. Recep & Guid Center (RGC)	270	49	319
Field Operations Administration (FOA)	36	8	44
Handlon, Richard A. Corr. Facility (MTU)	153	36	189
Harrison, Gus Correctional Facility ⁵ (ARF)	299	44	343
Ionia Maximum Correctional Facility (ICF)	202	37	239
Kinross Correctional Facility (KCF)	260	37	297
Lakeland Correctional Facility (LCF)	162	30	192
Macomb Correctional Facility (MRF)	179	52	231
Marquette Branch Prison (MBP)	235	20	255
Michigan Reformatory (RMI)	201	30	231
Mound Correctional Facility (NRF)	184	53	237
Muskegon Correctional Facility (MCF)	108	34	142
Newberry Correctional Facility (NCF)	173	33	206
Oaks Correctional Facility (ECF)	211	33	244
Ojibway Correctional Facility (OCF)	148	16	164
Parnall Correctional Facility (SMT)	166	31	197
Pine River Correctional Facility (SPR)	138	26	164
Pugsley Correctional Facility (MPF)	151	19	170
Ryan Correctional Facility (RRF)	169	65	234
Saginaw Correctional Facility (SRF)	193	51	244
St. Louis Correctional Facility ⁶ (SLF)	363	47	410
Thumb Correctional Facility (TCF)	179	51	230
Women's Huron Valley Corr. Facility (WHV) ⁷	97	342	439
Woodland Center Correctional Facility (WCC)	114	2	116
TOTALS	6,500	1,548	8,048

INCLUDES: ¹ Corrections Officers, Corrections Medical Aides, Resident Unit Officers and Work Camp Supervisors ²West Shoreline Corr. Fac. ³Boyer Road Corr. Fac. consolidated with Carson City ⁴Straits Corr. Fac. consolidated with Chippewa ⁵Parr Highway Corr. Fac. consolidated with Gus Harrison

⁶Mid-Michigan Corr. Fac. ⁷Formerly Huron Valley Complex

SOURCE: Operations Support Administration, Bureau of Human Resources

Michigan Prisoner ReEntry Initiative



The Michigan Prisoner ReEntry Initiative (MPRI), implemented in the summer of 2005, is a statewide initiative, spearheaded by the Governor and supported by various state departments, local elected officials, and faith-based and community-based organizations in partnership with the Michigan Department of Corrections.

The **VISION** of the MPRI is that every inmate released from prison will have the tools needed to succeed in the community.

The **MISSION** of the MPRI is to reduce crime by implementing a seamless plan of services and supervision developed with each offender — delivered through state and local collaboration — from the time the offender enters prison through the offender's transition, reintegration, and aftercare in the community.

The **GOALS** of the MPRI are to:

- Promote public safety by reducing the threat of harm to persons and their property by offenders who have been released (re-entry) into respective communities.
- Increase success rates of offenders who transition from prison by fostering effective risk management and treatment programming, offender accountability, and community and victim participation.

THE <u>THREE-PHASE</u>, SEVEN-DECISION-POINT MPRI MODEL

The MPRI Model involves improved decision making at seven critical decision points in the three phases of the custody, release, and community supervision/discharge process.

PHASE ONE - GETTING READY

The **institutional phase** describes the details of events and responsibilities which occur during the offender's imprisonment from admission until the point of the parole decision and involves the first two major decision points:

1. Assessment and classification:

Measuring the offender's risks, needs, and strengths.

2. Inmate programming

Assignments to treatment programs that reduce risk, address need, and build on strengths.

PHASE TWO - GOING HOME

The transition to the community or re-entry phase begins approximately six months before the offender's target release date. In this phase, highly specific re-entry plans are organized that address housing, employment, and services to address addiction and mental illness. Phase Two involves the next two major decision points:

3. Inmate release preparationDeveloping a strong, publicsafety-conscious parole plan.

4. Release decision making:Improving parole release guidelines.

PHASE THREE - STAYING HOME

The community and discharge phase begins when the inmate is released from prison and continues on community parole supervision until discharge. In this phase, it is the responsibility of the former inmate, human services providers, and the offender's network of community supports and mentors to assure continued success. Phase Three involves the final three major decision points of the transition process:

- **5. Supervision and services:**Providing flexible and firm supervision and services.
- 6. Revocation decision making: Using graduated sanctions to respond to behavior.
- 7. Discharge and aftercare:

 Determining community responsibility to "take over" the case.

The maps on pages G-4 through G-6 show the first round of eight pilot sites consisting of 18 counties, and the second round adding seven more counties. The last round brought all remaining counties onboard. Also, the maps show the counties to which the inreach facilities release parolees. For each county or group of counties, a community coordinator was hired to seek community input

CONTINUED ON PAGE G - 2

in the development of a local Comprehensive Prisoner ReEntry Plan to help prepare each community for the re-entry of prisoners into their communities. The map on page G-7 brings us to the current status of the statewide MPRI sites and in-reach prisons.

The key to the MPRI Model is the development and use of Transition Accountability Plans (TAP) at critical phases in the prisoner transition process. The TAPs succinctly describe exactly what is expected for a successful re-entry process as illustrated by the chart on page G-8.

Institutional Parole Agents begin the process of case management and TAP development. The TAP process begins soon after offenders enter prison.

The objective of the TAP process is to develop a seamless system of programming and service delivery ensuring that upon the prisoner's return to the community, appointments for needed services and 'real world' needs are met. Examples of these needs include:

- mental health treatment:
- substance abuse treatment;
- housing:
- financial assistance:
- · identification documents;
- transportation;
- employment or vocational training; and
- family reunification and support, when appropriate.

TRACKING MPRI OUTCOMES

The follow up of MPRI-related

offenders who are released to the community is being done by systematically tracking individual offender release cohorts since the MPRI is being implemented in stages to build toward the full MPRI Model. For example, the Intensive ReEntry Units (IRU's) that were implemented in 2005 were actually "precursors" to the MPRI because while they served as a testing ground for some initial MPRI practices, the full MPRI Model had not yet been implemented.

Similarly, the activity for the first and second rounds of official MPRI pilot sites and subsequent statewide implementation was concentrated on Phases II and III of the MPRI Model because the new, dynamic risk/needs assessment instrument (COMPAS) that is the linchpin of Phase I at the point of reception into prison was not fully implemented at the reception and guidance centers until October 2008. COMPAS is being used to develop TAPs at each In-Reach Facility to inform community-based planning. Thus, as each cohort of MPRI-related cases transitions to parole with the escalating benefit of the MPRI Model in place, it is expected that progressively improving recidivism outcomes will be apparent.

In recognition of variable failure rates among offenders with different characteristics, and in light of the fact that the prisoners chosen for the MPRI by the Parole and Commutation Board (PCB) tend to be moderate to high risk for reoffense, the Office of Research and Planning has developed matched comparisons, rather than just

continuing to compare all cases to the overall baseline. While this complicated undertaking will continue to be refined, Office of Research and Planning analysts have already determined that county of release and a history of returns to prison as a parole violator (recidivism) are the two most significant factors identified so far in the differentiation between parole outcomes.

In the case of county of release, the differentiation is likely driven by local prosecutorial charging and plea bargaining practices as well as local issues such as economic/employment and housing prospects within depressed areas. The formal MPRI evaluation will eventually include examination of local community dynamics such as these.

In the case of history of prior parole failure, supplementary analysis of the 1998 baseline recidivism data shows that parolees who have a history of being returned to prison as parole violators (for either technical violations or new sentences) have a 24% greater likelihood of again failing on parole when next released, compared to parolees with no prior history of parole failure.

As proof of performance that the MPRI is targeting offenders who are otherwise likely to fail on parole, 51% of the MPRI cases paroled through December of 2009 had a history of prior parole failure, while only 35% of the 1998 baseline paroles had a history of prior parole failure. Thus, when controlling for history of prior parole

CONTINUED ON PAGE G - 3

failure the overall MPRI recidivism outcomes through May of 2010 show a 33% relative rate reduction in total returns to prison so far when compared against the 1998 baseline, or an absolute reduction off 2,793 fewer returns to prison.

It is also important to reiterate that these outcome results are based on preliminary tracking methodology. They represent neither statistically significant findings derived from rigorous evaluation, nor definitive demonstration of the cause and effect of MPRI on offender success. While very encouraging, these preliminary results will eventually have to be subjected to more statistical controls and a more sophisticated array of methodologies, as well as broader outcomes measures (e.g., intermediate outcomes such as offender employment, and additional recidivism outcomes such as re-arrests and re-convictions). and, of course, full completion of standardized, uniform follow-up periods by each of the individual cohorts.

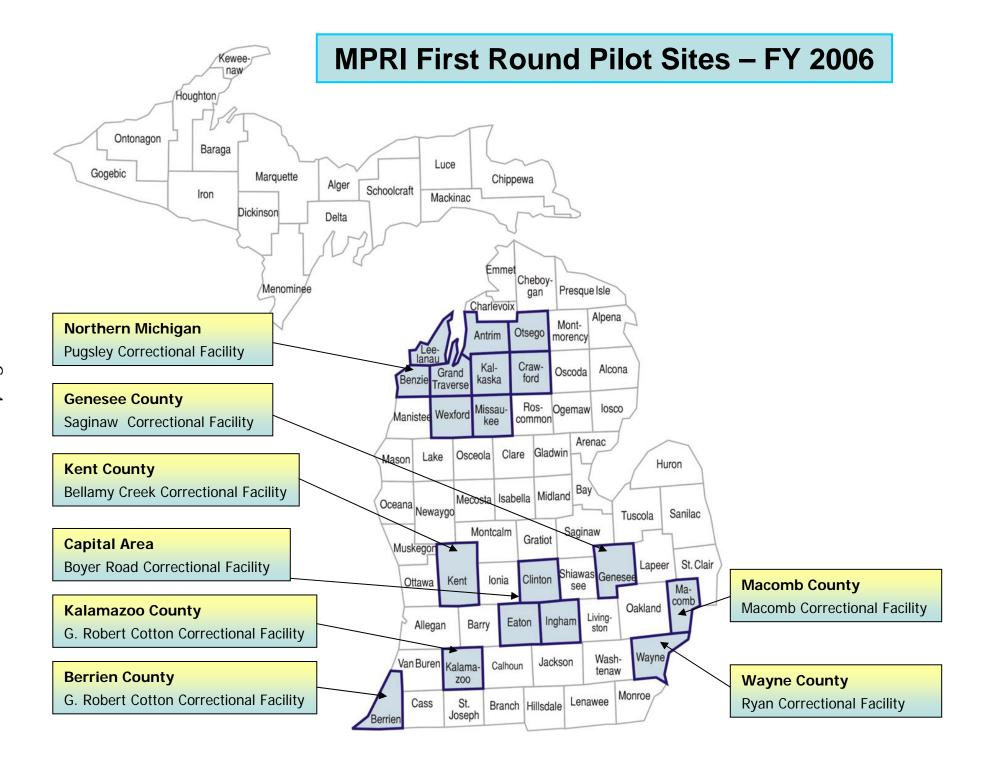
The table on page G-9 shows the more detailed status and recidivism levels of the first 11 offender release cohorts as of the end of February 2009.

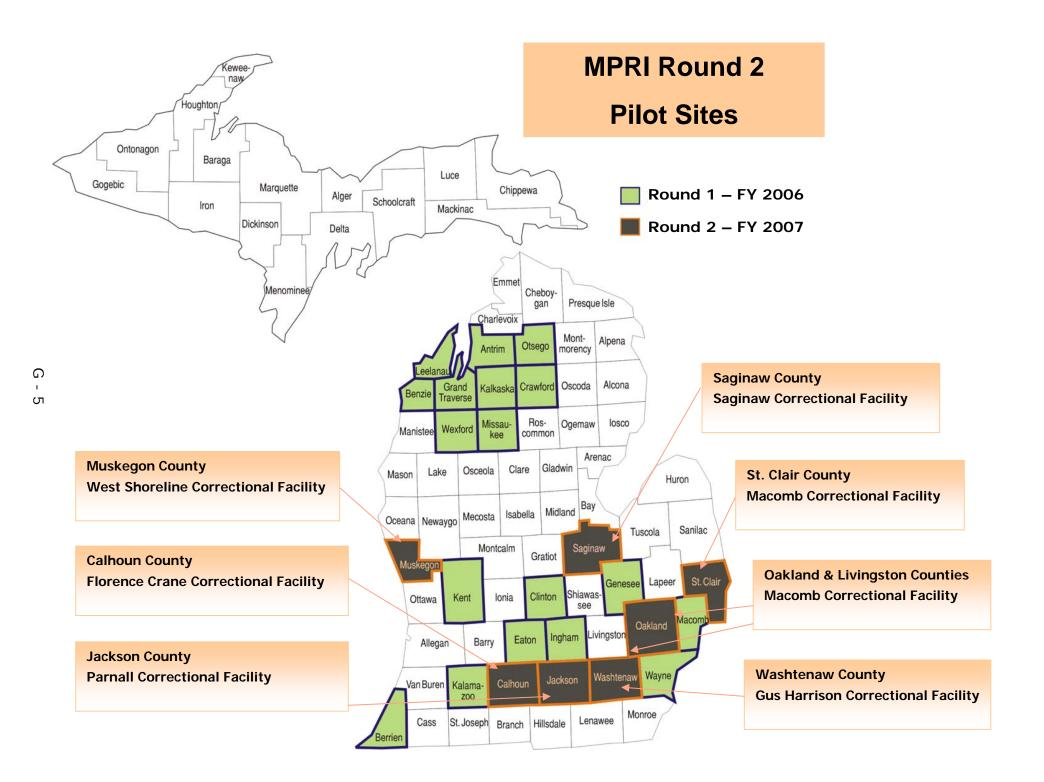
The table on page G-10 shows the principal crimes for which sentences were being served among

those offenders transitioned to parole (or discharged) by offender release cohorts. Sentences for drug and other nonassaultive crimes are understandably the most common for the initial offender release cohorts. As successes were achieved and PCB confidence in positive outcomes grew, the mix of offenses has gradually included a higher proportion of assaultive and sex offense cases. Furthermore, the higher proportions are also due to the addition of COMPAS assessments of general and violent recidivism risk and VASOR assessments of sex offender reoffense risk which have provided new tools to gauge an offender's potential for reoffense.

Progress towards fuller implementation of the MPRI Model was made in 2009 as the Learning Site began operations. The Learning Site is the testing ground to advance the processes needed to further implement the MPRI Model. This is the first site where offenders participate in all aspects of the MPRI model, including Phase I (institutional phase), with assessment, case planning, treatment and progress monitoring. In addition, enhancements to the data system are being piloted at the Learning Site to ensure that the system is ready to be launched statewide to improve the tracking of key variables.

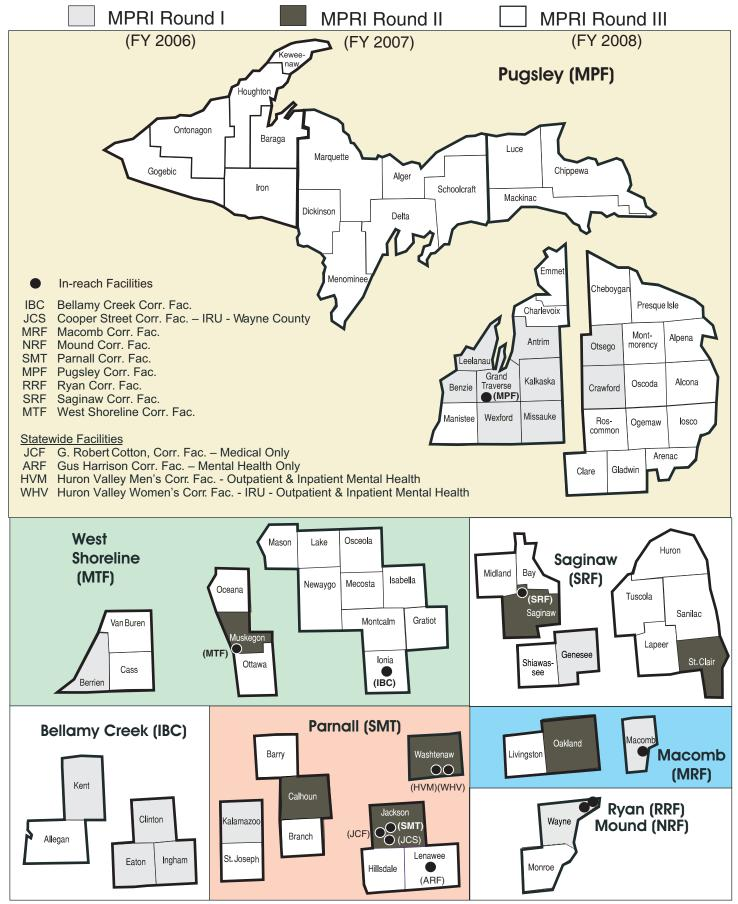
For recent MPRI status reports, go to: http://www.michigan.gov/corrections, click on "Publications & Information," and finally, click on "Legislative Reports."





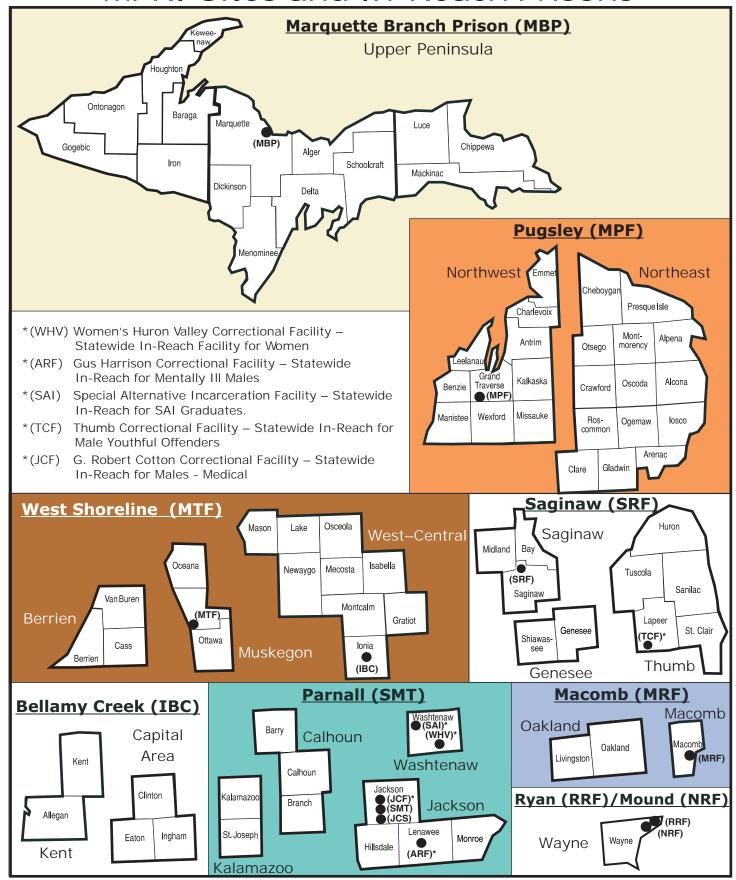


STATEWIDE IMPLEMENTATION



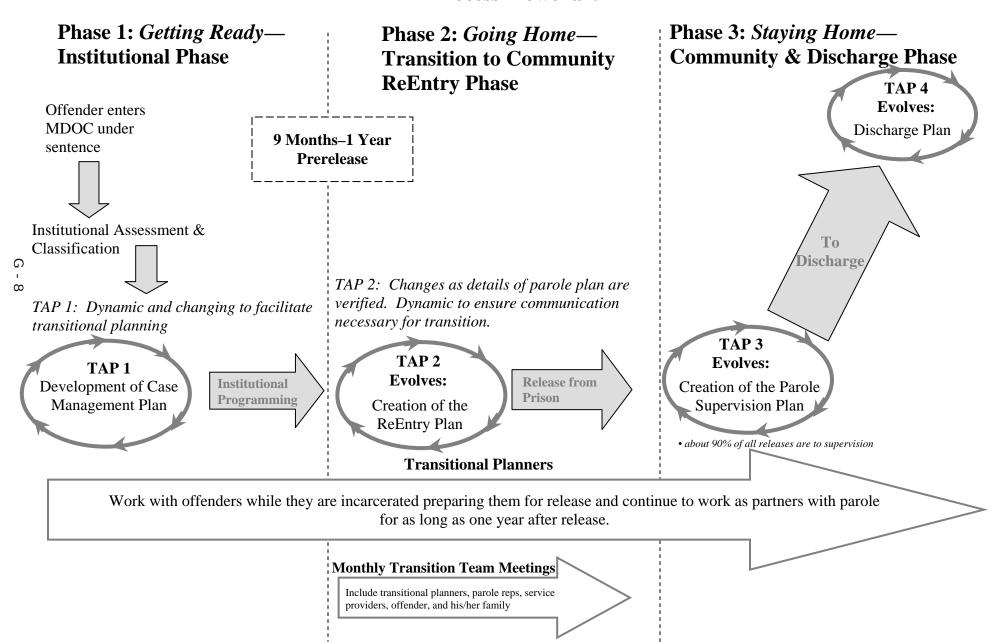


MPRI Sites and In-Reach Prisons



Transition Accountability Plan

MPRI Process Flowchart



Monthly Status/Recidivism Levels of Released MPRI-Related Participants — Through May 13, 2010

	Number Released Through		to Prison 5/13/10 ²	Ехре	Returns ected period	So	vement Far Baseline
	12/31/09 ²	Number	Percent	Number	Percent	Number	Percent
IRU 1st Cohort (2005 IRU releases)	687	329	47.9%	389	56.6%	-60	-15.4%
IRU 2 nd Cohort (2006 IRU releases)	1,412	615	43.6%	803	56.9%	-188	-23.4%
IRU 3 rd Cohort (2007 cases so far)	637	221	34.7%	335	52.6%	-114	-34.0%
MPRI Pilot 1st Cohort (1st round 1st wave)	152	70	46.1%	84	55.3%	-14	-16.7%
MPRI Pilot 2 nd Cohort (1 st round 2 nd wave)	806	371	46.0%	456	56.6%	-85	-18.6%
MPRI Pilot 3rd Cohort (1st round 3rd wave)	2,460	924	37.6%	1,282	52.1%	-358	-27.9%
MPRI Pilot 4 th Cohort (2 nd round 1 st wave)	697	283	40.6%	367	52.7%	-84	-22.9%
MPRI Statewide FY 2007 (post-IRU)	698	213	30.5%	359	51.4%	-146	-40.7%
MPRI Community Placement Program	655	253	38.6%	369	56.3%	-116	-31.4%
MPRI Statewide FY 2008 (All MPRI)	5,541	1,468	26.5%	2,288	41.3%	-820	-35.8%
MPRI Statewide FY 2009 (All MPRI)	6,287	941	15.0%	1,576	25.1%	-635	-40.3%
MPRI Statewide FY 1010 (All MPRI)	2,703	121	4.5%	294	10.9%	-173	-58.8%
Across All cohorts	22,735	5,809	25.6%	8,602	37.8%	-2,793 ¹	-32.5% ¹

¹ Corrected 09/14/2010

² Corrected 11/04/2011

Crime Groups for MPRI-Related Participants Released Through February 28, 2009

	Sex	Other Assaultive	Drug	Other Nonassaultive	Total
IRU 1st Cohort	42	202	127	316	687
(2005 IRU releases)	6.1%	29.4%	18.5%	46.0%	100%
IRU 2 nd Cohort	65	451	226	670	1,412
(2006 IRU releases)	4.6%	31.9%	16.0%	47.5%	100%
IRU 3 rd Cohort	33	194	115	295	637
(2007 cases so far)	5.2%	30.5%	18.0%	46.3%	100%
MPRI Pilot 1st Cohort	0	33	38	81	152
(1st round 1st wave)	0.0%	21.7%	25.0%	53.3%	100%
MPRI Pilot 2 nd Cohort	31	217	147	411	806
(1st round 2nd wave)	3.8%	26.9%	18.2%	51.0%	100%
MPRI Pilot 3rd Cohort	125	848	414	1,073	2,460
(1st round 3rd wave)	5.1%	34.5%	16.8%	43.6%	100%
MPRI Pilot 4 th Cohort	46	217	123	311	697
(2 nd round 1 st wave)	6.6%	31.1%	17.6%	44.6%	100%
MPRI Statewide	38	263	112	285	698
FY 2007	5.4%	37.7%	16.0%	40.8%	100%
	0.1.76	0,1,7,0	.0.070	10.070	.00.0
MPRI Community	0	0	186	469	655
Placement Program	0%	0%	28.4%	71.6%	100%
MPRI Statewide	493	1,795	912	2,341	5,541
FY 2008 (All MPRI)	8.9%	32.4%	16.5%	42.2%	100%
MPRI Statewide	999	1,823	836	2,629	6,287
FY 2009 (All MPRI)	15.9%	20.0%	13.3%	41.8%	100%
MPRI Statewide	573	1,262	216	652	2,703
FY 2010 (All MPRI)	21.2%	46.7%	8.0%	24.1%	100.0%
	2.445	7.005	2.452	0.522	22.725
Across All Cohorts	2,445	7,305	3,452	9,533	22,735
	10.8%	32.1%	15.2%	41.9%	100%

Community ReEntry Program



The Community ReEntry Program impacts prison admissions by intervening and diverting eligible parole violators and CRP violators who would otherwise be returned to prison. At the end of 2009, the average time before reparole for a parole technical violator was 18.4 months. The 2009 average successful Residential ReEntry Program (RRP) stay was 75.0 days, or 2.5 months, which saved an average of 15.9 months per parole technical violator RRP participant. The following three programs fall under the Community ReEntry Program:

- The Residential ReEntry Program (RRP) currently operating at two sites – Tuscola Residential ReEntry Program (TRRP) and the Lake County TRV, changing its focus to reentry by becoming the Lake County Residential ReEntry program (LCRRP) in 2008.
- The Intensive Detention ReEntry Program (IDRP) which provides parole agents the opportunity to detain parolees with compliance problems before they become more serious parole violators. The department contracts with the Clinton County Jail and the Ingham County Jail to house

parole violators. Two field agents, placed in the jails to supervise the IDRP population, assist field agents in the community by developing an updated release plan for the parolee.

 The Community Residential Program (CRP) provided community supervision on electronic monitoring for eligible low-risk prisoners while they got re-established in the community serving the last months of their sentences before parole. The Electronic Monitoring Center is responsible for monitoring the CRP prisoners. The Electronic Monitoring Center has equipment to handle approximately 3,100 offenders on monitoring. While fully operational at that level in the past, a considerable reduction in numbers has occurred since the implementation of the 1998 Truth-in-Sentencing legislation, due to the continuing impact of the 1998 Truth-in-Sentencing (TIS) law's prohibition on housing State prisoners anywhere other than in secure institutions and camps until their full minimum sentences are served. This prohibition has caused the number of prisoners in the CRP program to fall from around 1,500 prisoners on electronic monitoring to no prisoners in the CRP program as of December 31, 2009.

The table on page H-2 shows the number of new Community ReEntry Program participants by month and program site. MPRI expansion is driving the program's growth.

On page H-3, the table shows the number of Community ReEntry Program terminations by month and program site.

The next table on page H-4 shows the end of month populations by program site for the Community ReEntry Program.

The table on page H-5 breaks down the new electronic monitoring participants monthly by offender type.

Following, the table on page H-6 outlines monthly electronic monitoring terminations by offender type.

The next table on page H-7 lists end of month electronic monitoring populations by offender type.

This section's final table on page H-8 shows the 2009 end of month populations experienced by the GPS Electronic Tether program.

New Community ReEntry Program Participants Monthly by Program Site

Calendar Years 2008 and 2009

As of October 2007, the Intensive Detention ReEntry Program (IDRP) falls within the Community ReEntry Programs. The IDRP began in July of 2004 as a result of the need to have an alternative for technical parole violators in counties where jail overcrowding had diminished the Department's ability to detain them. The goal was to provide parole agents the opportunity to detain parolees with compliance problems before they became more serious parole violators and, if needed, repeated incidents of noncompliance could be handled with repeated detentions.

Currently, the Department contracts with the Clinton County Jail and Ingham County Jail to house parole violators for up to 45 days,

with an average stay of about 30 days. In rare circumstances, stays can be extended up to 120 days. Two field agents are assigned to the jails to supervise the IDRP population. The field agents at the jails assist field agents in the community by developing an updated release plan for the parolee. While in the jails, parolees receive cognitive programming and Michigan Works employability skills training.

The Residential ReEntry Program (RRP) is currently operating at two sites. In 2006, the former Tuscola prison camp (closed in 2005) was reopened as the Tuscola Residential ReEntry Program. In 2008, the last Technical Rule Violator (TRV) center, Lake County TRV, changed its focus to reentry

by becoming the Lake County Residential ReEntry Program.

Both sites house and work with parolees who need a ReEntry refresher course when their behavior exhibits early signs of parole failure. Tuscola also provides programming to new parolees placed as a condition of their parole. Tuscola houses male parolees. Lake County houses both male and female parolees when they begin to exhibit violation behaviors and need additional programming assistance. Lake County housed CRP prisoners while that program was active.

Table 1 shows the number of new Community ReEntry Program participants by month and program site.

	CRP			ID	RP			RF	RP.		TOTAL	
	Pris	oner	Clir	nton	Ingl	nam	Lake C	county	Tus	cola		. , , ,
Month	2008	2009	2008	2009	2008	2009	2008	2009	2008	2009	2008	2009
Jan	6	2	52	49	212	177	69	77	88	85	427	390
Feb	2	6	38	37	123	143	87	109	104	54	354	349
Mar	17	3	47	38	164	189	118	108	78	58	424	396
Apr	11	5	47	51	180	178	103	84	99	69	440	387
May	12	1	43	35	168	140	97	102	87	68	407	346
Jun	7	0	38	42	164	188	101	87	58	83	368	400
Jul	5	0	56	50	200	191	80	110	87	100	428	451
Aug	11	1	50	40	203	168	121	109	60	51	445	369
Sep	5	1	41	52	212	180	114	84	84	55	456	372
Oct	9	0	56	41	184	156	102	94	97	65	448	356
Nov	2	1	39	34	140	158	97	93	37	70	315	356
Dec	3	1	43	42	170	186	78	104	62	69	356	402
Total	90	21	550	511	2,120	2,054	1,167	1,161	941	827	4,868	4,574
Avg	7.5	1.8	45.8	42.6	176.7	171.2	97.3	96.8	78.4	68.9	405.7	381.2

Community ReEntry Program Terminations Monthly by Program Site

Calendar Years 2008 and 2009

In 2009, out of the total 2,573 IDRP terminations (Clinton and Ingham), there were 2,547 parolees that successfully completed the IDRP. Among the total 1,934 RRP terminations (Lake County and Tuscola including a handful of CRP prisoners), 1,835 parolees successfully completed the RRP. The 2009 average successful stay for parolees in the IDRP was 30.9

days (up from 28.6 days in 2008), and for the RRP 79.3 days (up from 71.3 days in 2008).

Unsuccessful IDRP and RRP terminations occurred in about 2.8% of all terminations for 2009. Parolees failed the RRP after an average of 48.5 days in 2009, compared to 30.5 days in 2008. Typical reasons for unsuccessful terminations from the RRP include:

- · Abscond violation
- Medically/Psychologically unmanageable
- Substance abuse violations
- Rule violation (non-substance abuse)
- New felony/misdemeanor
- Threatening/assaultive behavior
- · Creating a disturbance
- Failure to follow rules of ReEntry Center

		RP		ID	RP			RI	RP		то	ΓAL
	Pris	oner	Clir	nton	Ingl	ham	Lake C	County	Tus	cola		
Mon.	2008	2009	2008	2009	2008	2009	2008	2009	2008	2009	2008	2009
Jan	6	5	43	50	180	182	93	93	55	63	377	393
Feb	7	0	42	41	180	151	98	86	57	51	384	329
Mar	12	5	45	51	114	181	30	82	102	67	303	386
Apr	4	6	46	41	203	175	87	84	84	64	424	370
May	10	8	47	42	165	146	85	99	82	76	389	371
Jun	7	1	33	38	162	200	98	104	70	57	370	400
Jul	9	2	46	50	171	189	122	82	64	92	412	415
Aug	8	2	61	45	191	175	93	110	69	69	422	401
Sep	7	8	49	48	215	169	113	91	87	65	471	381
Oct	11	0	45	44	173	169	78	97	79	76	386	386
Nov	5	1	43	31	140	158	102	106	69	50	359	346
Dec	13	2	41	30	162	167	123	103	79	67	418	369
Total	99	40	541	511	2,056	2,062	1,122	1,137	897	797	4,715	4,547
Avg	8.3	3.3	45.1	42.6	171.3	171.8	93.5	94.7	74.8	66.4	392.9	378.9

End of Month Community ReEntry Program Populations by Program Site

Calendar Years 2008 and 2009

The monthly new Community ReEntry Program participants, monthly terminations, and average lengths of stay resulted in the end of month populations shown in the table below.

	CF	RP		ID	RP			RF	RP			
	Prisoner		Clir	nton	Ingl	nam	Lake C	county	Tus	cola	тот	IAL
Mon.	2008	2009	2008	2009	2008	2009	2008	2009	2008	2009	2008	2009
Jan	28	16	49	49	190	187	169	222	107	136	543	610
Feb	23	22	42	47	134	176	158	245	154	139	511	629
Mar	28	20	46	38	194	191	246	271	130	130	644	650
Apr	35	19	47	51	165	192	262	271	145	135	654	668
May	37	12	43	44	168	187	274	274	150	124	672	641
Jun	37	11	47	50	168	191	277	257	138	149	667	658
Jul	33	9	56	50	168	178	235	285	160	156	652	678
Aug	36	8	48	45	201	179	263	284	150	137	698	653
Sep	34	1	40	50	117	186	264	276	145	126	600	539
Oct	32	1	51	46	184	168	288	273	163	115	718	603
Nov	29	1	47	45	181	175	283	260	131	132	671	613
Dec	19	0	48	60	192	191	238	261	114	133	611	645
Avg	30.9	10.0	47.0	47.9	171.8	183.4	246.4	264.9	140.6	134.3	636.7	640.6

New Electronic Monitoring Participants Monthly by Offender Type

Calendar Years 2008 and 2009

The Electronic Monitoring Center is staffed 24/7 year round. Monitored probationers and parolees are assigned to and supervised by field agents throughout the State, but all monitoring of the equipment, alert processing and notification, and inventory control is managed through the Monitoring Center. The Center also contracts to provide monitoring services for Community Electronic

Monitoring (CEM) and for the Regional Detention Services System (RDSS).

The last prisoner was admitted to the Community Residential Program (CRP) program in December 2009.

The table below breaks down the new electronic monitoring participants by month and type of offender.

Month	CRP Pr	isoner	Pai	role	Parol	e SAI	Prob	ation	Probati	ion SAI	CE	:M	RD	ss	То	tal
IVIOTITI	2008	2009	2008	2009	2008	2009	2008	2009	2008	2009	2008	2009	2008	2009	2008	2009
Jan	6	2	232	195	72	81	231	251	55	33	57	41	27	37	680	640
Feb	2	6	207	163	35	51	221	249	53	36	45	31	37	45	600	581
Mar	17	3	216	182	53	55	250	257	32	23	39	34	38	46	645	600
Apr	11	5	245	171	35	60	281	265	33	21	46	52	51	37	702	611
May	12	1	210	174	69	60	232	216	24	19	68	44	43	51	658	565
Jun	7	0	173	154	57	81	213	231	32	18	56	40	47	62	585	586
Jul	5	0	185	140	64	75	249	245	26	26	57	43	43	45	629	574
Aug	11	1	170	130	42	73	205	215	16	12	62	41	56	43	562	515
Sep	5	1	173	129	28	95	241	233	29	16	55	37	51	66	582	577
Oct	9	0	178	156	31	69	316	251	21	17	53	35	64	65	672	593
Nov	2	1	138	136	30	68	236	205	19	17	45	33	38	51	508	511
Dec	3	1	186	182	73	95	262	180	29	17	43	31	43	52	639	558
Total	90	21	2,313	1,912	589	863	2,937	2,798	369	255	626	462	538	600	7,462	6,911
Avg	7.5	1.8	192.8	159.3	49.1	71.9	244.8	233.2	30.8	21.3	52.2	38.5	44.8	50.0	621.8	575.9

Monthly Electronic Monitoring Terminations by Offender Type

Calendar Years 2008 and 2009

monthly electronic monitoring terminations by offender type. Prisoners had successful electronic stayed for an average of 31 days monitoring completions in 82.5% in 2009. of the 2009 prisoner terminations. Successful prisoners stayed on for unsuccessful terminations on • New felony electronic monitoring for an electronic monitoring:

The table below shows the average of 202 days in 2009 and prisoners who unsuccessfully terminated electronic monitoring

Below are typical reasons • Escape or abscond violation

- Failure to pay for tether Administrative occurs when the services
- Substance abuse violations
- Curfew violations
- Tampering with tether device

offender is unable to continue for reasons beyond their control, such as, loss of home placement, hospitalized, or commitment to a treatment program.

Month	CRP Pr	isoner	Pai	role	Parol	e SAI	Prob	ation	Probati	on SAI	CE	ΙM	RD	ss	То	tal
WOTTETT	2008	2009	2008	2009	2008	2009	2008	2009	2008	2009	2008	2009	2008	2009	2008	2009
Jan	6	5	258	179	75	30	226	272	55	14	61	37	38	37	719	574
Feb	7	0	183	154	46	34	201	217	52	17	64	45	41	30	594	497
Mar	12	5	211	202	57	71	213	243	56	31	63	40	47	51	659	643
Apr	4	6	226	184	57	72	266	232	58	33	39	31	31	47	681	605
May	10	8	208	158	55	57	217	244	48	32	44	38	51	38	633	575
Jun	7	1	218	166	58	57	237	258	30	21	51	52	50	63	651	618
Jul	9	2	219	176	52	55	264	261	25	21	48	43	36	50	653	608
Aug	8	2	198	142	54	68	235	218	15	13	63	42	47	47	620	532
Sep	7	8	180	121	64	72	254	216	36	14	62	33	50	45	653	509
Oct	11	0	217	135	46	65	167	201	28	24	60	37	53	37	582	499
Nov	5	1	143	130	34	70	210	206	28	16	36	37	40	60	496	520
Dec	13	2	183	131	34	86	263	207	21	12	63	45	42	33	619	516
Total	99	40	2,444	1,878	632	737	2,753	2,775	452	248	654	480	526	538	7,560	6,696
Avg	8.3	3.3	203.7	156.5	52.7	61.4	229.4	231.3	37.7	20.7	54.5	40.0	43.8	44.8	630.0	558.0

End of Month Electronic Monitoring Populations by Offender Type

Calendar Years 2008 and 2009

The Electronic Monitoring Center has equipment to handle approximately 3,100 offenders on monitoring. While fully operational at that level in the past, a considerable reduction in numbers has occurred since the implementation of the 1998 Truth-in-Sentencing legislation, which has caused the number of prisoners in the CRP

program to fall from around 1,500 prisoners on electronic monitoring to no prisoners in the CPR program as of December 31, 2009.

The monthly new monitoring

participants, monthly monitoring terminations, and average lengths of stay resulted in the end of month electronic monitoring populations shown in the table below.

Month	CRP Pr	isoner	Pa	role	Paro	le SAI	Prob	ation	Probat	ion SAI	CE	ΕM	RE	oss	Тс	tal
WOTTET	2008	2009	2008	2009	2008	2009	2008	2009	2008	2009	2008	2009	2008	2009	2008	2009
Jan	28	16	641	544	164	172	781	848	144	78	100	77	85	106	1,943	1,827
Feb	23	22	675	539	153	187	792	870	145	86	75	63	83	117	1,946	1,868
Mar	28	20	675	512	143	171	824	881	122	79	51	56	82	112	1,925	1,814
Apr	35	19	707	488	127	158	844	878	98	64	64	73	93	100	1,968	1,766
May	37	12	696	491	145	158	858	839	80	50	80	80	85	113	1,981	1,732
Jun	37	11	651	466	145	175	831	789	76	49	91	64	85	107	1,916	1,650
Jul	33	9	589	421	158	196	792	742	72	53	101	62	90	95	1,835	1,569
Aug	36	8	591	392	132	201	791	733	69	50	104	64	104	91	1,827	1,532
Sep	34	1	573	404	104	209	787	734	65	53	92	67	98	113	1,753	1,581
Oct	32	1	545	510	83	218	872	765	55	43	97	66	114	133	1,798	1,735
Nov	29	1	565	516	91	210	879	757	54	47	93	59	106	121	1,817	1,711
Dec	19	0	541	597	138	208	860	714	58	49	70	47	106	136	1,792	1,752
Avg	30.9	10.0	620.8	490.0	131.9	188.6	825.9	795.8	86.5	58.4	84.8	64.8	94.3	112.0	1,875.1	1,711.4

Monthly GPS Electronic Tether Program Activity

Calendar Year 2009

The use of Global Positioning System (GPS) monitoring allows for the tracking of parolee movement in order to determine compliance with supervision plans. In early 2008, the department began phasing out "Passive" GPS by transferring cases to "Active" GPS. Since the end of June 2008, parolees were monitored on "Active" GPS only.

GPS electronic monitoring shall be used for prisoners granted parole for offenses listed below, including Attempts and Conspiracies to commit these offenses:

- Group 1: Criminal Sexual Conduct (CSC) 1st degree (MCL 750.520b) and CSC 2nd degree – victim under 13 (MCL 750.520c(1)(a))
 – GPS monitoring for life.
- Group 2: Any current offense for CSC 1st, 2nd, or 3rd other than those in Group 1 – GPS for the entire term of parole.
- Group 3: Any offense that requires registration under the Sex Offender Registration Act - GPS for a minimum of the first 6 months, and then RF monitoring for the remainder of the parole term. If the offender screened low risk on the VASOR, the first 6 months of GPS may be waived and the offender can be supervised on RF monitoring for the entire term.
- Group 4: A conviction for Failure to Register as a Sex Offender -GPS for a minimum of the first 6 months, and then RF monitoring for the reminder of the parole term.

- Group 5: A conviction for felony Aggravated Stalking or serving a sentence for any other crime along with a concurrent probation term for Aggravated Stalking
 GPS for the entire term of parole.
- Group 6: A conviction for felony Domestic Violence - GPS for a minimum of the first 12 months, and then RF monitoring for the remainder of the parole term.
- Group 7: Any other offender ordered by the Parole and Commutation Board and identified by the Parole Release Unit - GPS for a minimum of 6 months, and then RF monitoring for a minimum of 6 additional months.

GPS monitoring may also be used in addition to RF monitoring as an intervention or sanction for noncompliance with the order for parole for parolees who have breaking and entering-type convictions.

The Parole and Commutation Board may not require GPS when medical and/or mental capacity issues make it impractical.

During 2009, there were 2,352 GPS activations and 1,255 terminations. Of the 1,255 terminations, 227 (18.1%) were for administrative reasons. The remaining 1,028 terminations, 417 (40.6%) were a result of technical violations, 32 (3.1%) were a result of new sentence failures, 48 (4.7%) are currently absconders, and 531 (51.7%) were a result of successful completion of GPS. Of the 417 terminations that were a result of technical violations, 52 were for uncharged criminal behavior, making up 12.5% of technical violations and 5.1% of all terminations.

The table below shows the 2009 end of month GPS populations.

	Global Positioning System (GPS)
Jan	1,243
Feb	1,361
Mar	1,447
Apr	1,574
May	1,706
Jun	1,965
Jul	2,071
Aug	2,080
Sep	2,148
Oct	2,270
Nov	2,359
Dec	2,616

SOURCE: Field Operations Administration.

Special Alternative Incarceration Program



This section describes offenders committed to the Special Alternative Incarceration Program (SAI) In-Reach Facility. Mid-year 2008, SAI was redesigned to adhere to the evidence-based practices of the Michigan Prisoner Re-Entry Initiative (MPRI). Most significant was dropping the old military-style, "boot camp" setting. Under the "boot camp" philosophy, trainees received a complete set of standard programs whether they had the need for the programs or not. As an In-Reach Facility under MPRI, each trainee now receives individualized custom programming based on their needs, risks, and strengths as determined by a COMPAS assessment.

Previous to mid-year 2008, SAI was known as a boot camp program for prisoners and probationers and was a two-phase program (these phases differ from the MPRI phases drastically).

Phase I, patterned after military basic training, involves physical fitness and programming (education, substance abuse awareness, basic life skills and counseling).

Phase II is an optional residential placement in the community while on parole or probation.

In 2003, Phase III, the intensive parole or probation supervision in the community, was replaced with regular community supervision. FTEs and funding previously under Phase III are now included in Field Supervision.

The program's objectives are to end criminal behavior by developing offender self-esteem and self-discipline, a sense of individual responsibility and a positive work ethic.

Data regarding SAI prisoner and probationer intake by offense is provided on pages I-2 through I-5.

SAI Phase I program performance is summarized on page I-6. Remember, that SAI changed philosophy midyear 2008 from a "boot camp" to an MPRI In-Reach Facility. SAI Phase I post-program outcome is summarized on page I-7. Additional information about the SAI program (such as the offender eligibility criteria) is available in a separate annual report, Special Alternative to Incarceration Program.*

The responsibility of the SAI program is under the Correctional Facilities Administration with Cooper Street Correctional Facility serving administratively as parent institution.

*The report is available online at http://www.michigan.gov/corrections. Click on "Publications & Information," and finally, click on "Legislative Reports."

2009 SAI *Prisoner* Intake by Offense Special Alternative Incarceration Boot Camp (Includes Attempts) Page 1 of 2

Offense	Viola	tions
GRAND TOTAL	1	,079
28.729	Sex Offender - Fail to Register	3
257.254	MV Code - Intent to Pass False Title	1
257.602A3	Police Officer - Fleeing - 3rd Degree Vehicle Code	23
257.617	Fail to Stop at Accident - Serious Impairment/Death	2
257.6251	Drive M.V. Addict or Intox	1
257.6256D	OWI - Impaired w/Contr. Sub, 3rd Offense	93
333.7401	Contr. Sub - Delivery/ Manufacture	2
333.74012A3	Contr. Sub - Del/Mfg (Narc. or Cocaine) 50 - 449 Grams	38
333.74012A4	Contr. Sub - Del/Mfg (Narc. or Cocaine) Under 50 Grams	106
333.74012B	Contr. Sub - Del/Mfg (Schedules 1-3), Methamphetamine/Ecstasy	42
333.74012D	Contr. Sub - Del/Mfg (Schedule 5)	31
333.74012C2C	Contr. Sub - Operate/Maintain Lab Involve Hazardous Waste	8
333.74012C2D	Contr. Sub - Operate/Maintain Lab Near Specified Places	5
333.7401C2F	Contr. Sub - Operate/Maintain Lab Involve Methamphetamine	48
333.74032A3	Contr. Sub - Poss (Narcotic/ Cocaine) 50 - 449 Grams	6
333.74032A5	Contr. Sub - Poss (Narcotic/ Cocaine) Under 25 Grams	22
333.74032B1	Contr. Sub - Poss Methampheta- mine/Ecstasy	17
333.74032D	Contr. Sub - Poss Marijuana	5
333.7405D	Contr. Sub - Maintaining a Drug House	2
750.814	Domestic Violence, 3rd Offense	6
750.81	Assault or Assault and Battery	21
750.82	Felonious Assault	30
750.84	Assit w/Intent to do Body Harm Less Than Murder	30

Offense	Viola	tions
750.88	AssIt w/Intent to Rob While Unarmed	7
750.110	Break & Enter - A Building w/Intent	64
750.110A2	Home Invasion - 1st Degree	35
750.110A3	Home Invasion - 2nd Degree	81
750.110A4	Home Invasion - 3rd Degree	20
750.111	Break & Enter - Entry w/o Breaking w/Intent	3
750.116	Burglar's Tools - Possession	1
570.131A1	Check - No Account	3
750.157N1	Financial Transaction Device - Steal/Retain w/o Consent	3
750.159i1	Criminal Enterprise - Conducting	3
750.161	Desertion/Abandon/Non-Support	1
750.165	Child Support - Fail to Pay	12
750.174	Embezzlement - Agent or Trustee	2
750.197CA	Assault of Prison Employee	2
750.199A	Bond - Absconding or Forfeiting	3
750.218-A	False Pretenses - \$100 or Less, 4th	h 1
750.224F	Weapons - Firearms, Possess by Felon	33
750.227	Weapons - Carrying Concealed	21
750.227B	Weapons - Felony Firearm	2
750.248	Forgery	5
750.249	Uttering & Publishing	32
750.356A	Larceny - From Motor Vehicle	14
750.356C	Retail Fraud - 1st Degree	19
750.357	Larceny from Person	43

2009 SAI *Prisoner* Intake by Offense Special Alternative Incarceration Boot Camp (Includes Attempts) Page 2 of 2

Offense		Violations
750.360	Larceny In Building	15
750.377B	Malicious Destruction Fire/ Police Property	2
750.380	Malicious Destruction Building	1
750.411i	Stalking - Aggravated	5
750.413	Motor Vehicle - Unlawfully Driving Away	20
750.414	Motor Vehicle - Unlawful Use	3
750.479	Public Officer - Assault or Obstruct	8
750.505-B	Accessory After the Fact to Felony	1
750.530	Robbery - Unarmed	45
750.535	Stolen Property - Rec & Cor	nc 19

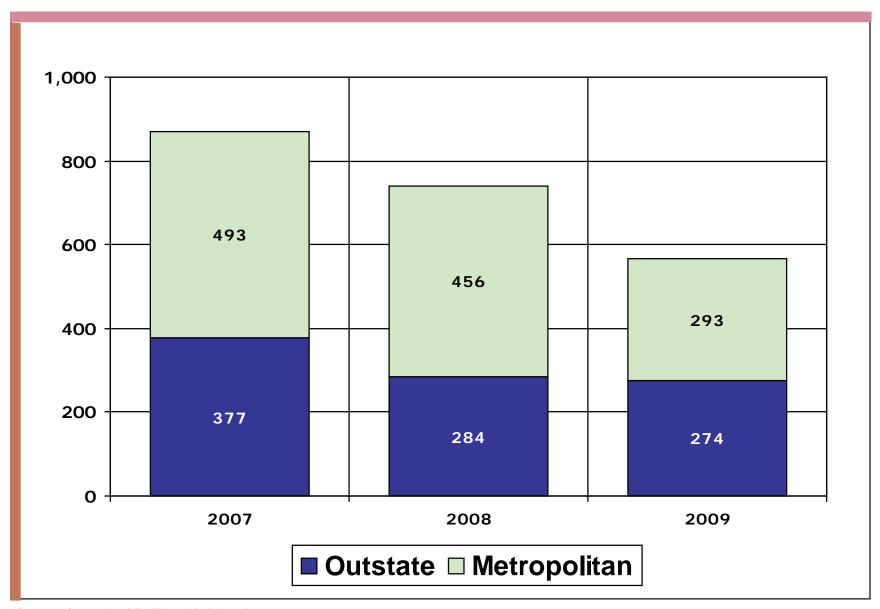
2009 SAI *Probationer* Intake by Offense Special Alternative Incarceration Boot Camp (Includes Attempts)

	Offense	Viola	tions
	GRAND TOTAL		567
	28.729	Sex Offender - Fail to Register	2
Ī	257.254	MV Code - Intent to Pass False Title	1
Ī	257.602A	Police Officer - Fleeing - Vehicle Code	13
	257.617	Fail to Stop at Accident - Serious Impairment/Death	1
Ī	257.6256D	OWI - Impaired w/Contr. Sub, 3rd Offense	9
Ī	333.74012A4	Contr. Sub - Del/Mfg (Narc. or Cocaine) Under 50 Grams	34
Ī	333.74012B1	Contr. Sub - Del/Mfg Methamphetamine/Ecstasy	5
Ī	333.74012D3	Contr. Sub - Del/Mfg Marijuana	23
	333.7401C2F	Contr. Sub - Operate/Maintain Lab Involve Methamphetamine	2
	333.74032A5	Contr. Sub - Poss (Narcotic/ Cocaine) Under 25 Grams	18
	333.74032B	Contr. Sub - Poss (Analogues/ Meth/Esctasy or Schedules 1-4)	7
	333.74032D	Contr. Sub - Poss Marijuana	3
Ī	750.81	Assault or Assault and Battery	16
Ī	750.82	Felonious Assault	16
Ī	750.84	Asslt w/Intent to do Body Harm Less Than Murder	9
	750.88	Asslt w/Intent to Rob While Unarmed	5
Ī	750.89	Asslt w/Intent to Rob While Armed	3
Ī	750.110	Break & Enter - A Building w/Intent	40
	750.110A2	Home Invasion - 1st Degree	33
	750.110A3	Home Invasion - 2nd Degree	83
	750.110A4	Home Invasion - 3rd Degree	8
	750.111	Break & Enter - Entry w/o Breaking w/Intent	2
	750.145D2D	Computer/Internet - Comm w/Other Plan Crime Max 4 - < 10 yrs	1
	750.116	Burglar's Tools - Possess	1

Offense	Viol	ations
750.157N1	Financial Transaction Device - Steal/Retain w/o Consent	9
750.224F	Weapons - Firearms, Possess by Felon	6
750.226	Weapons - Dangerous Weapon, Carry w/Unlawful Intent	1
750.227	Weapons - Carrying Concealed	25
750.248	Forgery	2
750.249	Uttering & Publishing	9
750.321	Homicide - Manslaughter	1
750.356A	Larceny - From Motor Vehicle	15
750.356A3	B & E - Vehicle With Damage	5
750.356C	Retail Fraud - 1st Degree	2
750.357	Larceny from Person	7
750.360	Larceny in Building	16
750.377A	Malicious Destruction Personal Property	3
750.380	Malicious Destruction Building	1
750.411i	Stalking - Aggravated	2
750.413	Motor Vehicle - Unlawfully Driving Away	21
750.414	Motor Vehicle - Unlawful Use	3
750.479	Public Officer - Assault or Obstruct	4
750.505-A	Obstruction of Justice	2
750.520E	CSC - 4th Degree - Multiple Variables	1
750.529	Robbery - Armed	1
750.530	Robbery - Unarmed	51
750.535	Stolen Property - Rec & Conc	35
750.814	Domestic Violence, 3rd Offense	3
752.10541	Copy Audio/Video Recordings For Gain	1

2007 - 2009 Comparison of SAI Probationer Intake

(By Field Operations Administration Regions)



SAI Phase I *Prisoner* Program Performance 2007 - 2009

	2007		2008		2009	
Graduated	706	80.1%	680	81.9%	1,033	90.8%
Voluntary Withdrawals	55	6.2%	35	4.2%	10	0.9%
Terminated as Rule Violators	15	1.7%	19	2.3%	36	3.2%
Terminated for Medical Reasons	85	9.7%	74	8.9%	21	1.8%
Terminated for Admin. Reasons	20	2.3%	22	2.7%	38	3.3%
Total	881	100.0%	830	100.0%	1,138	100.0%

Source: Correctional Facilities Administration

SAI Phase I *Probationer* Program Performance 2007 - 2009

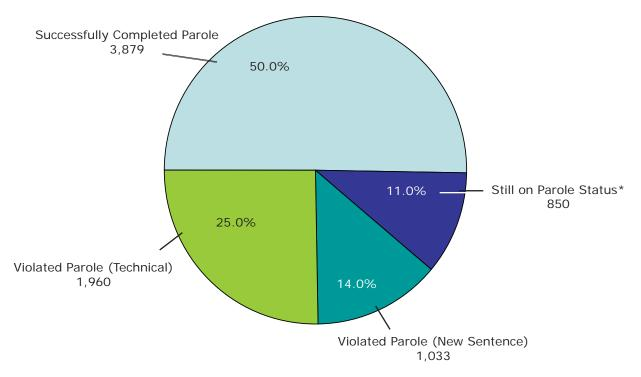
	2007		2008		2009	
Graduated	684	78.0%	630	80.6%	516	84.9%
Voluntary Withdrawals	63	7.2%	23	2.9%	6	1.0%
Terminated as Rule Violators	42	4.8%	43	5.5%	49	8.1%
Terminated for Medical Reasons	72	8.2%	65	8.3%	24	3.9%
Terminated for Admin. Reasons	16	1.8%	21	2.7%	13	2.1%
Total	877	100.0%	782	100.0%	608	100.0%

SAI Phase I Prisoner Post-Program Performance 1992 - 2009

	1992 - 2006		2007		2008		2009	
Still on Parole Status*	850	11.0%	187	26.6%	434	63.6%	985	96.0%
Sucessfully Completed Parole	3,879	50.0%	360	51.3%	143	21.0%	1	0.1%
Violated Parole (Technical)	1,960	25.0%	62	8.8%	39	5.7%	22	2.1%
Violated Parole (New Sentence)	1,033	14.0%	93	13.3%	66	9.7%	18	1.8%
Total Graduates	7,722	100.0%	702	100.0%	682	100.0%	1,026	100.0%

SAI Phase I Prisoner Post-Program Performance 1992 - 2006

All SAI-Prisoners with Three or More Years Since Graduation



^{*} Includes parolees who have absconded from parole.

NOTE: Reflects outcome of the parole term following boot camp.

Source: Corrections Management Information System (CMIS).

1		O
L	-	0

Office of Community Corrections

J

This section provides data on the Office of Community Corrections (OCC).

OCC works with local units of government and criminal justice professionals to implement Michigan's Community Corrections Act, P.A. 511 of 1988. The purpose of the Act is to increase the range and utilization of community sanctions and services for nonviolent offenders in order to reduce admissions to prison. The OCC implements program policies, guidelines and standards, and provides technical assistance to local units of government to develop and implement locally-developed comprehensive corrections plans. These plans outline criminal justice problems and how policies and practices and P.A. 511 funds will address them.

Local governments voluntarily participate in the implementation of the Act through forming Community Corrections Advisory Boards (CCABs) which have responsibilities for developing comprehensive corrections plans. The plans establish the framework for applications for funds. Since 1989, 80 counties across the state have elected to participate in implementation of the Act through the formulation of single-county, multi-county and county-city Community Corrections Advisory Boards.

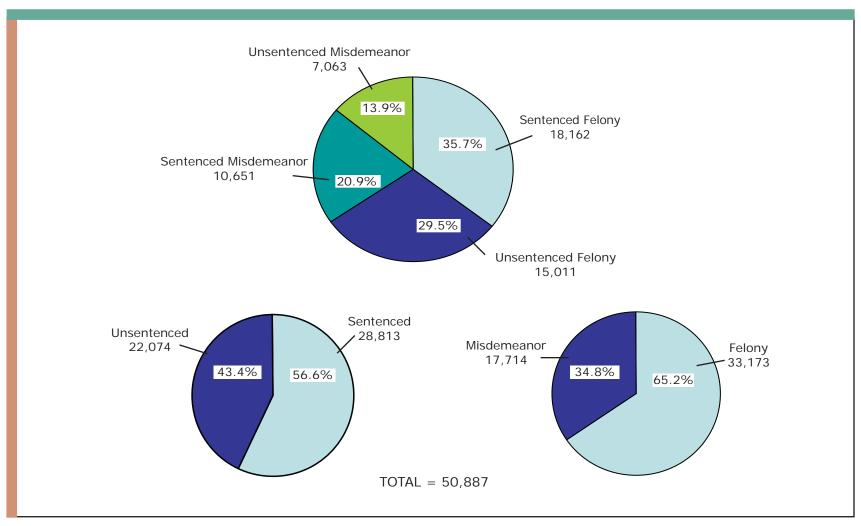
During Fiscal Year 2009, \$12,521,532 was awarded for comprehensive corrections plans and services to 74 counties, \$17,075,500 for probation residential services, and \$1,740,100 for the drunk driver jail reduction and community treatment program.

The OCC continued to work with local agencies to upgrade criminal justice information systems and to facilitate data sharing and the development of integrated information systems in FY 2009. This included efforts to integrate information from jails, courts, probation, service providers and local community corrections agencies. The goals are to reduce redundancy in data entry, improve the quality of the data available at local and state levels, improve communication among agencies and improve the efficiency of criminal justice decision making.

The number of new enrollees in community corrections programs during FY 2009 was 50,887. The charts on page J-2 show the number of offenders determined eligible and enrolled in programs by crime class and legal status. The chart on page J-3 shows the award of comprehensive plans and services funds by program category. The table on page J-4 details the authorized and actual utilization of probation residential services.

Offenders Enrolled in P.A. 511 Community Corrections Programs in FY 2009

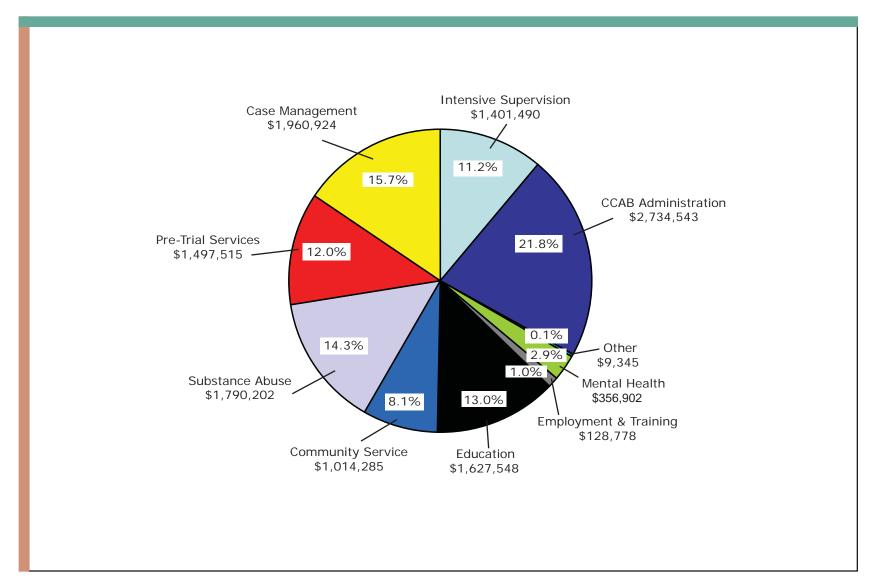
By Crime Class and Legal Status at Enrollment



Source: Planning and Community Development Administration, Office of Community Corrections

Grants Awarded in FY 2009: \$12,521,532

Community Corrections Comprehensive Plans and Services



Source: Planning and Community Development Administration, Office of Community Corrections

2009 Probation Residential Services

PROGRAM	AUTHORIZED AVERAGE DAILY POPULATION	ACTUAL AVERAGE DAILY POPULATION	UTILIZATION RATE
	<u> </u>	<u> </u>	l
ALLEGAN	3.04	2.92	96.11%
BARRY	0.57	0.42	72.76%
BAY	10.07	8.73	86.72%
BERRIEN	33.56	32.17	95.88%
BRANCH	1.67	1.58	94.75%
CALHOUN	15.88	15.59	98.15%
CASS	13.98	12.45	89.07%
CLINTON	0.19	0.00	0.00%
EATON	10.55	9.91	93.93%
GENESEE	77.65	77.58	99.91%
GRATIOT	0.66	0.41	62.83%
HURON	0.18	0.00	0.00%
INGHAM	27.66	25.90	93.65%
IONIA	2.89	2.56	88.60%
ISABELLA	1.57	1.47	93.84%
JACKSON	14.86	14.64	98.53%
KALAMAZOO	48.64	48.43	99.56%
KENT	65.21	64.80	99.37%
LENAWEE	7.13	7.11	99.71%
LIVINGSTON	7.02	6.81	97.01%
MACOMB	51.60	51.57	99.94%
MARQUETTE	1.83	1.55	84.57%
MASON	1.27	1.06	83.17%
MECOSTA	3.17	3.07	96.65%
MIDLAND	6.30	5.55	88.00%
MONROE	22.53	22.49	99.84%
MONTCALM	5.48	5.01	91.41%
MUSKEGON	46.90	46.62	99.40%
NORTHERN MICHIGAN	3.73	3.25	87.03%
NORTHWEST MICHIGAN	10.05	9.06	90.17%
OAKLAND	101.33	98.62	97.32%
OSCEOLA	1.00	0.88	88.07%
OTTAWA	4.84	4.82	99.66%
SAGINAW	39.00	38.90	99.74%
SHIAWASSEE	2.13	1.73	81.41%
ST. CLAIR	15.66	14.75	94.19%
ST. JOSEPH	15.94	15.86	99.47%
SUNRISE SIDE	4.32	4.03	93.27%
13th JUDICIAL CIRCUIT	8.00	7.87	98.35%
34th JUDICIAL CIRCUIT	1.54	1.41	91.71%
THUMB AREA REGIONAL	6.20	5.89	94.92%
VAN BUREN	6.69	6.67	99.71%
WASHTENAW	18.28	17.67	96.68%
WAYNE	230.60	216.25	93.78%
WEST CENTRAL U.P.	7.02	5.62	80.07%
TOTALS	958.39	923.67	96.38%

NOTE: In FY 2009, an additional 46 residential beds were set aside for level three technical parole violators in lieu of a prison return.

Source: Planning and Community Development Administration, Office of Community Corrections