License Amendments

To change the address, phone number, etc. on your trade license, you must submit an "Amendment" using your Accela account. Other amendments are available and some are specific to license type.

First, login in to your Accela account.

Please Login Many online services off an existing user, please	, , ,	1 0	<i>.</i>	,	Login User Name or E-mail:
New Users If you are a new user you few simple steps and you applications, access to in activities, and more. Register Now »	I'll have the added b	enefits of seeing a com	nplete history		Password:

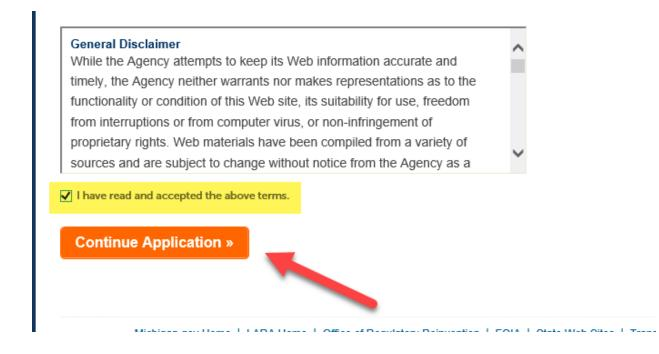
Click on "BCC Licenses"

Would you like to renew a trade license?	YES		
Home BCC Licenses BCC Permits Plan	n Review Fire Services C	DLSR	
Dashboard My Record My Account	Advanced Search 🗸		
Hello,			
Saved in Cart (2)	View Cart My	Collection (0)	View Collections
Individual Builder Application 19TMP-091699 10/10/2019	\$195.00		
Individual Builder Application 19TMP-089115 10/04/2019	\$195.00	You do not have any collection	ns right now.

Click on "Apply for a License – Amendment"

licenses			5				
Home	BCC Licenses	BCC Permits	Plan Review	Fire Services	OLSR		
Apply for	a License - Amend	ment Track	& Renew Licer	1565			
Record	Is						
Showing 1-	-10 of 25 Download i	esults Add to collection	on Add to cart				
Date	e Record M	lumber Record	Гуре Statu	Actio	n	Description	A
12/1	16/2019 DUB19-0 03J69	0000- License Professio	onal Link				
12/1	16/2019 DUB19-0 03J70	0000- License Professio	onal Link				

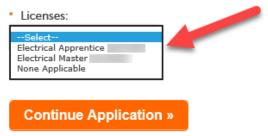
Read the General Disclaimer and check the box to accept the terms. Click on "Continue Application"



Select the license you are amending from the drop-down list or, if the license is not listed, select "None Applicable"

Select a License

Select a license for this record from the list below. The available permit record type(s) is determined by the type (account.



Select "Continue Application"

Select a License

Select a license for this record from the list below. The available permit record type(s) is determined by the type (account.

* Licenses:

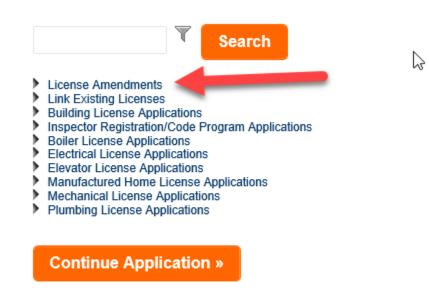
Select
Electrical Apprentice
Electrical Master
None Applicable

 \mathbb{P}

 \bigcirc

Continue Application »

Click on "License Amendments"



Choose the "Change of License Information" Amendment.

License Amendments

- O Act 54 Classifications Amendment
- O Add On Trades For M&A Individuals
- O Boiler Reexam/Change of Classificat
- Change of Insurance Companies tendment
- O Change of License Information
- O Detailed License Verification Request
- O Duplicate License Request
- O Mechanical ReExam/Additions to Classifications
- O RePrint Amendment
- Residential Builders Name Change
- Salesperson Transfer Request
- Site Addition Amendment

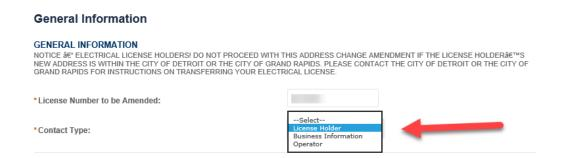
Click on "Continue Application"

Enter the license number you wish to amend in the "License Number to be Amended" field then select the type of changes you are making with this amendment.

1 Update Information	2 Review	3 Pay Fees	4 Record Issuance
Step 1 : Update Informat	ion>General Info	rmation	*indicates a
General Information			
GENERAL INFORMATION			
License Number to be Amended:		7117460	
Requested Changes			
REQUESTED CHANGES			
Change of Address:		\checkmark	
Change of Phone Number:		V	
Change of Address: Change of Phone Number: Change of Representing Company Change of Email:	/: &	—	

Click on "Continue Application"

Select the "Contact Type" from the drop-down list (choose "License Holder" for all trade licenses. "Business Information" and "Operator" are for mobile home communities only)



If you are doing an Address Change amendment, "Previous Address Information" will populate automatically with the information that is currently on your license. (Other amendment types will require you to complete different fields and provide different information)

PREVIOUS ADDRESS INFORMATION	
Previous Address Line 1:	611 W OTTAWA
Previous Address Line 2:	
Previous City:	LANSING
Previous State:	MI
Previous Zip Code:	48933

Proceed to "Current Address Information" and enter your new address

CURRENT ADDRESS INFORMATION

Current Address Line 1:	777 OAK ST	
Current Address Line 2:		
Current City:	ELMWOOD	
Current State:	MI	
Current Zip Code:	49951 🗙	

Click on "Continue Application"

Action Name Type Size Description No records found.			
	Document Status	Status Date	Upload Date
Select from Account Add			
Select from Account Add			
Sciect noin Account Au			
Continue Application »		Sav	e and resume la

(If you are processing an amendment type that requires documentation to be uploaded, a notice will appear with instructions. Choose "Add" and follow the directions to upload the required documents)

Review the information and edit if necessary. Then click on "Continue Application"

Record Type

Change of Address Amendment

General Information

GENERAL IN	FORMATIC	N						Edit
License Nur	nber to be /	Amended:			6219202			_
Contact Typ	e:				License Holder			
PREVIOUS	ADDRESS II	NFORMATI	ON					Edit
Previous Ad	dress Line	1:			611 W OTTAWA			
Previous Ad	dress Line	2:						
Previous Cit	y:				LANSING			
Previous Sta	ate:				MI			
Previous Zip	Code:				48933			
CURRENT A	DDRESS IN	FORMATIC	NC					Edit
Current Add	ress Line 1	:			555 ASH ST			
Current Add	ress Line 2	!=						
Current City	:				EATON RAPIDS			
Current Stat	e:				MI			
Current Zip	Code:				48854			
Attachm	ent							Ed
The maximum html;htm;mh				s to upload.				
	M	T	0:	Description	De como de Cárdos	Status Data		United Date
Action	Name	Туре	Size	Description	Document Status	Status Date	;	Upload Date
	found.							

If you selected more than one type of change, each type (address, phone number, email etc., will have its own page to complete. Please keep in mind the changes you make on these pages will change the information on your actual license so please use proper spelling and use case sensitive grammar.

If you are processing an amendment type that requires you to pay a fee, select "Check out" to proceed to a screen where you will enter and submit your payment information to complete the amendment process. Otherwise, your amendment is complete and you will receive the message below:

Step 3: Receipt/Record issuance

Receipt

Your submittal has been successfully received.

PLEASE READ THE FOLLOWING INSTRUCTIONS BASED ON WHICH ACTION YOU JUST PERFORMED:

LICENSE RENEWALS: If you did not submit payment for your license, please visit MY RECORDS to complete the renewal payment process. If you submitted payment, you will receive a copy of your license in the mail.

LICENSE APPLICATIONS: Your application will be reviewed. Please check MY RECORDS for updates regarding the status of this application. Once your application is reviewed you will be notified by the department.

LICENSE AMENDMENTS: Your license has been updated with requested changes.

Revised 05/19/20

DEDMITE