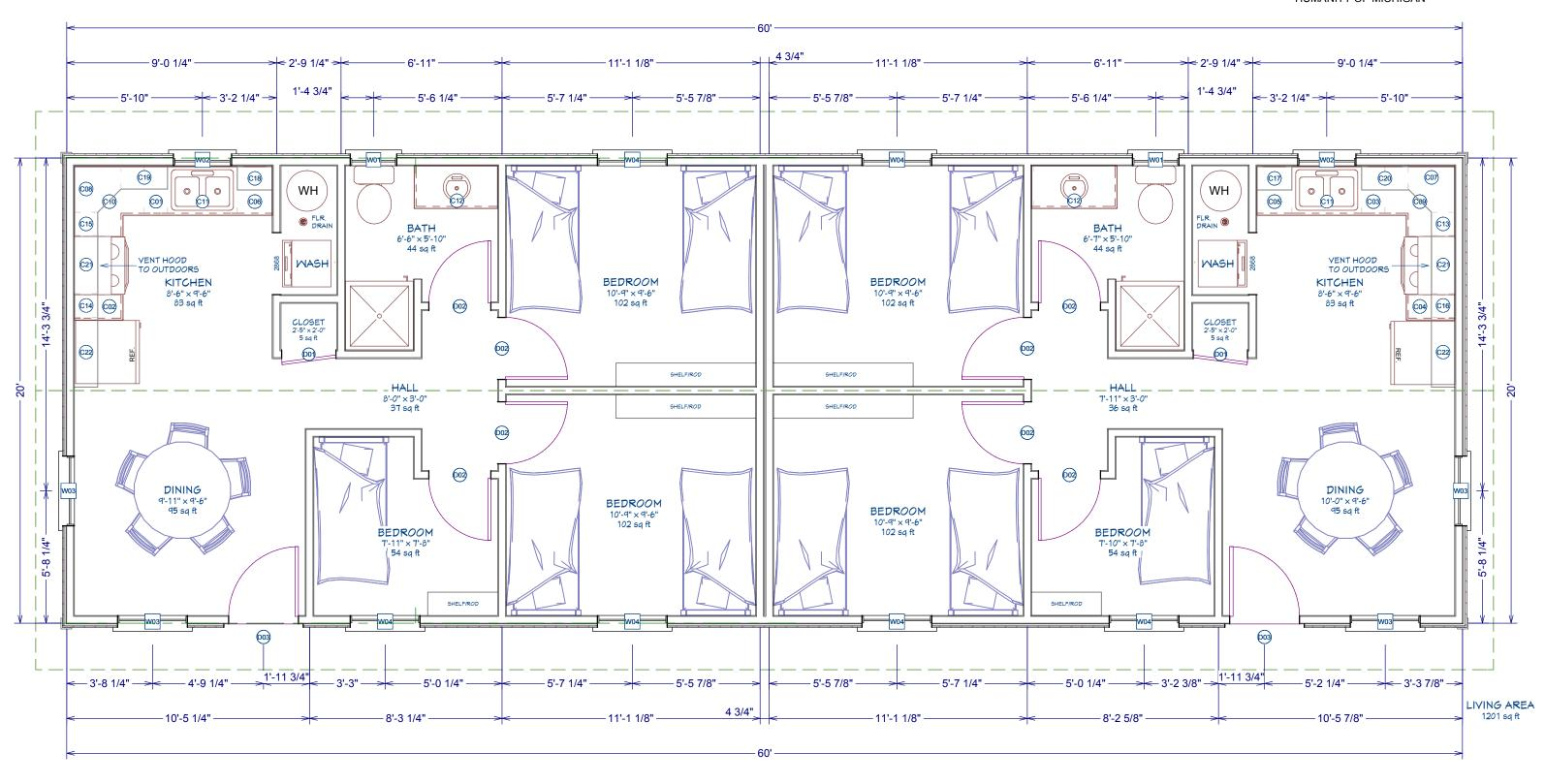
## © 2015 HABITAT FOR HUMANITY OF MICHIGAN



Plans designed for Migrant Labor Housing in Michigan in collaboration with the Michigan Department of Agriculture and Rural Development-Migrant Labor Housing Program and Habitat for Humanity of Michigan.

DESIGNED FOR
MICHIGAN FARMWORKER HOUSING
BY


THOM PHILLIPS

60X20 DOUBLE 5 (10) PERSON DUPLEX - LAUNDRY EA 4-22-15 MAIN FLOOR PLAN

	DATE	BY	S
DWN			
REV			
			`

SCALE 1/4" = 1'
OR AS NOTED

4-22-15



DESIGNED FOR
MICHIGAN FARMWORKER HOUSING
BY

THOM PHILLIPS

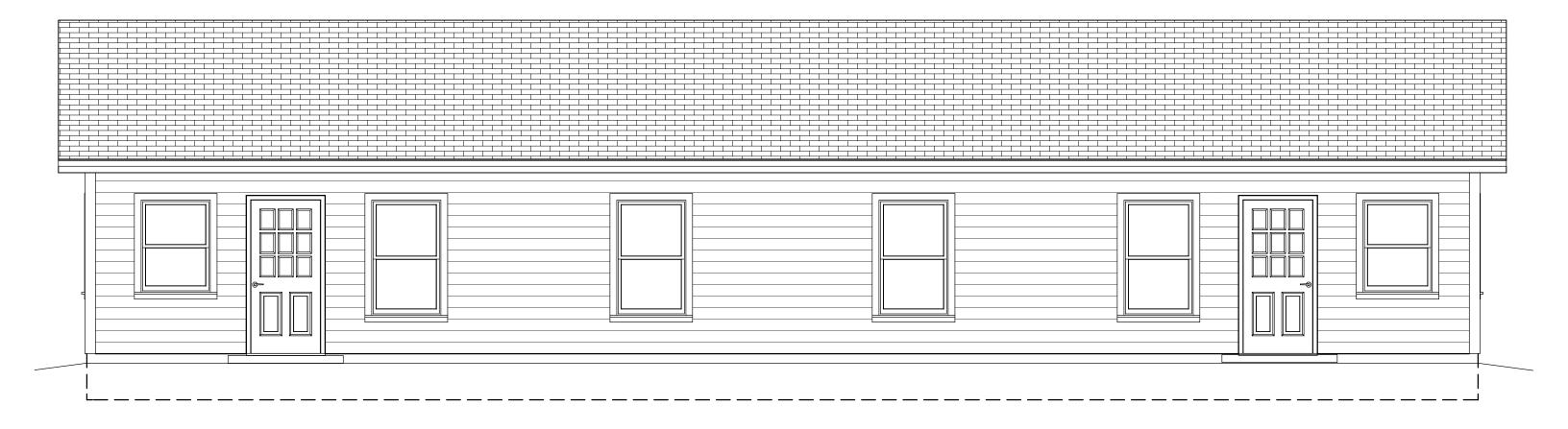
60X20 DOUBLE 5 (10) PERSON DUPLEX - LAUNDRY EA 4-22-15 FOUNDATION/SLAB PLAN

	DATE	BY	
DWN			
REV			
		)	l

OR AS NOTED

4-22-15

2



DESIGNED FOR
MICHIGAN FARMWORKER HOUSING

THOM PHILLIPS

60X20 DOUBLE 5 (10) PERSON DUPLEX - LAUNDRY EA 4-22-15 FRONT ELEVATION

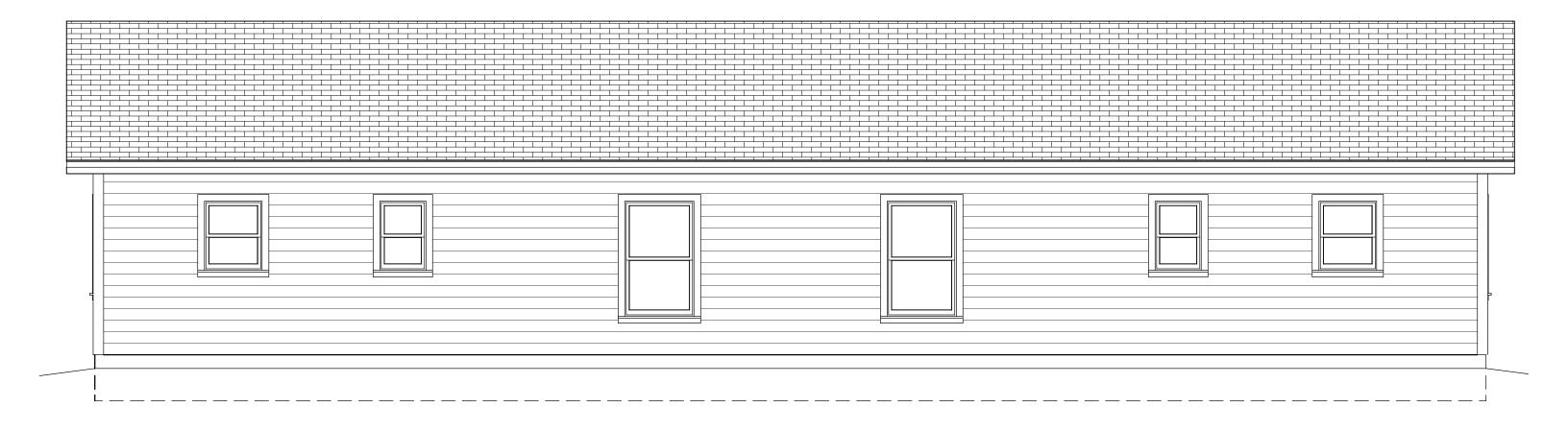
	DATE	BY	
DWN			ı
REV			
			Ī
			Į

SCALE 1/4" = 1'

OR AS NOTED

4-22-15

3



DESIGNED FOR
MICHIGAN FARMWORKER HOUSING

THOM PHILLIPS

60X20 DOUBLE 5 (10) PERSON DUPLEX - LAUNDRY EA 4-22-15

BACK ELEVATION

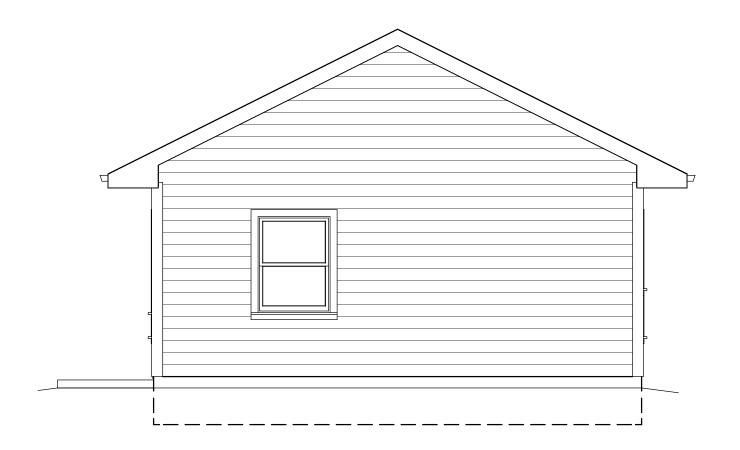
	DATE	BY	
DWN			
REV			
			ļ

SCALE 1/4" = 1'

OR AS NOTED

4-22-15

4



DESIGNED FOR
MICHIGAN FARMWORKER HOUSING

BY

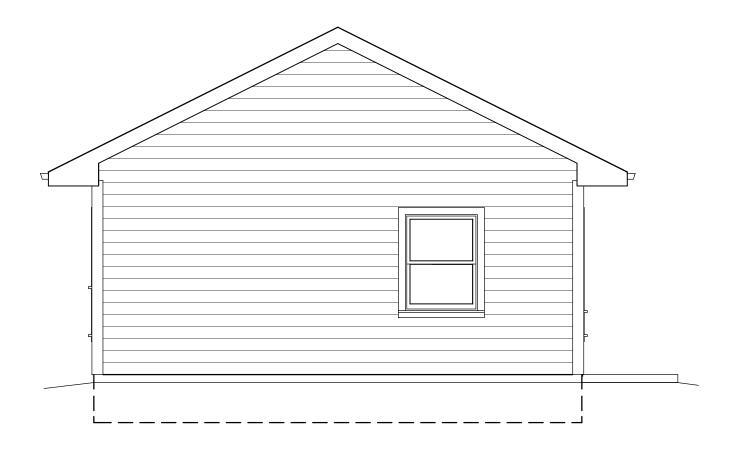
THOM PHILLIPS

60X20 DOUBLE 5 (10) PERSON DUPLEX - LAUNDRY EA 4-22-15 RIGHT ELEVATION

	DATE	BY
DWN		
REV		

OR AS NOTED

4-22-15



DESIGNED FOR
MICHIGAN FARMWORKER HOUSING

BY

THOM PHILLIPS

60X20 DOUBLE 5 (10) PERSON DUPLEX - LAUNDRY EA 4-22-15 LEFT ELEVATION

	DATE	BY
DWN		
REV		

SCALE 1/4" = 1'

OR AS NOTED

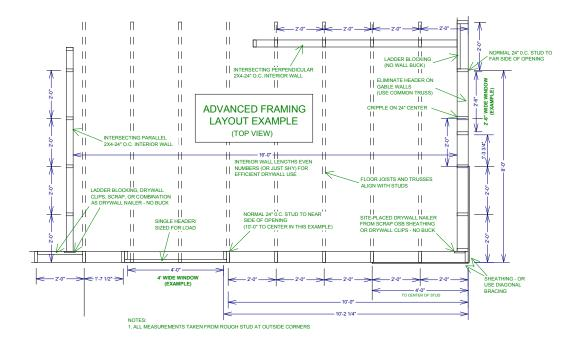
4-22-15



	DOOR SCHEDULE										
NUMBER	LABEL	QTY	FLOOR	MIDTH	HEIGHT	R/0	DESCRIPTION	THICKNESS	COMMENTS		
D01	2468	2	1	28 "	80 "	30"X82 1/2"	HINGED DOOR PO9	1 3/8"			
D02	2868	8	1	32 "	80 "	34"X82 1/2"	HINGED DOOR PO9	1 3/8"			
D03	3068	2	1	36 "	80 "	38"X82 1/2"	EXT. HINGED DOOR E06	1 3/4"			

	MINDOM SCHEDULE										
NUMBER	LABEL	QTY	FLOOR	SIZE	DIMENSIONS	MIDTH	HEIGHT	R/0	EGRESS	DESCRIPTION	COMMENTS
M01	2030DH	2	1	2030DH	24"X36"DH	24 "	36 "	24"X36"		DOUBLE HUNG	
M02	2630DH	2	1	2630DH	30"X36"DH	30 "	36 "	30"X36"		DOUBLE HUNG	
M03	3040DH	4	1	3040DH	36"X48"DH	36 "	48 "	36"X48"		DOUBLE HUNG	
M04	3050DH	6	1	3050DH	36"X60"DH	36 "	60 "	36"X60"		DOUBLE HUNG	

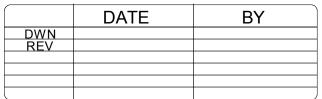
					CABIN	IET SCHEI	DULE			
NUMBER	LABEL	QTY	FL00R	MIDTH	DEPTH	HEIGHT	DESCRIPTION	CODE	MANUFACTURER	COMMENTS
C01	B12L	1	1	12 "	24 "	36 "	BASE CABINET			
C02	B12L	1	1	12 1/8 "	24 "	36 "	BASE CABINET			
<b>C</b> 03	B12R	1	1	12 "	24 "	36 "	BASE CABINET			
C04	B12R	1	1	12 1/8 "	24 "	36 "	BASE CABINET			
C05	B18L	1	1	18 "	24 "	36 "	BASE CABINET			
C06	B18R	1	1	18 "	24 "	36 "	BASE CABINET			
C07	DCW2430L	1	1	24 "	24 "	30 "	CORNER WALL CABINET			
<b>C</b> 08	DCW2430R	1	1	24 "	24 "	30 "	CORNER WALL CABINET			
C09	FHB36L	1	1	36 "	36 "	36 "	CORNER BASE CABINET			
C10	FHB36R	1	1	36 "	36 "	36 "	CORNER BASE CABINET			
C11	SB36	2	1	36 "	24 "	36 "	BASE CABINET			
C12	SB4221	2	1	42 "	21 "	36 "	BASE CABINET			
C13	M1230L	1	1	12 "	12 "	30 "	MALL CABINET			
C14	M1230L	1	1	12 1/8 "	12 "	30 "	MALL CABINET			
C15	M1230R	1	1	12 "	12 "	30 "	MALL CABINET			
C16	M1230R	1	1	12 1/8 "	12 "	30 "	MALL CABINET			
C17	M1830L	1	1	18 "	12 "	30 "	MALL CABINET			
<b>C</b> 18	M1830R	1	1	18 "	12 "	30 "	MALL CABINET			
C19	M2430L	1	1	24 "	12 "	30 "	MALL CABINET			
C20	M2430R	1	1	24 "	12 "	30 "	MALL CABINET			
C21	M3015	2	1	30 "	12 "	15 "	MALL CABINET			
C22	M3615	2	1	36 "	12 "	15 "	MALL CABINET			

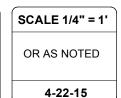




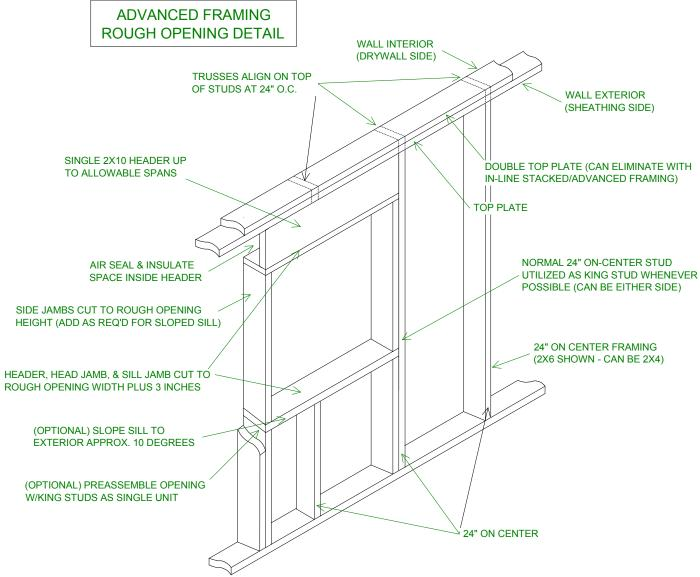
THOM PHILLIPS

60X20 DOUBLE 5 (10) PERSON DUPLEX - LAUNDRY EA 4-22-15 SCHEDULES, FRAMING DETAILS



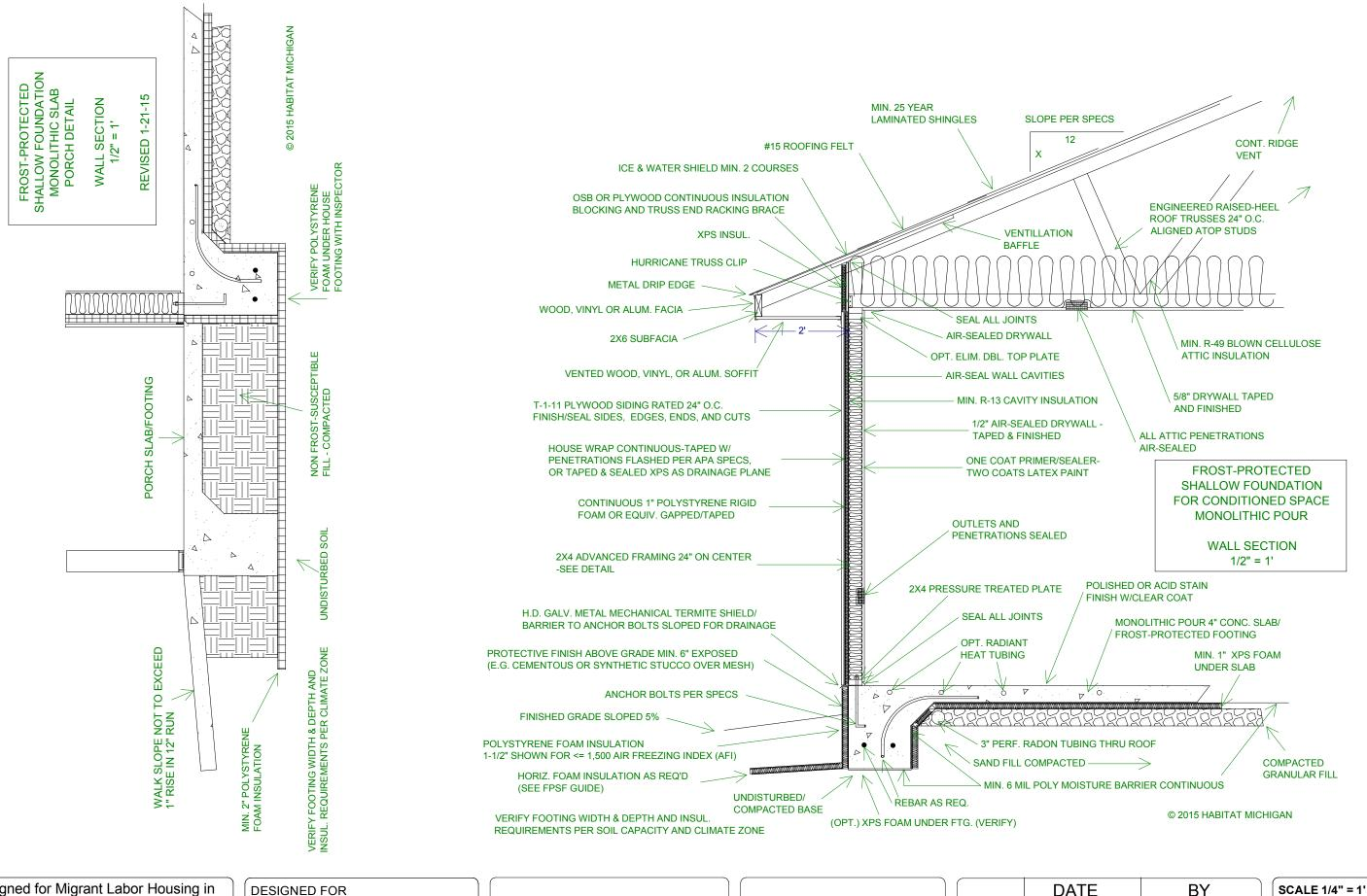






## NOTEO:

- 1. WITH 92-5/8" PRECUT STUDS & DOUBLE TOP PLATE, TOP OF ROUGH OPENING = APPROX. 83-1/4"
- 2. WITH 94-1/8" STUDS AND SINGLE TOP PLATE, USE 2X12 HEADER FOR R. O. TOP HEIGHT OF APPROX. 82-7/8" OR SIZE FOR ACTUAL LOAD \*VERIFY REQUIRMENTS FOR USE OF METAL CONNECTOR PLATES, ETC.
- 3. HEADER MAY BE DOUBLED FOR EXTREME LOADS JOIN TO FIRST HEADER TO MAINTAIN INSULATION SPACE TO INTERIOR
- 4. FOR EXTERIOR DOOR ROUGH OPENING, FUR DOWN AS REQUIRED PER MANUF. SPECS., OR SIZE FOR ACTUAL LOAD
- 5. HEADER CAN BE ELIMINATED ON GABLE WALL FOR OPENINGS UP TO 8' PER CODE WITH USE OF STANDARD TRUSS (VERIFY W/CODE OFFICIALS)



MICHIGAN FARMWORKER HOUSING

THOM PHILLIPS

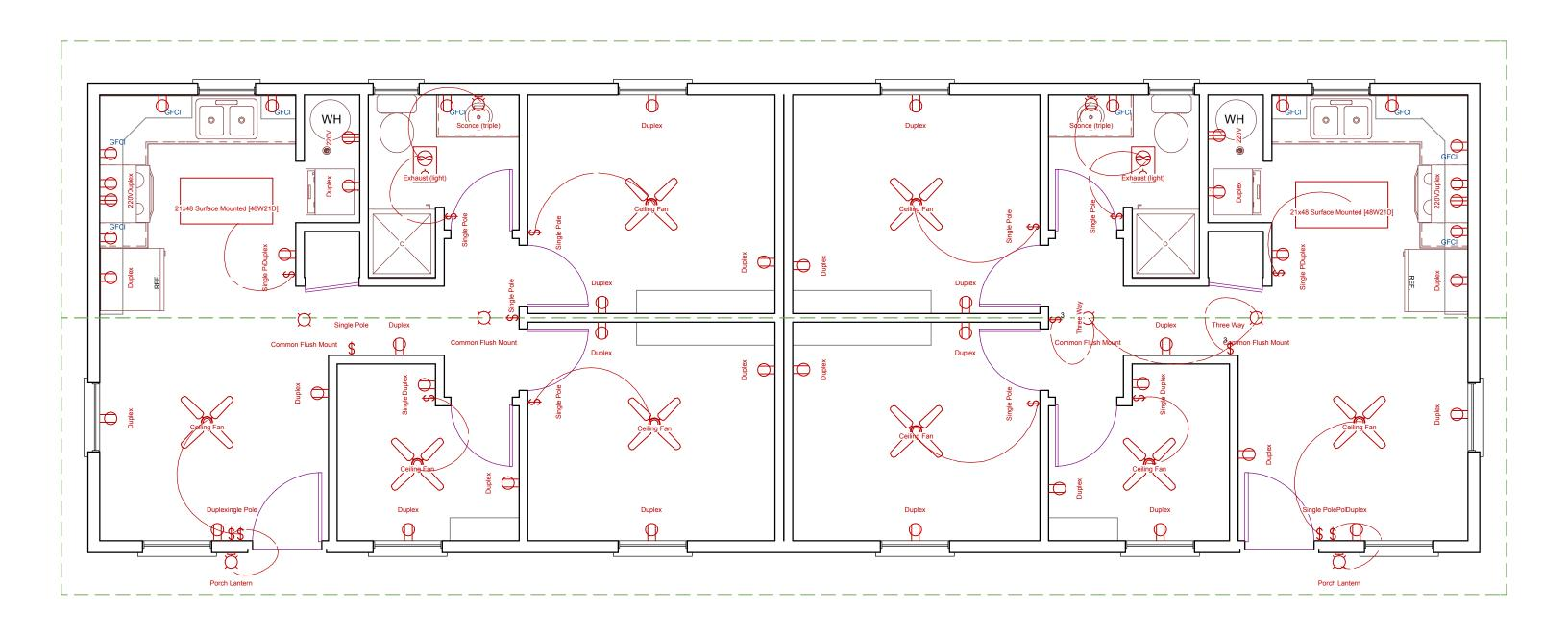
60X20 DOUBLE 5 (10) PERSON DUPLEX - LAUNDRY EA 4-22-15 WALL SECTIONS

	DATE	BY		S
DWN			Ī	
REV				
				,
			İ	
			l	

OR AS NOTED

4-22-15

8



DESIGNED FOR
MICHIGAN FARMWORKER HOUSING

THOM PHILLIPS

60X20 DOUBLE 5 (10) PERSON DUPLEX - LAUNDRY EA 4-22-15 ELECTRICAL LAYOUT

	DATE	BY	(
DWN			
REV			

OR AS NOTED SHEET #

Table 2. Design Values for FPSF Insulation Materials\*

Type of Polystyrene Foam	Type of Insulation	Minimum density (pcf)	Nominal R-value (per inch)	Max. Effective R-value (per inch)		Allowable Bearing Capacity <sup>2</sup> (psf)	Thic	imum kness ches)
1	2	∴3	4	5v:	5h	(6)	7v	7h
				Vertical	Hortzontal		Vertical.	Horizonta
Expanded (EPS)	ш	1.35	4.0	3.27	2.65	85	2.0	3.0
Expanded (EPS)	DX .	1.8	4.2	3.43	2.81	1,200	1.5	2.0
Extruded (XPS)	fV.	1.6	6.0	4.5	4.0	1,200	1.0	1.5
Extruded (XPS)	:V	3.0	5.0	4,5	4.0	4,800	1.0	1.0
Extruded (XPS)	.VI	1.8	5.0	4.5	4.0	1,920	1.0	1.0
Extruded (XPS)	VII	2.2	5.0	4.5	4.0	2,890	1.0	1.0
Extruded (XPS)	х	1,35	5.0	4.5	4.0	ଞ	1.5	2.0

Per ASTM C578, except for effective R-values (shaded column)

## TABLE R403.3(2)— AIR-FREEZING INDEX BY COUNTY

	AIR-FREEZING INDEX							
STATE	1500 or less	2000	2500 3000		3500	4000		
Michigan	Berrien, Branch, Cass, Kalamazoo, Macomb, Ottawa, St. Clair, St. Joseph	not listed	,	Baraga, Dickinson, Iron, Keweenaw, Marquette	Gogebic, Houghton, Ontonagon			

Plans designed for Migrant Labor Housing in Michigan in collaboration with the Michigan Department of Agriculture and Rural Development-Migrant Labor Housing Program and Habitat for Humanity of Michigan.

DESIGNED FOR
MICHIGAN FARMWORKER HOUSING
BY
THOM PHILLIPS

Figure 5. FPSF Simplified Design Parameters - Heated Buildings

60X20 DOUBLE 5 (10) PERSON **DUPLEX - LAUNDRY EA 4-22-15** 

FROST PROTECTED SHALLOW FOUNDATION **DETAILS** 

C

	DATE	BY
DWN REV		
REV		

SCALE 1/4" = 1' OR AS NOTED 4-22-15

SHEET#

Table 3. Minimum Insulation Requirements for FPSFs in Heated Buildings1 - Simplified Method

Air Freezing Index (*F <sub>100</sub> ) <sup>2</sup>	Vertical Insulation R-Value <sup>3,4</sup>	Horizontal Insulation R-Value <sup>3,5</sup>		Horizontal Insulation Dimensions per Figure 5. (in inches)			Minimum Footing Depth (in inches)
		Along Walls	At Corners	Α	В	С	D
≤1,500	4.5	NR	NR	NR	NR	NR	12
2,000	5.6	NR	NR	NR	NR	NR	14
2,500	6.7	1.7	4.9	12	24	40	16
3,000	7.8	6.5	8.6	12	24	40	16
3,500	9.0	8.0	11.2	24	30	60	16
4,000	10.1	10.5	13.1	24	36	60	16
4,500	12.0	12.0	15.0	36	48	80	16

identically designated columns in Table 3.

Drip Cap / Flashing

Protection

12° Max.

D

Granular Base

Horizontal Insulation

(As Reg'd)

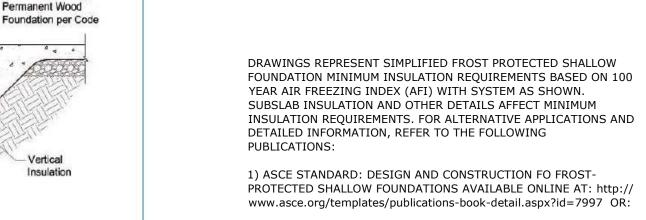
(As reg'd)

Concrete, Masonry, or

Figure 5 contains a section and plan view of the possible insulation locations for FPSFs dependant on climate zone of project. The alphabetical characters in Figure 5 correspond to the

Horizontal Insulation

Foundation Perimeter



2) NAHB RESEARCH CENTER REVISED BUILDER'S GUIDE TO FROST PROTECTED SHALLOW FOUNDATIONS AVAILABLE ONLINE AT: http:// www.toolbase.org/Design-Construction-Guides/Foundations/Design-Guide-Frost-Protected-Shallow-Foundation

- C

Bearing capacity developed for non-cyclic loading conditions at 10% deformation

SELIABCE 32-01 adopted values and lestrictions are referenced. Reprinted with parmission. American Society of Civil Engineers, "Design and Construction of Frest-Protected Shallow Foundations," 2001. http://www.PUBS.ASCE.org

For additional information on envelope detailing and site grading at foundation perimeter see Durability by Design, A Guide for Residential Builders and Designers, NAHB Research Center for PATH. (May 2002.)

Insulation requirements are kin processor against into standards in nearest arrangement of the incident standards. See Appendix IV.

5 see Figure 4 for Air Freezing Index values.

7 insulation materials shall provide the stated minimum R-values under long-term exposure to below ground conclined insulation. Air indicates that insulation is not required.

Vertical Insulation shall be expanded polystyrene insulation or extruded polystyrene insulation Hortzonfal insulation shall be extruded polystyrene insulation. Interpolation between values is permissible.

Interpolation between values a permission.
 Portions of Table 3 reprinted with permission from SEVASCE 32-01, American Society of Civil Engineers, "Design and Construction of Frost-Protected Shallow Foundations," 2001. http://www.PUBS.ASCE.org