

### **Pathlore Learning Management System**

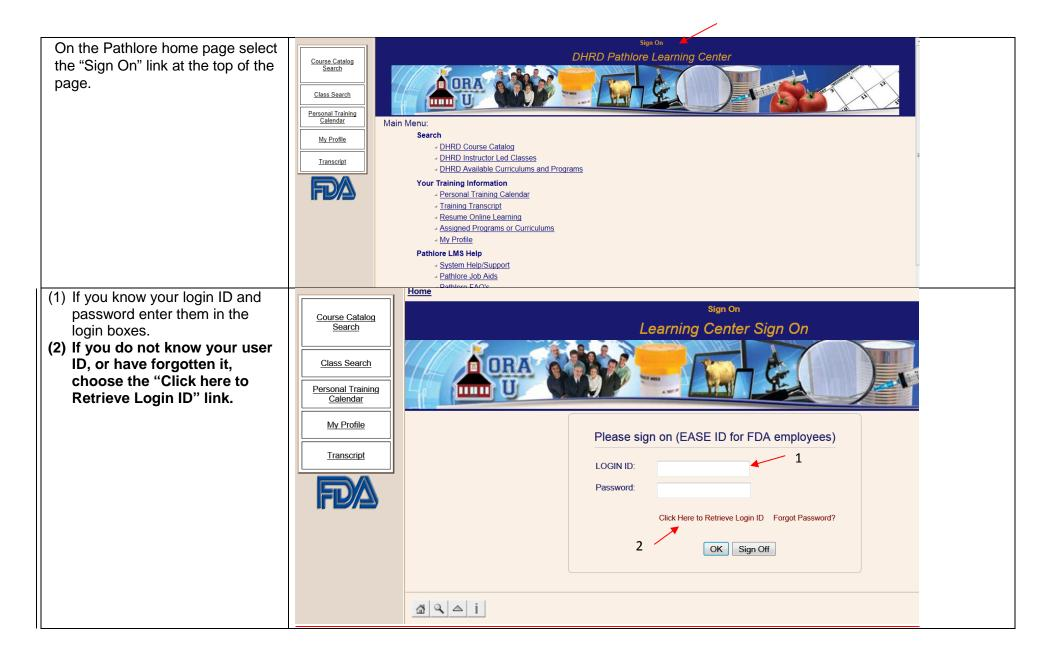
# **Pathlore User Job Aids**

- Logging into Pathlore for the First Time
- Finding your Pathlore User ID
- Resetting Your Forgotten Password
- Searching for Courses/Classes in Pathlore
- <u>Viewing course/class information</u> (Including course description, target audience and announcement.)
- Viewing Transcripts
- Printing Transcripts
- System Help/Support

### Logging into Pathlore for the First Time

Click on the link or copy and paste
it into your Internet browser to go
to Pathlore.

http://orauportal.fda.gov/stc/ora



Enter your email address, and choose "OK". Your login ID will be sent to your email address if it matches the email address in Pathlore.

If you do not receive the email within 15 -20 minutes, please contact the Pathlore Help Desk: appsdesk@fda.hhs.gov or call the Help Desk at 866-807-3742, option 1, then 2.



If your email address is not found you may have a previous email address on file if you have changed organizations. Enter your previous email address to find if it matches our records, otherwise contact our help desk at the number displayed.

If a former email address matches our records but you cannot access it, contact our help desk to update your profile.

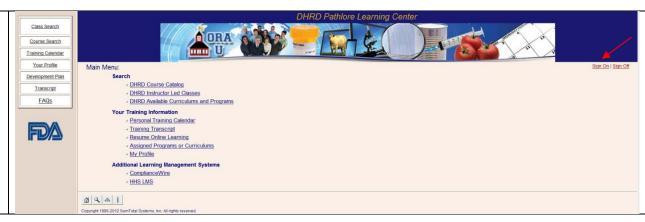


If your email address is found, and you know your User id and password, select "Sign On" to return to the log-in page. Enter your User ID and password then select OK.



### Resetting a forgotten password

Go to the Welcome page, and Select the Sign On link in the upper right corner.



Return to top

On the sign on page select "Forgot Password". Course Catalog Search Learning Center Sign On Class Search Personal Training Calendar My Profile Please sign on (EASE ID for FDA employees) Transcript LOGIN ID: FD/A Click Here to Verify Login ID Forgot Password? OK Sign Off Enter your email address and Login Course Catalog Search ID to recover your password. Your Learning Center Sign On temporary password will be Class Search emailed to the email address in Personal Training your Pathlore profile. My Profile Once you click OK you will see the Please sign on (EASE ID for FDA employees) Transcript password recovery notice; select LOGIN ID: "OK" to return to the logon page. Password: Click Here to Verify Login ID Forgot Password? OK Sign Off **Password Recovery** Your request was successful. Please check your email shortly for a message containing your temporary password. If you do not receive your temporary password within 15 -20 minutes, please contact the OK

Pathlore Help Desk: appsdesk@fda.hhs.gov or call the Help Desk at 866-807-3742, option 1, then 2. Once you receive your temporary password enter your user ID and temporary password then select OK.



After logging in you will be asked to change your password.

Password format requirements are: must be 8 or more characters, and contain at least one upper case, one lower case, and one special character.

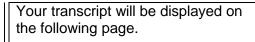


### Return to top

## **Viewing Transcripts**

After logging into Pathlore choose the "Transcript" link in the left menu.





You can also view your training calendar and add self-reported training from this page.



### Return to top

### **Searching for Courses/Classes**

Go to the Pathlore welcome page: http://orauportal.fda.gov/stc/ORA/

You can use the search function **without** logging into Pathlore or after you log in.

To search for courses choose "Course Search" or "DHRD Course Catalog." These options will both take you to the course search page.

\*\* This search will return results containing course description, objectives and general prerequisites.

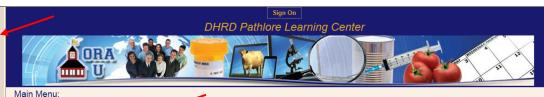
Course Catalog
Search

Class Search

Personal Training
Calendar

My Profile

Transcript



#### iviain ivienu:

#### Search

- DHRD Course Catalog
- DHRD Instructor Led Classes
- DHRD Available Curriculums and Programs

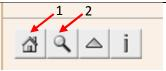
#### Your Training Information

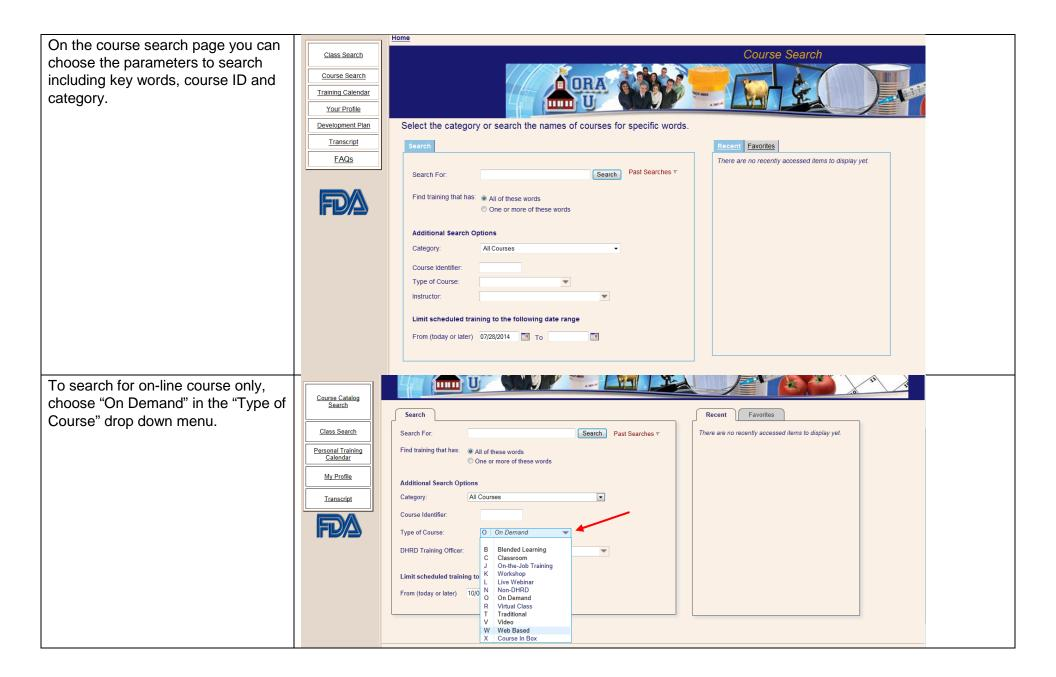
- Personal Training Calendar
- Training Transcript
- → Resume Online Learning
- Assigned Programs or Curriculums
- My Profile

#### Pathlore LMS Help

- System Help/Support
- Pathlore Job Aids

The shortcut buttons at the bottom of the page can also be used to return to the home page (1) or go to the course search page (2).





By clicking the search button, without entering any information, Pathlore will return a list of all courses.

This icon indicates that there is an active class scheduled. If you click on this icon you will be directed to the page with the detailed information about that class.

Course Catalog Search Class Search Personal Training Calendar



Select a course for more information.

⟨ ⇒ Showing Page 1 of 21

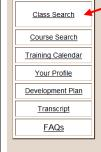
FDA

My Profile

Transcript

Type of Course Course Commodity Area lext Availability PHDV79 A Step-by-Step Approach to Process Validation Web Based On demand Web Based n demand Active Listening Skills Active Pharmaceutical, Pre-Approval and Sterile Inspections Classroom /09/2016 rugs) DG6006L Administrative Key Points for External GDUFA CSO Hires - Session 6 Live Webinar Drugs On demand No classes Laboratory SELECT LB305 Advanced Chromatography Classroom cheduled No classes Advanced Clinical Bioresearch Monitoring Classroom scheduled No classes Advanced Elemental Analysis Classroom Laboratory SELECT SELECT IM212 Advanced Import Investigations Classroom mports Advanced Incident Command System and General Staff – Complex Incidents (ICS-400) mergency Response & Classroom nvestigations SELECT LB403 Advanced Mass Spectrometry Classroom Laboratory 04/11/2016

To search for a specific class, or to view the current schedule choose "Class Search."







#### Main Menu:

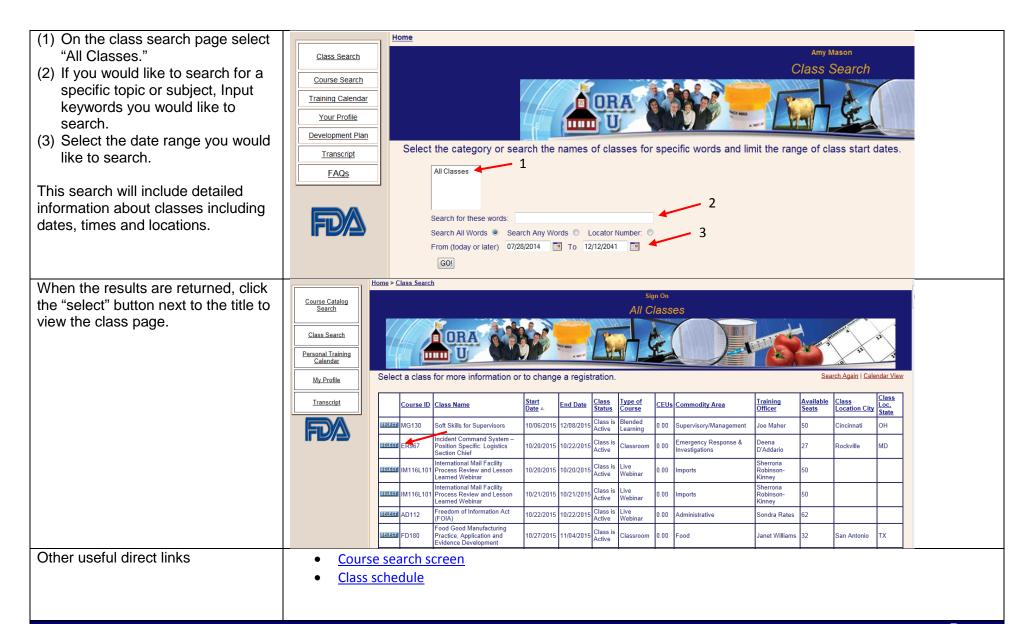
- DHRD Course Catalog
- → DHRD Instructor Led Classes
- DHRD Available Curriculums and Programs

#### **Your Training Information**

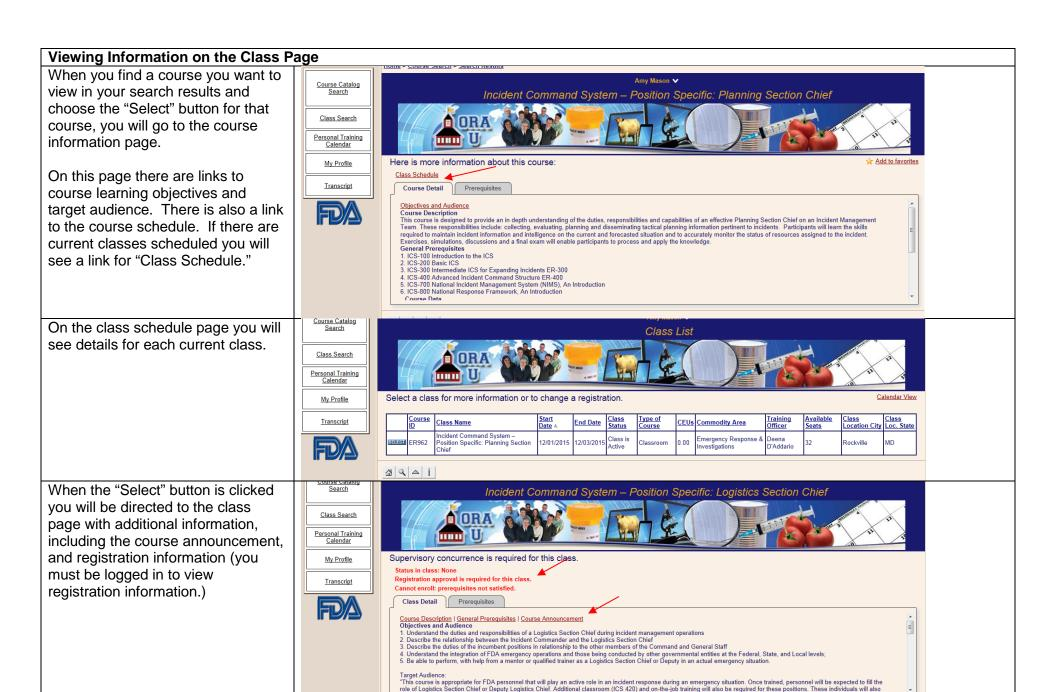
- Personal Training Calendar
- Training Transcript
- Resume Online Learning
- Assigned Programs or Curriculums
- My Profile

### **Additional Learning Management Systems**

- ComplianceWire



Return to top

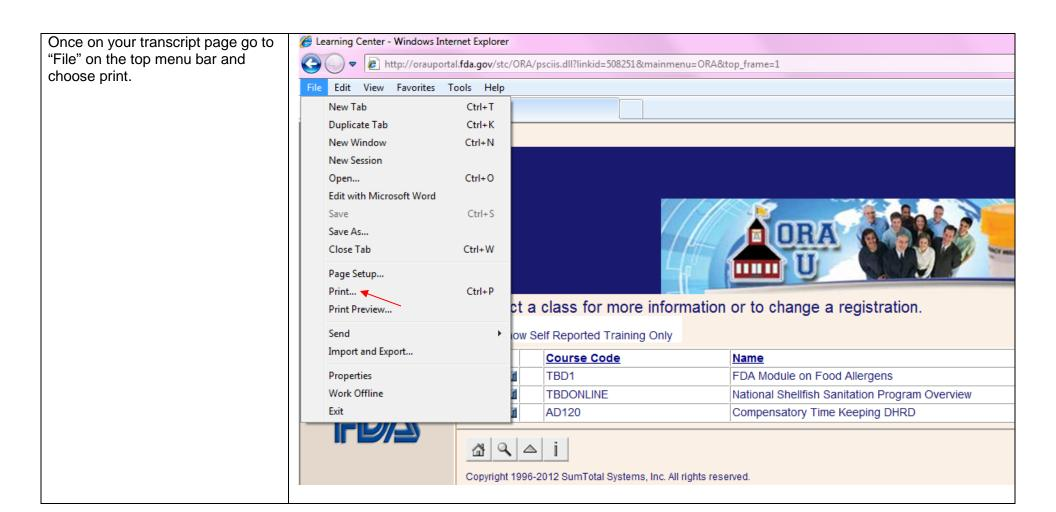


₫ Q △ i

Return to top

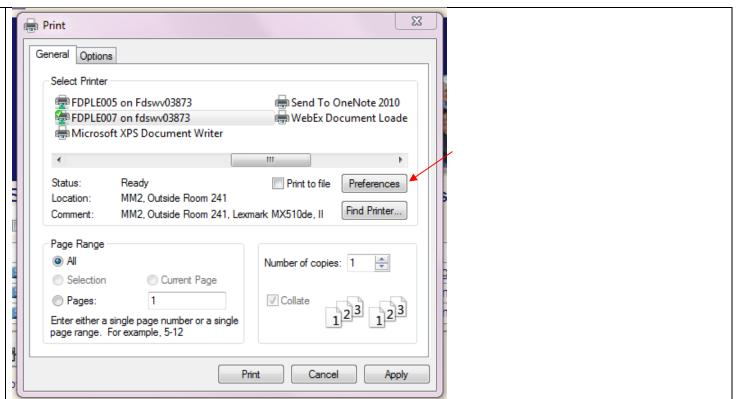


ComplianceWireHHS LMS



To print your transcript you will need to change your printer options to print in landscape format.

To change your printer options choose "Preferences."



Choose the "Layout" tab. (1) This window may look different from the window you see depending upon the type of printer you are using.

Under the layout tab you will see options for "Portrait" and "Landscape," choose the landscape option. (2)

Select "OK." (3)

