











Michigan Lottery Charitable Gaming Division

GARY C. PETERS

Commissioner

MICHAEL G. PETERSEN

Deputy Commissioner Charitable Gaming Division

Annual Report 2006

October 1, 2005 to September 30, 2006

Audit Activity	10
Bingo	5
Bingo Game Locations	6
Bingo Licenses Issued	6
Bingo Statistics, Large	5
Charitable Causes	3
Charity Game Tickets	4
Division Budget	9
Event Training	10
Financial Statistics—All Events	3
Millionaire Party	7
Mission Statement	11
Raffle	8
Regulatory Activity	10
Suppliers	9
Year In Review	2

YEAR IN REVIEW



Gary C. Peters, Commissioner

Competition for the gaming dollar is fierce and no one knows that more than Michigan nonprofit organizations whose funding relies heavily on revenue raised through charitable gaming events. And while there is growth in certain areas of gaming, others continue to decline. The Charitable Gaming Division of the Michigan Lottery, which regulates these activities, encourages nonprofits to take advantage of the more popular forms of gaming in order to maximize their success.

Success in the gaming industry hinges on meeting the needs of the player. Players do not attend an event to spend money simply because they know it will be used for a good cause. Instead, players must be entertained, made to feel comfortable, and treated with respect. If charitable activities do not meet these three needs, they have failed their players.

What will entertain a player depends on a variety of factors including the popularity of the game. Texas Hold'em is a perfect example of a game that has been extremely successful at charitable millionaire parties, due in part to its televised success nationwide.

However, other gaming activities are not as attractive to players. Bingo has been played for decades and became a legal form of gaming in Michigan in 1973. Now, as charitable gaming struggles to compete for the shrinking entertainment dollar, new items must continually be introduced to attract new players. Electronic bingo cards have provided a new element that allows players to play a larger number of cards, thereby increasing their chances of winning. The Michigan progressive jackpot bingo game is a progressive game that is not subject to bingo prize limits. This game must be won in a predetermined number of calls or the prize rolls over.

Beginning in 2007, we will offer further enhancements to help advance the attractiveness of this game. Under the Big Money Bingo game, bingos will have the option of linking their progressive jackpots to other bingos statewide, increasing jackpots to amounts never before available at Michigan charitable bingos. Bingo players in any city, township, or village—whether playing in a small club or a large commercial hall—will play for the same jackpot. Unlike any other charitable game, the vendor of Big Money Bingo will provide advertising to bring awareness to non-traditional bingo players and induce former players back from Indiana and Canada and the numerous casinos located within close proximity to Michigan residents.

In anticipation of expanding its player base, the bingo community is working hard to ensure new players are comfortable and are treated with respect. Halls are holding themselves to a higher standard of cleanliness and service and bingo licensees are retaining workers who are helpful and courteous to all players.

These improvements are an example of the positive efforts being made by our licensees and the Charitable Gaming Division to assist the nonprofit community in Michigan in maximizing its returns. We recognize the important role that they play and are proud to partner with them.



Gary C. Peters

Commissioner

Michael G. Petersen
Deputy Commissioner
Charitable Gaming Division

richael & Beterse



Nonprofit organizations raised over \$74 million this year for their lawful purposes.

CHARITABLE CAUSES

Without the funding derived from charitable gaming activities, many community projects in Michigan would not exist. From this year's charitable gaming events, organizations retained over \$74 million for their lawful purposes. Some of the community projects funded through the use of these proceeds include but are not limited to:

Band Booster Programs	Junior Achievement
Big Brothers/Big Sisters	Leukemia Foundation
Blind Federation	Library Funds
Burn Projects	Little League Baseball
Cancer Research	Local Symphony Orchestras
Catholic Missions & Education	Mental Health Programs
Children & Youth Camps	Preschools and Co-op Nurseries
Crisis Intervention Centers	Public and Private Schools
Cystic Fibrosis Research	Scholarships
Diabetes Research	School Athletic Programs
Disabled Citizen Programs	Senior Citizen Projects
Easter Seals	Soup Kitchens
Fire Department Equipment	Special Olympics
Girl Scout Programs	Veterans Hospitals and Therapy
Historical Societies	Wildlife and Conservation Programs

FINANCIAL STATISTICS—ALL EVENTS

The following statistics are based on figures reported by licensees for events that occurred during FY 2006:

License	Revenue	Prizes	Expenses	Net Profit
Annual Charity Game	\$121,416,791	\$91,607,063	\$13,634,021	\$16,175,707
Special Charity Game	26,527	18,606	3,000	4,921
Large Bingo	218,297,382	162,530,260	34,773,006	20,994,116
Small Bingo	144,720	106,175	6,945	31,600
Special Bingo	1,751,299	966,360	182,094	602,845
Millionaire Party	13,309,642	6,432,321	1,851,321	5,026,000
Large Raffle	62,485,969	24,946,993	5,833,095	31,705,881
Total	\$417,432,330	\$286,607,778	\$56,283,482	\$74,541,070

Financial statistics for charity game tickets and raffle tickets are included with the license under which those tickets were sold.



638 annual charity game ticket licenses were issued.

18 special charity game ticket licenses were issued.



Charity game ticket sales provided nonprofit organizations with over \$30 million in profit this year.

ANNUAL CHARITY GAME TICKET

Qualified organizations that own or lease a location for the primary use of its members may apply for an annual charity game ticket license. The annual charity game ticket license is \$200 for the license year. For this fiscal year, licensees reported the following financial data:

Revenue	\$121,416,791
Prizes	\$91,607,063
Expenses	\$13,634,021
Net Profit	\$16,175,707

SPECIAL CHARITY GAME TICKET

Qualified organizations may apply for a special charity game ticket license. The special charity game ticket license is \$15 per day for up to four consecutive days. For this fiscal year, licensees reported the following financial data:

Revenue	\$26,527
Prizes	\$18,606
Expenses	\$3,000
Net Profit	\$4,921

ALL CHARITY GAME TICKET SALES

Seven license types allow for the sale of charity game tickets. Licensees reported the following financial data for charity game ticket sales:

License	Revenue	Prizes	Expenses	Net Profit
Annual Charity Game	\$121,416,791	\$91,607,063	\$13,634,021	\$16,175,707
Special Charity Game	26,527	18,606	3,000	4,921
Large Bingo	92,375,058	69,198,694	8,943,530	14,232,834
Small Bingo	18,031	14,065	1,662	2,304
Special Bingo	379,104	279,123	37,117	62,864
Millionaire Party	145,184	106,862	17,257	21,065
Large Raffle	50,996	25,094	6,071	19,831
Total	\$214,411,691	\$161,249,507	\$22,642,658	\$30,519,526



Players who enjoy electronic bingo also buy paper cards to keep them busy.



million in gross profit was generated from the Michigan progressive jackpot bingo game.

BINGO

Bingo licenses include large bingo, small bingo, and special bingo. The fee for a large bingo license is \$150, a small bingo license is \$55, and a special bingo license is \$25.

For this fiscal year, bingo licensees reported the following financial data for bingo activity:

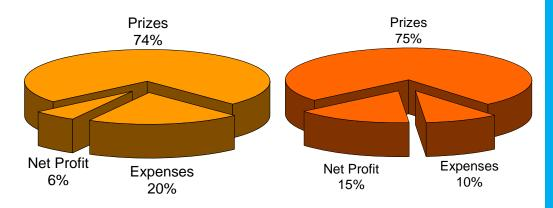
Revenue	\$127,421,208
Prizes	
Expenses	\$25,979,736
Net Profit	\$7,330,559

The 1,048 bingo licensees that sold charity game tickets reported the following financial data for charity game ticket sales:

Revenue	\$92,772,193
Prizes	\$69,491,882
Expenses	\$8,982,309
Net Profit	\$14,298,002

Allocation of Bingo Card Sales

Allocation of CGT Sales



LARGE BINGO STATISTICS

The following statistics are based on figures reported by large bingo licensees for FY 2006: (This does not include small or special bingo games.)

Total attendance	42,711
Average number of players per large bingo occasion	68
Average bingo prizes paid per large bingo occasion	\$1,597





With the upcoming statewide Big Money Bingo game, many hall owners have invested in the appearance of their bingo halls, in the hopes of attracting new players to bingo.



Casino-style carpeting, use of bold colors, and comfortable furnishings create a more classy and exciting atmosphere.



Michigan Lottery
Charitable Gaming Division

BINGO GAME LOCATIONS

Licensed bingo games may be conducted in the licensee's own facility, a related organization's facility, or a licensed hall. All terms of the rental agreement must be approved by and on file with the bureau.

In FY 2006, licensed bingo games operated in facilities as follows:

Own	46%
Related Organization	12%
Licensed Hall	42%

The division licensed 113 halls for use by qualified organizations.



BINGO LICENSES ISSUED

<u>Year</u>	<u>Large</u>	<u>Small</u>	Special	Total	<u>Year</u>	<u>Large</u>	<u>Small</u>	Special	Total
2006	1,150	18	542	1,710	1989	2,204	52	1,215	3,471
2005	1,178	21	571	1,770	1988	2,242	54	1,216	3,512
2004	1,237	24	609	1,870	1987	2,293	53	1,432	3,778
2003	1,273	22	630	1,925	1986	2,363	58	1,377	3,798
2002	1,328	24	646	1,998	1985	2,473	63	1,353	3,889
2001	1,369	26	657	2,052	1984	2,536	66	1,415	4,017
2000	1,432	28	752	2,212	1983	2,480	63	1,311	3,854
1999	1,601	54	814	2,469	1982	2,454	63	1,316	3,833
1998	1,699	54	882	2,635	1981	2,350	70	1,242	3,662
1997	1,790	58	903	2,751	1980	2,219	69	1,294	3,582
1996	1,904	58	1,044	3,006	1979	2,217	35	1,303	3,555
1995	2,014	58	1,118	3,190	1978	2,197	43	1,311	3,551
1994	2,106	63	1,114	3,283	1977	2,154	50	1,234	3,438
1993	2,127	63	1,112	3,302	1976	2,075	53	1,145	3,273
1992	2,203	66	1,193	3,462	1975	1,897	80	1,090	3,067
1991	2,108	59	996	3,163	1974	1,666	101	1,014	2,781
1990	2,294	70	1,157	3,521	1973	1,329	156	575	2,060
									6



Millionaire parties have become the fastest growing form of charitable gaming.



2,132 millionaire party licenses were issued.



Michigan Lottery
Charitable Gaming Division

MILLIONAIRE PARTY

A millionaire party license allows for the awarding of cash or merchandise prizes, the sale of charity game tickets, and the conduct of raffles in conjunction with the event.

A millionaire party can be licensed for up to four consecutive days at \$50 per day.

For this fiscal year, millionaire party licensees reported the following financial data for millionaire party activity:

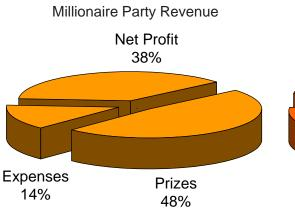
Revenue	\$8,864,080
Cash Redemptions	\$4,601,058
Merchandise Prizes	\$88,304
Expenses	\$1,561,843
Net Profit	\$2,612,875

The 40 millionaire party licensees that sold charity game tickets reported the following financial data for charity game ticket sales:

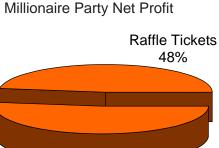
Revenue	\$145,184
Prizes	\$106,862
Expenses	\$17,257
Net Profit	\$21,065

The 595 millionaire party licensees that sold raffle tickets reported the following financial data for raffle ticket sales:

Revenue	\$4,300,378
Prizes	\$1,636,097
Expenses	\$272,221
Net Profit	\$2,392,060



Allocation of Total



Source of Total

MP Games 52%

7

2,902 small raffle licenses were issued.

5,200 large raffle licenses were issued.



Raffles ticket sales yield the highest average margin of profit at 51%.

SMALL RAFFLE

A small raffle license is issued for a raffle drawing when the total value of all prizes awarded on that date will not exceed \$500. A small raffle license can be issued for more than one drawing date.

Small raffle licensees are not required to submit financial statements to the bureau.

LARGE RAFFLE

When the total value of all prizes exceeds \$500, the raffle must be licensed for a fee of \$50 per drawing date. A large raffle license allows for the sale of charity game tickets.

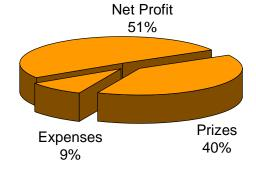
For this fiscal year, large raffle licensees reported the following financial data for raffle ticket sales:

Revenue	\$62,434,973
Prizes	\$24,921,899
Expenses	\$5,827,024
Net Profit	\$31,686,050

The 17 raffle licensees that sold charity game tickets reported the following financial data for charity game ticket sales:

Revenue	\$50,996
Prizes	\$25,094
Expenses	\$6,071
Net Profit	\$19,831

Allocation of Total Large Raffle Revenue







Suppliers grossed over \$10.4 million from the sale and rental of bingo and millionaire party equipment.

SUPPLIERS

Act 382 of the Public Acts of 1972, as amended, requires the licensing of all suppliers of gambling equipment wishing to do business with nonprofit organizations licensed by the bureau. Licensed nonprofit organizations are required to purchase or rent the gambling equipment they use from a licensed supplier at a reasonable rate. Licensed suppliers are required to post a performance bond to sell charity game tickets.

The suppliers annual license fee is \$300. Each supplier is required to file a report of financial activity pertaining to sales or rentals to the licensed organizations.

For FY 2006, licenses were issued to 44 suppliers who reported the following financial data:

Sale and rental of bingo equipment\$	9,787,929
Sale and rental of millionaire party equipment	\$614,547



DIVISION BUDGET

The Charitable Gaming Division is required by law to be self-supporting with license fees and charity game ticket revenue as the only sources of funding. Revenue collected in excess of the division's operating expenses, including the payment of charity game ticket program costs, are turned over to the state's General Fund.

In FY 2006, division gross revenue was \$18,555,713. Gross revenue includes fees from charity game ticket, bingo, millionaire party, raffle, supplier, and hall licenses; charity game ticket sales; and costs recovered from the processing of requests for data under the Michigan Freedom of Information Act.



REGULATORY ACTIVITY

During FY 2006, the following inspections and administrative activities were conducted:

<u>Inspections</u>	Administrative Activities
Bingo2,188	Complaint Investigations 142
Charity Game Ticket 1,250	Violation Notices 181
Millionaire Party444	Warning Notices 473
Raffle 696	Informal Meetings 21
Supplier8	Compliance Meetings 87
Hall154	License Suspensions 58
	License Revocations 1
	License Surrender11
	License Summary Suspensions 0

Charity Games Tribuil Sales. The forms and approximate in a country of a country grant and approximate in a country of a country grant and approximate in a country of a country grant and a country of a country grant and a country of a country grant and a country grant and a country grant and a country grant and a country grant grant

To assist nonprofit organizations in conducting successful events, 198 training meetings were held.

EVENT TRAINING

One of the division's major objectives is to assist nonprofit organizations in conducting licensed events in a successful manner. The division held the following training meetings:

	Training <u>Meetings</u>	Total <u>Attendance</u>
New bingo licenses	76	406
New charity game ticket licenses	23	99
Area training seminars	12	665
Special training meetings	87	737
Total	198	1,907

AUDIT ACTIVITY

During the year, the following audit activities were conducted:

Charity game ticket audits	15
Organization audits	7
Financial statement delinquencies issued	3,910
Financial statements entered	14,777
Record reviews	74





MISSION STATEMENT

- Provide services to the general public in a professional, positive, and efficient manner.
- Ensure that only organizations that qualify in accordance with the statute receive licenses.
- Ensure that licensed gaming events are conducted in a fair and honest manner.
- Ensure that funds received from the general public through licensed gaming events are accounted for and used for the lawful purposes of the organization.

Michigan Lottery
Charitable Gaming Division
P.O. Box 30023
Lansing, MI 48909
517. 335.5780
www.michigan.gov/cg



11