



## 2.0 Environmental Program Development

- 2.1 ENVIRONMENT PROGRAM DEVELOPMENT
- 2.2 DEFINITIONS
- 2.3 <u>ENVIRONMENTAL</u>, <u>LEGAL</u>, <u>AND OTHER</u> <u>REQUIREMENTS</u>
- 2.4 <u>IDENTIFICATION OF ACTIVITIES, PRODUCTS, AND</u> SERVICES
- 2.5 ENVIRONMENTAL ASPECTS AND IMPACTS
- 2.6 SIGNIFICANT IMPACTS
- 2.7 ENVIRONMENTAL OBJECTIVES AND TARGETS
- 2.8 ENVIRONMENTAL PROGRAM PROCEDURE
- 2.9 ENVIRONMENTAL PROGRAM COMPLETION CHECKLIST



## 2.1 Environmental Program Development

## **Keys**



**Establish and** maintain an environmental program and procedures that identify the environmental aspects of activities, products and services, and determine the significant impacts. Develop environmental objectives and targets. [R 324.1505(2)(b)(ii)] An EMS allows you to manage those activities, products or services that interface, interact, influence, or impact in a positive or negative way, the environment. But first you have to identify those activities, products or services, and determine how they interact with and impact the environment. You then develop goals for improved environmental performance and compliance based on your identified environmental impacts. The establishment of procedures to identify environmental impacts and set goals is the Environmental Program.

## Your Environmental Program should establish procedures to:

- 1. Identify *aspects* and potential *impacts* of your activities, products, or services,
- 2. Determine which aspects have significant impacts, and
- 3. Develop *objectives* and *targets* to manage those significant *impacts*.

The Environmental Program helps you set environmental management goals/targets for your EMS. Your goals/targets should support the Environmental Policy that you have developed for your organization. These goals should also include the P2 goals you have set as part of your P2 program (if you have one). At a minimum, you should review your Environmental Program and set new goals each year.

The Environmental Program is the backbone of an EMS. It is the planning element of your EMS that helps you determine what you are going to control and monitor at your facility to reduce your impact on the environment.



## 2.2 Definitions

## **Keys**



Developing aspects and impacts works best if your whole project team is involved in the process.

Objectives and targets should be set by people directly connected to the area of impact.

## What Exactly are Environmental Aspects, Impacts, Objectives, and Targets?

**Environmental Aspects** - elements of your activities, products, processes/equipment, services, by-products, wastes, or anything you do at your facility that can interact with the environment (e.g., air emissions, spills, consumption of fuel). An activity, product or service does not have to be regulated by an agency to be considered an aspect.

**Environmental Impacts** - any change to the environment due to your activities, products or services (e.g., degradation of air quality, depletion of natural resources, contamination of water). These changes can be positive or negative. The significance of an impact is determined by you. As criteria you can use regulatory requirements, legal liability, public risk, hazard/damage potential, costs, frequency, and your ability to control the impact.

**Objective** - an environmental goal that a facility sets to reduce significant impacts leading to improved environmental performance (e.g., develop a recycling/reuse program). P2 Program goals are objectives that should be included.

**Target** - a quantified goal that is scheduled and assigned, or a detailed performance requirement to meet an objective (e.g., reduce fuel consumption by 10% in 12 months).



## 2.3 Environmental, Legal and Other Requirements

A good first step in identifying aspects and impacts is knowing what the legal and business requirements of the Environmental Program are for your facility. These include, but are not limited to:

- all federal requirements,
- all state requirements,
- all local requirements,
- all environmental permits,
- all compliance monitoring and reporting requirements,
- a listing of facility emergency response, spill, and abatement plans.

This EMS focuses on environmental compliance, but you can also include all Occupational Safety and Health Administration (OSHA) requirements such as Process Safety Management, corporate/association requirements (e.g., CMA's Responsible Care®, EMAS), industrial practices or any other area you want covered under your EMS. Requirements may also include company or facility environmental practices, policies or procedures. Identify who is in charge of maintaining these requirements, and the location of the records for your legal requirements.

This EMS requires self auditing of your facility to identify and correct any violations of applicable environmental regulations or other requirements. So a system to continuously check and update your environmental requirements will be part of the EMS. (Self auditing will be developed later in this manual.)

Use Form 2.1 to list your environmental and legal requirements. Or, if you already have these requirements documented in another location, include that as documentation for your EMS.

## **FORM 2.1**

## EMS Environmental, Legal and Other Requirements Company: Date:

- 1. Who is responsible for environmental compliance at your facility? Specify:
  - A. Names;
  - B. Job positions;
  - C. Areas of responsibility for each individual.

<u>Name</u>	Job Position	Responsibility

2. List any environmental or engineering consultants used by your facility and their area(s) of specialty.

Environmental or Engineering Consultants	Area of Specialty

- 3. List any other legal or business requirements under which your facility operates in the table below. These can include the following:
  - Quality systems (QS 9000);
  - Preventative maintenance programs;
  - Pollution prevention;
  - Recycling programs;
  - Process Safety Management or other OSHA/safety programs;
  - Industry specific programs (e.g., CMA's Responsible Care®, EMAS);
  - Corporate policies or operating standards.

Name/Type of Program	Date Initiated	Person Responsible

4. Does your facility have any air, wastewater, storm water, or other related permits issued by the Michigan Department of Environmental Quality (MDEQ), Environmental Protection Agency (EPA), local governments, etc.?

Permits are issued according to regulatory requirements in federal, state, and local laws. They contain conditions and requirements that your facility must follow to remain in compliance with environmental laws. Permits generally have:

- a name or type,
- a permit number, and
- issue/expiration dates.

Some example permits are listed in the following table.

## **Examples:**

Permit Type and No.	Issuing Authority	Issue Date	<b>Expiration Date</b>
National Pollutant Discharge Elimination System (NPDES) permit	MDEQ – Water Bureau (WB)	May 1, 1996	October 1, 2000
NPDES General Permit No. MIR010000, Storm Water from Industrial Activity, (Certificate of Coverage No. MIR80S090)	MDEQ – WB	May 30, 1`996	February 14, 2000
Permit-to-Install No. 483-96	MDEQ – Air Quality Division (AQD)	April 4, 1996	Life of permitted process

Use the blank table on the next page to list the permits for your facility.

## **ENVIRONMENTAL PERMITS**

Permit Type and No.	Issuing Authority	<u>Issue Date</u>	Expiration Date
	l	l	

- 5. Is your facility under any administrative enforcement orders? These are issued due to noncompliance of permit requirements, spills of polluting and hazardous materials, and violations of environmental laws. Administrative enforcement orders contain four main components:
  - Provide notification of a violation of an environmental law.
  - Provide the requirement by law that was violated.
  - Tell what the facility did to violate the law.
  - Require that the violation be corrected by a specified date or provide a corrective action plan to correct the violation by a specified date.

Some examples of administrative enforcement orders are in the following table.

### **Examples:**

Type of Action/Order	Issuing Authority	<u>Issue Date</u>	Required Action
Letter of Violation Written Notification of Rule 901 Violation on August 31, 1998	MDEQ – AQD	September 7, 1998	Determine reason for violation and respond with corrective action by September 17, 1998.
Notice of Noncompliance NNC No. NC01-98-01- 001F	MDEQ – WB	January 3, 1998	Correct non-payment of storm water fees.
Notice of Violation NOV No. NV-01-98-01- 001F	MDEQ – WB	February 23, 1998	Prevent discharge of wastewater to the surface waters of the state.
Consent Order WMD Order No. 111-99	MDEQ – Waste and Hazardous Materials Division (WHMD)	October 29, 1998	Develop work plan and schedule to correct violations of hazardous waste storage, and implement.
Consent Judgment File No. 98-12345-CE	State of Michigan Circuit Court for the 63 <sup>rd</sup> Judicial Circuit	December 5, 1998	Initiate and complete Remedial Action.

Use the blank table on the following page to list any administrative enforcement orders for your facility.

## **ADMINISTRATIVE ENFORCEMENT ORDERS**

Type of Action/Order	Issuing Authority	Issue Date	Required Action

- 6. What environmental reports/documents is your facility required to maintain or submit? Environmental laws can contain conditions requiring spill plans, contingency plans, monitoring of discharges, or remedial activities. These requirements may or may not have to be submitted to the regulating agency but the records must be kept at the facility. Some examples of these reports/documents are listed below and in the following example table.
  - Reports and recordkeeping required by law or permit (e.g., pretreatment monitoring results, Tier I/II, Form R data, Michigan Air Emissions Reporting [MAERS], waste manifests).
  - Monitoring data (stack tests for air emission, etc.).
  - Spill Plans (e.g., Pollution Incident Prevention Plan [PIPP], Spill Prevention Control and Countermeasures [SPCC] Plan), Emergency Response Plans, Risk Management Plans (RMP).
  - Transaction due diligence information, Baseline Environmental Assessments.
  - Environmental communications and reports (correspondence to the MDEQ, remedial activities and investigations, etc.).

### **Examples:**

Type of Report	Requirement/Agency Requiring It	Reporting Cycle/ Renewal Period	Location of Information
MAERS	Air emission reporting/MDEQ – AQD	Annual	Environmental Files
Form R	Chemical Release Reporting/EPA	Annual	Environmental Files
Waste manifests	Disposal of used oil/ MDEQ – WHMD	Per shipment	Environmental Files
Pollution Incident Prevention Plan (PIPP)	Storage of oil and chemicals/ MDEQ – WHMD	Evaluate every three years/Update upon changes in the facility	Environmental Files

Use the blank table on the following page to list any environmental reports and documents that are maintained for your facility.

## **ENVIRONMENTAL REPORTING / DOCUMENTATION**

Type of Report	Requirement/ Agency Requiring It	Reporting Cycle/ Renewal Period	Location of Information

7. List the regulatory agencies (local, state, and federal) that your facility contacts or would contact with questions. (Include the name and telephone number for future reference.)

**For example:** Air permits would be handled by the Michigan Department of Environmental Quality (MDEQ) – Air Quality Division of the district in which a facility is located. Drinking water could be regulated by a local health department and the MDEQ – Water Bureau.

	<u>Name</u>	<u>Agency</u>	<u>Phone</u>
Air:			
Federal			
State			
Local			
Water:			
Federal			
State			
Local			
Colid/Horoxdovia			
Solid/Hazardous Waste:			
Federal			
Tederal			
State			
Local			
Recycling Programs:			
Federal			
State			
Local			
Local			
Others:			



## 2.4 Identification of Activities, Products and Services

## **Keys**



## Sources of Information:

- Employees, past and present,
- Facility process and engineering drawings, both current and historic,
- Phase I's, Phase II's or Baseline Environmental Assessments,
- Local government offices such as tax assessors, building department, etc. for facility information,
- MDEQ, Freedom of Information Act (FOIA) request to the local district to review past and current permits, and all records of reports.

Once you have identified your environmental and legal requirements, you need to look at the activities, products or services that make up your business in order to develop aspects and impacts for your Environmental Program. This is an exercise that is best done by your whole project team.

## What Do You Know About Your Facility?

The most important source of information is your current operating facility and its employees. Take a walk around your facility. What is there now? What processes are actually active? What processes are inactive? Where are your storage areas for incoming materials, and outgoing products and byproducts?

What facility process drawings, engineering design drawings, and facility operations documents do you have? Are they current?

Diagram your business process so that it can be analyzed at different levels of detail. Use the following guidance and examples to help you identify processes at your facility. Start with an overview of your entire operation and break it down into activities, products and services. Think in terms of raw material inputs, energy used and auxiliary support systems, waste streams, and end products.

### PROCESS INFORMATION:

1. Review your manufacturing/production process(es), products and services. You need to understand your facility in order to determine the environmental aspects that may apply. If you have process diagrams or as-built drawings, review them and determine if they are current for your facility. If no process diagrams exist, create simple flow diagrams using the following guidance to help define your process(es).

## **Overview of Process**

- a. Draw a simple flow chart for the whole facility from the introduction of raw materials at the point of entry to your facility to the shipment of finished products and the waste products generated.
- b. Identify raw, final, and waste products in your process.
- c. Identify the equipment used to manufacture the products and their supporting processes. Look especially for watersprays, hoods, paint booths, sumps, dumpsters, storage areas, tanks, and wastewater treatment systems where contaminant discharges are controlled.

## **Example 2.1: Process Analysis**

To help you in the identification process, attached is a simple example of a flow chart with pointers on processes and equipment that need to be identified.

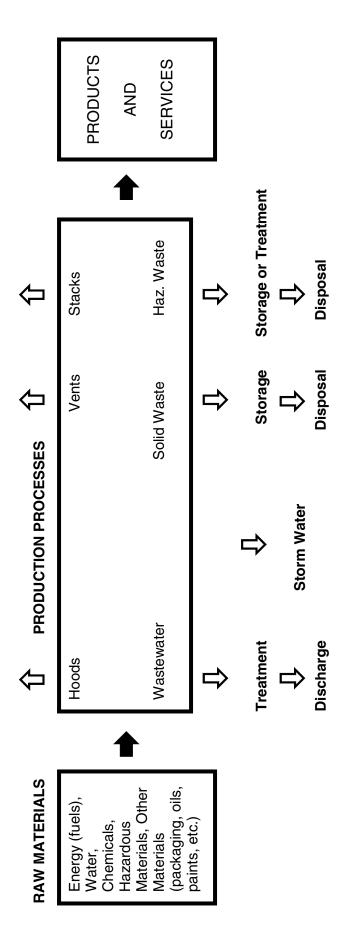
### **Example 2.2: Joseph's Forklift and Hauling Company**

Attached is a flow diagram for an example facility using the above guidance.

Use Form 2.2 and these pointers to create a flow diagram for your whole facility.

# **EXAMPLE 2.1: PROCESS ANALYSIS**

All discharges, emissions, and/or releases to the environment need to be identified: air emissions, wastewater discharges, solid and hazardous waste, etc.



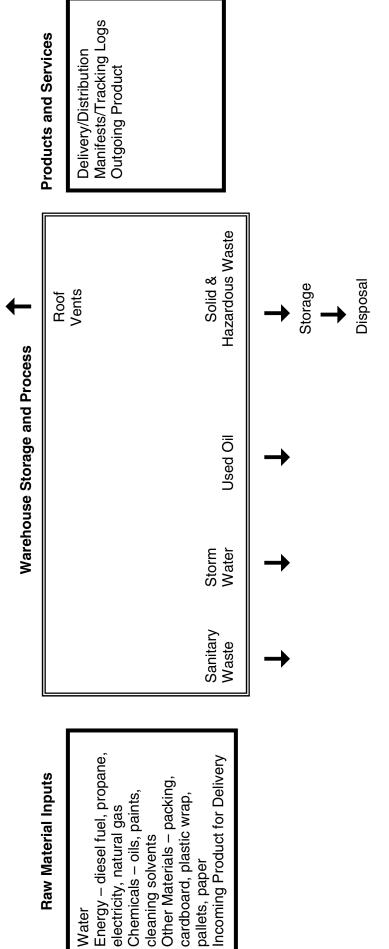
Identify equipment such as electrical transformers and monitoring equipment that may contain regulated materials (e.g., PCBs, radioactive materials). Identify auxiliary service equipment such as air compressors, boilers, cooling towers, HVAC, refrigerators, air handling systems, and heat exchangers.

Identify storage tanks (above and below ground), piping systems for chemicals and fuels, and storm water discharge conduits.

Identify quantities of materials stored on-site, and quantities used and disposed of in a year's time.

# Joseph's Forklift and Hauling Company

## Overview - Activities, Products, and Services



Two transformers are located on-site. They do not contain PCBs.

Two HVAC units with air handling system are located in the warehouse.

One aboveground storage tank located on-site for #2 fuel oil and one underground storage tank is located by maintenance for diesel fuel.

One boiler using #2 fuel oil provides facility heat.

## **FORM 2.2**

## **EMS** Identification of Activities, Products and Services Company: Date:

PROCESS INFORMATION: FACILITY OVERVIEW

### **Process Break Down**

- Look at your process overview. You may need to further break it down into activities, products and services to determine what goes to and what comes from each process.
   Create a box flow chart for each operational unit (activities, product or service). Include the following criteria on each flow chart:
  - a. Draw a simplified production flow diagram from raw materials to finished products for each unit.
  - b. List and show the activities, products and services you are charting.
  - c. List and show the raw material inputs for each unit.
  - d. List and show the wastes from each unit and where the wastes go. (Possible wastes can be containers and packaging, waste streams from production, maintenance activities, and clean-up, etc.).
  - e. Check your overview facility flow chart and make sure to separately chart auxiliary systems that are not directly in the production line. These include storage areas for waste disposal, storage tanks, air compressors, boilers, cooling towers, heating, ventilation and air conditioning, refrigerators, air handling systems, heat exchangers, electrical transformers, and drainage systems that include storm water discharges. Do you generate any wastes that are not on the flow diagrams (e.g., light bulbs, batteries, pesticides, used oil)? If so, describe the wastes.

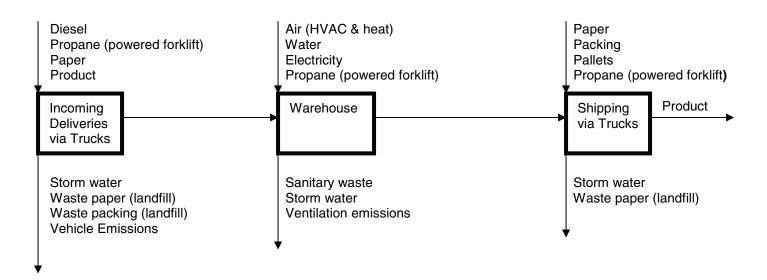
### **Example 2.3: Joseph's Forklift and Hauling Company**

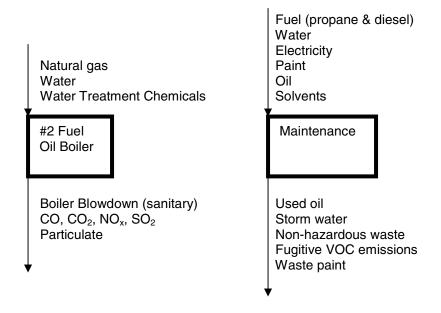
A flow chart for the separate operational units for the example facility is shown.

Use Form 2.3 and these pointers to create a flow diagram for the activities, products and services at your facility.

## Joseph's Forklift and Hauling Company

## Operational Units - Activities, Products, and Services





## **FORM 2.3**

## **EMS** Identification of Activities, Products and Services Company: Date:

## PROCESS INFORMATION: OPERATIONAL UNITS – ACTIVITIES, PRODUCTS, AND SERVICES

<u>SERVICES</u>	

### **BUILDING AND SURROUNDINGS INFORMATION:**

- 3. Take a walk around your facility site and describe the physical setting. Look for environmentally sensitive areas or areas of high population density that your operations and activities could adversely impact. Take into account the following items:
  - a. Describe the buildings, parking areas, and approximate age of your facility.
  - b. Describe the area immediately bordering your facility (e.g., residential, light industry, agricultural).
  - c. Identify distance and direction to the nearest residential populations (closest single residential neighbors and/or closest town or city).
  - d. Is there a recreation/conservation area located nearby (e.g., park, wildlife refuge)?
  - e. Is your facility located near an intermittent stream, drainage channel or ditch, river, or lake (i.e., surface water body)?

In addition, look for unknowns that would have potential environmental impacts (make sure these areas are identified on maps), such as:

- Areas of past materials storage, and areas of stressed vegetation;
- Unidentified pipes and stacks;
- Habitat-sensitive areas (e.g., wetlands, Great Lakes protection areas);
- Mining operations;
- On-site landfills and incinerators; and
- Specialty chemicals and/or waste storage (e.g., pesticides, PCBs, biohazardous waste).

**Tool:** If you have a map of your facility, update it with this information. A U.S. Geological Survey (USGS) map, county plat map or tax assessment maps showing your facility and the surrounding area can also be used. Otherwise, use Form 2.4 to draw your facility and surrounding areas.

## **FORM 2.4**

## EMS Identification of Activities, Products and Services Company: Date:

## **BUILDING AND SURROUNDINGS INFORMATION**



## 2.5 Environmental Aspects and Impacts

## **Keys**



Identify the environmental aspects of activities, products and services over which there is control and determine the significant impacts to the environment. Ensure that the significant impacts are considered in setting environmental objectives. [R 324.1505(2)(b)(ii) (A)]

It is important to have participation from your whole team on this exercise, but if it is not possible to get the whole team together, have everyone develop their own aspect/impact table and combine the tables into one.

Now that you have quantified the legal requirements at your facility and developed flow charts of your facility processes, you are ready to identify how your facility interacts and impacts the environment, either positively or negatively.

- 1. Look at the inputs and outputs for each activity, product and service that you have identified on your flow charts.
- 2. Is there an aspect of these inputs and outputs that interacts or has potential to interact with the environment?
- 3. What is the impact on the environment of the aspects that you have identified?
- 4. List each activity, product and service with it's aspects and impacts in a tabular form.

## **Look for the following Aspects:**

- Use of raw materials, natural resources and energy consumption
- Beneficial reuse of some materials
- Types of air emissions
- Water discharges
- Solid and hazardous waste discharges
- Land use and potential for contamination

On the following page is an example of identification of aspects and impacts for a facility. Activities, products and services can have more than one aspect and impact. Review these examples and use Form 2.5 to identify the aspects and impacts of your activities, products and services.

## Joseph's Forklift and Hauling Company

## **Aspect and Impact Analysis**

Activity/Product/Service	<u>Aspect</u>	<u>Impact</u>
Deliveries	Consumption of diesel and propane	Depletes natural resources and raw materials
	Air emissions from diesel trucks	Degrades air quality
	Air emissions from forklifts	Degrades air quality
	Potential for spills from unloading	Contamination of storm water
	and transfer operations	
	Generation of waste paper and	Depletes natural resources
	packing	
Warehouse Operations	Electrical use	Depletes natural resources
	Ventilation emissions – CO, particulate due to operations	Degrades air quality
	Potential for spills from transfer operations	Contamination of storm water
	Sanitary waste	No control – assuming no hazardous materials are dumped down facility drains
Shipping	Consumption of paper, packing and pellets	Depletes natural resources and raw materials
	Air emissions from forklifts	Degrades air quality
	Potential for spills from loading and transfer operations	Contamination of storm water
Boiler	Consumption of #2 Fuel Oil	Depletes natural resources and raw
		materials
	Potential for spills during filling of #2 Fuel Oil AST	Contamination of soil and groundwater/storm water
	Air emissions of CO, CO <sub>2</sub> , NO <sub>x</sub> , SO <sub>2</sub> , particulate	Degrades air quality
	Water discharges	Adds load to City POTW
	Water treatment chemicals – use and potential for spills	Depletes natural resources and raw materials and potential contamination of water discharges
Maintenance (vehicle and facility)	Release of vapors and potential for spills during vehicle refueling	Degradation of air quality and potential contamination of storm water
	Potential for leaks from UST	Contamination of soil and groundwater/ storm water
_	Use of paint and solvents	Depletes natural resources and raw materials and VOC emissions contribute to degradation of air quality
	Use of oils and potential for oil spills	Depletes natural resources and raw materials. Contamination of soil and groundwater/storm water

Signature: *Chris Joseph* Date: *8/5/98* 

## **FORM 2.5**

## EMS Aspects and Impacts Company: Date:

Activity/Product/Service	<u>Aspect</u>	<u>Impact</u>

 Signature:
 \_\_\_\_\_\_\_



## 2.6 Significant Impacts

**Keys** 



Determine the activities, products or services that have or can have significant impacts on the environment. [R 324.1505(2)(b)(ii) A)]

One current C3
designee identified
243 aspects and
through the use of
criteria narrowed
the focus to 12
aspects that were
identified as
significant.

Your EMS functions to address and control the significant impacts or those impacts that present the highest impact to the environment at your facility. The process of determining the significance of an impact needs to be well defined so it can be duplicated from year to year for your EMS.

Determining the significance of an aspect and impact can be done a number of different ways. A facility can take into account considerations from environmental issues to business issues. First, chose the criteria you are going to use to determine significance.

## **Determination of Significant Impact:**

The following is a list of criteria that can be used to determine significant impact. You may have other qualifiers that you feel are important to use for screening, so add them to the list.

- 1. Use of raw materials and natural resources.
- 2. Emissions to air.
- 3. Releases or discharges to water.
- 4. Subject to environmental regulation or permit.
- 5. Contamination of land and past environmental problems.
- 6. Source of public and/or employee complaints and issues.
- 7. Frequency of occurrence.

Second, on your aspects and impacts table, add the criteria you are going to use to determine significance. Develop a rating system. You can keep it simple and just check the criteria that the impact meets. Those impacts with the most criteria checked are the most significant. Or, you can develop a numerical rating system and assign numbers from the least severe to the most severe impact. The impacts with the highest scores would be the most significant.

On the following pages are examples of some methods to determine significant impacts. Review these examples and use Form 2.6 to identify significant impacts for your activities, products and services.

## Approved by: Chris Joseph

## **EXAMPLE 2.5**

# Joseph's Forklift and Hauling Company

## Aspect and Impact Analysis for Significance

Significant Impact		Z	Z	z		>	z	z	z	>		Z
Frequent Occurrence		×	X	×			×	×				×
Source of Public and/or Employee Complaints and Issues												
Contamination of Land and Past Environmental Problems						×				×		
Subject to Environmental Regulation or Permit						×				×		×
Releases to Water						×				×		
TiA ot anoisaim∃			X	×					×			
Use of Raw Materials and Natural Resources		×					×	×				
<u>Impacts</u>	Depletes natural resources and	raw materials	Degrades air quality	Degrades air quality	Contamination of storm water		Depletes natural resources	Depletes natural resources	Degrades air quality	Contamination of storm water	No control – assuming no hazardous materials are dumped	down facility drains
Aspects	Consumption of diesel and	propane	Air emissions from diesel trucks	Air emissions from forklifts	Potential for spills from	unloading and transfer operations	Generation of waste paper and packing	Electrical use	Ventilation emissions – CO, particulate due to operations	Potential for spills from transfer operations	Sanitary waste	
Activity/Product/ Service	Deliveries							Warehouse Operations				

# Joseph's Forklift and Hauling Company

## Aspect and Impact Analysis for Significance

Significant Impact	:	z	z		Υ		z		>	,	_	٨		,	>
Frequent Occurrence	;	×	X				×			ļ	X	X		;	×
Source of Public and/or Employee Complaints and Issues															
Contamination of Land and Past Environmental Problems					×				×						
Subject to Environmental Regulation or Permit					×				×	;	×	X		;	×
Releases to Water					×				×			X		;	×
TiA of anoissim∃			X							ļ	X				
Use of Raw Materials and Natural Resources	;	×					×							;	×
Impacts	Depletes natural resources and	raw materials	Degrades air quality	Contamination of storm water		Depletes natural resources and	raw materials	Contamination of soil and	groundwater/storm water	Degrades air quality		Adds load to City POTW	Depletes natural resources and raw materials and potential	contamination of water	discharges
Aspects	Consumption of paper, packing	and pellets	Air emissions from forklifts	Potential for spills from loading	and transfer operations	Consumption of #2 Fuel Oil		Potential for spills during filling	of #2 Fuel Oil AST	Air emissions of CO, CO <sub>2</sub> , NO <sub>x</sub> ,	$SO_2$ , particulate	Water discharges	Water treatment chemicals – use and potential for spills		
Activity/Product/ Service	Shipping					Boiler									

Approved by: Chris Joseph

# Joseph's Forklift and Hauling Company

# Aspect and Impact Analysis for Significance

Significant Impact	>	>	>	>
Frequent Occurrence	×			×
Source of Public and/or Employee Complaints and Issues				
Contamination of Land and Past Environmental Problems	×	×		×
Subject to Environmental Regulation or Permit	×	×	×	×
Releases to Water	×	×		×
∃iA ot enoissim	×		×	
Use of Raw Materials and Natural Resources			×	×
<u>Impacts</u>	Degradation of air quality and potential contamination of storm water	Contamination of soil and groundwater/storm water	Depletes natural resources and raw materials and VOC emissions contribute to degradation of air quality	Depletes natural resources and raw materials and contamination of soil and groundwater/storm water
Aspects	Release of vapors and potential for spills during vehicle refueling	Potential for leaks from UST	Use of paint and solvents	Use of oils and potential for oil spills
Activity/Product/ Service	Maintenance (vehicle and facility)			

## Approved by: Chris Joseph

**EXAMPLE 2.6** 

# Joseph's Forklift and Hauling Company

# Aspect and Impact Analysis for Significance

Significant Impact	;	>	>	<b>\</b>		>	Υ	>	_	z	>	Z
<u>IstoT</u>		9	4	4		8	4	,	4	-	8	3
Frequent Occurrence		လ	7	2		0	2	d	7	0	0	2
Source of Public and/or Employee Complaints and Issues												
Contamination of Land and Past Environmental Problems						က					က	
Subject to Environmental Regulation or Permit						ო					က	-
Releases to Water						8					7	
riA of enoiseim∃			7	7						-		
Use of Raw Materials and Natural Resources		က					2	ď	Z			
<u>Impacts</u>	Depletes natural resources	and raw materials	Degrades air quality	Degrades air quality	Contamination of storm water		Depletes natural resources	Depletes natural resources		Degrades air quality	Contamination of storm water	No control – assuming no hazardous materials are dumped down facility drains
Aspects	Consumption of diesel and	propane	Air emissions from diesel trucks	Air emissions from forklifts	Potential for spills from	unloading and transfer operations	Generation of waste paper and packing	Electrical use		Ventilation emissions – CO, particulate due to operations	Potential for spills from transfer operations	Sanitary waste
Activity/Product/ Service	Deliveries							Warehouse	Operations			

Date: August 9, 1999

# Joseph's Forklift and Hauling Company

# Aspect and Impact Analysis for Significance

Significant Impact	;	>	>		Υ	;	>		>		>	>				<b>\</b>
<u>Total</u>	,	4	4		8	,	4		ω		6	9				7
Frequent Occurrence	(	2	0		0	(	2		0		က	7				2
Source of Public and/or Employee Complaints and Issues																
Contamination of Land and Past Environmental Problems					3				က							
Subject to Environmental Regulation or Permit					3				က		က					2
Releases to Water					7				7			7				-
riA of anoisaim∃			7								က	2				
Use of Raw Materials and Natural Resources	(	7				,	N									2
<u>Impacts</u>	Depletes natural resources	and raw materials	Degrades air quality	Contamination of storm water		Depletes natural resources	and raw materials	Contamination of soil and	groundwater/storm water	Degrades air quality		Adds load to City POTW	Depletes natural resources	and raw materials and	potential contamination of	water discharges
Aspects	Consumption of paper, packing	and pellets	Air emissions from forklifts	Potential for spills from loading	and transfer operations	Consumption of #2 Fuel Oil		Potential for spills during filling	of #2 Fuel Oil AST	Air emissions of CO, CO <sub>2</sub> , NO <sub>x</sub> ,	SO <sub>2</sub> , particulate	Water discharges	Water treatment chemicals –	use and potential for spills		
Activity/Product/ Service	Shipping					Boiler										

# Joseph's Forklift and Hauling Company

# Aspect and Impact Analysis for Significance

Significant Impact	;	>	Y			>			Υ
<u>IstoT</u>	9	12	8			7			10
Frequent Occurrence	d	3	0			_			2
Source of Public and/or Employee Complaints and Issues									
Contamination of Land and Past Environmental Problems	C	က	က						2
Subject to Environmental Regulation or Permit	d	က	3			0			7
Releases to Water	ď	2	2						7
riA of anoisaim∃	7	-				8			
Use of Raw Materials and Natural Resources						0			2
Impacts	Degradation of air quality and potential contamination of	storm water	Contamination of soil and groundwater/storm water	Depletes natural resources	emissions contribute to	degradation of air quality	Depletes natural resources and raw materials and	contamination of	groundwater/storm water
Aspects	Release of vapors and potential for spills during vehicle	retueling	Potential for leaks from UST	Use of paint and solvents			Use of oils and potential for oil soills		
Activity/Product/	Maintenance (vehicle and facility)								

0 – No Impact 1 – Minor 2 – Moderate 3 – Serious Scores greater than 4 are considered significant

**FORM 2.6** 

EMS Aspect and Impact Analysis for Significance Company:
Date:

Significant Impact						
						-
						ĺ
Impacts						
트						
						Date:
						╢
octs						
Aspects						
7 <del>.</del>						
Productive						
Activity/Product/ Service						ed by:_
Ac						Approved by:_
		1 1				٩

2 - 34



## 2.7 Environmental Objectives and Targets

## **Keys**



Develop and implement environmental objectives and targets.
[R 324.1505(2)(b)(ii) (B)]

To promote continuous improvement, some of your goals should be of the improve type.

P2 goals from the P2 Program should be included as part of the Objectives and Targets.

Develop objectives and targets to address your significant impacts or any additional impacts you wish to address. Your objectives and targets should support your Environmental Policy. They need to promote continuous improvement, pollution prevention, and environmental compliance, but also should take into account reality (i.e., technical feasibility, economics, legal, time constraints). A goal that costs too much to implement will never happen, nor will a goal that conflicts with your business development. Objectives and targets are best developed by those people that are directly related to that activity or process.

## There are three basic types of objectives and targets:

- 1. **Control** defined by regulations, process requirements or to maintain status.
- 2. **Investigate** look at new ways of doing the same thing in a better manner.
- 3. **Improve** reduction of impact, loading or contribution to the environment by a quantified percent, or substitution of a less hazardous material into a process.

Remember that the objectives define your goal and targets set scheduled, assigned, quantified requirements for your objectives. Assign a responsible person for achieving each target. Make it part of their job to spear head the activities needed to reach a goal. Actual achievement of a target may require commitment and coordination from different departments within an organization such as upper management, accounting, and operations, but one person needs to direct the effort.

On the following pages are examples of objectives and targets for the manual example facility Joseph's Forklift and Hauling Company. Review these examples and use Form 2.7 to develop objectives and targets for you EMS.

# Joseph's Forklift and Hauling Company

## **Objectives and Targets**

			Significant				
Activity/Product/ Service	<u>Aspects</u>	<u>Impacts</u>	<u>Impact</u>	<u>Objective</u>	<u> Target</u>	Timing	Responsibility
Deliveries	Consumption of diesel and propane	Depletes natural resources and raw		Regularly service all vehicles and	Set up automated preventative	Jun-00	Ella Gray
		materials	Υ	forklifts	maintenance program		
	Air emissions from diesel	Degrades air quality		Replace older	Replace one truck	Jun-02	Chris Joseph
	trucks		>	trucks	every two years		
	Air emissions from	Degrades air quality		Replace propane	When rental contract	Jun-01	Vince Roy
	forklifts			powered forklifts	on the current forklifts		
				with electric	comes up for renewal,		
			,	forklifts	switch to electric		
			Υ		torklitts		
	Potential for spills from	Contamination of		Meet all legal	Review and update, if	Ongoing	Jill James
	unloading and transfer	storm water		requirements	necessary, the facility		
	operations		>-		storm water plan		
	Generation of waste	Depletes natural		Start	Recycle 100% of	Jun-01	Jill James
	paper and packing	resources		recycling/reuse	office paper and reuse		
			>	program for facility	50% of packing		
Warehouse	Electrical use	Depletes natural		Investigate and	Reduce electricity use	Jun-00	Vince Roy
Operations		resources	Υ	reduce energy use	by 10%		
	Ventilation emissions –	Degrades air quality					
	CO, particulate due to						
	operations		Z				
	Potential for spills from	Contamination of		Meet all legal	Review and update, if	Ongoing	Jill James
	transfer operations	storm water		requirements	necessary, the facility		
			>		storm water plan		
	Sanitary waste	No control – assuming					
		no hazardous					
		materials are dumped	z				
		down facility drains					

Approved by: Chris Joseph Date: August 9, 1999

# Joseph's Forklift and Hauling Company

## **Objectives and Targets**

			Significant				
Activity/Product/	Aspects	<u>Impacts</u>	<u>Impact</u>	Objective	Target	Timing	Responsibility
Shipping	Consumption of paper, packing and pellets	Depletes natural resources and raw materials	>	Start recycling/reuse program for facility	Recycle 100% of of of office paper and reuse 50% of packing	Jun-01	Jill James
	Air emissions from forklifts	Degrades air quality	>	Replace propane powered forklifts with electric forklifts	When rental contract on the current forklifts comes up for renewal, switch to electric forklifts	Jun-01	Vince Roy
	Potential for spills from loading and transfer operations	Contamination of storm water	>	Meet all legal requirements	Review and update, if necessary, the facility storm water plan	Ongoing	Jill James
Boiler	Consumption of #2 Fuel Oil	Depletes natural resources and raw materials	>	Convert boiler to natural gas	Upgrade and convert old boiler	Jun-03	Chris Joseph
	Potential for spills during filling of #2 Fuel Oil AST	Contamination of soil and groundwater/storm water	>	Meet all legal requirements	Review and update, if necessary, the facility storm water plan	Ongoing	Jill James
	Air emissions of CO, CO <sub>2</sub> , NO <sub>x</sub> , SO <sub>2</sub> , particulate	Degrades air quality	>	Convert boiler to natural gas	Upgrade and convert old boiler	Jun-03	Ella Gray
	Water discharges	Adds load to City POTW	<b>&gt;</b>	Meet all legal requirements	Meet all discharge limits required by the city	Ongoing	Vince Roy
	Water treatment chemicals – use and potential for spills	Depletes natural resources and raw materials and potential contamination of water discharges	<b>&gt;</b>	Meet all legal requirements	Meet all discharge limits required by the city. Review and update, if necessary, the facility storm water plan	Ongoing	Ella Gray (Jill James)

Approved by: Chris Joseph

Date: August 9, 1999

# Joseph's Forklift and Hauling Company

## **Objectives and Targets**

			Significant				
Activity/Product/ Service	<u>Aspects</u>	<u>Impacts</u>	<u>Impact</u>	<u>Objective</u>	<u>Target</u>	Timing	Responsibility
Maintenance (vehicle and facility)	Release of vapors and potential for spills during	Degradation of air quality and potential		Remove UST for legal reasons	Pursue contract with local gas station for	Jun-01	Chris Joseph
	vehicle refueling	contamination of storm water	>		vehicle refueling		
	Potential for leaks from	Contamination of soil		Remove UST for	Pursue contract with	Jun-01	Chris Joseph
	UST	and		legal reasons	local gas station for		
		groundwater/storm	>		vehicle refueling		
	المن بمنامه بالم	Water Doploto poting	-	Direction of Con-	طميط عن من من المحال	2	
	Use of paint and	Depletes Hatural		ssai io asn ansinu	reduce use of filgin	- O-Linc	Fila Glay
	solvents	resources and raw		volatile paints and	VOC paints by 25%		
		materials and VOC		replacement of			
		emissions contribute to		solvents			
		degradation of air					
		quality	>				
	Use of oils and potential	Depletes natural		Look into oil	Recycle 50% of oil for	Jun-01	Joe Crane
	for oil spills	resources and raw		recycling options	reuse on-site. Review		
		materials and		and meet all legal	and update, if		
		contamination of soil		requirements	necessary, facility		
		and			SPCC plan		
		groundwater/storm					
		water	<b>\</b>				

Date: August 9, 1999

Approved by: Chris Joseph

## 2 - 39

Approved by: \_

**FORM 2.7** 

## EMS Objectives and Targets Company: Date:

Responsibility								
Timing								
Target								
Objective								
Significant Impact								
<u>Impacts</u>								
Aspects								
Activity/Product/ Service								



## 2.8 Environmental Program Procedure

## **Keys**



## Environmental Program:

- Document procedures to identify aspects and impacts.
- Document criteria used to determine significant impacts.
- Document development of objectives and targets.
- Include
   assignment of
   responsibility for
   objectives and
   targets.

Now that you have identified your aspects and impacts, and developed objectives and targets, document how you did it. In other words, write down the procedure you used to set up your environmental program. Make sure to list all the criteria used to screen for aspects and significant impacts. You will want to use the same criteria next year when you redefine objectives and targets for your EMS. Or, you may find as you operate your EMS that you want to expand the list of criteria you used.

On the following page is an example procedure for Joseph's Forklift and Hauling Company's Environmental Program Development. Review this example and develop your procedure now according to your facility documentation practices.

## Joseph's Forklift and Hauling Company

## EMS Procedure No. EMS-1 Environmental Program Development

### I. Purpose

This procedure is to establish and maintain an environmental program that identifies the environmental aspects of Joseph's Forklift and Hauling Company's activities, products and services that have significant impact, and to develop objectives and targets for the significant impacts.

### II. Scope

This procedure will be used to analyze activities, products and services for environmental aspects, and to establish parameters for determining significant impacts. Based on the significant impacts, objectives and targets will be developed that support Joseph's Forklift and Hauling Company's Environmental Policy. Objectives and targets will promote continuous improvement, pollution prevention, and environmental compliance.

A multifunctional team will participate in the identification of aspects and impacts. Objectives and targets will be developed by those personnel that are directly related to the activity, product or service that has a significant impact.

### III. Definitions

**Environmental Aspects** – elements of a facility's activities, products, processes/equipment, services, by-products, wastes, etc. that can interact with the environment. An activity, product or service does not have to be regulated by an agency to be considered an aspect.

**Environmental Impacts** – any change to the environment due to a facility's activities, products or services. These changes can be positive or negative. The significance of an impact is determined by the facility. Criteria for evaluation of significant impacts can be regulatory requirements, legal liability, public risk, hazard/damage potential, costs, frequency, and ability to control the impact.

**Objective** – an environmental goal that a facility sets to reduce significant impacts leading to improved environmental performance.

**Target** – a quantified goal that is scheduled or assigned, or a detailed performance requirement to meet an objective.

### IV. Procedures

Aspects will be determined by screening activities, products and services for inputs and outputs that interact with the environment. Raw material inputs, energy consumption, auxiliary support systems, waste streams, and end products will be considered. The screening will be done by a multifunctional project team. Activities, products and services will be applied to flow charts for screening purposes.

Some of the aspects that will be looked at include:

- Use of raw materials, natural resources and energy consumption.
- Types of air emissions.
- Water discharges.
- Solid and hazardous waste discharges.
- Land use and potential for contamination.

The aspects and their environmental impact will be tabulated for evaluation.

The following list of criteria will be used to determine the significance of the impacts:

- Use of raw materials and natural resources.
- Emissions to air.
- Releases to water.
- Subject to environmental regulation or permit.
- Contamination of land and past environmental problems.
- Source of public and/or employee complaints and issues.
- Frequency of occurrence.

The criteria used to determine significant impacts will be added to the aspects and impacts table. The following rating system will be used to develop a score for each impact.

- 0 no impact
- 1 minor
- 2 moderate
- 3 serious

Those impacts with the highest scores will be considered the most significant. Develop objectives and targets for the significant impacts. Objectives and targets should support the environmental policy and promote continuous improvement, pollution prevention and environmental compliance.

### IV. Updates and Reviews

Aspects and impacts will be reviewed and updated annually, or upon the addition/modification of an activity, product or service.

Objectives and targets will be reviewed annually and updated if necessary.

Any changes in the criteria to determine aspects and significant impacts shall be added to this procedure.

## **Responsibilities**

The EMS manager will work in conjunction with the EMS project team and all facility employees in the development of aspects, impacts, objectives, and targets.

Final review and approval of objectives and targets will be made by facility management (e.g., President, Operations/Shipping/Warehouse Manager). Management will sign off on all approved objectives and targets.

### V. Related Documentation

A listing of the identified aspects and impacts will be documented and maintained on file by the EMS manager.

A listing of approved objectives and targets will be documented and maintained on file by the EMS manager and made available to employees.

Written by: Jill James Date: August 26, 1999

Approved/Issued by: Chris Joseph Date: August 30, 1999

Issue Date: 8-30-99 Version #: 1



## 2.9 Environmental Program Completion Checklist

### **Check Box** 1. Have you identified aspects? Have you identified impacts? 2. Have you set objectives and targets for your 3. significant impacts? Have you included goals from your P2 Program in 4. your objectives and targets? Do your targets support your Environmental 5. Policy? Have you documented or written a procedure for 6. the method you used to develop your **Environmental Program?**