Michigan Occupational Injury and Illness Case and Demographic Data 2019

50,500 injuries and illnesses that required days away from work* beyond the day of the incident were reported in private industry workplaces during 2019.

MICHIGAN DEPARTMENT OF LABOR AND ECONOMIC OPPORTUNITY,
MICHIGAN OCCUPATIONAL SAFETY AND HEALTH ADMINISTRATION
TECHNICAL SERVICES DIVISION,

MANAGEMENT INFORMATION SYSTEMS SECTION
[FEBRUARY 2021]

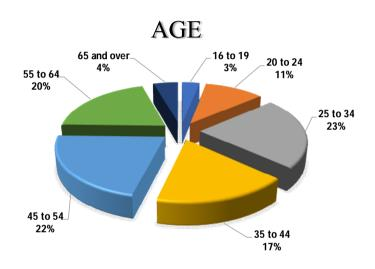
LOST WORKTIME INJURIES AND ILLNESSES: CHARACTERISTICS AND RESULTING TIME AWAY FROM WORK MICHIGAN 2019

This publication contains Case and Demographic data reported on the Survey of Occupational Injuries and Illnesses. This survey is conducted by the Bureau of Labor Statistics (BLS), U.S. Department of Labor, in cooperation with the Department of Labor and Economic Opportunity, Michigan Occupational Safety and Health Administration (MIOSHA), Technical Services Division, Management Information Systems Section.

During 2019, a total of 43,100 injuries and illnesses that required days away from work* beyond the day of the incident were reported in private industry workplaces in Michigan. Nationally, there were a total of 888,220 reported.

The following charts give specific details regarding data collected by age, length of service, nature, part of body, source, and event. There is also a chart showing the occupations with the most injuries and illnesses.

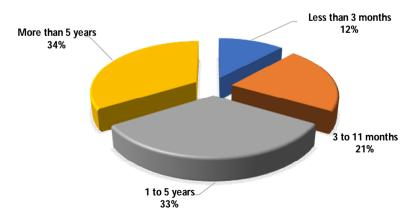
WORKER CHARACTERISTICS HIGHLIGHTS



Workers between the ages of 25-34 accounted for the highest percentage of the total injury and illness cases during 2019.

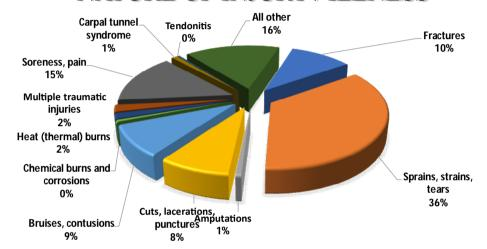
LENGTH OF SERVICE

34% Of the injury and illness cases involved workers who had been on the job for more than five years.



CASE **CHARACTERISTICS**

NATURE OF INJURY / ILLNESS

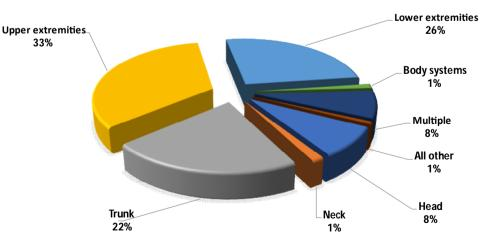


33%

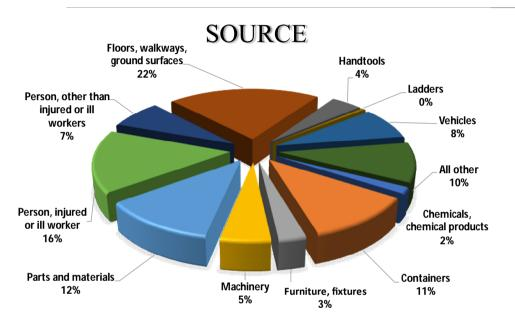
Sprains, strains, tears made up over 36% of all nonfatal occupational injuries and illnesses in 2019.

PART OF BODY

Upper extremities was reported in 35% of the injury and illness cases during 2019.



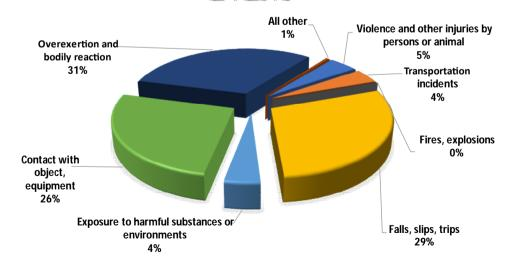
CASE CHARACTERISTICS (Continued)



Floors, walkways, ground surfaces contributed to 22% of the occupational injuries and illnesses during 2019.

EVENT

The event of Overexertion and bodily reaction was the leading category involved in 31% of the nonfatal occupational injuries and illness during 2019.



Occupations with the Most Injuries and Illnesses with Days Away From Work (DAFW), Michigan Private Industry, 2019

