# 2020


# Michigan Annual

# Drunk Driving Audit



Assembled and Distributed by Michigan Department of State Police Criminal Justice Information Center

July 1, 2021







The 2020 Michigan Annual Drunk Driving Audit provides detailed information concerning traffic fatalities and injuries, as well as arrest activities that are part of ongoing efforts to reduce drunk driving in our state. Alcohol and drug-related fatal crashes remain a significant traffic safety issue, with approximately 41.8 percent of the total fatal crashes involving alcohol and drugs.


The crash data displayed for each county are 2020 traffic crash statistics. The Michigan Department of State Police, Criminal Justice Information Center (CJIC), maintains the state's central repository for all crash data collected in Michigan. The crash data is housed in the Traffic Crash Reporting System and the Michigan Annual Drunk Driving Audit is created using this data.

A reportable crash in Michigan is defined as: a motor vehicle that is in transport on the roadway that results in death, injury, or property damage of \$1,000 or more. In addition, a crash is reported for any snowmobile or off-road vehicle with damage of \$100 or more, whether on the roadway or off the roadway.

The Michigan Annual Drunk Driving Audit was compiled with information and data provided by the Michigan Department of State Police, along with the Michigan Department of State, and the Michigan Department of Transportation. We appreciate the teamwork, assistance, and dedication of each of these departments in helping to make Michigan's roads safe. We look forward to our continued partnership. Questions regarding Section I (Traffic Crash and Arrest Data) should be directed to the Michigan Department of State Police, CJIC, Traffic Crash Reporting Unit at 517-241-1699. Questions regarding Section II (Conviction Disposition Data) should be directed to the Michigan Department of State at 517-322-1598.

As you review this report, please feel free to contact the Traffic Crash Reporting Unit at 517-241-1699 with any suggestions and ideas.

Col. Joseph M. Gasper, Director Michigan Department of State Police



#### **AUTHORITY**

This report is produced by the Michigan Department of State Police (MSP) in compliance with the Michigan Vehicle Code (MCL 257.625) which requires the department to compile statistical information on the items listed in the law under Section 625i(1)(a-j). These items are further required to be reported by each individual county. For the purposes of meeting this requirement, separate pages are provided for each of Michigan's 83 counties, as well as a separate page for statewide totals (County #99).

In Section II of this publication, the Michigan Department of State (MDOS) provides conviction data outlined in Section 625i(2)(a-h). Data across the top of the county page contains the following:

- 1. Year for which data applies.
- 2. County name.
- 3. Miles of road in the county. \*
- 4. Population of the county.
- 5. Total vehicle miles traveled in the county. \*

\*Source: Michigan Department of Transportation (latest available data on file is from 2019)

#### **SECTION I**

Data collected and produced by the MSP to include:

Traffic Crash and Arrest Data by County, Page 11
County Rankings by Total Crashes, Page 187
County Rankings by Alcohol/Drug Arrests, Page 189
County Rankings by Alcohol Involved Crashes, Page 191
County Rankings by Alcohol Involved Fatal Crashes, Page 193

#### **SECTION II**

Data collected and produced by the MDOS to include:

Conviction Disposition Data, Page 195
Interpretation Guide, Page 197
Michigan Judiciary Guide, Page 201
Conviction Disposition Summary by Court, Page 225
Implied Consent Suspensions, Page 539
Alcohol Audit County Summary, Page 540
Alcohol Immobilization Report, Page 544
Vehicle Forfeiture Report, Page 549
Immobilization Report for 904 Suspensions, Page 550
Sanctions Taken by the Secretary of State, Page 553

#### TRAFFIC CRASH DATA

The traffic crash data is a product of the Michigan Traffic Crash Reporting System. State statute requires all law enforcement agencies in Michigan to report traffic crashes to the Director of the MSP on a uniform report form making it possible to summarize the following:

- 1. Total number of personal injury crashes in the county.
- 2. Number of persons injured in traffic crashes in the county.
- 3. Total alcohol and/or drug-involved personal injury crashes in the county.
- 4. Number of persons injured in alcohol and/or drug-involved crashes in the county.
- 5. Number of alcohol and/or drug-involved personal injury crashes that occurred per 100 miles of roadway in the county.
- 6. Number of persons injured in alcohol and/or drug-involved crashes per 100 miles of roadway in the county.
- 7. Number of alcohol and/or drug-involved personal injury crashes that occurred in the county per 10,000 population.
- 8. Number of persons injured in alcohol and/or drug-involved crashes per 10,000 population in the county.

#### **ARREST DATA**

- 625f Implied Consent Suspensions indicates cases where a driver was arrested, refused to submit to a
  chemical test and, consequently, had his/her driver license suspended. This information is obtained from
  Michigan Department of State driver records.
- 625(1)(a)(b)(c) OUIL indicates the combined total of arrests for Operating a vehicle while Under the Influence of Liquor (OUIL), Unlawful Bodily Alcohol Content (UBAC), and Operating a vehicle while Under the Influence of Drugs (OUID), and High Blood Alcohol Content (BAC).
- 625(3) Impaired indicates arrests for the lesser violation of Operating While Impaired (OWI).
- 625(4) OWPD or OUIL/OWI Death indicates arrests for Operating With the Presence of Drugs (OWPD) or OUIL/OWI at a crash where a person was killed.
- 625(5) OUIL/OWI Injury indicates arrests for OUIL/OWI at a crash where a person was seriously injured.
- **625(6) Zero Tolerance** indicates arrests of persons under 21 years of age that had any BAC (beginning November 1, 1994).
- **625(7) Child Endangerment** indicates arrests of persons for operating a vehicle, under the influence of alcohol or drugs, while another person who is less than 16 years of age is occupying the vehicle.
- 625(8) OWPD indicates arrests for OWPD at a crash where a person was killed or seriously injured.
- **625m CDL Driver .04** indicates arrests for OUIL of commercial vehicle drivers (persons with a Commercial Driver License) who had a BAC of 0.04g to 0.07g (beginning January 1, 1993).

#### MICHIGAN STATEWIDE BREATH TESTING PROGRAM


The Michigan Statewide Breath Testing Program compiles breath and blood test results provided by law enforcement at the time of arrest. This information is entered into the Breathalyzer database and managed by the MSP. Each county report contains totals by the arresting agency, instrument number, breath and blood totals by BAC range, and refusals.

# COMPARISON OF DATA TO MICHIGAN INCIDENT CRIME REPORTING (MICR) DATA

The reader is cautioned **not** to compare Arrest Data (Section I) of this Michigan *Annual Drunk Driving Audit* with other seemingly similar arrest data such as that reported by the MSP, CJIC, in its annual *Crime in Michigan*. **The sources of data are not the same.** The Michigan *Annual Drunk Driving Audit* is based on Breathalyzer reports submitted by law enforcement officers at the time of a drunk driving arrest. The *Crime in Michigan* is based on Incident Report forms submitted by law enforcement.


The Conviction Disposition Summary is assembled and reported by the Michigan Department of State and appears as Section II of this report.

See Section II for dispositions by judge.



# **Section I**

Traffic Crash and Arrest Data



2020 Michigan Annual Drunk Driving Audit	Alcona	(County #01)
Pursuant to MCL 257.625	Miles of Road in This County (2019):	885
Data on file as of 04/26/2021	Vehicle Miles Traveled (2019):	122,088,421
	County Population (2019):	10.405

	INJURY CRASHES									
		Both								
		Only	Only	Alcohol	&					
		Alcohol	Drugs	& Drugs	No Drugs					
	Total	Involved	Involved	Involved	Involved					
Total Injury	50	7	1	1	41					
Per 10M Vehicle Miles	4.10	0.57	0.08	0.08	3.36					
Per 100 Miles of Road	5.65	0.79	0.11	0.11	4.63					
Per 10K Population	48.05	6.73	0.96	0.96	39.40					

	PERSONS INJURED								
		Both No							
		Only	Only	Alcohol	&				
		Alcohol	Drugs	& Drugs	No Drugs				
	Total	Involved	Involved	Involved	Involved				
Total Injury	61	8	1	1	51				
Per 10M Vehicle Miles	5.00	0.66	0.08	0.08	4.18				
Per 100 Miles of Road	6.90	0.90	0.11	0.11	5.77				
Per 10K Population	58.63	7.69	0.96	0.96	49.01				

#### 625i (1b) Total Fatal Crashes

0231 (1b) Total Fatal Orașiles											
		FATAL CRASHES									
				Both	No Alcohol						
		Only	Only	Alcohol	&						
		Alcohol	Drugs	& Drugs	No Drugs						
	Total	Involved	Involved	Involved	Involved						
Total Fatal	1	1	0	0	0						
Per 10M Vehicle Miles	0.08	0.08	0.00	0.00	0.00						
Per 100 Miles of Road	0.11	0.11	0.00	0.00	0.00						
Per 10K Population	0.96	0.96	0.00	0.00	0.00						

	PERSONS KILLED									
		Both								
		Only	Only	Alcohol	&					
		Alcohol	Drugs	& Drugs	No Drugs					
	Total	Involved	Involved	Involved	Involved					
Total Fatal	1	1	0	0	0					
Per 10M Vehicle Miles	0.08	0.08	0.00	0.00	0.00					
Per 100 Miles of Road	0.11	0.11	0.00	0.00	0.00					
Per 10K Population	0.96	0.96	0.00	0.00	0.00					

#### 625i (1c) Total Property Damage (PD) Crashes

	PROPERTY DAMAGE CRASHES									
			Both	No Alcohol						
		Only	Only	Alcohol	&					
	Alcohol Drugs & Dru		& Drugs	No Drugs						
	Total	Involved	Involved	Involved	Involved					
Total Property Damage	412	6	0	1	405					
Per 10M Vehicle Miles	33.75	0.49	0.00	0.08	33.17					
Per 100 Miles of Road	46.57	0.68	0.00	0.11	45.78					
Per 10K Population	395.96	5.77	0.00	0.96	389.24					

		Persons	*Convictions
	Description and Charge Code	Arrested	of Residents
625 (1)(a),(b),(c)	OUIL (8027, 8028, 8031, 8032, 8041, 8042, 8044)	31	6
625 (3)	IMPAIRED (8033, 8043)	1	13
625 (4)	DRUG OR ALC. DEATH CRASH (8039, 8046)	0	0
625 (5)	OUIL INJURY CRASH (8047)	0	0
625 (6)	UNDER 21 .02 & OVER (8050)	0	0
625 (7)	CHILD ENDANGERMENT (8030)	0	0
625 (8)	OWPD (8029)	0	1
625m	CDL DRIVER .04 & OVER (8048)	0	0
	TOTAL	32	20

	ARRESTS							
·	Males	Females	Total					
TOTAL	27	5	32					
Per 10M Vehicle Miles	2.21	0.41	2.62					
Per 100 Miles of Road	3.05	0.57	3.62					
Per 10K Population	25.95	4.81	30.75					

<sup>\*</sup>Not related to county of arrest. Felonies may be from prior year arrests.

Date Run: Page: 4/28/2021

**ALCONA** 

Arresting Agency	Instrument Number	Breath Test Totals	.00	<u>.0107</u>	.0809	<u>.1016</u>	.1799	Blood Test Totals	<u>.00</u> .	0107	.0809	<u>.1016</u>	<u>.1799</u>	Refused	<u>Total</u>
SO ALCONA CO	01101	12	0	0	1	8	3	12	5	0	0	2	5	5	29
MSP ALPENA	04074	2	0	0	0	2	0	1	0	0	0	0	1	0	3
Totals:		14	0	0	1	10	3	13	5	0	0	2	6	5	32
Percent Totals:		43.75%						40.63%						15.63%	

2020 Michigan Annual Drunk Driving Audit	Alger	(County #02)
Pursuant to MCL 257.625	Miles of Road in This County (2019):	686
Data on file as of 04/26/2021	Vehicle Miles Traveled (2019):	160,640,837
	County Population (2019)	9 108

	INJURY CRASHES										
·		Both No.									
		Only	Only	Alcohol	&						
		Alcohol	Drugs	& Drugs	No Drugs						
	Total	Involved	Involved	Involved	Involved						
Total Injury	61	8	1	2	50						
Per 10M Vehicle Miles	3.80	0.50	0.06	0.12	3.11						
Per 100 Miles of Road	8.89	1.17	0.15	0.29	7.29						
Per 10K Population	66.97	8.78	1.10	2.20	54.90						

	PERSONS INJURED									
		Both No Al								
		Only	Only	Alcohol	&					
		Alcohol	Drugs	& Drugs	No Drugs					
	Total	Involved	Involved	Involved	Involved					
Total Injury	79	8	1	3	67					
Per 10M Vehicle Miles	4.92	0.50	0.06	0.19	4.17					
Per 100 Miles of Road	11.51	1.17	0.15	0.44	9.76					
Per 10K Population	86.74	8.78	1.10	3.29	73.56					

#### 625i (1b) Total Fatal Crashes

6251 (10) Total Fatal Crasnes									
		FATAL CRASHES							
•		Both							
		Only	Only	Alcohol	&				
		Alcohol	Drugs	& Drugs	No Drugs				
	Total	Involved	Involved	Involved	Involved				
Total Fatal	2	0	0	0	2				
Per 10M Vehicle Miles	0.12	0.00	0.00	0.00	0.12				
Per 100 Miles of Road	0.29	0.00	0.00	0.00	0.29				
Per 10K Population	2.20	0.00	0.00	0.00	2.20				

		PERSONS KILLED								
		Both No Alcoho								
		Only	Only	Alcohol	&					
		Alcohol	Drugs	& Drugs	No Drugs					
	Total	Involved	Involved	Involved	Involved					
Total Fatal	2	0	0	0	2					
Per 10M Vehicle Miles	0.12	0.00	0.00	0.00	0.12					
Per 100 Miles of Road	0.29	0.00	0.00	0.00	0.29					
Per 10K Population	2.20	0.00	0.00	0.00	2.20					

#### 625i (1c) Total Property Damage (PD) Crashes

		PROPERTY DAMAGE CRASHES							
		Both No							
		Only	Only	Alcohol	&				
		Alcohol	Drugs	& Drugs	No Drugs				
	Total	Involved	Involved	Involved	Involved				
Total Property Damage	203	4	0	1	198				
Per 10M Vehicle Miles	12.64	0.25	0.00	0.06	12.33				
Per 100 Miles of Road	29.59	0.58	0.00	0.15	28.86				
Per 10K Population	222.88	4.39	0.00	1.10	217.39				

		Persons	*Convictions
	Description and Charge Code	Arrested	of Residents
625 (1)(a),(b),(c)	OUIL (8027, 8028, 8031, 8032, 8041, 8042, 8044)	43	21
625 (3)	IMPAIRED (8033, 8043)	0	14
625 (4)	DRUG OR ALC. DEATH CRASH (8039, 8046)	0	0
625 (5)	OUIL INJURY CRASH (8047)	0	0
625 (6)	UNDER 21 .02 & OVER (8050)	1	1
625 (7)	CHILD ENDANGERMENT (8030)	0	0
625 (8)	OWPD (8029)	0	0
625m	CDL DRIVER .04 & OVER (8048)	0	0
	TOTAL	44	36

	ARRESTS						
	Males Females Total						
TOTAL	39	5	44				
Per 10M Vehicle Miles	2.43	0.31	2.74				
Per 100 Miles of Road	5.68	0.73	6.41				
Per 10K Population	42.82	5.49	48.31				

<sup>\*</sup>Not related to county of arrest. Felonies may be from prior year arrests.

Date Run: Page: 4/28/2021

#### **ALGER**

Arresting Agency	<u>Instrument</u> <u>Number</u>	<u>Breath Test</u> <u>Totals</u>	<u>.00</u>	<u>.0107</u>	.0809	<u>.1016</u>	.1799	Blood Test Totals	.00 .0	<u>0107</u>	.0809	<u>.1016</u>	<u>.1799</u>	Refused	<u>Total</u>
SO ALGER CO	02102	0	0	0	0	0	0	2	1	0	1	0	0	0	2
PD MUNISING	02602	0	0	0	0	0	0	3	1	0	0	1	1	2	5
MI DNR LAW ENFORCEMENT	33998	0	0	0	0	0	0	1	1	0	0	0	0	0	1
MSP 8TH DISTRICT HEADQUA	R 52080	0	0	0	0	0	0	1	0	0	0	1	0	0	1
MSP NEGAUNEE	52081	6	0	0	0	4	2	23	5	2	1	4	11	5	34
MSP MANISTIQUE OUTPOST	77084	0	0	0	0	0	0	1	1	0	0	0	0	0	1
Totals:		6	0	0	0	4	2	31	9	2	2	6	12	7	44
Percent Totals:		13.64%						70.45%						15.91%	

2020 Michigan Annual Drunk Driving Audit	Allegan	(County #03)
Pursuant to MCL 257.625	Miles of Road in This County (2019):	2,107
Data on file as of 04/26/2021	Vehicle Miles Traveled (2019):	1,501,559,610
	County Population (2019):	118,081

	INJURY CRASHES								
		Both No Alc							
		Only	Only	Alcohol	&				
		Alcohol	Drugs	& Drugs	No Drugs				
	Total	Involved	Involved	Involved	Involved				
Total Injury	426	48	4	4	370				
Per 10M Vehicle Miles	2.84	0.32	0.03	0.03	2.46				
Per 100 Miles of Road	20.22	2.28	0.19	0.19	17.56				
Per 10K Population	36.08	4.07	0.34	0.34	31.33				

		PERSONS INJURED							
		Both No A							
		Only	Only	Alcohol	&				
		Alcohol	Drugs	& Drugs	No Drugs				
	Total	Involved	Involved	Involved	Involved				
Total Injury	585	58	9	7	511				
Per 10M Vehicle Miles	3.90	0.39	0.06	0.05	3.40				
Per 100 Miles of Road	27.77	2.75	0.43	0.33	24.26				
Per 10K Population	49.54	4.91	0.76	0.59	43.28				

#### 625i (1b) Total Fatal Crashes

ozor (15) Total Futarios										
		FATAL CRASHES								
				Both	No Alcohol					
		Only	Only	Alcohol	&					
		Alcohol	Drugs	& Drugs	No Drugs					
	Total	Involved	Involved	Involved	Involved					
Total Fatal	25	3	3	2	17					
Per 10M Vehicle Miles	0.17	0.02	0.02	0.01	0.11					
Per 100 Miles of Road	1.19	0.14	0.14	0.09	0.81					
Per 10K Population	2.12	0.25	0.25	0.17	1.44					

		PERSONS KILLED								
		Both No Al								
		Only	Only	Alcohol	&					
		Alcohol	Drugs	& Drugs	No Drugs					
	Total	Involved	Involved	Involved	Involved					
Total Fatal	26	3	3	2	18					
Per 10M Vehicle Miles	0.17	0.02	0.02	0.01	0.12					
Per 100 Miles of Road	1.23	0.14	0.14	0.09	0.85					
Per 10K Population	2.20	0.25	0.25	0.17	1.52					

#### 625i (1c) Total Property Damage (PD) Crashes

		PROPERTY DAMAGE CRASHES							
		Both							
		Only	Only	Alcohol	&				
		Alcohol	Drugs	& Drugs	No Drugs				
	Total	Involved	Involved	Involved	Involved				
Total Property Damage	2,801	90	16	8	2,687				
Per 10M Vehicle Miles	18.65	0.60	0.11	0.05	17.89				
Per 100 Miles of Road	132.96	4.27	0.76	0.38	127.55				
Per 10K Population	237.21	7.62	1.36	0.68	227.56				

		Persons	*Convictions
	Description and Charge Code	Arrested	of Residents
625 (1)(a),(b),(c)	OUIL (8027, 8028, 8031, 8032, 8041, 8042, 8044)	500	177
625 (3)	IMPAIRED (8033, 8043)	7	124
625 (4)	DRUG OR ALC. DEATH CRASH (8039, 8046)	0	0
625 (5)	OUIL INJURY CRASH (8047)	0	0
625 (6)	UNDER 21 .02 & OVER (8050)	2	2
625 (7)	CHILD ENDANGERMENT (8030)	2	10
625 (8)	OWPD (8029)	4	1
625m	CDL DRIVER .04 & OVER (8048)	0	0
	TOTAL	515	314

	ARRESTS										
·	Males	Females	Total								
TOTAL	387	128	515								
Per 10M Vehicle Miles	2.58	0.85	3.43								
Per 100 Miles of Road	18.37	6.08	24.45								
Per 10K Population	32.77	10.84	43.61								

<sup>\*</sup>Not related to county of arrest. Felonies may be from prior year arrests.

Date Run: Page: 4/28/2021 3

#### **ALLEGAN**

Arresting Agency	Instrument Number	Breath Test Totals	<u>.00</u>	<u>.0107</u>	.0809	<u>.1016</u>	.1799	Blood Test Totals	.00 .	<u>0107</u>	.0809	<u>.1016</u>	<u>.1799</u>	Refused	<u>Total</u>
CD ALLEGAN CO 911	03001	0	0	0	0	0	0	2	2	0	0	0	0	1	3
MSP WAYLAND	03056	37	1	1	4	16	15	49	14	1	4	20	10	14	100
SO ALLEGAN CO	03103	150	0	8	8	90	44	87	86	0	0	1	0	41	278
PD ALLEGAN	03210	8	1	0	0	2	5	9	6	0	0	1	2	0	17
PD DOUGLAS CITY	03353	4	0	0	0	1	3	3	3	0	0	0	0	2	9
PD FENNVILLE	03392	3	0	0	0	2	1	3	3	0	0	0	0	2	8
PD OTSEGO	03641	5	0	0	0	4	1	2	2	0	0	0	0	1	8
PD PLAINWELL	03670	3	0	0	0	2	1	2	2	0	0	0	0	4	9
PD WAYLAND	03811	2	0	0	0	0	2	3	3	0	0	0	0	1	6
MI DNR LAW ENFORCEMENT	33998	0	0	0	0	0	0	1	0	0	0	0	1	0	1
PD HOLLAND	70474	1	0	0	0	0	1	8	2	0	1	1	4	7	16
MSP 5TH DISTRICT HEADQUA	R <sup>-</sup> 80050	1	0	0	1	0	0	0	0	0	0	0	0	0	1
US GUN LAKE TRIBAL DPS	DI030	44	1	1	2	23	17	7	7	0	0	0	0	8	59
Totals:		258	3	10	15	140	90	176	130	1	5	23	17	81	515
Percent Totals:		50.10%						34.17%						15.73%	

2020 Michigan Annual Drunk Driving Audit	Alpena	(County #04)
Pursuant to MCL 257.625	Miles of Road in This County (2019):	806
Data on file as of 04/26/2021	Vehicle Miles Traveled (2019):	288,501,163
	County Population (2019):	28 405

		IN	JURY CRASHI	ES		
				Both	No Alcohol	
		Only	Only	Alcohol	&	
	Alcohol		Drugs	& Drugs	No Drugs	
	Total	Involved	Involved	Involved	Involved	
Total Injury	97	7	2	1	87	
Per 10M Vehicle Miles	3.36	0.24	0.07	0.03	3.02	
Per 100 Miles of Road	12.03	0.87	0.25	0.12	10.79	
Per 10K Population	34.15	2.46	0.70	0.35	30.63	

		PERSONS INJURED											
				Both	No Alcohol								
		Only	Only	Alcohol	&								
		Alcohol	Drugs	& Drugs	No Drugs								
	Total	Involved	Involved	Involved	Involved								
Total Injury	143	7	2	2	132								
Per 10M Vehicle Miles	4.96	0.24	0.07	0.07	4.58								
Per 100 Miles of Road	17.74	0.87	0.25	0.25	16.37								
Per 10K Population	50.34	2.46	0.70	0.70	46.47								

#### 625i (1b) Total Fatal Crashes

0231 (1b) Total Fatal Grasnes													
		FATAL CRASHES											
				Both	No Alcohol								
		Only	Only	Alcohol	&								
		Alcohol	Drugs	& Drugs	No Drugs								
	Total	Involved	Involved	Involved	Involved								
Total Fatal	3	0	1	0	2								
Per 10M Vehicle Miles	0.10	0.00	0.03	0.00	0.07								
Per 100 Miles of Road	0.37	0.00	0.12	0.00	0.25								
Per 10K Population	1.06	0.00	0.35	0.00	0.70								
•													

		PERSONS KILLED											
				Both	No Alcohol								
		Only	Only	Alcohol	&								
		Alcohol	Drugs	& Drugs	No Drugs								
	Total	Involved	Involved	Involved	Involved								
Total Fatal	3	0	1	0	2								
Per 10M Vehicle Miles	0.10	0.00	0.03	0.00	0.07								
Per 100 Miles of Road	0.37	0.00	0.12	0.00	0.25								
Per 10K Population	1.06	0.00	0.35	0.00	0.70								

#### 625i (1c) Total Property Damage (PD) Crashes

		PROPERTY DAMAGE CRASHES											
				Both	No Alcohol								
		Only	Only	Alcohol	&								
		Alcohol	Drugs	& Drugs	No Drugs								
	Total	Involved	Involved	Involved	Involved								
Total Property Damage	500	9	1	1	489								
Per 10M Vehicle Miles	17.33	0.31	0.03	0.03	16.95								
Per 100 Miles of Road	62.02	1.12	0.12	0.12	60.65								
Per 10K Population	176.03	3.17	0.35	0.35	172.15								

		Persons	*Convictions
	Description and Charge Code	Arrested	of Residents
625 (1)(a),(b),(c)	OUIL (8027, 8028, 8031, 8032, 8041, 8042, 8044)	106	53
625 (3)	IMPAIRED (8033, 8043)	11	29
625 (4)	DRUG OR ALC. DEATH CRASH (8039, 8046)	0	2
625 (5)	OUIL INJURY CRASH (8047)	0	0
625 (6)	UNDER 21 .02 & OVER (8050)	0	0
625 (7)	CHILD ENDANGERMENT (8030)	0	2
625 (8)	OWPD (8029)	1	1
625m	CDL DRIVER .04 & OVER (8048)	1	0
	TOTAL	119	87

	ARRESTS										
	Males	Females	Total								
TOTAL	93	26	119								
Per 10M Vehicle Miles	3.22	0.90	4.12								
Per 100 Miles of Road	11.53	3.22	14.76								
Per 10K Population	32.74	9.15	41.89								

<sup>\*</sup>Not related to county of arrest. Felonies may be from prior year arrests.

Date Run: Page:

4/28/2021

#### **ALPENA**

Arresting Agency	Instrument Number	Breath Test Totals	.00	.0107	.0809	<u>.1016</u>	.1799	Blood Test Totals	.00 .0	0107	.0809	<u>.1016</u>	<u>.1799</u>	Refused	<u>Total</u>
MSP ALPENA	04074	10	0	0	2	6	2	51	14	0	3	12	22	14	75
SO ALPENA CO	04104	2	0	0	0	1	1	9	5	0	1	1	2	1	12
PD ALPENA	04215	5	0	0	0	2	3	18	17	0	0	0	1	8	31
MI DNR LAW ENFORCEMENT	33998	0	0	0	0	0	0	1	1	0	0	0	0	0	1
Totals:		17	0	0	2	9	6	79	37	0	4	13	25	23	119
Percent Totals:		14.29%						66.39%						19.33%	

2020 Michigan Annual Drunk Driving Audit	Antrim	(County #05)
Pursuant to MCL 257.625	Miles of Road in This County (2019):	1,023
Data on file as of 04/26/2021	Vehicle Miles Traveled (2019):	308,974,137
	County Population (2019):	23,324

	INJURY CRASHES									
		Both N								
		Only	Only	Alcohol	&					
		Alcohol	Drugs	& Drugs	No Drugs					
	Total	Involved	Involved	Involved	Involved					
Total Injury	101	15	1	2	83					
Per 10M Vehicle Miles	3.27	0.49	0.03	0.06	2.69					
Per 100 Miles of Road	9.87	1.47	0.10	0.20	8.11					
Per 10K Population	43.30	6.43	0.43	0.86	35.59					

	PERSONS INJURED								
		Both No Alco							
		Only	Only	Alcohol	&				
		Alcohol	Drugs	& Drugs	No Drugs				
	Total	Involved	Involved	Involved	Involved				
Total Injury	154	27	3	2	122				
Per 10M Vehicle Miles	4.98	0.87	0.10	0.06	3.95				
Per 100 Miles of Road	15.05	2.64	0.29	0.20	11.92				
Per 10K Population	66.03	11.58	1.29	0.86	52.31				

#### 625i (1b) Total Fatal Crashes

10tal Fatal Glasiles											
		FATAL CRASHES									
·				Both	No Alcohol						
		Only	Only	Alcohol	&						
		Alcohol	Drugs	& Drugs	No Drugs						
	Total	Involved	Involved	Involved	Involved						
Total Fatal	4	1	1	0	2						
Per 10M Vehicle Miles	0.13	0.03	0.03	0.00	0.06						
Per 100 Miles of Road	0.39	0.10	0.10	0.00	0.20						
Per 10K Population	1.71	0.43	0.43	0.00	0.86						

		PERSONS KILLED									
		Both No									
		Only	Only	Alcohol	&						
		Alcohol	Drugs	& Drugs	No Drugs						
	Total	Involved	Involved	Involved	Involved						
Total Fatal	5	2	1	0	2						
Per 10M Vehicle Miles	0.16	0.06	0.03	0.00	0.06						
Per 100 Miles of Road	0.49	0.20	0.10	0.00	0.20						
Per 10K Population	2.14	0.86	0.43	0.00	0.86						

#### 625i (1c) Total Property Damage (PD) Crashes

	PROPERTY DAMAGE CRASHES									
·				Both	No Alcohol					
		Only	Only	Alcohol	&					
		Alcohol	Drugs	& Drugs	No Drugs					
	Total	Involved	Involved	Involved	Involved					
Total Property Damage	691	14	0	3	674					
Per 10M Vehicle Miles	22.36	0.45	0.00	0.10	21.81					
Per 100 Miles of Road	67.52	1.37	0.00	0.29	65.86					
Per 10K Population	296.26	6.00	0.00	1.29	288.97					

		Persons	*Convictions
	Description and Charge Code	Arrested	of Residents
625 (1)(a),(b),(c)	OUIL (8027, 8028, 8031, 8032, 8041, 8042, 8044)	65	42
625 (3)	IMPAIRED (8033, 8043)	0	23
625 (4)	DRUG OR ALC. DEATH CRASH (8039, 8046)	0	0
625 (5)	OUIL INJURY CRASH (8047)	0	0
625 (6)	UNDER 21 .02 & OVER (8050)	0	0
625 (7)	CHILD ENDANGERMENT (8030)	0	2
625 (8)	OWPD (8029)	1	0
625m	CDL DRIVER .04 & OVER (8048)	0	0
	TOTAL	66	67

	ARRESTS							
·	Males Females Tota							
TOTAL	53	13	66					
Per 10M Vehicle Miles	1.72	0.42	2.14					
Per 100 Miles of Road	5.18	1.27	6.45					
Per 10K Population	22.72	5.57	28.30					

<sup>\*</sup>Not related to county of arrest. Felonies may be from prior year arrests.

Date Run: Page:

4/28/2021 5

#### **ANTRIM**

Arresting Agency	Instrument Number	Breath Test Totals	<u>.00</u>	<u>.0107</u>	.0809	<u>.1016</u>	<u>.1799</u>	Blood Test Totals	<u>.00 .</u> 0	0107	.0809	<u>.1016</u>	<u>.1799</u>	Refused	<u>Total</u>
SO ANTRIM CO	05105	7	0	0	1	0	6	27	26	0	0	0	1	3	37
PD BELLAIRE	05245	1	0	0	0	0	1	1	1	0	0	0	0	0	2
PD CENTRAL LAKE	05304	0	0	0	0	0	0	1	1	0	0	0	0	0	1
PD ELK RAPIDS	05375	0	0	0	0	0	0	4	3	0	0	1	0	1	5
PD MANCELONA	05548	0	0	0	0	0	0	1	1	0	0	0	0	0	1
MSP 7TH DISTRICT HEADQUAR	R <sup>-</sup> 28070	0	0	0	0	0	0	1	0	0	0	1	0	0	1
MSP GAYLORD	69073	7	0	0	1	4	2	9	3	0	0	1	5	3	19
Totals:		15	0	0	2	4	9	44	35	0	0	3	6	7	66
Percent Totals:		22.73%						66.67%						10.61%	

2020 Michigan Annual Drunk Driving Audit	Arenac	(County #06)
Pursuant to MCL 257.625	Miles of Road in This County (2019):	736
Data on file as of 04/26/2021	Vehicle Miles Traveled (2019):	328,787,041
	County Population (2019):	14,883

` '											
	INJURY CRASHES										
		Both No									
		Only	Only	Alcohol	&						
		Alcohol	Drugs	& Drugs	No Drugs						
	Total	Involved	Involved	Involved	Involved						
Total Injury	101	8	2	4	87						
Per 10M Vehicle Miles	3.07	0.24	0.06	0.12	2.65						
Per 100 Miles of Road	13.72	1.09	0.27	0.54	11.82						
Per 10K Population	67.86	5.38	1.34	2.69	58.46						

	PERSONS INJURED								
		PER	KSONS INJUR	EU					
		Both No							
		Only	Only	Alcohol	&				
		Alcohol	Drugs	& Drugs	No Drugs				
	Total	Involved	Involved	Involved	Involved				
Total Injury	134	10	2	4	118				
Per 10M Vehicle Miles	4.08	0.30	0.06	0.12	3.59				
Per 100 Miles of Road	18.20	1.36	0.27	0.54	16.03				
Per 10K Population	90.04	6.72	1.34	2.69	79.29				

#### 625i (1b) Total Fatal Crashes

Per 10M Vehicle Miles 0.15 0.06 0.03 0.03 0.03	ozor (15) Total Fatal orașiles									
Only         Only         Alcohol         &           Alcohol         Drugs         & Drugs         No Drugs           Total         Involved         Involved         Involved         Involved           Total Fatal         5         2         1         1         1           Per 10M Vehicle Miles         0.15         0.06         0.03         0.03         0.03			FATAL CRASHES							
Alcohol         Drugs         & Drugs         No Drugs           Total         Involved         Involved         Involved         Involved           Total Fatal         5         2         1         1         1           Per 10M Vehicle Miles         0.15         0.06         0.03         0.03         0.03				Both	No Alcohol					
Total         Involved         Involved         Involved         Involved           Total Fatal         5         2         1         1         1           Per 10M Vehicle Miles         0.15         0.06         0.03         0.03         0.03			Only	Only	Alcohol	&				
Total Fatal         5         2         1         1         1           Per 10M Vehicle Miles         0.15         0.06         0.03         0.03         0.03			Alcohol	Drugs	& Drugs	No Drugs				
Per 10M Vehicle Miles 0.15 0.06 0.03 0.03 0.03		Total	Involved	Involved	Involved	Involved				
	Total Fatal	5	2	1	1	1				
Per 100 Miles of Road 0.68 0.27 0.14 0.14 0.14	Per 10M Vehicle Miles	0.15	0.06	0.03	0.03	0.03				
	Per 100 Miles of Road	0.68	0.27	0.14	0.14	0.14				
Per 10K Population         3.36         1.34         0.67         0.67         0.67	Per 10K Population	3.36	1.34	0.67	0.67	0.67				

		PERSONS KILLED							
		Both							
		Only	Only	Alcohol	&				
		Alcohol	Drugs	& Drugs	No Drugs				
	Total	Involved	Involved	Involved	Involved				
Total Fatal	5	2	1	1	1				
Per 10M Vehicle Miles	0.15	0.06	0.03	0.03	0.03				
Per 100 Miles of Road	0.68	0.27	0.14	0.14	0.14				
Per 10K Population	3.36	1.34	0.67	0.67	0.67				

#### 625i (1c) Total Property Damage (PD) Crashes

		PROPERTY DAMAGE CRASHES							
·				Both	No Alcohol				
		Only	Only	Alcohol	&				
		Alcohol	Drugs	& Drugs	No Drugs				
	Total	Involved	Involved	Involved	Involved				
Total Property Damage	625	9	2	4	610				
Per 10M Vehicle Miles	19.01	0.27	0.06	0.12	18.55				
Per 100 Miles of Road	84.89	1.22	0.27	0.54	82.86				
Per 10K Population	419.94	6.05	1.34	2.69	409.86				

		Persons	*Convictions
	Description and Charge Code	Arrested	of Residents
625 (1)(a),(b),(c)	OUIL (8027, 8028, 8031, 8032, 8041, 8042, 8044)	51	22
625 (3)	IMPAIRED (8033, 8043)	2	24
625 (4)	DRUG OR ALC. DEATH CRASH (8039, 8046)	1	0
625 (5)	OUIL INJURY CRASH (8047)	0	0
625 (6)	UNDER 21 .02 & OVER (8050)	0	0
625 (7)	CHILD ENDANGERMENT (8030)	1	0
625 (8)	OWPD (8029)	0	0
625m	CDL DRIVER .04 & OVER (8048)	0	0
	TOTAL	55	46

	ARRESTS							
·	Males Females Total							
TOTAL	41	14	55					
Per 10M Vehicle Miles	1.25	0.43	1.67					
Per 100 Miles of Road	5.57	1.90	7.47					
Per 10K Population	27.55	9.41	36.95					

<sup>\*</sup>Not related to county of arrest. Felonies may be from prior year arrests.

Date Run: Page: 4/28/2021

#### **ARENAC**

Arresting Agency	Instrument Number	Breath Test <u>Totals</u>	.00	<u>.0107</u>	.0809	<u>.1016</u>	.1799	Blood Test Totals	.00 .0	0107	.0809	<u>.1016</u>	.1799	Refused	<u>Total</u>
SO ARENAC CO	06106	23	0	1	1	14	7	15	13	0	0	0	2	4	42
MSP TRI-CITY	09031	0	0	0	0	0	0	1	0	0	0	0	1	0	1
MSP WEST BRANCH	65036	1	0	0	0	1	0	0	0	0	0	0	0	0	1
US INDIAN SAG CHIPP ARENA	AC DI053	1	0	0	0	1	0	0	0	0	0	0	0	0	1
US SAGINAW CHIPPEWA TP	DI053	7	0	0	1	3	3	1	1	0	0	0	0	2	10
Totals:		32	0	1	2	19	10	17	14	0	0	0	3	6	55
Percent Totals:		58.18%						30.91%						10.91%	

2020 Michigan Annual Drunk Driving Audit	Baraga	(County #07)
Pursuant to MCL 257.625	Miles of Road in This County (2019):	614
Data on file as of 04/26/2021	Vehicle Miles Traveled (2019):	117,929,958
	County Population (2019):	8.209

	INJURY CRASHES							
				Both	No Alcohol			
		Only	Only	Alcohol	&			
		Alcohol	Drugs	& Drugs	No Drugs			
	Total	Involved	Involved	Involved	Involved			
Total Injury	22	4	0	1	17			
Per 10M Vehicle Miles	1.87	0.34	0.00	0.08	1.44			
Per 100 Miles of Road	3.58	0.65	0.00	0.16	2.77			
Per 10K Population	26.80	4.87	0.00	1.22	20.71			

	PERSONS INJURED								
				Both	No Alcohol				
		Only	Only	Alcohol	&				
		Alcohol	Drugs	& Drugs	No Drugs				
	Total	Involved	Involved	Involved	Involved				
Total Injury	32	9	0	1	22				
Per 10M Vehicle Miles	2.71	0.76	0.00	0.08	1.87				
Per 100 Miles of Road	5.21	1.47	0.00	0.16	3.58				
Per 10K Population	38.98	10.96	0.00	1.22	26.80				

#### 625i (1b) Total Fatal Crashes

		FATAL CRASHES							
		Both							
		Only	Only	Alcohol	&				
		Alcohol	Drugs	& Drugs	No Drugs				
	Total	Involved	Involved	Involved	Involved				
Total Fatal	2	2	0	0	0				
Per 10M Vehicle Miles	0.17	0.17	0.00	0.00	0.00				
Per 100 Miles of Road	0.33	0.33	0.00	0.00	0.00				
Per 10K Population	2.44	2.44	0.00	0.00	0.00				

		PERSONS KILLED							
		Both No							
		Only	Only	Alcohol	&				
		Alcohol	Drugs	& Drugs	No Drugs				
	Total	Involved	Involved	Involved	Involved				
Total Fatal	2	2	0	0	0				
Per 10M Vehicle Miles	0.17	0.17	0.00	0.00	0.00				
Per 100 Miles of Road	0.33	0.33	0.00	0.00	0.00				
Per 10K Population	2.44	2.44	0.00	0.00	0.00				

#### 625i (1c) Total Property Damage (PD) Crashes

		PROPERTY DAMAGE CRASHES							
·				Both	No Alcohol				
		Only	Only	Alcohol	&				
		Alcohol	Drugs	& Drugs	No Drugs				
	Total	Involved	Involved	Involved	Involved				
Total Property Damage	218	3	1	1	213				
Per 10M Vehicle Miles	18.49	0.25	0.08	0.08	18.06				
Per 100 Miles of Road	35.50	0.49	0.16	0.16	34.68				
Per 10K Population	265.56	3.65	1.22	1.22	259.47				

		Persons	*Convictions
	Description and Charge Code	Arrested	of Residents
625 (1)(a),(b),(c)	OUIL (8027, 8028, 8031, 8032, 8041, 8042, 8044)	42	17
625 (3)	IMPAIRED (8033, 8043)	3	12
625 (4)	DRUG OR ALC. DEATH CRASH (8039, 8046)	0	1
625 (5)	OUIL INJURY CRASH (8047)	0	0
625 (6)	UNDER 21 .02 & OVER (8050)	0	0
625 (7)	CHILD ENDANGERMENT (8030)	0	0
625 (8)	OWPD (8029)	1	0
625m	CDL DRIVER .04 & OVER (8048)	0	0
	TOTAL	46	30

		ARRESTS								
	Males	Females	Total							
TOTAL	33	13	46							
Per 10M Vehicle Miles	2.80	1.10	3.90							
Per 100 Miles of Road	5.37	2.12	7.49							
Per 10K Population	40.20	15.84	56.04							

<sup>\*</sup>Not related to county of arrest. Felonies may be from prior year arrests.

Date Run: Page: 4/28/2021

#### **BARAGA**

Arresting Agency	Instrument Number	Breath Test Totals	.00	<u>.0107</u>	.0809	<u>.1016</u>	<u>.1799</u> !	Blood Test Totals	<u>.00</u> .	0107	.0809	<u>.1016</u>	<u>.1799</u>	Refused	<u>Total</u>
SO BARAGA CO	07107	1	0	0	0	1	0	16	12	0	0	1	3	2	19
MSP CALUMET	31090	0	0	0	0	0	0	22	15	0	0	1	6	4	26
MSP 8TH DISTRICT HEADQUA	AR <sup>-</sup> 52080	0	0	0	0	0	0	1	0	0	0	0	1	0	1
Totals:		1	0	0	0	1	0	39	27	0	0	2	10	6	46
Percent Totals:		2.17%						84.78%						13.04%	

2020 Michigan Annual Drunk Driving Audit	Barry	(County #08)
Pursuant to MCL 257.625	Miles of Road in This County (2019):	1,259
Data on file as of 04/26/2021	Vehicle Miles Traveled (2019):	424,066,479
	County Population (2019):	61,550

		IN	JURY CRASH	S		
				Both	No Alcohol	
		Only	Only	Alcohol	&	
		Alcohol	Drugs	& Drugs	No Drugs	
	Total	Involved	Involved	Involved	Involved	
Total Injury	198	22	5	3	168	
Per 10M Vehicle Miles	4.67	0.52	0.12	0.07	3.96	
Per 100 Miles of Road	15.73	1.75	0.40	0.24	13.34	
Per 10K Population	32.17	3.57	0.81	0.49	27.29	

		PERSONS INJURED											
		PEI	KOUNO INJUK	בט									
				Both	No Alcohol								
		Only	Only	Alcohol	&								
		Alcohol	Drugs	& Drugs	No Drugs								
	Total	Involved	Involved	Involved	Involved								
Total Injury	264	24	8	7	225								
Per 10M Vehicle Miles	6.23	0.57	0.19	0.17	5.31								
Per 100 Miles of Road	20.97	1.91	0.64	0.56	17.87								
Per 10K Population	42.89	3.90	1.30	1.14	36.56								

#### 625i (1b) Total Fatal Crashes

0231 (1b) Total Fatal Grasnes													
		FATAL CRASHES											
				Both	No Alcohol								
		Only	Only Alcohol 8		&								
		Alcohol	Drugs	& Drugs	No Drugs								
	Total	Involved	Involved	Involved	Involved								
Total Fatal	5	0	0	2	3								
Per 10M Vehicle Miles	0.12	0.00	0.00	0.05	0.07								
Per 100 Miles of Road	0.40	0.00	0.00	0.16	0.24								
Per 10K Population	0.81	0.00	0.00	0.32	0.49								

		PERSONS KILLED											
			Both	No Alcohol									
		Only	Only	Alcohol	&								
		Alcohol	Drugs	& Drugs	No Drugs								
	Total	Involved	Involved	Involved	Involved								
Total Fatal	6	0	0	2	4								
Per 10M Vehicle Miles	0.14	0.00	0.00	0.05	0.09								
Per 100 Miles of Road	0.48	0.00	0.00	0.16	0.32								
Per 10K Population	0.97	0.00	0.00	0.32	0.65								

#### 625i (1c) Total Property Damage (PD) Crashes

		PROPERT	Y DAMAGE C	RASHES		
				Both	No Alcohol	
		Only	Only	Alcohol	&	
	Alcohol Drugs & Dru		& Drugs	No Drugs		
	Total	Involved	Involved	Involved	Involved	
Total Property Damage	1,263	26	5	2	1,230	
Per 10M Vehicle Miles	29.78	0.61	0.12	0.05	29.00	
Per 100 Miles of Road	100.32	2.07	0.40	0.16	97.70	
Per 10K Population	205.20	4.22	0.81	0.32	199.84	

		Persons	*Convictions
	Description and Charge Code	Arrested	of Residents
625 (1)(a),(b),(c)	OUIL (8027, 8028, 8031, 8032, 8041, 8042, 8044)	121	79
625 (3)	IMPAIRED (8033, 8043)	6	68
625 (4)	DRUG OR ALC. DEATH CRASH (8039, 8046)	0	1
625 (5)	OUIL INJURY CRASH (8047)	0	1
625 (6)	UNDER 21 .02 & OVER (8050)	1	3
625 (7)	CHILD ENDANGERMENT (8030)	1	3
625 (8)	OWPD (8029)	1	0
625m	CDL DRIVER .04 & OVER (8048)	0	0
	TOTAL	130	155

	ARRESTS									
•	Males	Females	Total							
TOTAL	101	29	130							
Per 10M Vehicle Miles	2.38	0.68	3.07							
Per 100 Miles of Road	8.02	2.30	10.33							
Per 10K Population	16.41	4.71	21.12							

<sup>\*</sup>Not related to county of arrest. Felonies may be from prior year arrests.

Date Run: Page: 4/28/2021 8

#### **BARRY**

Arresting Agency	Instrument Number	Breath Test Totals	<u>.00</u>	<u>.0107</u>	.0809	<u>.1016</u>	<u>.1799</u>	Blood Test Totals	.00 .	0107	.0809	<u>.1016</u>	<u>.1799</u>	Refused	<u>Total</u>
MSP WAYLAND	03056	16	3	2	2	4	5	17	7	0	0	3	7	3	36
SO BARRY CO	08108	24	1	1	3	12	7	24	22	0	1	0	1	7	55
PD BARRY TWP	08234	2	0	0	0	1	1	3	3	0	0	0	0	2	7
PD HASTINGS	08464	6	0	0	0	6	0	9	9	0	0	0	0	3	18
PD NASHVILLE	08607	6	0	1	1	1	3	7	7	0	0	0	0	1	14
Totals:		54	4	4	6	24	16	60	48	0	1	3	8	16	130
Percent Totals:		41.54%						46.15%						12.31%	

2020 Michigan Annual Drunk Driving Audit	Вау	(County #09)
Pursuant to MCL 257.625	Miles of Road in This County (2019):	1,370
Data on file as of 04/26/2021	Vehicle Miles Traveled (2019):	1,281,966,660
	County Population (2019)	103 126

	INJURY CRASHES								
			Both	No Alcohol					
		Only	Only	Alcohol	&				
		Alcohol	Drugs	& Drugs	No Drugs				
	Total	Involved	Involved	Involved	Involved				
Total Injury	481	39	9	9	424				
Per 10M Vehicle Miles	3.75	0.30	0.07	0.07	3.31				
Per 100 Miles of Road	35.11	2.85	0.66	0.66	30.95				
Per 10K Population	46.64	3.78	0.87	0.87	41.11				

	PERSONS INJURED								
		Both No Alc							
		Only	Only	Alcohol	&				
		Alcohol	Drugs	& Drugs	No Drugs				
	Total	Involved	Involved	Involved	Involved				
Total Injury	682	49	19	15	599				
Per 10M Vehicle Miles	5.32	0.38	0.15	0.12	4.67				
Per 100 Miles of Road	49.78	3.58	1.39	1.09	43.73				
Per 10K Population	66.13	4.75	1.84	1.45	58.08				

#### 625i (1b) Total Fatal Crashes

	FATAL CRASHES										
		Both 1									
		Only	Only	Alcohol	&						
		Alcohol	& Drugs	No Drugs							
	Total	Involved	Involved	Involved	Involved						
Total Fatal	10	1	2	2	5						
Per 10M Vehicle Miles	0.08	0.01	0.02	0.02	0.04						
Per 100 Miles of Road	0.73	0.07	0.15	0.15	0.36						
Per 10K Population	0.97	0.10	0.19	0.19	0.48						

	PERSONS KILLED									
		Both No Alc								
		Only	Only Only Alcohol Alcohol Drugs & Drugs		&					
		Alcohol			No Drugs					
	Total	Involved	Involved	Involved	Involved					
Total Fatal	11	1	3	2	5					
Per 10M Vehicle Miles	0.09	0.01	0.02	0.02	0.04					
Per 100 Miles of Road	0.80	0.07	0.22	0.15	0.36					
Per 10K Population	1.07	0.10	0.29	0.19	0.48					

#### 625i (1c) Total Property Damage (PD) Crashes

	• , ,									
	PROPERTY DAMAGE CRASHES									
				Both	No Alcohol					
		Only	Only	Alcohol	&					
		Alcohol	Drugs	& Drugs	No Drugs					
	Total	Involved	Involved	Involved	Involved					
Total Property Damage	2,077	62	19	5	1,991					
Per 10M Vehicle Miles	16.20	0.48	0.15	0.04	15.53					
Per 100 Miles of Road	151.61	4.53	1.39	0.36	145.34					
Per 10K Population	201.40	6.01	1.84	0.48	193.06					

		Persons	*Convictions
	Description and Charge Code	Arrested	of Residents
625 (1)(a),(b),(c)	OUIL (8027, 8028, 8031, 8032, 8041, 8042, 8044)	329	119
625 (3)	IMPAIRED (8033, 8043)	12	139
625 (4)	DRUG OR ALC. DEATH CRASH (8039, 8046)	0	1
625 (5)	OUIL INJURY CRASH (8047)	1	0
625 (6)	UNDER 21 .02 & OVER (8050)	0	1
625 (7)	CHILD ENDANGERMENT (8030)	2	1
625 (8)	OWPD (8029)	1	3
625m	CDL DRIVER .04 & OVER (8048)	0	0
	TOTAL	345	264

	ARRESTS							
·	Males	Total						
TOTAL	243	102	345					
Per 10M Vehicle Miles	1.90	0.80	2.69					
Per 100 Miles of Road	17.74	7.45	25.18					
Per 10K Population	23.56	9.89	33.45					

<sup>\*</sup>Not related to county of arrest. Felonies may be from prior year arrests.

Date Run: Page: 4/28/2021 9

#### **BAY**

Arresting Agency	Instrument Number	Breath Test <u>Totals</u>	.00	<u>.0107</u>	.0809	<u>.1016</u>	.1799	Blood Test Totals	.00	.0107	.0809	<u>.1016</u>	<u>.1799</u>	Refused	<u>Total</u>
MSP 3RD DISTRICT HEADQUA	R <sup>.</sup> 09030	9	0	1	1	3	4	5	3	0	0	1	1	2	16
MSP TRI-CITY	09031	17	2	3	0	3	9	38	21	0	3	7	7	6	61
SO BAY CO	09109	80	2	0	1	35	42	22	22	0	0	0	0	24	126
BAY CITY DEPARTMENT OF PU	JE 09239	52	4	3	2	22	21	29	29	0	0	0	0	20	101
PD ESSEXVILLE	09383	9	1	0	2	6	0	14	14	0	0	0	0	3	26
PD HAMPTON TWP DPS	09915	6	0	0	0	3	3	3	3	0	0	0	0	5	14
SO SAGINAW CO	73173	0	0	0	0	0	0	1	1	0	0	0	0	0	1
Totals:		173	9	7	6	72	79	112	93	0	3	8	8	60	345
Percent Totals:		50.14%						32.46%						17.39%	

2020 Michigan Annual Drunk Driving Audit	Benzie	(County #10)
Pursuant to MCL 257.625	Miles of Road in This County (2019):	746
Data on file as of 04/26/2021	Vehicle Miles Traveled (2019):	217,142,325
	County Population (2019):	17.766

	INJURY CRASHES								
			Both	No Alcohol					
		Only	Only	Alcohol	&				
		Alcohol	Drugs	& Drugs	No Drugs				
	Total	Involved	Involved	Involved	Involved				
Total Injury	59	10	1	0	48				
Per 10M Vehicle Miles	2.72	0.46	0.05	0.00	2.21				
Per 100 Miles of Road	7.91	1.34	0.13	0.00	6.44				
Per 10K Population	33.21	5.63	0.56	0.00	27.02				

	PERSONS INJURED								
		PEI	KOUNO INJUK	ED					
		Both No A							
		Only	Only	Alcohol	&				
		Alcohol	Drugs	& Drugs	No Drugs				
	Total	Involved	Involved	Involved	Involved				
Total Injury	70	12	1	0	57				
Per 10M Vehicle Miles	3.22	0.55	0.05	0.00	2.63				
Per 100 Miles of Road	9.39	1.61	0.13	0.00	7.64				
Per 10K Population	39.40	6.75	0.56	0.00	32.08				

#### 625i (1b) Total Fatal Crashes

		FATAL CRASHES							
				Both	No Alcohol				
		Only	Only	Alcohol	&				
		Alcohol	Drugs	& Drugs	No Drugs				
	Total	Involved	Involved	Involved	Involved				
Total Fatal	0	0	0	0	0				
Per 10M Vehicle Miles	0.00	0.00	0.00	0.00	0.00				
Per 100 Miles of Road	0.00	0.00	0.00	0.00	0.00				
Per 10K Population	0.00	0.00	0.00	0.00	0.00				

		PERSONS KILLED						
				Both	No Alcohol			
		Only	Only	Alcohol	&			
		Alcohol	Drugs	& Drugs	No Drugs			
	Total	Involved	Involved	Involved	Involved			
Total Fatal	0	0	0	0	0			
Per 10M Vehicle Miles	0.00	0.00	0.00	0.00	0.00			
Per 100 Miles of Road	0.00	0.00	0.00	0.00	0.00			
Per 10K Population	0.00	0.00	0.00	0.00	0.00			

#### 625i (1c) Total Property Damage (PD) Crashes

Only Only Alcohol & Alcohol Drugs & Drugs No Drugs Total Involved Involved Involved Involved			PROPERTY DAMAGE CRASHES						
Alcohol Drugs & Drugs No Drugs Total Involved Involved Involved Involved					Both	No Alcohol			
Total Involved Involved Involved Involved			Only	Only	Alcohol	&			
			Alcohol	Drugs	& Drugs	No Drugs			
Total Property Damage 441 18 4 1 418		Total	Involved	Involved	Involved	Involved			
Total Floperty Damage TTI 10 T	Total Property Damage	441	18	4	1	418			
Per 10M Vehicle Miles 20.31 0.83 0.18 0.05 19.2	Per 10M Vehicle Miles	20.31	0.83	0.18	0.05	19.25			
Per 100 Miles of Road 59.14 2.41 0.54 0.13 56.0	Per 100 Miles of Road	59.14	2.41	0.54	0.13	56.06			
Per 10K Population 248.23 10.13 2.25 0.56 235.2	Per 10K Population	248.23	10.13	2.25	0.56	235.28			

		Persons	*Convictions
	Description and Charge Code	Arrested	of Residents
625 (1)(a),(b),(c)	OUIL (8027, 8028, 8031, 8032, 8041, 8042, 8044)	72	19
625 (3)	IMPAIRED (8033, 8043)	12	32
625 (4)	DRUG OR ALC. DEATH CRASH (8039, 8046)	0	0
625 (5)	OUIL INJURY CRASH (8047)	0	0
625 (6)	UNDER 21 .02 & OVER (8050)	0	0
625 (7)	CHILD ENDANGERMENT (8030)	1	0
625 (8)	OWPD (8029)	0	0
625m	CDL DRIVER .04 & OVER (8048)	0	0
	TOTAL	85	51

	ARRESTS							
	Males	Females	Total					
TOTAL	64	21	85					
Per 10M Vehicle Miles	2.95	0.97	3.91					
Per 100 Miles of Road	8.58	2.82	11.40					
Per 10K Population	36.02	11.82	47.84					

<sup>\*</sup>Not related to county of arrest. Felonies may be from prior year arrests.

Date Run: Page: 4/28/2021 10

#### **BENZIE**

Arresting Agency	Instrument Number	Breath Test Totals	.00	.0107	.0809	<u>.1016</u>	.1799	Blood Test Totals	.00 .0	0107	.0809	<u>.1016</u>	<u>.1799</u>	Refused	<u>Total</u>
SO BENZIE CO	10110	20	0	1	0	13	6	8	8	0	0	0	0	6	34
PD FRANKFORT	10407	2	0	0	0	1	1	1	1	0	0	0	0	1	4
PD GD TRAVERSE TRIBAL	45969	1	0	0	0	1	0	0	0	0	0	0	0	1	2
MSP GAYLORD REG DISP #2	69073	0	0	0	0	0	0	1	1	0	0	0	0	0	1
MSP CADILLAC	83076	28	0	0	2	21	5	11	1	2	1	3	4	5	44
Totals:		51	0	1	2	36	12	21	11	2	1	3	4	13	85
Percent Totals:		60.00%						24.71%						15.29%	

2020 Michigan Annual Drunk Driving Audit	Berrien	(County #11)
Pursuant to MCL 257.625	Miles of Road in This County (2019):	2,002
Data on file as of 04/26/2021	Vehicle Miles Traveled (2019):	2,096,355,426
	County Population (2019):	153 401

		INJURY CRASHES							
				Both	No Alcohol				
		Only	Only	Alcohol	&				
		Alcohol	Drugs	& Drugs	No Drugs				
	Total	Involved	Involved	Involved	Involved				
Total Injury	699	65	18	4	612				
Per 10M Vehicle Miles	3.33	0.31	0.09	0.02	2.92				
Per 100 Miles of Road	34.91	3.25	0.90	0.20	30.57				
Per 10K Population	45.57	4.24	1.17	0.26	39.90				

		PERSONS INJURED							
				Both	No Alcohol				
		Only	Only	Alcohol	&				
		Alcohol	Drugs	& Drugs	No Drugs				
	Total	Involved	Involved	Involved	Involved				
Total Injury	976	90	31	7	848				
Per 10M Vehicle Miles	4.66	0.43	0.15	0.03	4.05				
Per 100 Miles of Road	48.75	4.49	1.55	0.35	42.35				
Per 10K Population	63.62	5.87	2.02	0.46	55.28				

#### 625i (1b) Total Fatal Crashes

0251 (1b) Total Latar Gra	01100								
		FATAL CRASHES							
				Both	No Alcohol				
		Only	Only	Alcohol	&				
		Alcohol	Drugs	& Drugs	No Drugs				
	Total	Involved	Involved	Involved	Involved				
Total Fatal	12	4	0	3	5				
Per 10M Vehicle Miles	0.06	0.02	0.00	0.01	0.02				
Per 100 Miles of Road	0.60	0.20	0.00	0.15	0.25				
Per 10K Population	0.78	0.26	0.00	0.20	0.33				

		PERSONS KILLED						
				Both	No Alcohol			
		Only	Only	Alcohol	&			
		Alcohol	Drugs	& Drugs	No Drugs			
	Total	Involved	Involved	Involved	Involved			
Total Fatal	12	4	0	3	5			
Per 10M Vehicle Miles	0.06	0.02	0.00	0.01	0.02			
Per 100 Miles of Road	0.60	0.20	0.00	0.15	0.25			
Per 10K Population	0.78	0.26	0.00	0.20	0.33			

#### 625i (1c) Total Property Damage (PD) Crashes

		PROPERTY DAMAGE CRASHES							
,				Both	No Alcohol				
		Only	Only	Alcohol	&				
		Alcohol	Drugs	& Drugs	No Drugs				
	Total	Involved	Involved	Involved	Involved				
Total Property Damage	3,190	82	22	15	3,071				
Per 10M Vehicle Miles	15.22	0.39	0.10	0.07	14.65				
Per 100 Miles of Road	159.32	4.10	1.10	0.75	153.38				
Per 10K Population	207.95	5.35	1.43	0.98	200.19				

		Persons	*Convictions
	Description and Charge Code	Arrested	of Residents
625 (1)(a),(b),(c)	OUIL (8027, 8028, 8031, 8032, 8041, 8042, 8044)	563	210
625 (3)	IMPAIRED (8033, 8043)	9	139
625 (4)	DRUG OR ALC. DEATH CRASH (8039, 8046)	3	1
625 (5)	OUIL INJURY CRASH (8047)	3	2
625 (6)	UNDER 21 .02 & OVER (8050)	2	0
625 (7)	CHILD ENDANGERMENT (8030)	3	3
625 (8)	OWPD (8029)	15	20
625m	CDL DRIVER .04 & OVER (8048)	0	0
	TOTAL	598	375

	ARRESTS									
·	Males	Females	Total							
TOTAL	438	160	598							
Per 10M Vehicle Miles	2.09	0.76	2.85							
Per 100 Miles of Road	21.88	7.99	29.87							
Per 10K Population	28.55	10.43	38.98							

<sup>\*</sup>Not related to county of arrest. Felonies may be from prior year arrests.

Date Run: Page: 4/28/2021 11

#### **BERRIEN**

Arresting Agency	Instrument Number	Breath Test Totals	<u>.00</u>	<u>.0107</u>	.0809	<u>.1016</u>	.1799 <sup>I</sup>	Blood Test Totals	<u>.00</u> .	0107	.0809	<u>.1016</u>	<u>.1799</u>	Refused	<u>Total</u>
MSP WAYLAND	03056	0	0	0	0	0	0	1	0	0	0	1	0	0	1
MSP NILES	11053	3	1	0	1	1	0	128	33	4	6	44	41	13	144
SO BERRIEN CO	11111	7	0	0	0	4	3	110	41	3	2	23	41	27	144
PD BARODA-LAKE TWP	11233	1	0	0	0	1	0	6	0	0	0	4	2	2	9
PD BENTON HARBOR	11248	0	0	0	0	0	0	4	1	0	0	0	3	1	5
PD BENTON TWP	11249	0	0	0	0	0	0	59	37	1	1	8	12	26	85
PD BERRIEN SPRG-ORONOKO	11252	2	0	0	0	1	1	11	1	0	0	1	9	1	14
PD BRIDGMAN	11268	0	0	0	0	0	0	4	1	0	0	2	1	3	7
PD BUCHANAN	11276	0	0	0	0	0	0	1	0	0	0	0	1	0	1
PD GRAND BEACH MICHIANA	11601	0	0	0	0	0	0	1	0	0	0	1	0	0	1
PD NEW BUFFALO	11611	2	0	0	1	1	0	7	4	0	1	1	1	9	18
PD NILES	11619	20	0	1	2	11	6	5	4	0	0	0	1	3	28
PD ST JOSEPH DPS	11726	4	0	0	1	2	1	51	22	0	4	14	11	5	60
PD LINCOLN TWP	11766	0	0	0	0	0	0	8	1	1	0	1	5	4	12
PD THREE OAKS	11779	0	0	0	0	0	0	3	0	0	0	1	2	0	3
PD WATERVLIET	11810	1	0	0	0	0	1	7	7	0	0	0	0	2	10
PD COLOMA TWP	11853	0	0	0	0	0	0	4	2	0	0	1	1	3	7
PD CHIKAMING TWP	11871	0	0	0	0	0	0	18	3	1	0	3	11	10	28
PD ST JOSEPH TWP	11877	2	0	0	0	1	1	7	2	0	0	0	5	0	9
SO CASS CO	14114	0	0	0	0	0	0	0	0	0	0	0	0	1	1
MSP 5TH DISTRICT HEADQUAR	R 80050	0	0	0	0	0	0	1	0	0	0	0	1	0	1
MSP PAW PAW	80051	0	0	0	0	0	0	1	0	0	0	1	0	1	2
US POKAGON BAND TRIBAL P	D DI009	0	0	0	0	0	0	1	0	0	0	0	1	0	1
US POKAGON TRIB-BERRIEN	DI009	0	0	0	0	0	0	4	3	0	1	0	0	3	7
Totals:		42	1	1	5	22	13	442	162	10	15	106	149	114	598
Percent Totals:		7.02%						73.91%						19.06%	

2020 Michigan Annual Drunk Driving Audit	Branch	(County #12)
Pursuant to MCL 257.625	Miles of Road in This County (2019):	1,170
Data on file as of 04/26/2021	Vehicle Miles Traveled (2019):	512,407,381
	County Population (2019):	43.517

		IN	JURY CRASHI	S		
				Both	No Alcohol	
		Only	Only	Alcohol	&	
		Alcohol	Drugs	& Drugs	No Drugs	
	Total	Involved	Involved	Involved	Involved	
Total Injury	166	14	4	4	144	
Per 10M Vehicle Miles	3.24	0.27	0.08	0.08	2.81	
Per 100 Miles of Road	14.19	1.20	0.34	0.34	12.31	
Per 10K Population	38.15	3.22	0.92	0.92	33.09	

		PEI	RSONS INJUR	ED		
				Both	No Alcohol	
		Only	Only	Alcohol	&	
		Alcohol	Drugs	& Drugs	No Drugs	
	Total	Involved	Involved	Involved	Involved	
Total Injury	221	17	5	7	192	
Per 10M Vehicle Miles	4.31	0.33	0.10	0.14	3.75	
Per 100 Miles of Road	18.89	1.45	0.43	0.60	16.41	
Per 10K Population	50.78	3.91	1.15	1.61	44.12	

#### 625i (1b) Total Fatal Crashes

		FATAL CRASHES											
		ΓF	TAL CRASHE	:5									
				Both	No Alcohol								
		Only Only Alcohol		&									
		Alcohol	Drugs	& Drugs	No Drugs								
	Total	Involved	Involved	Involved	Involved								
Total Fatal	3	1	0	0	2								
Per 10M Vehicle Miles	0.06	0.02	0.00	0.00	0.04								
Per 100 Miles of Road	0.26	0.09	0.00	0.00	0.17								
Per 10K Population	0.69	0.23	0.00	0.00	0.46								

		PERSONS KILLED											
				Both	No Alcohol								
		Only	Only	Alcohol	&								
		Alcohol	Drugs	& Drugs	No Drugs								
	Total	Involved	Involved	Involved	Involved								
Total Fatal	3	1	0	0	2								
Per 10M Vehicle Miles	0.06	0.02	0.00	0.00	0.04								
Per 100 Miles of Road	0.26	0.09	0.00	0.00	0.17								
Per 10K Population	0.69	0.23	0.00	0.00	0.46								

#### 625i (1c) Total Property Damage (PD) Crashes

		PROPER1	Y DAMAGE C	RASHES	
·				Both	No Alcohol
	Only Only		Alcohol	&	
		Alcohol	Drugs	& Drugs	No Drugs
	Total	Involved	Involved	Involved	Involved
Total Property Damage	1,274	18	2	0	1,254
Per 10M Vehicle Miles	24.86	0.35	0.04	0.00	24.47
Per 100 Miles of Road	108.91	1.54	0.17	0.00	107.20
Per 10K Population	292.76	4.14	0.46	0.00	288.16

		Persons	*Convictions
	Description and Charge Code	Arrested	of Residents
625 (1)(a),(b),(c)	OUIL (8027, 8028, 8031, 8032, 8041, 8042, 8044)	88	31
625 (3)	IMPAIRED (8033, 8043)	2	43
625 (4)	DRUG OR ALC. DEATH CRASH (8039, 8046)	0	0
625 (5)	OUIL INJURY CRASH (8047)	0	0
625 (6)	UNDER 21 .02 & OVER (8050)	1	1
625 (7)	CHILD ENDANGERMENT (8030)	0	2
625 (8)	OWPD (8029)	1	1
625m	CDL DRIVER .04 & OVER (8048)	0	0
	TOTAL	92	78

		ARRESTS	
•	Males	Females	Total
TOTAL	76	16	92
Per 10M Vehicle Miles	1.48	0.31	1.80
Per 100 Miles of Road	6.50	1.37	7.86
Per 10K Population	17.46	3.68	21.14

<sup>\*</sup>Not related to county of arrest. Felonies may be from prior year arrests.

Date Run: Page: 4/28/2021 12

#### **BRANCH**

Arresting Agency	Instrument Number	Breath Test Totals	.00	<u>.0107</u>	.0809	<u>.1016</u>	<u>.1799</u>	Blood Test Totals	.00 .0	0107	.0809	<u>.1016</u>	<u>.1799</u>	Refused	<u>Total</u>
MSP NILES	11053	1	0	0	1	0	0	0	0	0	0	0	0	0	1
SO BRANCH CO	12112	2	0	0	0	1	1	1	0	0	0	1	0	0	3
PD BRONSON	12272	6	0	0	1	2	3	2	1	0	0	1	0	0	8
PD COLDWATER	12322	9	0	0	1	4	4	7	6	0	0	0	1	6	22
PD QUINCY	12688	0	0	0	0	0	0	1	1	0	0	0	0	0	1
PD UNION CITY	12790	1	0	0	0	1	0	0	0	0	0	0	0	0	1
MSP MARSHALL	13043	22	0	2	0	10	10	26	11	0	1	8	6	7	55
MI DNR LAW ENFORCEMENT	33998	0	0	0	0	0	0	1	1	0	0	0	0	0	1
Totals:		41	0	2	3	18	18	38	20	0	1	10	7	13	92
Percent Totals:		44.57%						41.30%						14.13%	

2020 Michigan Annual Drunk Driving Audit	Calhoun	(County #13)
Pursuant to MCL 257.625	Miles of Road in This County (2019):	1,961
Data on file as of 04/26/2021	Vehicle Miles Traveled (2019):	1,755,556,177
	County Population (2019)	134 159

	INJURY CRASHES											
		Both No										
		Only	Only	Alcohol	&							
		& Drugs	No Drugs									
	Total	Involved	Involved	Involved	Involved							
Total Injury	467	32	10	12	413							
Per 10M Vehicle Miles	2.66	0.18	0.06	0.07	2.35							
Per 100 Miles of Road	23.81	1.63	0.51	0.61	21.06							
Per 10K Population	34.81	2.39	0.75	0.89	30.78							

	PERSONS INJURED											
				Both	No Alcohol							
		Only Only Alcohol										
		No Drugs										
	Total	Involved	Involved	Involved	Involved							
Total Injury	630	44	17	16	553							
Per 10M Vehicle Miles	3.59	0.25	0.10	0.09	3.15							
Per 100 Miles of Road	32.12	2.24	0.87	0.82	28.20							
Per 10K Population	46.96	3.28	1.27	1.19	41.22							

#### 625i (1b) Total Fatal Crashes

6251 (1D) Total Fatal Cra	51165											
		FATAL CRASHES										
!		Both No Alc										
		Only	Only	Alcohol	&							
		Alcohol	Drugs	& Drugs	No Drugs							
	Total	Involved	Involved	Involved	Involved							
Total Fatal	20	5	2	1	12							
Per 10M Vehicle Miles	0.11	0.03	0.01	0.01	0.07							
Per 100 Miles of Road	1.02	0.25	0.10	0.05	0.61							
Per 10K Population	1.49	0.37	0.15	0.07	0.89							

	PERSONS KILLED												
		Both No Alcohol											
		Only Only Alcohol & Alcohol Drugs & Drugs No Drugs											
	Total	Involved	Involved	Involved	Involved								
Total Fatal	20	5	2	1	12								
Per 10M Vehicle Miles	0.11	0.03	0.01	0.01	0.07								
Per 100 Miles of Road	1.02	0.25	0.10	0.05	0.61								
Per 10K Population	1.49	0.37	0.15	0.07	0.89								

#### 625i (1c) Total Property Damage (PD) Crashes

		PROPERTY DAMAGE CRASHES											
·		Both No Al											
		Only	Alcohol	&									
		Alcohol Drugs & Drugs No D											
	Total	Involved	Involved	Involved	Involved								
Total Property Damage	2,935	68	12	15	2,840								
Per 10M Vehicle Miles	16.72	0.39	0.07	0.09	16.18								
Per 100 Miles of Road	149.65	3.47	0.61	0.76	144.80								
Per 10K Population	218.77	5.07	0.89	1.12	211.69								

		Persons	*Convictions
	Description and Charge Code	Arrested	of Residents
625 (1)(a),(b),(c)	OUIL (8027, 8028, 8031, 8032, 8041, 8042, 8044)	359	183
625 (3)	IMPAIRED (8033, 8043)	10	141
625 (4)	DRUG OR ALC. DEATH CRASH (8039, 8046)	0	0
625 (5)	OUIL INJURY CRASH (8047)	0	1
625 (6)	UNDER 21 .02 & OVER (8050)	1	1
625 (7)	CHILD ENDANGERMENT (8030)	0	4
625 (8)	OWPD (8029)	0	3
625m	CDL DRIVER .04 & OVER (8048)	0	0
	TOTAL	370	333

	ARRESTS									
	Males	Females	Total							
TOTAL	259	111	370							
Per 10M Vehicle Miles	1.48	0.63	2.11							
Per 100 Miles of Road	13.21	5.66	18.87							
Per 10K Population	19.31	8.27	27.58							

<sup>\*</sup>Not related to county of arrest. Felonies may be from prior year arrests.

Date Run: Page: 4/28/2021 13

#### **CALHOUN**

Arresting Agency	Instrument Number	Breath Test Totals	.00	<u>.0107</u>	.0809	<u>.1016</u>	<u>.1799</u>	Blood Test Totals	.00 .	0107	.0809	<u>.1016</u>	<u>.1799</u>	Refused	<u>Total</u>
MSP MARSHALL	13043	35	4	1	4	14	12	25	10	1	0	8	6	5	65
SO CALHOUN CO	13113	1	0	0	0	0	1	49	6	2	4	16	21	24	74
PD ALBION	13207	0	0	0	0	0	0	11	7	1	1	1	1	4	15
PD BATTLE CREEK	13237	76	2	3	4	22	45	41	40	0	0	1	0	56	173
PD EMMETT TWP	13379	6	0	0	0	1	5	3	3	0	0	0	0	4	13
PD MARSHALL	13560	7	0	1	2	2	2	15	7	0	0	5	3	4	26
MI DNR LAW ENFORCEMENT	33998	0	0	0	0	0	0	0	0	0	0	0	0	1	1
MSP JACKSON	38041	0	0	0	0	0	0	1	1	0	0	0	0	0	1
MSP PAW PAW	80051	0	0	0	0	0	0	0	0	0	0	0	0	1	1
PD HURON POTAWATOMI BAN	IC DI070	0	0	0	0	0	0	1	1	0	0	0	0	0	1
Totals:		125	6	5	10	39	65	146	75	4	5	31	31	99	370
Percent Totals:		33.78%						39.46%						26.76%	

2020 Michigan Annual Drunk Driving Audit	Cass	(County #14)
Pursuant to MCL 257.625	Miles of Road in This County (2019):	1,205
Data on file as of 04/26/2021	Vehicle Miles Traveled (2019):	491,179,747
	County Population (2019)	51 787

` '										
	INJURY CRASHES									
		No Alcohol								
		Only	Only	Alcohol	&					
		Alcohol Drugs & Drugs		No Drugs						
	Total	Involved	Involved	Involved	Involved					
Total Injury	234	30	4	5	195					
Per 10M Vehicle Miles	4.76	0.61	0.08	0.10	3.97					
Per 100 Miles of Road	19.41	2.49	0.33	0.41	16.18					
Per 10K Population	45.19	5.79	0.77	0.97	37.65					

	PERSONS INJURED									
		Both No Alco								
		Only	Only	Alcohol	&					
		Alcohol	Drugs	& Drugs	No Drugs					
	Total	Involved	Involved	Involved	Involved					
Total Injury	337	37	8	13	279					
Per 10M Vehicle Miles	6.86	0.75	0.16	0.26	5.68					
Per 100 Miles of Road	27.96	3.07	0.66	1.08	23.15					
Per 10K Population	65.07	7.14	1.54	2.51	53.87					

#### 625i (1b) Total Fatal Crashes

ozor (15) Total Fatta Grashes											
		FATAL CRASHES									
			Both	No Alcohol							
		Only	Only	Alcohol	&						
		Alcohol	Drugs	& Drugs	No Drugs						
	Total	Involved	Involved	Involved	Involved						
Total Fatal	9	1	2	3	3						
Per 10M Vehicle Miles	0.18	0.02	0.04	0.06	0.06						
Per 100 Miles of Road	0.75	0.08	0.17	0.25	0.25						
Per 10K Population	1.74	0.19	0.39	0.58	0.58						

	PERSONS KILLED									
		Both No Alco								
		Only	Only	Alcohol	&					
		Alcohol	Drugs	& Drugs	No Drugs					
	Total	Involved	Involved	Involved	Involved					
Total Fatal	10	1	2	4	3					
Per 10M Vehicle Miles	0.20	0.02	0.04	0.08	0.06					
Per 100 Miles of Road	0.83	0.08	0.17	0.33	0.25					
Per 10K Population	1.93	0.19	0.39	0.77	0.58					

## 625i (1c) Total Property Damage (PD) Crashes

	PROPERTY DAMAGE CRASHES								
·				Both	No Alcohol				
		Only	Only	Alcohol	&				
		& Drugs	No Drugs						
	Total	Involved	Involved	Involved	Involved				
Total Property Damage	1,196	25	5	2	1,164				
Per 10M Vehicle Miles	24.35	0.51	0.10	0.04	23.70				
Per 100 Miles of Road	99.23	2.07	0.41	0.17	96.57				
Per 10K Population	230.95	4.83	0.97	0.39	224.77				

		Persons	*Convictions
	Description and Charge Code	Arrested	of Residents
625 (1)(a),(b),(c)	OUIL (8027, 8028, 8031, 8032, 8041, 8042, 8044)	100	60
625 (3)	IMPAIRED (8033, 8043)	2	37
625 (4)	DRUG OR ALC. DEATH CRASH (8039, 8046)	0	0
625 (5)	OUIL INJURY CRASH (8047)	0	0
625 (6)	UNDER 21 .02 & OVER (8050)	0	0
625 (7)	CHILD ENDANGERMENT (8030)	0	2
625 (8)	OWPD (8029)	1	2
625m	CDL DRIVER .04 & OVER (8048)	0	0
	TOTAL	103	101

	ARRESTS							
	Males	Females	Total					
TOTAL	83	20	103					
Per 10M Vehicle Miles	1.69	0.41	2.10					
Per 100 Miles of Road	6.89	1.66	8.55					
Per 10K Population	16.03	3.86	19.89					

<sup>\*</sup>Not related to county of arrest. Felonies may be from prior year arrests.

Date Run: Page: 4/28/2021 14

**CASS** 

Arresting Agency	Instrument Number	Breath Test Totals	<u>.00</u>	<u>.0107</u>	.0809	<u>.1016</u>	<u>.1799</u>	Blood Test Totals	<u>.00</u> .00	0107	.0809	<u>.1016</u>	.1799	Refused	<u>Total</u>
MSP NILES	11053	5	1	1	0	1	2	24	2	0	2	7	13	2	31
SO CASS CO	14114	6	0	0	2	1	3	24	23	0	0	1	0	4	34
PD CASSOPOLIS	14297	0	0	0	0	0	0	1	1	0	0	0	0	1	2
PD DOWAGIAC	14354	1	0	0	0	1	0	8	7	0	0	0	1	2	11
PD ONTWA TWP-EDWARDS	BRG 14372	4	0	0	0	1	3	12	11	0	0	1	0	2	18
US POKAGON BAND TRIBAL	PD DI009	2	0	0	1	1	0	5	5	0	0	0	0	0	7
Totals:		18	1	1	3	5	8	74	49	0	2	9	14	11	103
Percent Totals:		17.48%						71.84%						10.68%	

2020 Michigan Annual Drunk Driving Audit	Charlevoix	(County #15)
Pursuant to MCL 257.625	Miles of Road in This County (2019):	853
Data on file as of 04/26/2021	Vehicle Miles Traveled (2019):	278,450,878
	County Population (2019)	26 143

	INJURY CRASHES									
				Both	No Alcohol					
		Only	Only	Alcohol	&					
		& Drugs	No Drugs							
	Total	Involved	Involved	Involved	Involved					
Total Injury	92	9	3	4	76					
Per 10M Vehicle Miles	3.30	0.32	0.11	0.14	2.73					
Per 100 Miles of Road	10.78	1.05	0.35	0.47	8.90					
Per 10K Population	35.19	3.44	1.15	1.53	29.07					

	PERSONS INJURED									
		Both No A								
		Only	Only	Alcohol	&					
		Alcohol	Drugs	& Drugs	No Drugs					
	Total	Involved	Involved	Involved	Involved					
Total Injury	131	11	6	7	107					
Per 10M Vehicle Miles	4.70	0.40	0.22	0.25	3.84					
Per 100 Miles of Road	15.35	1.29	0.70	0.82	12.54					
Per 10K Population	50.11	4.21	2.30	2.68	40.93					

#### 625i (1b) Total Fatal Crashes

ozor (1b) Total Fatal Orașiles									
		FATAL CRASHES							
		Both							
		Only	Only	Alcohol	&				
		Alcohol	Drugs	& Drugs	No Drugs				
	Total	Involved	Involved	Involved	Involved				
Total Fatal	3	1	0	0	2				
Per 10M Vehicle Miles	0.11	0.04	0.00	0.00	0.07				
Per 100 Miles of Road	0.35	0.12	0.00	0.00	0.23				
Per 10K Population	1.15	0.38	0.00	0.00	0.77				

		PERSONS KILLED							
		Both							
		Only	Only	Alcohol	&				
		Alcohol	Drugs	& Drugs	No Drugs				
	Total	Involved	Involved	Involved	Involved				
Total Fatal	3	1	0	0	2				
Per 10M Vehicle Miles	0.11	0.04	0.00	0.00	0.07				
Per 100 Miles of Road	0.35	0.12	0.00	0.00	0.23				
Per 10K Population	1.15	0.38	0.00	0.00	0.77				

## 625i (1c) Total Property Damage (PD) Crashes

	PROPERTY DAMAGE CRASHES							
·		Both N						
		Only	Only	Alcohol	&			
		Alcohol	Drugs	& Drugs	No Drugs			
	Total	Involved	Involved	Involved	Involved			
Total Property Damage	849	12	1	2	834			
Per 10M Vehicle Miles	30.49	0.43	0.04	0.07	29.95			
Per 100 Miles of Road	99.48	1.41	0.12	0.23	97.72			
Per 10K Population	324.75	4.59	0.38	0.77	319.01			

		Persons	*Convictions
	Description and Charge Code	Arrested	of Residents
625 (1)(a),(b),(c)	OUIL (8027, 8028, 8031, 8032, 8041, 8042, 8044)	91	46
625 (3)	IMPAIRED (8033, 8043)	7	44
625 (4)	DRUG OR ALC. DEATH CRASH (8039, 8046)	0	0
625 (5)	OUIL INJURY CRASH (8047)	0	0
625 (6)	UNDER 21 .02 & OVER (8050)	0	3
625 (7)	CHILD ENDANGERMENT (8030)	0	0
625 (8)	OWPD (8029)	0	2
625m	CDL DRIVER .04 & OVER (8048)	0	0
	TOTAL	98	95

	ARRESTS							
·	Males	Females	Total					
TOTAL	73	25	98					
Per 10M Vehicle Miles	2.62	0.90	3.52					
Per 100 Miles of Road	8.55	2.93	11.48					
Per 10K Population	27.92	9.56	37.49					

<sup>\*</sup>Not related to county of arrest. Felonies may be from prior year arrests.

Date Run: Page: 4/28/2021 15

**CHARLEVOIX** 

Arresting Agency	Instrument Number	Breath Test Totals	<u>.00</u>	<u>.0107</u>	.0809	<u>.1016</u>	<u>.1799</u>	Blood Test Totals	<u>.00</u> .0	0107	.0809	<u>.1016</u>	<u>.1799</u>	Refused	<u>Total</u>
SO CHARLEVOIX CO	15115	12	1	0	1	4	6	8	8	0	0	0	0	5	25
PD BOYNE CITY	15264	20	0	1	2	9	8	7	6	0	0	0	1	6	33
PD CHARLEVOIX	15306	7	0	0	1	4	2	6	5	0	0	0	1	0	13
PD EAST JORDAN	15362	0	0	0	0	0	0	3	1	0	0	0	2	0	3
MSP EMERGENCY SUPPORT 1	E 33001	1	0	0	0	0	1	0	0	0	0	0	0	0	1
MSP GAYLORD	69073	6	0	2	0	3	1	17	3	2	1	7	4	0	23
Totals:		46	1	3	4	20	18	41	23	2	1	7	8	11	98
Percent Totals:		46.94%						41.84%						11.22%	

2020 Michigan Annual Drunk Driving Audit	Cheboygan	(County #16)
Pursuant to MCL 257.625	Miles of Road in This County (2019):	1,312
Data on file as of 04/26/2021	Vehicle Miles Traveled (2019):	470,877,663
	County Population (2019):	25,276

		INJURY CRASHES						
		Both N						
		Only	Only	Alcohol	&			
		Alcohol	Drugs	& Drugs	No Drugs			
	Total	Involved	Involved	Involved	Involved			
Total Injury	108	11	3	0	94			
Per 10M Vehicle Miles	2.29	0.23	0.06	0.00	2.00			
Per 100 Miles of Road	8.23	0.84	0.23	0.00	7.16			
Per 10K Population	42.73	4.35	1.19	0.00	37.19			

		PERSONS INJURED							
		Both No Alco							
		Only	Only	Alcohol	&				
		Alcohol	Drugs	& Drugs	No Drugs				
	Total	Involved	Involved	Involved	Involved				
Total Injury	145	11	6	0	128				
Per 10M Vehicle Miles	3.08	0.23	0.13	0.00	2.72				
Per 100 Miles of Road	11.05	0.84	0.46	0.00	9.75				
Per 10K Population	57.37	4.35	2.37	0.00	50.64				

#### 625i (1b) Total Fatal Crashes

,									
		F.A	TAL CRASHE	:5					
		Both							
		Only	Only	Alcohol	&				
		Alcohol	Drugs	& Drugs	No Drugs				
	Total	Involved	Involved	Involved	Involved				
Total Fatal	3	0	0	0	3				
Per 10M Vehicle Miles	0.06	0.00	0.00	0.00	0.06				
Per 100 Miles of Road	0.23	0.00	0.00	0.00	0.23				
Per 10K Population	1.19	0.00	0.00	0.00	1.19				

		PERSONS KILLED							
		Both No							
		Only	Only	Alcohol	&				
		Alcohol	Drugs	& Drugs	No Drugs				
	Total	Involved	Involved	Involved	Involved				
Total Fatal	4	0	0	0	4				
Per 10M Vehicle Miles	0.08	0.00	0.00	0.00	0.08				
Per 100 Miles of Road	0.30	0.00	0.00	0.00	0.30				
Per 10K Population	1.58	0.00	0.00	0.00	1.58				

## 625i (1c) Total Property Damage (PD) Crashes

		PROPERTY DAMAGE CRASHES						
		Both						
		Only	Only	Alcohol	&			
		Alcohol	Drugs	& Drugs	No Drugs			
	Total	Involved	Involved	Involved	Involved			
Total Property Damage	813	13	0	7	793			
Per 10M Vehicle Miles	17.27	0.28	0.00	0.15	16.84			
Per 100 Miles of Road	61.96	0.99	0.00	0.53	60.44			
Per 10K Population	321.65	5.14	0.00	2.77	313.74			

		Persons	*Convictions
	Description and Charge Code	Arrested	of Residents
625 (1)(a),(b),(c)	OUIL (8027, 8028, 8031, 8032, 8041, 8042, 8044)	94	49
625 (3)	IMPAIRED (8033, 8043)	1	42
625 (4)	DRUG OR ALC. DEATH CRASH (8039, 8046)	0	0
625 (5)	OUIL INJURY CRASH (8047)	1	0
625 (6)	UNDER 21 .02 & OVER (8050)	0	1
625 (7)	CHILD ENDANGERMENT (8030)	0	0
625 (8)	OWPD (8029)	0	2
625m	CDL DRIVER .04 & OVER (8048)	1	0
	TOTAL	97	94

		ARRESTS										
·	Males	Females	Total									
TOTAL	74	23	97									
Per 10M Vehicle Miles	1.57	0.49	2.06									
Per 100 Miles of Road	5.64	1.75	7.39									
Per 10K Population	29.28	9.10	38.38									

<sup>\*</sup>Not related to county of arrest. Felonies may be from prior year arrests.

Date Run: Page:

4/28/2021 16

## **CHEBOYGAN**

Arresting Agency	Instrument Number	Breath Test <u>Totals</u>	.00	<u>.0107</u>	<u>.0809</u>	<u>.1016</u>	<u>.1799</u>	Blood Test Totals	.00.	0107	.0809	<u>.1016</u>	<u>.1799</u>	Refused	<u>Total</u>
SO CHEBOYGAN CO	16116	9	0	0	0	6	3	20	16	0	1	1	2	3	32
PD CHEBOYGAN	16309	3	0	0	1	1	1	7	6	0	0	1	0	1	11
PD MACKINAW CITY	16546	1	0	0	0	0	1	6	3	0	0	1	2	1	8
PD TUSCARORA TWP	16847	5	0	0	0	1	4	21	21	0	0	0	0	2	28
MI DNR LAW ENFORCEMENT	33998	1	0	0	0	0	1	0	0	0	0	0	0	0	1
MSP ST IGNACE	49083	0	0	0	0	0	0	1	0	0	0	0	1	0	1
MSP GAYLORD	69073	1	0	0	0	0	1	13	1	0	0	7	5	2	16
Totals:		20	0	0	1	8	11	68	47	0	1	10	10	9	97
Percent Totals:		20.62%						70.10%						9.28%	

Note: A small percentage of alcohol-related arrests may not be reported due to inaccurate entry of ORI numbers. This number is less than 1/2 percent.

2020 Michigan Annual Drunk Driving Audit	Chippewa	(County #17)
Pursuant to MCL 257.625	Miles of Road in This County (2019):	1,761
Data on file as of 04/26/2021	Vehicle Miles Traveled (2019):	380,188,419
	County Population (2019):	37,349

		IN	JURY CRASH	S		
				Both	No Alcohol	
		Only	Only	Alcohol	&	
		Alcohol	Drugs	& Drugs	No Drugs	
	Total	Involved	Involved	Involved	Involved	
Total Injury	121	14	3	6	98	
Per 10M Vehicle Miles	3.18	0.37	0.08	0.16	2.58	
Per 100 Miles of Road	6.87	0.79	0.17	0.34	5.56	
Per 10K Population	32.40	3.75	0.80	1.61	26.24	

		DEI	DOONE IN HID	ED	
		PEI	RSONS INJUR	ED	
				Both	No Alcohol
		Only	Only	Alcohol	&
		Alcohol	Drugs	& Drugs	No Drugs
	Total	Involved	Involved	Involved	Involved
Total Injury	156	18	4	8	126
Per 10M Vehicle Miles	4.10	0.47	0.11	0.21	3.31
Per 100 Miles of Road	8.86	1.02	0.23	0.45	7.15
Per 10K Population	41.77	4.82	1.07	2.14	33.74

## 625i (1b) Total Fatal Crashes

		FATAL CRASHES										
				Both	No Alcohol							
		Only	Only	Alcohol	&							
		Alcohol	Drugs	& Drugs	No Drugs							
	Total	Involved	Involved	Involved	Involved							
Total Fatal	6	1	1	1	3							
Per 10M Vehicle Miles	0.16	0.03	0.03	0.03	0.08							
Per 100 Miles of Road	0.34	0.06	0.06	0.06	0.17							
Per 10K Population	1.61	0.27	0.27	0.27	0.80							

		PERSONS KILLED											
				Both	No Alcohol								
		Only	Only	Alcohol	&								
		Alcohol	Drugs	& Drugs	No Drugs								
	Total	Involved	Involved	Involved	Involved								
Total Fatal	7	2	1	1	3								
Per 10M Vehicle Miles	0.18	0.05	0.03	0.03	0.08								
Per 100 Miles of Road	0.40	0.11	0.06	0.06	0.17								
Per 10K Population	1.87	0.54	0.27	0.27	0.80								

## 625i (1c) Total Property Damage (PD) Crashes

		PROPER1	Y DAMAGE C	RASHES	
				Both	No Alcohol
	Only Only Alcohol Drugs		Alcohol	&	
			& Drugs	No Drugs	
	Total	Involved	Involved	Involved	Involved
Total Property Damage	627	18	5	4	600
Per 10M Vehicle Miles	16.49	0.47	0.13	0.11	15.78
Per 100 Miles of Road	35.60	1.02	0.28	0.23	34.06
Per 10K Population	167.88	4.82	1.34	1.07	160.65

		Persons	*Convictions
	Description and Charge Code	Arrested	of Residents
625 (1)(a),(b),(c)	OUIL (8027, 8028, 8031, 8032, 8041, 8042, 8044)	166	93
625 (3)	IMPAIRED (8033, 8043)	6	42
625 (4)	DRUG OR ALC. DEATH CRASH (8039, 8046)	0	0
625 (5)	OUIL INJURY CRASH (8047)	0	0
625 (6)	UNDER 21 .02 & OVER (8050)	0	0
625 (7)	CHILD ENDANGERMENT (8030)	0	1
625 (8)	OWPD (8029)	1	1
625m	CDL DRIVER .04 & OVER (8048)	0	0
	TOTAL	173	137

	ARRESTS									
	Males	Females	Total							
TOTAL	121	52	173							
Per 10M Vehicle Miles	3.18	1.37	4.55							
Per 100 Miles of Road	6.87	2.95	9.82							
Per 10K Population	32.40	13.92	46.32							

<sup>\*</sup>Not related to county of arrest. Felonies may be from prior year arrests.

Date Run: Page: 4/28/2021 17

## **CHIPPEWA**

Arresting Agency	Instrument Number	<u>Breath Test</u> <u>Totals</u>	<u>.00</u>	<u>.0107</u>	.0809	<u>.1016</u>	<u>.1799</u>	Blood Test Totals	.00	.0107	.0809	<u>.1016</u>	<u>.1799</u>	Refused	<u>Total</u>
MSP SAULT STE MARIE	17093	21	0	1	1	16	3	34	8	2	5	12	7	4	59
SO CHIPPEWA CO	17117	9	0	0	0	3	6	13	13	0	0	0	0	5	27
PD KINROSS TWP	17508	1	0	0	0	0	1	0	0	0	0	0	0	0	1
PD SAULT STE MARIE	17734	38	0	0	2	15	21	21	21	0	0	0	0	17	76
MSP ST IGNACE	49083	1	0	0	0	0	1	1	1	0	0	0	0	0	2
PD SAULT STE MARIE TRIBAL	DI052	2	0	0	0	1	1	1	1	0	0	0	0	0	3
US BAY MILLS TRIBAL PD	DI054	2	0	0	0	1	1	2	2	0	0	0	0	1	5
Totals:		74	0	1	3	36	34	72	46	2	5	12	7	27	173
Percent Totals:		42.77%						41.62%						15.61%	

2020 Michigan Annual Drunk Driving Audit	Clare	(County #18)
Pursuant to MCL 257.625	Miles of Road in This County (2019):	1,139
Data on file as of 04/26/2021	Vehicle Miles Traveled (2019):	394,743,952
	County Population (2019):	30,950

	INJURY CRASHES										
		Both No									
		Only	Only	Alcohol	&						
		Alcohol	Drugs	& Drugs	No Drugs						
	Total	Involved	Involved	Involved	Involved						
Total Injury	150	16	6	2	126						
Per 10M Vehicle Miles	3.80	0.41	0.15	0.05	3.19						
Per 100 Miles of Road	13.17	1.41	0.53	0.18	11.07						
Per 10K Population	48.47	5.17	1.94	0.65	40.71						

	PERSONS INJURED									
		Both No Alc								
		Only	Only	Alcohol	&					
		Alcohol	Drugs	& Drugs	No Drugs					
	Total	Involved	Involved	Involved	Involved					
Total Injury	204	18	10	3	173					
Per 10M Vehicle Miles	5.17	0.46	0.25	0.08	4.38					
Per 100 Miles of Road	17.92	1.58	0.88	0.26	15.19					
Per 10K Population	65.91	5.82	3.23	0.97	55.90					

#### 625i (1b) Total Fatal Crashes

6251 (1b) Total Fatal Crashes										
		FATAL CRASHES								
·		Both								
		Only	Only	Alcohol	&					
		Alcohol	Drugs	& Drugs	No Drugs					
	Total	Involved	Involved	Involved	Involved					
Total Fatal	6	0	0	0	6					
Per 10M Vehicle Miles	0.15	0.00	0.00	0.00	0.15					
Per 100 Miles of Road	0.53	0.00	0.00	0.00	0.53					
Per 10K Population	1.94	0.00	0.00	0.00	1.94					

	PERSONS KILLED									
		Both No Alco								
		Only	Only	Alcohol	&					
		Alcohol	Drugs	& Drugs	No Drugs					
	Total	Involved	Involved	Involved	Involved					
Total Fatal	7	0	0	0	7					
Per 10M Vehicle Miles	0.18	0.00	0.00	0.00	0.18					
Per 100 Miles of Road	0.61	0.00	0.00	0.00	0.61					
Per 10K Population	2.26	0.00	0.00	0.00	2.26					

## 625i (1c) Total Property Damage (PD) Crashes

	PROPERTY DAMAGE CRASHES									
				Both	No Alcohol					
		Only	Only	Alcohol	&					
		Alcohol	Drugs	& Drugs	No Drugs					
	Total	Involved	Involved	Involved	Involved					
Total Property Damage	817	14	5	3	795					
Per 10M Vehicle Miles	20.70	0.35	0.13	0.08	20.14					
Per 100 Miles of Road	71.76	1.23	0.44	0.26	69.82					
Per 10K Population	263.97	4.52	1.62	0.97	256.87					

		Persons	*Convictions
	Description and Charge Code	Arrested	of Residents
625 (1)(a),(b),(c)	OUIL (8027, 8028, 8031, 8032, 8041, 8042, 8044)	89	79
625 (3)	IMPAIRED (8033, 8043)	7	32
625 (4)	DRUG OR ALC. DEATH CRASH (8039, 8046)	0	0
625 (5)	OUIL INJURY CRASH (8047)	0	1
625 (6)	UNDER 21 .02 & OVER (8050)	1	0
625 (7)	CHILD ENDANGERMENT (8030)	2	2
625 (8)	OWPD (8029)	1	2
625m	CDL DRIVER .04 & OVER (8048)	0	0
	TOTAL	100	116

	ARRESTS							
	Males	Females	Total					
TOTAL	68	32	100					
Per 10M Vehicle Miles	1.72	0.81	2.53					
Per 100 Miles of Road	5.97	2.81	8.78					
Per 10K Population	21.97	10.34	32.31					

<sup>\*</sup>Not related to county of arrest. Felonies may be from prior year arrests.

Date Run: Page: 4/28/2021 18

## **CLARE**

Arresting Agency	Instrument Number	Breath Test <u>Totals</u>	.00	<u>.0107</u>	.0809	<u>.1016</u>	<u>.1799</u>	Blood Test Totals	.00	.0107	.0809	<u>.1016</u>	<u>.1799</u>	Refused	<u>Total</u>
SO CLARE CO	18118	11	0	0	1	6	4	36	35	0	0	0	1	10	57
PD CLARE	18313	0	0	0	0	0	0	19	19	0	0	0	0	1	20
MSP EMERGENCY SUPPORT 1	ΓΕ 33001	1	0	0	0	0	1	0	0	0	0	0	0	0	1
MI DNR LAW ENFORCEMENT	33998	0	0	0	0	0	0	1	1	0	0	0	0	0	1
MSP MT PLEASANT	37063	9	0	0	1	6	2	5	4	0	0	1	0	5	19
MSP GAYLORD REG DISP #1	69073	1	0	0	0	1	0	0	0	0	0	0	0	0	1
MSP GAYLORD REG DISP #3	69073	1	0	0	0	1	0	0	0	0	0	0	0	0	1
Totals:		23	0	0	2	14	7	61	59	0	0	1	1	16	100
Percent Totals:		23.00%						61.00%						16.00%	

2020 Michigan Annual Drunk Driving Audit	Clinton	(County #19)
Pursuant to MCL 257.625	Miles of Road in This County (2019):	1,380
Data on file as of 04/26/2021	Vehicle Miles Traveled (2019):	1,166,799,040
	County Population (2019):	79 595

	INJURY CRASHES										
		Both									
		Only	Only	Alcohol	&						
		Alcohol Drugs & Drugs									
	Total	Involved	Involved	Involved	Involved						
Total Injury	234	14	7	5	208						
Per 10M Vehicle Miles	2.01	0.12	0.06	0.04	1.78						
Per 100 Miles of Road	16.95	1.01	0.51	0.36	15.07						
Per 10K Population	29.40	1.76	0.88	0.63	26.13						

	DEDOGNO IN HIDED									
	PERSONS INJURED									
		Both No Alc								
		Only	Only	Alcohol	&					
		Alcohol	Drugs	& Drugs	No Drugs					
	Total	Involved	Involved	Involved	Involved					
Total Injury	312	21	10	7	274					
Per 10M Vehicle Miles	2.67	0.18	0.09	0.06	2.35					
Per 100 Miles of Road	22.60	1.52	0.72	0.51	19.85					
Per 10K Population	39.20	2.64	1.26	0.88	34.42					

#### 625i (1b) Total Fatal Crashes

		FATAL CRASHES								
				Both	No Alcohol					
		Only	Only	Alcohol	&					
		Alcohol	Drugs	& Drugs	No Drugs					
	Total	Involved	Involved	Involved	Involved					
Total Fatal	10	1	0	2	7					
Per 10M Vehicle Miles	0.09	0.01	0.00	0.02	0.06					
Per 100 Miles of Road	0.72	0.07	0.00	0.14	0.51					
Per 10K Population	1.26	0.13	0.00	0.25	0.88					

		PERSONS KILLED							
		Both N							
		Only	Only	Alcohol	&				
		Alcohol	Drugs	& Drugs	No Drugs				
	Total	Involved	Involved	Involved	Involved				
Total Fatal	10	1	0	2	7				
Per 10M Vehicle Miles	0.09	0.01	0.00	0.02	0.06				
Per 100 Miles of Road	0.72	0.07	0.00	0.14	0.51				
Per 10K Population	1.26	0.13	0.00	0.25	0.88				

## 625i (1c) Total Property Damage (PD) Crashes

		PROPERTY DAMAGE CRASHES							
				Both	No Alcohol				
		Only	Only	Alcohol	&				
		Alcohol	Drugs	& Drugs	No Drugs				
	Total	Involved	Involved	Involved	Involved				
Total Property Damage	1,870	32	6	5	1,827				
Per 10M Vehicle Miles	16.03	0.27	0.05	0.04	15.66				
Per 100 Miles of Road	135.47	2.32	0.43	0.36	132.36				
Per 10K Population	234.94	4.02	0.75	0.63	229.54				

		Persons	*Convictions
	Description and Charge Code	Arrested	of Residents
625 (1)(a),(b),(c)	OUIL (8027, 8028, 8031, 8032, 8041, 8042, 8044)	184	64
625 (3)	IMPAIRED (8033, 8043)	3	68
625 (4)	DRUG OR ALC. DEATH CRASH (8039, 8046)	0	0
625 (5)	OUIL INJURY CRASH (8047)	0	0
625 (6)	UNDER 21 .02 & OVER (8050)	2	0
625 (7)	CHILD ENDANGERMENT (8030)	4	0
625 (8)	OWPD (8029)	0	0
625m	CDL DRIVER .04 & OVER (8048)	0	0
	TOTAL	193	132

	ARRESTS						
•	Males Females						
TOTAL	141	52	193				
Per 10M Vehicle Miles	1.21	0.45	1.65				
Per 100 Miles of Road	10.21	3.77	13.98				
Per 10K Population	17.71	6.53	24.25				

<sup>\*</sup>Not related to county of arrest. Felonies may be from prior year arrests.

Date Run: Page:

4/28/2021 19

## **CLINTON**

Arresting Agency	Instrument Number	Breath Test Totals	.00	<u>.0107</u>	.0809	<u>.1016</u>	<u>.1799</u>	Blood Test Totals	<u>.00</u> .	0107	.0809	<u>.1016</u>	<u>.1799</u>	Refused	<u>Total</u>
SO CLINTON CO	19119	54	1	2	3	28	20	54	25	1	4	4	20	12	120
PD BATH TWP	19236	6	0	0	1	2	3	5	5	0	0	0	0	1	12
PD DEWITT	19350	1	0	0	1	0	0	1	1	0	0	0	0	0	2
PD ST JOHNS	19725	8	0	0	0	1	7	8	8	0	0	0	0	1	17
PD DEWITT TWP	19857	11	0	0	0	8	3	9	5	1	0	1	2	6	26
PD CAPITAL REG AIR AUTH	19891	1	0	0	0	1	0	0	0	0	0	0	0	0	1
MSP 1ST DISTRICT HEADQUAR	33010	0	0	0	0	0	0	1	0	0	0	0	1	0	1
MSP LANSING	33011	5	0	0	0	3	2	8	1	1	1	1	4	1	14
Totals:		86	1	2	5	43	35	86	45	3	5	6	27	21	193
Percent Totals:		44.56%						44.56%						10.88%	

2020 Michigan Annual Drunk Driving Audit	Crawford	(County #20)
Pursuant to MCL 257.625	Miles of Road in This County (2019):	841
Data on file as of 04/26/2021	Vehicle Miles Traveled (2019):	321,989,905
	County Population (2019):	14.029

	INJURY CRASHES								
				Both	No Alcohol				
		Only	Only	Alcohol	&				
		Alcohol	Drugs	& Drugs	No Drugs				
	Total	Involved	Involved	Involved	Involved				
Total Injury	65	10	1	5	49				
Per 10M Vehicle Miles	2.02	0.31	0.03	0.16	1.52				
Per 100 Miles of Road	7.73	1.19	0.12	0.59	5.83				
Per 10K Population	46.33	7.13	0.71	3.56	34.93				

		PERSONS INJURED								
		Both								
		Only	Only	Alcohol	&					
		Alcohol	Drugs	& Drugs	No Drugs					
	Total	Involved	Involved	Involved	Involved					
Total Injury	90	12	2	6	70					
Per 10M Vehicle Miles	2.80	0.37	0.06	0.19	2.17					
Per 100 Miles of Road	10.70	1.43	0.24	0.71	8.32					
Per 10K Population	64.15	8.55	1.43	4.28	49.90					

#### 625i (1b) Total Fatal Crashes

0231 (1b) Total Fatal Grasiles										
		FATAL CRASHES								
				Both	No Alcohol					
		Only	Only	Alcohol	&					
		Alcohol	Drugs	& Drugs	No Drugs					
	Total	Involved	Involved	Involved	Involved					
Total Fatal	2	1	0	1	0					
Per 10M Vehicle Miles	0.06	0.03	0.00	0.03	0.00					
Per 100 Miles of Road	0.24	0.12	0.00	0.12	0.00					
Per 10K Population	1.43	0.71	0.00	0.71	0.00					

		PERSONS KILLED							
				Both	No Alcohol				
		Only	Only	Alcohol	&				
		Alcohol	Drugs	& Drugs	No Drugs				
	Total	Involved	Involved	Involved	Involved				
Total Fatal	2	1	0	1	0				
Per 10M Vehicle Miles	0.06	0.03	0.00	0.03	0.00				
Per 100 Miles of Road	0.24	0.12	0.00	0.12	0.00				
Per 10K Population	1.43	0.71	0.00	0.71	0.00				

## 625i (1c) Total Property Damage (PD) Crashes

PROPERTY DAMAGE CRASHES							
			Both	No Alcohol			
	Only	Only	Alcohol	&			
	Alcohol	Drugs	& Drugs	No Drugs			
Total	Involved	Involved	Involved	Involved			
510	17	2	3	488			
15.84	0.53	0.06	0.09	15.16			
60.63	2.02	0.24	0.36	58.02			
363.53	12.12	1.43	2.14	347.85			
	<b>510</b> 15.84 60.63	Only Alcohol Total Involved 510 17 15.84 0.53 60.63 2.02	Only         Only           Alcohol         Drugs           Total         Involved         Involved           510         17         2           15.84         0.53         0.06           60.63         2.02         0.24	Only         Only         Alcohol           Alcohol         Drugs         & Drugs           Total         Involved         Involved           15.84         0.53         0.06         0.09           60.63         2.02         0.24         0.36			

		Persons	*Convictions
	Description and Charge Code	Arrested	of Residents
625 (1)(a),(b),(c)	OUIL (8027, 8028, 8031, 8032, 8041, 8042, 8044)	92	18
625 (3)	IMPAIRED (8033, 8043)	7	33
625 (4)	DRUG OR ALC. DEATH CRASH (8039, 8046)	0	0
625 (5)	OUIL INJURY CRASH (8047)	0	0
625 (6)	UNDER 21 .02 & OVER (8050)	0	0
625 (7)	CHILD ENDANGERMENT (8030)	0	0
625 (8)	OWPD (8029)	0	2
625m	CDL DRIVER .04 & OVER (8048)	0	0
	TOTAL	99	53

		ARRESTS	
·	Males	Females	Total
TOTAL	81	18	99
Per 10M Vehicle Miles	2.52	0.56	3.07
Per 100 Miles of Road	9.63	2.14	11.77
Per 10K Population	57.74	12.83	70.57

<sup>\*</sup>Not related to county of arrest. Felonies may be from prior year arrests.

Date Run: Page: 4/28/2021 20

## **CRAWFORD**

Arresting Agency	Instrument Number	Breath Test Totals	<u>.00</u>	<u>.0107</u>	.0809	<u>.1016</u>	.1799	Blood Test Totals	<u>.00.</u>	0107	.0809	<u>.1016</u>	<u>.1799</u>	Refused	<u>Total</u>
SO CRAWFORD CO	20120	4	0	0	0	1	3	48	14	1	1	15	17	14	66
PD GRAYLING	20440	1	0	0	0	0	1	3	3	0	0	0	0	1	5
MSP 7TH DISTRICT HEADQUA	R 28070	0	0	0	0	0	0	1	1	0	0	0	0	0	1
MSP HOUGHTON LAKE	72075	7	0	1	2	4	0	17	7	0	1	2	7	3	27
Totals:		12	0	1	2	5	4	69	25	1	2	17	24	18	99
Percent Totals:		12.12%						69.70%						18.18%	

2020 Michigan Annual Drunk Driving	g Audit Delta	(County #21)
Pursuant to MCL 257.625	Miles of Road in This County (2019):	1,258
Data on file as of 04/26/2021	Vehicle Miles Traveled (2019):	417,810,983
	County Population (2019):	35,784

		IN	JURY CRASHI	S	
				Both	No Alcohol
		Only	Only	Alcohol	&
		Alcohol	Drugs	& Drugs	No Drugs
	Total	Involved	Involved	Involved	Involved
Total Injury	141	13	1	5	122
Per 10M Vehicle Miles	3.37	0.31	0.02	0.12	2.92
Per 100 Miles of Road	11.21	1.03	0.08	0.40	9.70
Per 10K Population	39.40	3.63	0.28	1.40	34.09

		PERSONS INJURED											
				Both	No Alcohol								
		Only	Only	Alcohol	&								
		Alcohol	Drugs	& Drugs	No Drugs								
	Total	Involved	Involved	Involved	Involved								
Total Injury	177	15	1	5	156								
Per 10M Vehicle Miles	4.24	0.36	0.02	0.12	3.73								
Per 100 Miles of Road	14.07	1.19	0.08	0.40	12.40								
Per 10K Population	49.46	4.19	0.28	1.40	43.59								

#### 625i (1b) Total Fatal Crashes

6251 (1b) Total Fatal Grasnes													
		FATAL CRASHES											
·				Both	No Alcohol								
		Only	Only	Alcohol	&								
		Alcohol	Drugs	& Drugs	No Drugs								
	Total	Involved	Involved	Involved	Involved								
Total Fatal	1	0	0	0	1								
Per 10M Vehicle Miles	0.02	0.00	0.00	0.00	0.02								
Per 100 Miles of Road	0.08	0.00	0.00	0.00	0.08								
Per 10K Population	0.28	0.00	0.00	0.00	0.28								

		PERSONS KILLED											
				Both	No Alcohol								
		Only	Only	Alcohol	&								
		Alcohol	Drugs	& Drugs	No Drugs								
	Total	Involved	Involved	Involved	Involved								
Total Fatal	1	0	0	0	1								
Per 10M Vehicle Miles	0.02	0.00	0.00	0.00	0.02								
Per 100 Miles of Road	0.08	0.00	0.00	0.00	0.08								
Per 10K Population	0.28	0.00	0.00	0.00	0.28								

## 625i (1c) Total Property Damage (PD) Crashes

		PROPERT	Y DAMAGE C	RASHES	
!				Both	No Alcohol
		Only	Only	Alcohol	&
		Alcohol	Drugs	& Drugs	No Drugs
	Total	Involved	Involved	Involved	Involved
Total Property Damage	945	21	6	3	915
Per 10M Vehicle Miles	22.62	0.50	0.14	0.07	21.90
Per 100 Miles of Road	75.14	1.67	0.48	0.24	72.76
Per 10K Population	264.08	5.87	1.68	0.84	255.70

		Persons	*Convictions	
	Description and Charge Code	Arrested	of Residents	
625 (1)(a),(b),(c)	OUIL (8027, 8028, 8031, 8032, 8041, 8042, 8044)	188	84	
625 (3)	IMPAIRED (8033, 8043)	4	30	
625 (4)	DRUG OR ALC. DEATH CRASH (8039, 8046)	0	0	
625 (5)	OUIL INJURY CRASH (8047)	0	0	
625 (6)	UNDER 21 .02 & OVER (8050)	0	2	
625 (7)	CHILD ENDANGERMENT (8030)	0	0	
625 (8)	OWPD (8029)	2	2	
625m	CDL DRIVER .04 & OVER (8048)	0	0	
	TOTAL	194	118	

	ARRESTS									
·	Males	Females	Total							
TOTAL	130	64	194							
Per 10M Vehicle Miles	3.11	1.53	4.64							
Per 100 Miles of Road	10.34	5.09	15.43							
Per 10K Population	36.33	17.89	54.21							

<sup>\*</sup>Not related to county of arrest. Felonies may be from prior year arrests.

Date Run: Page: 4/28/2021 21

## **DELTA**

Arresting Agency	Instrument Number	Breath Test <u>Totals</u>	<u>.00</u>	<u>.0107</u>	.0809	<u>.1016</u>	<u>.1799</u>	Blood Test Totals	<u>.00</u>	.0107	.0809	<u>.1016</u>	<u>.1799</u>	Refused	<u>Total</u>
MSP GLADSTONE	21085	5	0	0	0	4	1	46	17	1	2	6	20	7	58
SO DELTA CO	21121	10	0	0	0	4	6	26	12	0	0	3	11	6	42
PD ESCANABA	21382	0	0	0	0	0	0	61	29	0	0	12	20	12	73
PD GLADSTONE	21424	0	0	0	0	0	0	12	5	1	1	1	4	2	14
MSP UNDERWATER RECOVER	RY 33001	0	0	0	0	0	0	1	1	0	0	0	0	0	1
MI DNR LAW ENFORCEMENT	33998	0	0	0	0	0	0	1	1	0	0	0	0	0	1
MSP MANISTIQUE OUTPOST	77084	0	0	0	0	0	0	4	4	0	0	0	0	1	5
Totals:		15	0	0	0	8	7	151	69	2	3	22	55	28	194
Percent Totals:		7.73%						77.84%						14.43%	

2020 Michigan Annual Drunk Driving Audit	Dickinson	(County #22)
Pursuant to MCL 257.625	Miles of Road in This County (2019):	764
Data on file as of 04/26/2021	Vehicle Miles Traveled (2019):	222,780,169
	County Population (2019):	25,239

` '											
	INJURY CRASHES										
		Both No Alc									
		Only	Only	Alcohol	&						
		Alcohol Drugs & Drugs									
	Total	Involved	Involved	Involved	Involved						
Total Injury	98	10	3	2	83						
Per 10M Vehicle Miles	4.40	0.45	0.13	0.09	3.73						
Per 100 Miles of Road	12.82	1.31	0.39	0.26	10.86						
Per 10K Population	38.83	3.96	1.19	0.79	32.89						

	PERSONS INJURED									
		Both No Alcoh								
		Only	Only	Alcohol	&					
		Alcohol	Drugs	& Drugs	No Drugs					
	Total	Involved	Involved	Involved	Involved					
Total Injury	135	11	4	2	118					
Per 10M Vehicle Miles	6.06	0.49	0.18	0.09	5.30					
Per 100 Miles of Road	17.66	1.44	0.52	0.26	15.44					
Per 10K Population	53.49	4.36	1.58	0.79	46.75					

#### 625i (1b) Total Fatal Crashes

6251 (1b) Total Fatal Crasnes											
		FATAL CRASHES									
·				Both	No Alcohol						
		Only	Only	Alcohol	&						
		Alcohol	Drugs	& Drugs	No Drugs						
	Total	Involved	Involved	Involved	Involved						
Total Fatal	3	0	1	0	2						
Per 10M Vehicle Miles	0.13	0.00	0.04	0.00	0.09						
Per 100 Miles of Road	0.39	0.00	0.13	0.00	0.26						
Per 10K Population	1.19	0.00	0.40	0.00	0.79						

	PERSONS KILLED									
		Both								
		Only	Only	Alcohol	&					
		Alcohol	Drugs	& Drugs	No Drugs					
	Total	Involved	Involved	Involved	Involved					
Total Fatal	5	0	1	0	4					
Per 10M Vehicle Miles	0.22	0.00	0.04	0.00	0.18					
Per 100 Miles of Road	0.65	0.00	0.13	0.00	0.52					
Per 10K Population	1.98	0.00	0.40	0.00	1.58					

## 625i (1c) Total Property Damage (PD) Crashes

	PROPERTY DAMAGE CRASHES									
·				Both	No Alcohol					
		Only	Only	Alcohol	&					
		No Drugs								
	Total	Involved	Involved	Involved	Involved					
Total Property Damage	670	8	2	1	659					
Per 10M Vehicle Miles	30.07	0.36	0.09	0.04	29.58					
Per 100 Miles of Road	87.65	1.05	0.26	0.13	86.21					
Per 10K Population	265.46	3.17	0.79	0.40	261.10					

		Persons	*Convictions
	Description and Charge Code	Arrested	of Residents
625 (1)(a),(b),(c)	OUIL (8027, 8028, 8031, 8032, 8041, 8042, 8044)	115	59
625 (3)	IMPAIRED (8033, 8043)	0	38
625 (4)	DRUG OR ALC. DEATH CRASH (8039, 8046)	0	0
625 (5)	OUIL INJURY CRASH (8047)	1	0
625 (6)	UNDER 21 .02 & OVER (8050)	1	2
625 (7)	CHILD ENDANGERMENT (8030)	0	0
625 (8)	OWPD (8029)	21	0
625m	CDL DRIVER .04 & OVER (8048)	0	0
	TOTAL	138	99

	ARRESTS						
·	Males Females Tota						
TOTAL	101	37	138				
Per 10M Vehicle Miles	4.53	1.66	6.19				
Per 100 Miles of Road	13.21	4.84	18.05				
Per 10K Population	40.02	14.66	54.68				

<sup>\*</sup>Not related to county of arrest. Felonies may be from prior year arrests.

Date Run: Page: 4/28/2021 22

## **DICKINSON**

Arresting Agency	Instrument Number	Breath Test <u>Totals</u>	<u>.00</u>	<u>.0107</u>	.0809	<u>.1016</u>	.1799	Blood Test <u>Totals</u>	.00	.0107	.0809	<u>.1016</u>	.1799	Refused	<u>Total</u>
MSP IRON MOUNTAIN	22086	5	0	0	1	3	1	48	31	1	0	9	7	5	58
SO DICKINSON CO	22122	0	0	0	0	0	0	31	16	2	0	8	5	4	35
PD IRON MOUNTAIN	22492	0	0	0	0	0	0	27	23	0	0	1	3	1	28
PD KINGSFORD PSD	22507	0	0	0	0	0	0	8	2	0	0	4	2	1	9
PD NORWAY	22626	0	0	0	0	0	0	4	4	0	0	0	0	0	4
MSP 8TH DISTRICT HEADQUAR	<sup>-</sup> 52080	2	0	0	0	1	1	2	1	0	0	0	1	0	4
Totals:		7	0	0	1	4	2	120	77	3	0	22	18	11	138
Percent Totals:		5.07%						86.96%						7.97%	

2020 Michigan Annual Drunk Driving Audit	Eaton	(County #23)
Pursuant to MCL 257.625	Miles of Road in This County (2019):	1,472
Data on file as of 04/26/2021	Vehicle Miles Traveled (2019):	1,304,463,122
	County Population (2019)	110 268

	INJURY CRASHES										
		Both									
		Only	Only	Alcohol	&						
		Alcohol	Drugs	& Drugs	No Drugs						
	Total	Involved	Involved	Involved	Involved						
Total Injury	421	26	14	10	371						
Per 10M Vehicle Miles	3.23	0.20	0.11	0.08	2.84						
Per 100 Miles of Road	28.60	1.77	0.95	0.68	25.20						
Per 10K Population	38.18	2.36	1.27	0.91	33.65						

	PERSONS INJURED									
		Both No Alcoho								
		Only	Only	Alcohol	&					
		Alcohol	Drugs	& Drugs	No Drugs					
	Total	Involved	Involved	Involved	Involved					
Total Injury	575	35	33	13	494					
Per 10M Vehicle Miles	4.41	0.27	0.25	0.10	3.79					
Per 100 Miles of Road	39.06	2.38	2.24	0.88	33.56					
Per 10K Population	52.15	3.17	2.99	1.18	44.80					

## 625i (1b) Total Fatal Crashes

		FATAL CRASHES								
			Both	No Alcohol						
		Only	Only	Alcohol	&					
		Alcohol	Drugs	& Drugs	No Drugs					
	Total	Involved	Involved	Involved	Involved					
Total Fatal	13	0	5	2	6					
Per 10M Vehicle Miles	0.10	0.00	0.04	0.02	0.05					
Per 100 Miles of Road	0.88	0.00	0.34	0.14	0.41					
Per 10K Population	1.18	0.00	0.45	0.18	0.54					

		PERSONS KILLED								
		Both No Alcohol								
		Only	Only	Alcohol	&					
		Alcohol	Drugs	& Drugs	No Drugs					
	Total	Involved	Involved	Involved	Involved					
Total Fatal	14	0	6	2	6					
Per 10M Vehicle Miles	0.11	0.00	0.05	0.02	0.05					
Per 100 Miles of Road	0.95	0.00	0.41	0.14	0.41					
Per 10K Population	1.27	0.00	0.54	0.18	0.54					

## 625i (1c) Total Property Damage (PD) Crashes

		PROPERTY DAMAGE CRASHES							
		Both							
		Only	Only	Alcohol	&				
		Alcohol	Drugs	& Drugs	No Drugs				
	Total	Involved	Involved	Involved	Involved				
Total Property Damage	2,266	40	7	9	2,210				
Per 10M Vehicle Miles	17.37	0.31	0.05	0.07	16.94				
Per 100 Miles of Road	153.92	2.72	0.48	0.61	150.12				
Per 10K Population	205.50	3.63	0.63	0.82	200.42				

		Persons	*Convictions
	Description and Charge Code	Arrested	of Residents
625 (1)(a),(b),(c)	OUIL (8027, 8028, 8031, 8032, 8041, 8042, 8044)	197	106
625 (3)	IMPAIRED (8033, 8043)	1	96
625 (4)	DRUG OR ALC. DEATH CRASH (8039, 8046)	0	0
625 (5)	OUIL INJURY CRASH (8047)	0	1
625 (6)	UNDER 21 .02 & OVER (8050)	0	1
625 (7)	CHILD ENDANGERMENT (8030)	0	2
625 (8)	OWPD (8029)	2	2
625m	CDL DRIVER .04 & OVER (8048)	0	0
	TOTAL	200	208

	ARRESTS						
·	Males Females Total						
TOTAL	141	59	200				
Per 10M Vehicle Miles	1.08	0.45	1.53				
Per 100 Miles of Road	9.58	4.01	13.59				
Per 10K Population	12.79	5.35	18.14				

<sup>\*</sup>Not related to county of arrest. Felonies may be from prior year arrests.

Date Run: Page: 4/28/2021 23

## **EATON**

Arresting Agency	Instrument Number	Breath Test Totals	<u>.00</u>	<u>.0107</u>	.0809	<u>.1016</u>	.1799	Blood Test Totals	<u>.00</u> .	<u>0107</u>	.0809	<u>.1016</u>	<u>.1799</u>	Refused	<u>Total</u>
SO EATON CO	23123	12	0	0	1	6	5	77	29	7	1	12	28	38	127
PD BELLEVUE	23247	0	0	0	0	0	0	2	2	0	0	0	0	0	2
PD CHARLOTTE	23307	1	0	0	0	0	1	3	3	0	0	0	0	1	5
PD EATON RAPIDS	23367	1	0	0	0	1	0	2	2	0	0	0	0	0	3
PD GRAND LEDGE	23435	6	0	0	0	4	2	13	13	0	0	0	0	1	20
PD OLIVET	23630	0	0	0	0	0	0	1	1	0	0	0	0	0	1
MSP 1ST DISTRICT HEADQUA	R1 33010	0	0	0	0	0	0	2	1	0	0	1	0	0	2
MSP LANSING	33011	2	0	0	0	1	1	36	11	1	0	8	16	1	39
MSP LAKEVIEW	59067	0	0	0	0	0	0	1	0	0	0	0	1	0	1
Totals:		22	0	0	1	12	9	137	62	8	1	21	45	41	200
Percent Totals:		11.00%						68.50%						20.50%	

2020 Michigan Annual Drunk Driving Audit	Emmet	(County #24)
Pursuant to MCL 257.625	Miles of Road in This County (2019):	989
Data on file as of 04/26/2021	Vehicle Miles Traveled (2019):	389,843,519
	County Population (2019):	33,415

	INJURY CRASHES								
				Both	No Alcohol				
		Only	Only	Alcohol	&				
		Alcohol	Drugs	& Drugs	No Drugs				
	Total	Involved	Involved	Involved	Involved				
Total Injury	124	12	2	2	108				
Per 10M Vehicle Miles	3.18	0.31	0.05	0.05	2.77				
Per 100 Miles of Road	12.54	1.21	0.20	0.20	10.92				
Per 10K Population	37.11	3.59	0.60	0.60	32.32				

		PERSONS INJURED							
·		Both No Alcoho							
		Only	Only	Alcohol	&				
		Alcohol	Drugs	& Drugs	No Drugs				
	Total	Involved	Involved	Involved	Involved				
Total Injury	167	13	3	2	149				
Per 10M Vehicle Miles	4.28	0.33	0.08	0.05	3.82				
Per 100 Miles of Road	16.89	1.31	0.30	0.20	15.07				
Per 10K Population	49.98	3.89	0.90	0.60	44.59				

#### 625i (1b) Total Fatal Crashes

ozor (1b) Total Fatal Orașiles										
		FATAL CRASHES								
		Both I								
		Only	Only	Alcohol	&					
		Alcohol	Drugs	& Drugs	No Drugs					
	Total	Involved	Involved	Involved	Involved					
Total Fatal	3	1	0	1	1					
Per 10M Vehicle Miles	0.08	0.03	0.00	0.03	0.03					
Per 100 Miles of Road	0.30	0.10	0.00	0.10	0.10					
Per 10K Population	0.90	0.30	0.00	0.30	0.30					

	PERSONS KILLED								
		Both No A							
		Only	Only	Alcohol	&				
		Alcohol	Drugs	& Drugs	No Drugs				
	Total	Involved	Involved	Involved	Involved				
Total Fatal	3	1	0	1	1				
Per 10M Vehicle Miles	0.08	0.03	0.00	0.03	0.03				
Per 100 Miles of Road	0.30	0.10	0.00	0.10	0.10				
Per 10K Population	0.90	0.30	0.00	0.30	0.30				

## 625i (1c) Total Property Damage (PD) Crashes

	PROPERTY DAMAGE CRASHES							
			Both	No Alcohol				
		Only	Only	Alcohol	&			
		Alcohol	Drugs	& Drugs	No Drugs			
	Total	Involved	Involved	Involved	Involved			
Total Property Damage	917	25	1	1	890			
Per 10M Vehicle Miles	23.52	0.64	0.03	0.03	22.83			
Per 100 Miles of Road	92.74	2.53	0.10	0.10	90.01			
Per 10K Population	274.43	7.48	0.30	0.30	266.35			

		Persons	*Convictions
	Description and Charge Code	Arrested	of Residents
625 (1)(a),(b),(c)	OUIL (8027, 8028, 8031, 8032, 8041, 8042, 8044)	188	66
625 (3)	IMPAIRED (8033, 8043)	4	68
625 (4)	DRUG OR ALC. DEATH CRASH (8039, 8046)	0	0
625 (5)	OUIL INJURY CRASH (8047)	0	0
625 (6)	UNDER 21 .02 & OVER (8050)	1	0
625 (7)	CHILD ENDANGERMENT (8030)	1	2
625 (8)	OWPD (8029)	3	2
625m	CDL DRIVER .04 & OVER (8048)	0	0
	TOTAL	197	138

	ARRESTS									
·	Males	Females	Total							
TOTAL	147	50	197							
Per 10M Vehicle Miles	3.77	1.28	5.05							
Per 100 Miles of Road	14.87	5.06	19.92							
Per 10K Population	43.99	14.96	58.96							

<sup>\*</sup>Not related to county of arrest. Felonies may be from prior year arrests.

Date Run: Page: 4/28/2021 24

**EMMET** 

Arresting Agency	Instrument Number	<u>Breath Test</u> <u>Totals</u>	<u>.00</u>	<u>.0107</u>	.0809	<u>.1016</u>	<u>.1799</u>	Blood Test Totals	.00	0107	.0809	<u>.1016</u>	<u>.1799</u>	Refused	<u>Total</u>
PD MACKINAW CITY	16546	0	0	0	0	0	0	1	0	1	0	0	0	0	1
SO EMMET CO	24124	8	0	2	0	4	2	84	62	0	3	12	7	17	109
PD HARBOR SPRINGS	24457	0	0	0	0	0	0	4	1	0	0	1	2	1	5
PD PETOSKEY	24662	7	0	1	0	3	3	28	11	0	1	5	11	3	38
MSP ST IGNACE	49083	0	0	0	0	0	0	1	1	0	0	0	0	0	1
MSP GAYLORD	69073	4	0	0	1	2	1	34	0	0	7	12	15	3	41
MSP GAYLORD REG DISP	69073	0	0	0	0	0	0	1	0	0	0	1	0	0	1
US LTBB ODWA TRIBAL PD	DI055	0	0	0	0	0	0	1	0	0	0	1	0	0	1
Totals:		19	0	3	1	9	6	154	75	1	11	32	35	24	197
Percent Totals:		9.64%						78.17%						12.18%	

2020 Michigan Annual Drunk Driving Audit	Genesee	(County #25)
Pursuant to MCL 257.625	Miles of Road in This County (2019):	2,664
Data on file as of 04/26/2021	Vehicle Miles Traveled (2019):	4,142,586,652
	County Population (2019):	405,813

		INJURY CRASHES										
				Both	No Alcohol & No Drugs							
		Only	Only	Alcohol								
		Alcohol	Drugs	& Drugs								
	Total	Involved	Involved	Involved	Involved							
Total Injury	1,997	120	27	29	1,821							
Per 10M Vehicle Miles	4.82	0.29	0.07	0.07	4.40							
Per 100 Miles of Road	74.96	4.50	1.01	1.09	68.35							
Per 10K Population	49.21	2.96	0.67	0.71	44.87							

		PEF	RSONS INJUR	ED	
				Both	No Alcohol
		Only	Only	Alcohol	&
		Alcohol	Drugs	& Drugs	No Drugs
	Total	Involved	Involved	Involved	Involved
Total Injury	2,829	163	43	39	2,584
Per 10M Vehicle Miles	6.83	0.39	0.10	0.09	6.24
Per 100 Miles of Road	106.19	6.12	1.61	1.46	96.99
Per 10K Population	69.71	4.02	1.06	0.96	63.67

#### 625i (1b) Total Fatal Crashes

0251 (15) Total Fatal Grashes													
		FATAL CRASHES											
				Both	No Alcohol								
		Only Only Alcohol		&									
		Alcohol	Drugs	& Drugs	No Drugs								
	Total	Involved	Involved	Involved	Involved								
Total Fatal	53	3	4	6	40								
Per 10M Vehicle Miles	0.13	0.01	0.01	0.01	0.10								
Per 100 Miles of Road	1.99	0.11	0.15	0.23	1.50								
Per 10K Population	1.31	0.07	0.10	0.15	0.99								

		PERSONS KILLED												
				Both	No Alcohol									
		Only	Only	Alcohol	&									
		Alcohol	Drugs	& Drugs	No Drugs									
	Total	Involved	Involved	Involved	Involved									
Total Fatal	55	3	4	6	42									
Per 10M Vehicle Miles	0.13	0.01	0.01	0.01	0.10									
Per 100 Miles of Road	2.06	0.11	0.15	0.23	1.58									
Per 10K Population	1.36	0.07	0.10	0.15	1.03									

## 625i (1c) Total Property Damage (PD) Crashes

		PROPERT	Y DAMAGE C	RASHES		
·				Both	No Alcohol & No Drugs	
		Only	Only	Alcohol		
		Alcohol	Drugs	& Drugs		
	Total	Involved	Involved	Involved	Involved	
Total Property Damage	6,981	132	32	21	6,796	
Per 10M Vehicle Miles	16.85	0.32	0.08	0.05	16.41	
Per 100 Miles of Road	262.03	4.95	1.20	0.79	255.08	
Per 10K Population	172.03	3.25	0.79	0.52	167.47	

		Persons	*Convictions
	Description and Charge Code	Arrested	of Residents
625 (1)(a),(b),(c)	OUIL (8027, 8028, 8031, 8032, 8041, 8042, 8044)	851	335
625 (3)	IMPAIRED (8033, 8043)	60	461
625 (4)	DRUG OR ALC. DEATH CRASH (8039, 8046)	1	0
625 (5)	OUIL INJURY CRASH (8047)	1	2
625 (6)	UNDER 21 .02 & OVER (8050)	1	2
625 (7)	CHILD ENDANGERMENT (8030)	6	17
625 (8)	OWPD (8029)	33	15
625m	CDL DRIVER .04 & OVER (8048)	1	0
	TOTAL	954	832

	ARRESTS									
	Males	Females	Total							
TOTAL	672	282	954							
Per 10M Vehicle Miles	1.62	0.68	2.30							
Per 100 Miles of Road	25.22	10.58	35.81							
Per 10K Population	16.56	6.95	23.51							

<sup>\*</sup>Not related to county of arrest. Felonies may be from prior year arrests.

Date Run: Page: 4/28/2021 25

## **GENESEE**

Arrecting Agency —	nstrument Number	Breath Test Totals	<u>.00</u>	<u>.0107</u>	.0809	<u>.1016</u>	.1799	Blood Test Totals	<u>.00 .0</u>	)107	.0809	.1016	<u>.1799</u>	Refused	<u>Total</u>
MSP 3RD DISTRICT HEADQUAR	09030	15	0	0	2	12	1	58	12	2	15	15	14	11	84
MSP TRI-CITY	09031	2	0	1	0	1	0	0	0	0	0	0	0	0	2
MSP FLINT	25035	14	1	0	0	5	8	28	14	0	0	5	9	9	51
SO GENESEE CO	25125	40	1	2	8	15	14	97	95	0	0	2	0	15	152
PD ARGENTINE TONWSHIP	25219	3	0	0	0	2	1	39	39	0	0	0	0	7	49
PD CLAYTON TWP	25314	2	0	1	0	1	0	2	2	0	0	0	0	2	6
PD CLIO	25321	1	1	0	0	0	0	3	2	0	0	0	1	0	4
PD DAVISON	25342	2	0	0	0	1	1	7	1	0	0	3	3	3	12
PD FENTON	25393	12	0	0	1	6	5	26	4	0	0	9	13	2	40
PD FLINT	25398	1	0	0	0	0	1	26	25	0	0	0	1	7	34
PD FLINT TWP	25399	0	0	0	0	0	0	37	5	1	0	11	20	9	46
PD FLUSHING	25400	5	1	0	0	3	1	0	0	0	0	0	0	1	6
PD FLUSHING TWP	25401	6	0	1	0	2	3	8	2	0	0	3	3	0	14
PD GENESEE TWP	25422	11	2	0	0	5	4	10	10	0	0	0	0	6	27
PD GAINES TWP	25426	0	0	0	0	0	0	0	0	0	0	0	0	1	1
PD GRAND BLANC	25431	9	0	0	0	3	6	3	3	0	0	0	0	0	12
PD LINDEN	25535	0	0	0	0	0	0	1	1	0	0	0	0	0	1
PD MT MORRIS	25598	4	0	0	1	2	1	3	3	0	0	0	0	0	7
PD METRO POLICE AUTH OF GI	25650	8	0	0	1	2	5	22	12	0	0	3	7	12	42
PD BURTON	25839	8	0	0	1	1	6	19	19	0	0	0	0	6	33
PD MT MORRIS TWP	25845	0	0	0	0	0	0	1	1	0	0	0	0	3	4
PD GRAND BLANC TWP	25852	100	0	3	4	63	30	100	77	0	3	5	15	31	231
PD DAVISON TWP	25860	11	0	0	0	4	7	16	15	0	0	0	1	8	35
PD RICHFIELD TWP	25869	7	0	0	0	3	4	9	3	0	0	3	3	1	17
PD GENESEE PARKS REC	25897	3	0	0	0	0	3	1	0	0	0	1	0	3	7
PD MONTROSE TWP	25899	11	0	0	0	6	5	18	5	0	1	5	7	1	30
PD UNIV OF MICH FLINT DPS	25904	1	0	0	0	0	1	1	1	0	0	0	0	0	2
MSP UNDERWATER RECOVERY	33001	0	0	0	0	0	0	1	1	0	0	0	0	0	1
MI DNR LAW ENFORCEMENT	33998	1	0	0	0	0	1	0	0	0	0	0	0	0	1
MSP LAPEER	44038	0	0	0	0	0	0	2	1	0	0	0	1	0	2


Note: A small percentage of alcohol-related arrests may not be reported due to inaccurate entry of ORI numbers. This number is less than 1/2 percent.

Date Run: Page: 4/28/2021 26

:

## **GENESEE**

Arresting Agency	Instrument Number	Breath Test Totals	<u>.00</u>	<u>.0107</u>	.0809	<u>.1016</u>	<u>.1799</u>	Blood Test Totals	<u>.00 .</u> 0	0107	.0809	<u>.1016</u>	<u>.1799</u>	Refused	<u>Total</u>
MSP CARO	79039	0	0	0	0	0	0	1	0	0	0	0	1	0	1
Totals:		277	6	8	18	137	108	539	353	3	19	65	99	138	954
Percent Totals:		29.04%						56.50%						14.47%	



2020 Michigan Annual Drunk Driving Audit	Gladwin	(County #26)
Pursuant to MCL 257.625	Miles of Road in This County (2019):	976
Data on file as of 04/26/2021	Vehicle Miles Traveled (2019):	244,216,928
	County Population (2019):	25 449

` '	,									
		INJURY CRASHES								
		Both No Alcoh								
		Only	Only	Alcohol	&					
		Alcohol	Drugs	Drugs & Drugs						
	Total	Involved	Involved	Involved	Involved					
Total Injury	88	7	1	1	79					
Per 10M Vehicle Miles	3.60	0.29	0.04	0.04	3.23					
Per 100 Miles of Road	9.02	0.72	0.10	0.10	8.10					
Per 10K Population	34.58	2.75	0.39	0.39	31.04					

		PERSONS INJURED							
,				Both	No Alcohol				
		Only	Only	Alcohol	&				
		Alcohol	Drugs	& Drugs	No Drugs				
	Total	Involved	Involved	Involved	Involved				
Total Injury	124	7	3	3	111				
Per 10M Vehicle Miles	5.08	0.29	0.12	0.12	4.55				
Per 100 Miles of Road	12.71	0.72	0.31	0.31	11.38				
Per 10K Population	48.72	2.75	1.18	1.18	43.62				

## 625i (1b) Total Fatal Crashes

		FATAL CRASHES							
			Both	No Alcohol					
		Only	Only	Alcohol	& No Drugs				
		Alcohol	Drugs	& Drugs					
	Total	Involved	Involved	Involved	Involved				
Total Fatal	4	3	0	0	1				
Per 10M Vehicle Miles	0.16	0.12	0.00	0.00	0.04				
Per 100 Miles of Road	0.41	0.31	0.00	0.00	0.10				
Per 10K Population	1.57	1.18	0.00	0.00	0.39				

		PERSONS KILLED								
				Both	No Alcohol					
		Only	Only	Alcohol	&					
		Alcohol	Drugs	& Drugs	No Drugs					
	Total	Involved	Involved	Involved	Involved					
Total Fatal	4	3	0	0	1					
Per 10M Vehicle Miles	0.16	0.12	0.00	0.00	0.04					
Per 100 Miles of Road	0.41	0.31	0.00	0.00	0.10					
Per 10K Population	1.57	1.18	0.00	0.00	0.39					

## 625i (1c) Total Property Damage (PD) Crashes

		PROPERTY DAMAGE CRASHES							
,				Both	No Alcohol				
		Only	Only	Alcohol	&				
		Alcohol	Drugs	& Drugs	No Drugs				
	Total	Involved	Involved	Involved	Involved				
Total Property Damage	624	7	1	0	616				
Per 10M Vehicle Miles	25.55	0.29	0.04	0.00	25.22				
Per 100 Miles of Road	63.96	0.72	0.10	0.00	63.14				
Per 10K Population	245.20	2.75	0.39	0.00	242.05				

		Persons	*Convictions
	Description and Charge Code	Arrested	of Residents
625 (1)(a),(b),(c)	OUIL (8027, 8028, 8031, 8032, 8041, 8042, 8044)	96	32
625 (3)	IMPAIRED (8033, 8043)	0	50
625 (4)	DRUG OR ALC. DEATH CRASH (8039, 8046)	0	0
625 (5)	OUIL INJURY CRASH (8047)	0	0
625 (6)	UNDER 21 .02 & OVER (8050)	1	0
625 (7)	CHILD ENDANGERMENT (8030)	1	0
625 (8)	OWPD (8029)	1	0
625m	CDL DRIVER .04 & OVER (8048)	0	0
	TOTAL	99	82

	ARRESTS						
·	Males Fema						
TOTAL	74	25	99				
Per 10M Vehicle Miles	3.03	1.02	4.05				
Per 100 Miles of Road	7.59	2.56	10.15				
Per 10K Population	29.08	9.82	38.90				

<sup>\*</sup>Not related to county of arrest. Felonies may be from prior year arrests.

Date Run: Page: 4/28/2021 27

## **GLADWIN**

Arresting Agency	Instrument Number	Breath Test Totals	<u>.00.</u>	<u>.0107</u>	.0809	<u>.1016</u>	.1799	Blood Test Totals	.00.	<u>0107</u>	.0809	<u>.1016</u>	<u>.1799</u>	Refused	<u>Total</u>
SO GLADWIN CO	26126	32	1	3	2	16	10	22	16	0	0	4	2	7	61
SO GLADWIN CO #2	26126	11	0	0	1	7	3	6	3	0	0	2	1	1	18
PD BEAVERTON	26242	2	0	0	0	2	0	3	3	0	0	0	0	1	6
PD GLADWIN	26425	8	1	0	2	2	3	1	0	0	0	0	1	4	13
MSP HOUGHTON LAKE	72075	0	0	0	0	0	0	1	0	0	0	0	1	0	1
Totals:		53	2	3	5	27	16	33	22	0	0	6	5	13	99
Percent Totals:		53.54%						33.33%						13.13%	

2020 Michigan Annual Drunk Driving Audit	Gogebic	(County #27)
Pursuant to MCL 257.625	Miles of Road in This County (2019):	981
Data on file as of 04/26/2021	Vehicle Miles Traveled (2019):	155,846,845
	County Population (2019):	13.975

	INJURY CRASHES									
			Both	No Alcohol						
		Only	Only	Alcohol	&					
		Alcohol	Drugs	& Drugs	No Drugs					
	Total	Involved	Involved	Involved	Involved					
Total Injury	39	6	0	2	31					
Per 10M Vehicle Miles	2.50	0.38	0.00	0.13	1.99					
Per 100 Miles of Road	3.98	0.61	0.00	0.20	3.16					
Per 10K Population	27.91	4.29	0.00	1.43	22.18					

		PERSONS INJURED									
		Both No A									
		Only	Only	Alcohol	&						
		Alcohol	Drugs	& Drugs	No Drugs						
	Total	Involved	Involved	Involved	Involved						
Total Injury	56	7	0	2	47						
Per 10M Vehicle Miles	3.59	0.45	0.00	0.13	3.02						
Per 100 Miles of Road	5.71	0.71	0.00	0.20	4.79						
Per 10K Population	40.07	5.01	0.00	1.43	33.63						

#### 625i (1b) Total Fatal Crashes

6251 (1D) Total Fatal Crasnes											
		FATAL CRASHES									
•			Both	No Alcohol							
		Only	Only	Alcohol	&						
		Alcohol	Drugs	& Drugs	No Drugs						
	Total	Involved	Involved	Involved	Involved						
Total Fatal	0	0	0	0	0						
Per 10M Vehicle Miles	0.00	0.00	0.00	0.00	0.00						
Per 100 Miles of Road	0.00	0.00	0.00	0.00	0.00						
Per 10K Population	0.00	0.00	0.00	0.00	0.00						

		PERSONS KILLED									
		Both No Alcol									
		Only	Only	Alcohol	&						
		Alcohol	Drugs	& Drugs	No Drugs						
	Total	Involved	Involved	Involved	Involved						
Total Fatal	0	0	0	0	0						
Per 10M Vehicle Miles	0.00	0.00	0.00	0.00	0.00						
Per 100 Miles of Road	0.00	0.00	0.00	0.00	0.00						
Per 10K Population	0.00	0.00	0.00	0.00	0.00						

## 625i (1c) Total Property Damage (PD) Crashes

		PROPERTY DAMAGE CRASHES								
·		Both								
		Only	Only	Alcohol	&					
		Alcohol	Drugs	& Drugs	No Drugs					
	Total	Involved	Involved	Involved	Involved					
Total Property Damage	180	5	0	2	173					
Per 10M Vehicle Miles	11.55	0.32	0.00	0.13	11.10					
Per 100 Miles of Road	18.35	0.51	0.00	0.20	17.64					
Per 10K Population	128.80	3.58	0.00	1.43	123.79					

		Persons	*Convictions
	Description and Charge Code	Arrested	of Residents
625 (1)(a),(b),(c)	OUIL (8027, 8028, 8031, 8032, 8041, 8042, 8044)	55	29
625 (3)	IMPAIRED (8033, 8043)	2	19
625 (4)	DRUG OR ALC. DEATH CRASH (8039, 8046)	0	0
625 (5)	OUIL INJURY CRASH (8047)	0	0
625 (6)	UNDER 21 .02 & OVER (8050)	0	0
625 (7)	CHILD ENDANGERMENT (8030)	0	0
625 (8)	OWPD (8029)	1	1
625m	CDL DRIVER .04 & OVER (8048)	0	0
	TOTAL	58	49

	ARRESTS						
	Males	Females	Total				
TOTAL	36	22	58				
Per 10M Vehicle Miles	2.31	1.41	3.72				
Per 100 Miles of Road	3.67	2.24	5.91				
Per 10K Population	25.76	15.74	41.50				

<sup>\*</sup>Not related to county of arrest. Felonies may be from prior year arrests.

Date Run: Page: 4/28/2021 28

## **GOGEBIC**

Arresting Agency	Instrument Number	Breath Test Totals	<u>.00</u>	<u>.0107</u>	.0809	<u>.1016</u>	.1799	Blood Test Totals	.00 .0	0107	.0809	<u>.1016</u>	.1799	Refused	<u>Total</u>
MSP WAKEFIELD	27087	9	1	0	0	5	3	11	1	0	0	7	3	3	23
SO GOGEBIC CO	27127	4	0	0	0	1	3	22	22	0	0	0	0	3	29
PD IRONWOOD	27494	2	0	0	0	1	1	2	0	0	0	1	1	0	4
PD WATERSMEET	27809	0	0	0	0	0	0	1	1	0	0	0	0	0	1
PD LAC VIEUX TRIBAL	27967	1	0	0	0	1	0	0	0	0	0	0	0	0	1
Totals:		16	1	0	0	8	7	36	24	0	0	8	4	6	58
Percent Totals:		27.59%						62.07%						10.34%	

2020 Michigan Annual Drunk Driving Audit	Grand Traverse	(County #28)
Pursuant to MCL 257.625	Miles of Road in This County (2019):	1,208
Data on file as of 04/26/2021	Vehicle Miles Traveled (2019):	1,025,122,169
	County Population (2019):	93.088

	INJURY CRASHES									
		Both								
		Only	Only	Alcohol	&					
		Alcohol	Drugs	& Drugs	No Drugs					
	Total	Involved	Involved	Involved	Involved					
Total Injury	428	32	9	6	381					
Per 10M Vehicle Miles	4.18	0.31	0.09	0.06	3.72					
Per 100 Miles of Road	35.44	2.65	0.75	0.50	31.55					
Per 10K Population	45.98	3.44	0.97	0.64	40.93					

		PERSONS INJURED								
		Both No Alcoh								
		Only	Only	Alcohol	&					
		Alcohol	Drugs	& Drugs	No Drugs					
	Total	Involved	Involved	Involved	Involved					
Total Injury	589	40	23	8	518					
Per 10M Vehicle Miles	5.75	0.39	0.22	0.08	5.05					
Per 100 Miles of Road	48.78	3.31	1.90	0.66	42.90					
Per 10K Population	63.27	4.30	2.47	0.86	55.65					

#### 625i (1b) Total Fatal Crashes

		FATAL CRASHES										
				Both	No Alcohol							
		Only	Only	Alcohol	&							
		Alcohol	& Drugs	No Drugs								
	Total	Involved	Involved	Involved	Involved							
Total Fatal	5	1	0	1	3							
Per 10M Vehicle Miles	0.05	0.01	0.00	0.01	0.03							
Per 100 Miles of Road	0.41	0.08	0.00	0.08	0.25							
Per 10K Population	0.54	0.11	0.00	0.11	0.32							

		PERSONS KILLED									
		Both No Alcoho									
		Only	Only	Alcohol	&						
		Alcohol	Drugs	& Drugs	No Drugs						
	Total	Involved	Involved	Involved	Involved						
Total Fatal	5	1	0	1	3						
Per 10M Vehicle Miles	0.05	0.01	0.00	0.01	0.03						
Per 100 Miles of Road	0.41	0.08	0.00	0.08	0.25						
Per 10K Population	0.54	0.11	0.00	0.11	0.32						

## 625i (1c) Total Property Damage (PD) Crashes

	PROPERTY DAMAGE CRASHES							
			Both	No Alcohol				
		Only	Only	Alcohol	&			
		Alcohol	Drugs	& Drugs	No Drugs			
	Total	Involved	Involved	Involved	Involved			
Total Property Damage	2,388	45	9	7	2,327			
Per 10M Vehicle Miles	23.29	0.44	0.09	0.07	22.70			
Per 100 Miles of Road	197.76	3.73	0.75	0.58	192.71			
Per 10K Population	256.53	4.83	0.97	0.75	249.98			

		Persons	*Convictions
	Description and Charge Code	Arrested	of Residents
625 (1)(a),(b),(c)	OUIL (8027, 8028, 8031, 8032, 8041, 8042, 8044)	311	161
625 (3)	IMPAIRED (8033, 8043)	3	89
625 (4)	DRUG OR ALC. DEATH CRASH (8039, 8046)	1	0
625 (5)	OUIL INJURY CRASH (8047)	1	0
625 (6)	UNDER 21 .02 & OVER (8050)	2	1
625 (7)	CHILD ENDANGERMENT (8030)	2	2
625 (8)	OWPD (8029)	1	0
625m	CDL DRIVER .04 & OVER (8048)	0	0
	TOTAL	321	253

	ARRESTS					
	Males	Females	Total			
TOTAL	234	87	321			
Per 10M Vehicle Miles	2.28	0.85	3.13			
Per 100 Miles of Road	19.38	7.20	26.58			
Per 10K Population	25.14	9.35	34.48			

<sup>\*</sup>Not related to county of arrest. Felonies may be from prior year arrests.

Date Run: Page: 4/28/2021 29

## **GRAND TRAVERSE**

Arresting Agency	Instrument Number	Breath Test Totals	<u>.00</u>	<u>.0107</u>	.0809	<u>.1016</u>	.1799	Blood Test Totals	.00 .	<u>0107</u>	.0809	<u>.1016</u>	<u>.1799</u>	Refused	<u>Total</u>
MSP 7TH DISTRICT HEADQUA	R 28070	0	0	0	0	0	0	0	0	0	0	0	0	1	1
SO GD TRAVERSE CO	28128	110	4	8	6	48	44	98	32	0	2	16	48	32	240
PD TRAVERSE CITY	28781	19	0	1	0	11	7	16	16	0	0	0	0	14	49
MSP EMERGENCY SUPPORT	ΓΕ 33001	0	0	0	0	0	0	0	0	0	0	0	0	1	1
SO LEELANAU CO	45145	0	0	0	0	0	0	1	0	0	0	1	0	0	1
MSP CADILLAC	83076	14	0	0	2	5	7	13	5	0	0	1	7	2	29
Totals:		143	4	9	8	64	58	128	53	0	2	18	55	50	321
Percent Totals:		44.55%						39.88%						15.58%	

2020 Michigan Annual Drunk Driving Audit	Gratiot	(County #29)
Pursuant to MCL 257.625	Miles of Road in This County (2019):	1,385
Data on file as of 04/26/2021	Vehicle Miles Traveled (2019):	536,452,563
	County Population (2019):	40.711

	INJURY CRASHES							
•		Both						
		Only	Only	Alcohol	&			
		Alcohol	Drugs	& Drugs	No Drugs			
	Total	Involved	Involved	Involved	Involved			
Total Injury	137	11	5	3	118			
Per 10M Vehicle Miles	2.55	0.21	0.09	0.06	2.20			
Per 100 Miles of Road	9.89	0.79	0.36	0.22	8.52			
Per 10K Population	33.65	2.70	1.23	0.74	28.98			

	PERSONS INJURED								
		Both No Alco							
		Only	Only	Alcohol	&				
		Alcohol	Drugs	& Drugs	No Drugs				
	Total	Involved	Involved	Involved	Involved				
Total Injury	188	13	7	3	165				
Per 10M Vehicle Miles	3.50	0.24	0.13	0.06	3.08				
Per 100 Miles of Road	13.57	0.94	0.51	0.22	11.91				
Per 10K Population	46.18	3.19	1.72	0.74	40.53				

## 625i (1b) Total Fatal Crashes

oza (ib) Total Fatal Orașiles									
		FATAL CRASHES							
			Both	No Alcohol					
		Only	Only	Alcohol	&				
		Alcohol	Drugs	& Drugs	No Drugs				
	Total	Involved	Involved	Involved	Involved				
Total Fatal	6	0	2	0	4				
Per 10M Vehicle Miles	0.11	0.00	0.04	0.00	0.07				
Per 100 Miles of Road	0.43	0.00	0.14	0.00	0.29				
Per 10K Population	1.47	0.00	0.49	0.00	0.98				

		PERSONS KILLED							
		Both No							
		Only	Only	Alcohol	&				
		Alcohol	Drugs	& Drugs	No Drugs				
	Total	Involved	Involved	Involved	Involved				
Total Fatal	6	0	2	0	4				
Per 10M Vehicle Miles	0.11	0.00	0.04	0.00	0.07				
Per 100 Miles of Road	0.43	0.00	0.14	0.00	0.29				
Per 10K Population	1.47	0.00	0.49	0.00	0.98				

## 625i (1c) Total Property Damage (PD) Crashes

	PROPERTY DAMAGE CRASHES							
,			Both	No Alcohol				
		Only	Only	Alcohol	&			
		Alcohol	Drugs	& Drugs	No Drugs			
	Total	Involved	Involved	Involved	Involved			
Total Property Damage	1,314	18	8	0	1,288			
Per 10M Vehicle Miles	24.49	0.34	0.15	0.00	24.01			
Per 100 Miles of Road	94.87	1.30	0.58	0.00	92.99			
Per 10K Population	322.76	4.42	1.97	0.00	316.38			

		Persons	*Convictions
	Description and Charge Code	Arrested	of Residents
625 (1)(a),(b),(c)	OUIL (8027, 8028, 8031, 8032, 8041, 8042, 8044)	138	42
625 (3)	IMPAIRED (8033, 8043)	0	47
625 (4)	DRUG OR ALC. DEATH CRASH (8039, 8046)	0	0
625 (5)	OUIL INJURY CRASH (8047)	0	0
625 (6)	UNDER 21 .02 & OVER (8050)	5	2
625 (7)	CHILD ENDANGERMENT (8030)	0	0
625 (8)	OWPD (8029)	2	0
625m	CDL DRIVER .04 & OVER (8048)	0	0
	TOTAL	145	91

	ARRESTS					
	Males	Females	Total			
TOTAL	102	43	145			
Per 10M Vehicle Miles	1.90	0.80	2.70			
Per 100 Miles of Road	7.36	3.10	10.47			
Per 10K Population	25.05	10.56	35.62			

<sup>\*</sup>Not related to county of arrest. Felonies may be from prior year arrests.

Date Run: Page: 4/28/2021 30

## **GRATIOT**

Arresting Agency	Instrument Number	Breath Test Totals	<u>.00</u>	.0107	.0809	<u>.1016</u>	.1799	Blood Test Totals	.00 .0	0107	.0809	<u>.1016</u>	<u>.1799</u>	Refused	<u>Total</u>
SO GRATIOT COUNTY	29129	7	1	1	0	4	1	65	18	4	1	18	24	15	87
PD ALMA	29213	2	0	0	0	1	1	30	12	1	1	11	5	10	42
PD ST LOUIS	29727	5	1	0	2	1	1	6	6	0	0	0	0	2	13
MSP LAKEVIEW	59067	0	0	0	0	0	0	3	0	0	0	2	1	0	3
Totals:		14	2	1	2	6	3	104	36	5	2	31	30	27	145
Percent Totals:		9.66%						71.72%						18.62%	

2020 Michigan Annual Drunk Driving Audit	Hillsdale	(County #30)
Pursuant to MCL 257.625	Miles of Road in This County (2019):	1,386
Data on file as of 04/26/2021	Vehicle Miles Traveled (2019):	410,020,702
	County Population (2019):	45.605

		INJURY CRASHES											
				Both	No Alcohol								
		Only	Only	Alcohol	&								
		Alcohol	Drugs	& Drugs	No Drugs								
	Total	Involved	Involved	Involved	Involved								
Total Injury	213	16	4	2	191								
Per 10M Vehicle Miles	5.19	0.39	0.10	0.05	4.66								
Per 100 Miles of Road	15.37	1.15	0.29	0.14	13.78								
Per 10K Population	46.71	3.51	0.88	0.44	41.88								

		PERSONS INJURED											
				Both	No Alcohol								
		Only	Only	Alcohol	&								
		Alcohol	Drugs	& Drugs	No Drugs								
	Total	Involved	Involved	Involved	Involved								
Total Injury	275	19	12	2	242								
Per 10M Vehicle Miles	6.71	0.46	0.29	0.05	5.90								
Per 100 Miles of Road	19.84	1.37	0.87	0.14	17.46								
Per 10K Population	60.30	4.17	2.63	0.44	53.06								

## 625i (1b) Total Fatal Crashes

0251 (1b) Total Latar Gra	01100												
		FATAL CRASHES											
				Both	No Alcohol								
		Only	Only	Alcohol	&								
		Alcohol	Drugs	& Drugs	No Drugs								
	Total	Involved	Involved	Involved	Involved								
Total Fatal	4	0	2	0	2								
Per 10M Vehicle Miles	0.10	0.00	0.05	0.00	0.05								
Per 100 Miles of Road	0.29	0.00	0.14	0.00	0.14								
Per 10K Population	0.88	0.00	0.44	0.00	0.44								

		PERSONS KILLED											
				Both	No Alcohol								
		Only	Only	Alcohol	&								
		Alcohol	Drugs	& Drugs	No Drugs								
	Total	Involved	Involved	Involved	Involved								
Total Fatal	4	0	2	0	2								
Per 10M Vehicle Miles	0.10	0.00	0.05	0.00	0.05								
Per 100 Miles of Road	0.29	0.00	0.14	0.00	0.14								
Per 10K Population	0.88	0.00	0.44	0.00	0.44								

## 625i (1c) Total Property Damage (PD) Crashes

Both No Alcol	PROPERTY DAMAGE CRASHES											
Dotti No Alcol	hol											
Only Only Alcohol &												
Alcohol Drugs & Drugs No Drug	gs											
Total Involved Involved Involved Involved	d											
Total Property Damage 1,374 10 3 4 1,	357											
Per 10M Vehicle Miles 33.51 0.24 0.07 0.10 3	3.10											
Per 100 Miles of Road 99.15 0.72 0.22 0.29 9	7.93											
Per 10K Population         301.28         2.19         0.66         0.88         29	7.56											

		Persons	*Convictions
	Description and Charge Code	Arrested	of Residents
625 (1)(a),(b),(c)	OUIL (8027, 8028, 8031, 8032, 8041, 8042, 8044)	77	34
625 (3)	IMPAIRED (8033, 8043)	3	51
625 (4)	DRUG OR ALC. DEATH CRASH (8039, 8046)	0	0
625 (5)	OUIL INJURY CRASH (8047)	0	0
625 (6)	UNDER 21 .02 & OVER (8050)	0	0
625 (7)	CHILD ENDANGERMENT (8030)	0	0
625 (8)	OWPD (8029)	1	0
625m	CDL DRIVER .04 & OVER (8048)	0	0
	TOTAL	81	85

	ARRESTS								
	Males	Females	Total						
TOTAL	58	23	81						
Per 10M Vehicle Miles	1.41	0.56	1.98						
Per 100 Miles of Road	4.19	1.66	5.85						
Per 10K Population	12.72	5.04	17.76						

<sup>\*</sup>Not related to county of arrest. Felonies may be from prior year arrests.

Date Run: Page: 4/28/2021 31

## HILLSDALE

Arresting Agency	Instrument Number	Breath Test Totals	.00	<u>.0107</u>	.0809	<u>.1016</u>	<u>.1799</u>	Blood Test Totals	.00 .	0107	.0809	<u>.1016</u>	<u>.1799</u>	Refused	<u>Total</u>
SO HILLSDALE CO	30130	0	0	0	0	0	0	9	6	0	1	1	1	2	11
PD HILLSDALE	30473	3	0	0	0	1	2	4	4	0	0	0	0	2	9
PD JONESVILLE	30498	0	0	0	0	0	0	2	0	0	0	0	2	0	2
PD LITCHFIELD	30536	1	0	0	0	0	1	0	0	0	0	0	0	0	1
PD READING	30692	0	0	0	0	0	0	1	1	0	0	0	0	0	1
PD SOMERSET TWP	30745	0	0	0	0	0	0	1	1	0	0	0	0	1	2
MSP JACKSON	38041	0	0	0	0	0	0	51	16	1	3	20	11	4	55
Totals:		4	0	0	0	1	3	68	28	1	4	21	14	9	81
Percent Totals:		4.94%						83.95%						11.11%	

2020 Michigan Annual Drunk Driving Audit	Houghton	(County #31)
Pursuant to MCL 257.625	Miles of Road in This County (2019):	1,126
Data on file as of 04/26/2021	Vehicle Miles Traveled (2019):	252,079,636
	County Population (2019):	35,684

	INJURY CRASHES										
		Both N									
		Only	Only	Alcohol	&						
		Alcohol Drugs & Drugs		& Drugs	No Drugs						
	Total	Involved	Involved	Involved	Involved						
Total Injury	107	10	2	2	93						
Per 10M Vehicle Miles	4.24	0.40	0.08	0.08	3.69						
Per 100 Miles of Road	9.51	0.89	0.18	0.18	8.26						
Per 10K Population	29.99	2.80	0.56	0.56	26.06						

	PERSONS INJURED									
		Both								
		Only	Only	Alcohol	&					
		Alcohol	Drugs	& Drugs	No Drugs					
	Total	Involved	Involved	Involved	Involved					
Total Injury	136	12	3	2	119					
Per 10M Vehicle Miles	5.40	0.48	0.12	0.08	4.72					
Per 100 Miles of Road	12.08	1.07	0.27	0.18	10.57					
Per 10K Population	38.11	3.36	0.84	0.56	33.35					

### 625i (1b) Total Fatal Crashes

		FATAL CRASHES									
			Both	No Alcohol							
		Only	Only	Alcohol	&						
		Alcohol	Drugs	& Drugs	No Drugs						
	Total	Involved	Involved	Involved	Involved						
Total Fatal	2	0	1	0	1						
Per 10M Vehicle Miles	0.08	0.00	0.04	0.00	0.04						
Per 100 Miles of Road	0.18	0.00	0.09	0.00	0.09						
Per 10K Population	0.56	0.00	0.28	0.00	0.28						

	PERSONS KILLED									
			Both	No Alcohol						
		Only	Only	Alcohol	&					
		Alcohol	Drugs	& Drugs	No Drugs					
	Total	Involved	Involved	Involved	Involved					
Total Fatal	2	0	1	0	1					
Per 10M Vehicle Miles	0.08	0.00	0.04	0.00	0.04					
Per 100 Miles of Road	0.18	0.00	0.09	0.00	0.09					
Per 10K Population	0.56	0.00	0.28	0.00	0.28					

## 625i (1c) Total Property Damage (PD) Crashes

	PROPERTY DAMAGE CRASHES									
·				Both	No Alcohol					
		Only Only Alcohol Alcohol Drugs & Drugs		Alcohol	&					
				& Drugs	No Drugs					
	Total	Involved	Involved	Involved	Involved					
Total Property Damage	562	23	2	4	533					
Per 10M Vehicle Miles	22.29	0.91	0.08	0.16	21.14					
Per 100 Miles of Road	49.92	2.04	0.18	0.36	47.35					
Per 10K Population	157.49	6.45	0.56	1.12	149.37					

		Persons	*Convictions
	Description and Charge Code	Arrested	of Residents
625 (1)(a),(b),(c)	OUIL (8027, 8028, 8031, 8032, 8041, 8042, 8044)	129	37
625 (3)	IMPAIRED (8033, 8043)	5	81
625 (4)	DRUG OR ALC. DEATH CRASH (8039, 8046)	0	0
625 (5)	OUIL INJURY CRASH (8047)	0	0
625 (6)	UNDER 21 .02 & OVER (8050)	3	1
625 (7)	CHILD ENDANGERMENT (8030)	1	0
625 (8)	OWPD (8029)	0	0
625m	CDL DRIVER .04 & OVER (8048)	0	0
	TOTAL	138	119

	ARRESTS						
	Males	Females	Total				
TOTAL	96	42	138				
Per 10M Vehicle Miles	3.81	1.67	5.47				
Per 100 Miles of Road	8.53	3.73	12.26				
Per 10K Population	26.90	11.77	38.67				

<sup>\*</sup>Not related to county of arrest. Felonies may be from prior year arrests.

Date Run: Page: 4/28/2021 32

# **HOUGHTON**

Arresting Agency	<u>Instrument</u> <u>Number</u>	<u>Breath Test</u> <u>Totals</u>	<u>.00</u>	<u>.0107</u>	.0809	<u>.1016</u>	<u>.1799</u>	Blood Test Totals	<u>.00</u> .00	0107	.0809	<u>.1016</u>	<u>.1799</u>	Refused	<u>Total</u>
MSP CALUMET	31090	20	0	1	2	8	9	11	5	0	1	1	4	5	36
SO HOUGHTON CO	31131	15	0	0	0	5	10	18	6	0	0	3	9	4	37
PD HANCOCK	31454	12	0	0	0	7	5	5	4	0	0	1	0	1	18
PD HOUGHTON	31480	27	1	1	0	19	6	11	10	0	0	0	1	3	41
PD LAKE LINDEN	31514	1	0	0	0	0	1	0	0	0	0	0	0	0	1
PD LAURIUM	31522	1	0	0	0	1	0	2	2	0	0	0	0	0	3
MSP NEGAUNEE REG DISP #	l 52081	0	0	0	0	0	0	1	1	0	0	0	0	1	2
Totals:		76	1	2	2	40	31	48	28	0	1	5	14	14	138
Percent Totals:		55.07%						34.78%						10.14%	

2020 Michigan Annual Drunk Driving Audit	Huron	(County #32)
Pursuant to MCL 257.625	Miles of Road in This County (2019):	1,881
Data on file as of 04/26/2021	Vehicle Miles Traveled (2019):	323,593,326
	County Population (2019):	30,981

	INJURY CRASHES									
				Both	No Alcohol					
		Only	Only	Alcohol	&					
		Alcohol	Drugs	& Drugs	No Drugs					
	Total	Involved	Involved	Involved	Involved					
Total Injury	128	17	3	3	105					
Per 10M Vehicle Miles	3.96	0.53	0.09	0.09	3.24					
Per 100 Miles of Road	6.81	0.90	0.16	0.16	5.58					
Per 10K Population	41.32	5.49	0.97	0.97	33.89					

	PERSONS INJURED								
		Both No A							
		Only	Only	Alcohol	&				
		Alcohol	Drugs	& Drugs	No Drugs				
	Total	Involved	Involved	Involved	Involved				
Total Injury	201	22	7	5	167				
Per 10M Vehicle Miles	6.21	0.68	0.22	0.15	5.16				
Per 100 Miles of Road	10.69	1.17	0.37	0.27	8.88				
Per 10K Population	64.88	7.10	2.26	1.61	53.90				

#### 625i (1b) Total Fatal Crashes

ozai (1b) Total ratal Crashes										
		FATAL CRASHES								
,			Both	No Alcohol						
		Only	Only	Alcohol	&					
		Alcohol	Drugs	& Drugs	No Drugs					
	Total	Involved	Involved	Involved	Involved					
Total Fatal	5	0	0	0	5					
Per 10M Vehicle Miles	0.15	0.00	0.00	0.00	0.15					
Per 100 Miles of Road	0.27	0.00	0.00	0.00	0.27					
Per 10K Population	1.61	0.00	0.00	0.00	1.61					

		PERSONS KILLED								
		Both No Alcoho								
		Only	Only	Alcohol	&					
		Alcohol	Drugs	& Drugs	No Drugs					
	Total	Involved	Involved	Involved	Involved					
Total Fatal	5	0	0	0	5					
Per 10M Vehicle Miles	0.15	0.00	0.00	0.00	0.15					
Per 100 Miles of Road	0.27	0.00	0.00	0.00	0.27					
Per 10K Population	1.61	0.00	0.00	0.00	1.61					

## 625i (1c) Total Property Damage (PD) Crashes

		PROPERTY DAMAGE CRASHES							
·			Both	No Alcohol					
		Only	Only	Alcohol	&				
		Alcohol	Drugs	& Drugs	No Drugs				
	Total	Involved	Involved	Involved	Involved				
Total Property Damage	1,290	20	4	1	1,265				
Per 10M Vehicle Miles	39.86	0.62	0.12	0.03	39.09				
Per 100 Miles of Road	68.59	1.06	0.21	0.05	67.26				
Per 10K Population	416.38	6.46	1.29	0.32	408.31				

		Persons	*Convictions
	Description and Charge Code	Arrested	of Residents
625 (1)(a),(b),(c)	OUIL (8027, 8028, 8031, 8032, 8041, 8042, 8044)	86	42
625 (3)	IMPAIRED (8033, 8043)	1	29
625 (4)	DRUG OR ALC. DEATH CRASH (8039, 8046)	0	0
625 (5)	OUIL INJURY CRASH (8047)	0	0
625 (6)	UNDER 21 .02 & OVER (8050)	0	1
625 (7)	CHILD ENDANGERMENT (8030)	1	0
625 (8)	OWPD (8029)	6	0
625m	CDL DRIVER .04 & OVER (8048)	0	0
	TOTAL	94	72

	ARRESTS						
•	Males Females						
TOTAL	73	21	94				
Per 10M Vehicle Miles	2.26	0.65	2.90				
Per 100 Miles of Road	3.88	1.12	5.00				
Per 10K Population	23.56	6.78	30.34				

<sup>\*</sup>Not related to county of arrest. Felonies may be from prior year arrests.

Date Run: Page: 4/28/2021 33

# **HURON**

Arresting Agency	Instrument Number	Breath Test Totals	.00	<u>.0107</u>	.0809	<u>.1016</u>	<u>.1799</u>	Blood Test Totals	.00 .	<u>0107</u>	.0809	<u>.1016</u>	.1799	Refused	<u>Total</u>
SO HURON CO	32132	3	1	0	0	0	2	43	40	0	0	1	2	6	52
PD BAD AXE	32228	0	0	0	0	0	0	9	9	0	0	0	0	2	11
PD CASEVILLE	32293	0	0	0	0	0	0	4	4	0	0	0	0	1	5
PD HARBOR BEACH	32456	1	1	0	0	0	0	6	6	0	0	0	0	2	9
PD PORT AUSTIN	32674	0	0	0	0	0	0	1	1	0	0	0	0	0	1
PD UBLY	32789	0	0	0	0	0	0	2	2	0	0	0	0	0	2
MI DNR LAW ENFORCEMENT	33998	0	0	0	0	0	0	0	0	0	0	0	0	1	1
MSP CARO	79039	0	0	0	0	0	0	12	11	0	0	1	0	1	13
Totals:		4	2	0	0	0	2	77	73	0	0	2	2	13	94
Percent Totals:		4.26%						81.91%						13.83%	

2020 Michigan Annual Drunk Driving Audit	Ingham	(County #33)
Pursuant to MCL 257.625	Miles of Road in This County (2019):	1,964
Data on file as of 04/26/2021	Vehicle Miles Traveled (2019):	2,362,343,924
	County Population (2019):	292,406

	INJURY CRASHES								
		Both							
		Only	Only	Alcohol	&				
		Alcohol	Drugs	& Drugs	No Drugs				
	Total	Involved	Involved	Involved	Involved				
Total Injury	1,401	97	26	13	1,265				
Per 10M Vehicle Miles	5.93	0.41	0.11	0.06	5.35				
Per 100 Miles of Road	71.33	4.94	1.32	0.66	64.40				
Per 10K Population	47.91	3.32	0.89	0.44	43.26				

	PERSONS INJURED								
		Both No Alco							
		Only	Only	Alcohol	&				
		Alcohol	Drugs	& Drugs	No Drugs				
	Total	Involved	Involved	Involved	Involved				
Total Injury	1,911	124	42	27	1,718				
Per 10M Vehicle Miles	8.09	0.52	0.18	0.11	7.27				
Per 100 Miles of Road	97.29	6.31	2.14	1.37	87.47				
Per 10K Population	65.35	4.24	1.44	0.92	58.75				

#### 625i (1b) Total Fatal Crashes

6251 (1b) Total Fatal Crasnes										
		FATAL CRASHES								
•			Both	No Alcohol						
		Only	Only	Alcohol	&					
		Alcohol	Drugs	& Drugs	No Drugs					
	Total	Involved	Involved	Involved	Involved					
Total Fatal	15	1	3	3	8					
Per 10M Vehicle Miles	0.06	0.00	0.01	0.01	0.03					
Per 100 Miles of Road	0.76	0.05	0.15	0.15	0.41					
Per 10K Population	0.51	0.03	0.10	0.10	0.27					

		PERSONS KILLED								
		Both No A								
		Only	Only	Alcohol	&					
		Alcohol	Drugs	& Drugs	No Drugs					
	Total	Involved	Involved	Involved	Involved					
Total Fatal	17	2	3	3	9					
Per 10M Vehicle Miles	0.07	0.01	0.01	0.01	0.04					
Per 100 Miles of Road	0.87	0.10	0.15	0.15	0.46					
Per 10K Population	0.58	0.07	0.10	0.10	0.31					

## 625i (1c) Total Property Damage (PD) Crashes

	PROPERTY DAMAGE CRASHES							
·			Both	No Alcohol				
		Only	Only	Alcohol	&			
		Alcohol	Drugs	& Drugs	No Drugs			
	Total	Involved	Involved	Involved	Involved			
Total Property Damage	5,511	110	28	12	5,361			
Per 10M Vehicle Miles	23.33	0.47	0.12	0.05	22.69			
Per 100 Miles of Road	280.58	5.60	1.43	0.61	272.94			
Per 10K Population	188.47	3.76	0.96	0.41	183.34			

		Persons	*Convictions
	Description and Charge Code	Arrested	of Residents
625 (1)(a),(b),(c)	OUIL (8027, 8028, 8031, 8032, 8041, 8042, 8044)	500	258
625 (3)	IMPAIRED (8033, 8043)	4	208
625 (4)	DRUG OR ALC. DEATH CRASH (8039, 8046)	2	1
625 (5)	OUIL INJURY CRASH (8047)	1	1
625 (6)	UNDER 21 .02 & OVER (8050)	5	4
625 (7)	CHILD ENDANGERMENT (8030)	7	6
625 (8)	OWPD (8029)	7	6
625m	CDL DRIVER .04 & OVER (8048)	0	0
	TOTAL	526	484

		ARRESTS										
·	Males	Females	Total									
TOTAL	380	146	526									
Per 10M Vehicle Miles	1.61	0.62	2.23									
Per 100 Miles of Road	19.35	7.43	26.78									
Per 10K Population	13.00	4.99	17.99									

<sup>\*</sup>Not related to county of arrest. Felonies may be from prior year arrests.

Date Run: Page: 4/28/2021 34

# **INGHAM**

Arresting Agency	Instrument Number	Breath Test Totals	.00	<u>.0107</u>	.0809	<u>.1016</u>	.1799	Blood Test Totals	<u>.00</u> .0	0107	.0809	<u>.1016</u>	.1799	Refused	<u>Total</u>
MSP 1ST DISTRICT HEADQUA	RT 33010	1	0	0	0	1	0	6	1	1	1	2	1	0	7
MSP LANSING	33011	4	0	0	2	0	2	19	5	0	0	10	4	8	31
SO INGHAM CO	33133	11	1	0	0	6	4	50	19	0	1	6	24	8	69
PD EAST LANSING	33364	35	0	2	5	18	10	23	11	1	1	4	6	7	65
PD LANSING	33519	47	2	0	2	16	27	120	119	1	0	0	0	47	214
PD LESLIE	33528	1	1	0	0	0	0	0	0	0	0	0	0	0	1
PD MASON	33563	2	1	0	0	1	0	7	5	0	0	0	2	1	10
PD MICHIGAN STATE UNIV	33581	7	0	0	0	5	2	15	1	1	3	3	7	4	26
PD STOCKBRIDGE	33767	0	0	0	0	0	0	1	0	0	0	0	1	0	1
PD WILLIAMSTON	33826	1	0	0	0	1	0	2	1	0	0	0	1	2	5
PD LANSING TWP	33843	3	0	1	0	2	0	28	4	0	1	6	17	5	36
PD LANSING COMM COLLEGE	33886	3	0	0	0	1	2	0	0	0	0	0	0	2	5
PD MERIDIAN TWP	33926	28	0	0	3	15	10	15	2	0	2	3	8	10	53
MI DNR LAW ENFORCEMENT	33998	0	0	0	0	0	0	2	2	0	0	0	0	0	2
MSP BRIGHTON	47012	0	0	0	0	0	0	1	1	0	0	0	0	0	1
Totals:		143	5	3	12	66	57	289	171	4	9	34	71	94	526
Percent Totals:		27.19%						54.94%						17.87%	

2020	Michigan Annual Drunk Driving Audit	Ionia	(County #34)
Pursu	uant to MCL 257.625	Miles of Road in This County (2019):	1,315
Data o	on file as of 04/26/2021	Vehicle Miles Traveled (2019):	818,830,480
		County Population (2019):	64,697

		IN	JURY CRASHI	S	
				Both	No Alcohol
		Only	Only	Alcohol	&
		Alcohol	Drugs	& Drugs	No Drugs
	Total	Involved	Involved	Involved	Involved
Total Injury	216	22	6	4	184
Per 10M Vehicle Miles	2.64	0.27	0.07	0.05	2.25
Per 100 Miles of Road	16.43	1.67	0.46	0.30	14.00
Per 10K Population	33.39	3.40	0.93	0.62	28.44

		PERSONS INJURED											
				Both	No Alcohol								
		Only	Only	Alcohol	&								
		Alcohol	Drugs	& Drugs	No Drugs								
	Total	Involved	Involved	Involved	Involved								
Total Injury	280	25	11	6	238								
Per 10M Vehicle Miles	3.42	0.31	0.13	0.07	2.91								
Per 100 Miles of Road	21.30	1.90	0.84	0.46	18.10								
Per 10K Population	43.28	3.86	1.70	0.93	36.79								

#### 625i (1b) Total Fatal Crashes

OZJI (15) Total I atal Orașiles													
		FATAL CRASHES											
				Both	No Alcohol &								
		Only	Only	Alcohol									
		Alcohol	Drugs	& Drugs	No Drugs								
	Total	Involved	Involved	Involved	Involved								
Total Fatal	11	3	3	2	3								
Per 10M Vehicle Miles	0.13	0.04	0.04	0.02	0.04								
Per 100 Miles of Road	0.84	0.23	0.23	0.15	0.23								
Per 10K Population	1.70	0.46	0.46	0.31	0.46								

		PERSONS KILLED											
			Both	No Alcohol									
		Only	Only	Alcohol	&								
		Alcohol	Drugs	& Drugs	No Drugs								
	Total	Involved	Involved	Involved	Involved								
Total Fatal	13	5	3	2	3								
Per 10M Vehicle Miles	0.16	0.06	0.04	0.02	0.04								
Per 100 Miles of Road	0.99	0.38	0.23	0.15	0.23								
Per 10K Population	2.01	0.77	0.46	0.31	0.46								

## 625i (1c) Total Property Damage (PD) Crashes

		PROPERT	Y DAMAGE C	RASHES	
·				Both	No Alcohol
		Only	Only	Alcohol	&
		Alcohol	Drugs	& Drugs	No Drugs
	Total	Involved	Involved	Involved	Involved
Total Property Damage	1,281	28	2	7	1,244
Per 10M Vehicle Miles	15.64	0.34	0.02	0.09	15.19
Per 100 Miles of Road	97.44	2.13	0.15	0.53	94.62
Per 10K Population	198.00	4.33	0.31	1.08	192.28

		Persons	*Convictions
	Description and Charge Code	Arrested	of Residents
625 (1)(a),(b),(c)	OUIL (8027, 8028, 8031, 8032, 8041, 8042, 8044)	139	72
625 (3)	IMPAIRED (8033, 8043)	11	42
625 (4)	DRUG OR ALC. DEATH CRASH (8039, 8046)	1	1
625 (5)	OUIL INJURY CRASH (8047)	0	0
625 (6)	UNDER 21 .02 & OVER (8050)	0	1
625 (7)	CHILD ENDANGERMENT (8030)	2	2
625 (8)	OWPD (8029)	0	3
625m	CDL DRIVER .04 & OVER (8048)	0	0
	TOTAL	153	121

	ARRESTS										
·	Males	Females	Total								
TOTAL	106	47	153								
Per 10M Vehicle Miles	1.29	0.57	1.87								
Per 100 Miles of Road	8.06	3.57	11.64								
Per 10K Population	16.38	7.26	23.65								

<sup>\*</sup>Not related to county of arrest. Felonies may be from prior year arrests.

Date Run: Page: 4/28/2021 35

# IONIA

Arresting Agency	Instrument Number	Breath Test Totals	<u>.00</u>	<u>.0107</u>	.0809	<u>.1016</u>	.1799	Blood Test Totals	.00 .	<u>0107</u>	.0809	<u>.1016</u>	<u>.1799</u>	Refused	<u>Total</u>
SO IONIA COUNTY	34134	3	1	0	0	0	2	35	29	0	1	2	3	8	46
PD BELDING	34244	0	0	0	0	0	0	12	12	0	0	0	0	1	13
PD IONIA	34491	3	0	1	0	2	0	12	8	0	0	2	2	8	23
PD_LAKE ODESSA	34515	0	0	0	0	0	0	4	4	0	0	0	0	1	5
PD PORTLAND	34679	1	0	0	0	0	1	13	2	0	0	3	8	2	16
MSP 6TH DISTRICT HEADQUA	R 41060	0	0	0	0	0	0	1	0	0	1	0	0	0	1
MSP LAKEVIEW	59067	8	1	0	0	5	2	32	7	0	2	10	13	9	49
Totals:		15	2	1	0	7	5	109	62	0	4	17	26	29	153
Percent Totals:		9.80%						71.24%						18.95%	

2020 Michigan Annual Drunk Driving Audit	losco	(County #35)
Pursuant to MCL 257.625	Miles of Road in This County (2019):	1,113
Data on file as of 04/26/2021	Vehicle Miles Traveled (2019):	291,305,326
	County Population (2019):	25,127

	INJURY CRASHES									
				Both	No Alcohol					
		Only	Only	Alcohol	&					
		Alcohol Drugs & Drugs N		No Drugs						
	Total	Involved	Involved	Involved	Involved					
Total Injury	115	16	1	2	96					
Per 10M Vehicle Miles	3.95	0.55	0.03	0.07	3.30					
Per 100 Miles of Road	10.33	1.44	0.09	0.18	8.63					
Per 10K Population	45.77	6.37	0.40	0.80	38.21					

	PERSONS INJURED									
		Both No								
		Only	Only	Alcohol	&					
		Alcohol	Drugs	& Drugs	No Drugs					
	Total	Involved	Involved	Involved	Involved					
Total Injury	164	22	1	2	139					
Per 10M Vehicle Miles	5.63	0.76	0.03	0.07	4.77					
Per 100 Miles of Road	14.74	1.98	0.09	0.18	12.49					
Per 10K Population	65.27	8.76	0.40	0.80	55.32					

#### 625i (1b) Total Fatal Crashes

6251 (1b) Total ratal Crasnes												
		FATAL CRASHES										
·				Both	No Alcohol							
		Only	Only	Alcohol	&							
		Alcohol	Drugs	& Drugs	No Drugs							
	Total	Involved	Involved	Involved	Involved							
Total Fatal	3	1	0	0	2							
Per 10M Vehicle Miles	0.10	0.03	0.00	0.00	0.07							
Per 100 Miles of Road	0.27	0.09	0.00	0.00	0.18							
Per 10K Population	1.19	0.40	0.00	0.00	0.80							

	PERSONS KILLED									
				Both	No Alcohol					
		Only	Only	Alcohol	&					
		Alcohol	Drugs	& Drugs	No Drugs					
	Total	Involved	Involved	Involved	Involved					
Total Fatal	3	1	0	0	2					
Per 10M Vehicle Miles	0.10	0.03	0.00	0.00	0.07					
Per 100 Miles of Road	0.27	0.09	0.00	0.00	0.18					
Per 10K Population	1.19	0.40	0.00	0.00	0.80					

## 625i (1c) Total Property Damage (PD) Crashes

PROPERTY DAMAGE CRASHES										
			Both	No Alcohol						
	Only	Only	Alcohol	&						
	Alcohol	Drugs	& Drugs	No Drugs						
Total	Involved	Involved	Involved	Involved						
431	12	3	1	415						
14.80	0.41	0.10	0.03	14.25						
38.73	1.08	0.27	0.09	37.29						
171.53	4.78	1.19	0.40	165.16						
	<b>431</b> 14.80 38.73	Only   Alcohol   Involved   431   12   14.80   0.41   38.73   1.08	Only         Only           Alcohol         Drugs           Total         Involved         Involved           431         12         3           14.80         0.41         0.10           38.73         1.08         0.27	Both   Alcohol   Drugs & Drugs   Involved   Involved   14.80   0.41   0.10   0.03   38.73   1.08   0.27   0.09						

		Persons	*Convictions
	Description and Charge Code	Arrested	of Residents
625 (1)(a),(b),(c)	OUIL (8027, 8028, 8031, 8032, 8041, 8042, 8044)	103	34
625 (3)	IMPAIRED (8033, 8043)	0	63
625 (4)	DRUG OR ALC. DEATH CRASH (8039, 8046)	0	0
625 (5)	OUIL INJURY CRASH (8047)	0	0
625 (6)	UNDER 21 .02 & OVER (8050)	0	0
625 (7)	CHILD ENDANGERMENT (8030)	2	1
625 (8)	OWPD (8029)	2	1
625m	CDL DRIVER .04 & OVER (8048)	0	0
	TOTAL	107	99

	ARRESTS						
	Males	Females	Total				
TOTAL	78	29	107				
Per 10M Vehicle Miles	2.68	1.00	3.67				
Per 100 Miles of Road	7.01	2.61	9.61				
Per 10K Population	31.04	11.54	42.58				

<sup>\*</sup>Not related to county of arrest. Felonies may be from prior year arrests.

Date Run: Page: 4/28/2021 36

# IOSCO

Arresting Agency	Instrument Number	Breath Test Totals	.00	.0107	.0809	<u>.1016</u>	<u>.1799</u>	Blood Test Totals	.00 .0	0107	.0809	<u>.1016</u>	<u>.1799</u>	Refused	<u>Total</u>
SO IOSCO CO	35135	3	0	0	0	1	2	1	0	0	0	0	1	1	5
PD TAWAS POLICE AUTHORI	TY 35365	16	0	1	2	6	7	5	4	0	0	0	1	2	23
PD OSCODA TWP	35639	31	1	0	0	14	16	7	2	0	0	0	5	3	41
MSP WEST BRANCH	65036	24	0	0	0	13	11	8	2	0	0	2	4	6	38
Totals:		74	1	1	2	34	36	21	8	0	0	2	11	12	107
Percent Totals:		69.16%						19.63%						11.21%	

2020 Michigan Annual Drunk Driving Audit	Iron	(County #36)
Pursuant to MCL 257.625	Miles of Road in This County (2019):	953
Data on file as of 04/26/2021	Vehicle Miles Traveled (2019):	143,224,392
	County Population (2019):	11,066

	INJURY CRASHES									
		Both								
		Only	Only	Alcohol	&					
		Alcohol	& Drugs	No Drugs						
	Total	Involved	Involved	Involved	Involved					
Total Injury	35	3	0	2	30					
Per 10M Vehicle Miles	2.44	0.21	0.00	0.14	2.09					
Per 100 Miles of Road	3.67	0.31	0.00	0.21	3.15					
Per 10K Population	31.63	2.71	0.00	1.81	27.11					

	PERSONS INJURED								
		Both No A							
		Only	Only	Alcohol	&				
		Alcohol	Drugs	& Drugs	No Drugs				
	Total	Involved	Involved	Involved	Involved				
Total Injury	47	6	0	2	39				
Per 10M Vehicle Miles	3.28	0.42	0.00	0.14	2.72				
Per 100 Miles of Road	4.93	0.63	0.00	0.21	4.09				
Per 10K Population	42.47	5.42	0.00	1.81	35.24				

#### 625i (1b) Total Fatal Crashes

	FATAL CRASHES								
		Both No Alcoh							
		Only	Only	Alcohol	&				
		Alcohol	Drugs	& Drugs	No Drugs				
	Total	Involved	Involved	Involved	Involved				
Total Fatal	3	1	0	1	1				
Per 10M Vehicle Miles	0.21	0.07	0.00	0.07	0.07				
Per 100 Miles of Road	0.31	0.10	0.00	0.10	0.10				
Per 10K Population	2.71	0.90	0.00	0.90	0.90				

	PERSONS KILLED							
		Both No Alcoh						
		Only	Only	Alcohol	&			
		Alcohol	Drugs	& Drugs	No Drugs			
	Total	Involved	Involved	Involved	Involved			
Total Fatal	3	1	0	1	1			
Per 10M Vehicle Miles	0.21	0.07	0.00	0.07	0.07			
Per 100 Miles of Road	0.31	0.10	0.00	0.10	0.10			
Per 10K Population	2.71	0.90	0.00	0.90	0.90			

## 625i (1c) Total Property Damage (PD) Crashes

	PROPERTY DAMAGE CRASHES							
·		Both						
		Only	Only	Alcohol	&			
		Alcohol	Drugs	& Drugs	No Drugs			
	Total	Involved	Involved	Involved	Involved			
Total Property Damage	393	7	0	2	384			
Per 10M Vehicle Miles	27.44	0.49	0.00	0.14	26.81			
Per 100 Miles of Road	41.25	0.73	0.00	0.21	40.31			
Per 10K Population	355.14	6.33	0.00	1.81	347.01			

		Persons	*Convictions
	Description and Charge Code	Arrested	of Residents
625 (1)(a),(b),(c)	OUIL (8027, 8028, 8031, 8032, 8041, 8042, 8044)	41	20
625 (3)	IMPAIRED (8033, 8043)	2	16
625 (4)	DRUG OR ALC. DEATH CRASH (8039, 8046)	0	0
625 (5)	OUIL INJURY CRASH (8047)	0	0
625 (6)	UNDER 21 .02 & OVER (8050)	0	0
625 (7)	CHILD ENDANGERMENT (8030)	0	0
625 (8)	OWPD (8029)	0	0
625m	CDL DRIVER .04 & OVER (8048)	0	0
	TOTAL	43	36

	ARRESTS							
·	Males	Females	Total					
TOTAL	31	12	43					
Per 10M Vehicle Miles	2.16	0.84	3.00					
Per 100 Miles of Road	3.25	1.26	4.51					
Per 10K Population	28.01	10.84	38.86					

<sup>\*</sup>Not related to county of arrest. Felonies may be from prior year arrests.

Date Run: Page: 4/28/2021 37

**IRON** 

Arresting Agency	Instrument Number	Breath Test Totals	<u>.00</u>	<u>.0107</u>	.0809	<u>.1016</u>	<u>.1799</u>	Blood Test Totals	.00 .0	0107	.0809	<u>.1016</u>	<u>.1799</u>	Refused	<u>Total</u>
MSP IRON MOUNTAIN	22086	10	0	0	1	5	4	15	5	0	0	4	6	6	31
SO IRON CO	36136	6	2	0	0	2	2	2	2	0	0	0	0	1	9
PD IRON RIVER	36493	2	0	0	0	1	1	1	0	0	1	0	0	0	3
Totals:		18	2	0	1	8	7	18	7	0	1	4	6	7	43
Percent Totals:		41.86%						41.86%						16.28%	

Note: A small percentage of alcohol-related arrests may not be reported due to inaccurate entry of ORI numbers. This number is less than 1/2 percent.

2020 Michigan Annual Drunk Driving Audit	Isabella	(County #37)
Pursuant to MCL 257.625	Miles of Road in This County (2019):	1,350
Data on file as of 04/26/2021	Vehicle Miles Traveled (2019):	735,768,322
	County Population (2019):	69.872

		INJURY CRASHES						
		Both						
		Only	Only	Alcohol	&			
		Alcohol	Drugs	& Drugs	No Drugs			
	Total	Involved	Involved	Involved	Involved			
Total Injury	269	18	3	5	243			
Per 10M Vehicle Miles	3.66	0.24	0.04	0.07	3.30			
Per 100 Miles of Road	19.92	1.33	0.22	0.37	18.00			
Per 10K Population	38.50	2.58	0.43	0.72	34.78			

·									
		PERSONS INJURED							
•		Both No Alco							
		Only	Only	Alcohol	&				
		Alcohol	Drugs	& Drugs	No Drugs				
	Total	Involved	Involved	Involved	Involved				
Total Injury	385	23	8	7	347				
Per 10M Vehicle Miles	5.23	0.31	0.11	0.10	4.72				
Per 100 Miles of Road	28.51	1.70	0.59	0.52	25.70				
Per 10K Population	55.10	3.29	1.14	1.00	49.66				

#### 625i (1b) Total Fatal Crashes

0231 (1b) Total Fatal Grasiles									
		FATAL CRASHES							
				Both	No Alcohol				
		Only	Only	Alcohol	&				
		Alcohol	Drugs	& Drugs	No Drugs				
	Total	Involved	Involved	Involved	Involved				
Total Fatal	10	1	3	3	3				
Per 10M Vehicle Miles	0.14	0.01	0.04	0.04	0.04				
Per 100 Miles of Road	0.74	0.07	0.22	0.22	0.22				
Per 10K Population	1.43	0.14	0.43	0.43	0.43				

		PERSONS KILLED							
		Both No							
		Only	Only	Alcohol	&				
		Alcohol	Drugs	& Drugs	No Drugs				
	Total	Involved	Involved	Involved	Involved				
Total Fatal	10	1	3	3	3				
Per 10M Vehicle Miles	0.14	0.01	0.04	0.04	0.04				
Per 100 Miles of Road	0.74	0.07	0.22	0.22	0.22				
Per 10K Population	1.43	0.14	0.43	0.43	0.43				

## 625i (1c) Total Property Damage (PD) Crashes

	PROPERTY DAMAGE CRASHES							
·		Bot						
		Only	Only	Alcohol	&			
		Alcohol	Drugs	& Drugs	No Drugs			
	Total	Involved	Involved	Involved	Involved			
Total Property Damage	1,892	28	3	7	1,854			
Per 10M Vehicle Miles	25.71	0.38	0.04	0.10	25.20			
Per 100 Miles of Road	140.12	2.07	0.22	0.52	137.31			
Per 10K Population	270.78	4.01	0.43	1.00	265.34			

		Persons	*Convictions	
	Description and Charge Code	Arrested	of Residents	
625 (1)(a),(b),(c)	OUIL (8027, 8028, 8031, 8032, 8041, 8042, 8044)	211	89	
625 (3)	IMPAIRED (8033, 8043)	9	43	
625 (4)	DRUG OR ALC. DEATH CRASH (8039, 8046)	0	0	
625 (5)	OUIL INJURY CRASH (8047)	1	2	
625 (6)	UNDER 21 .02 & OVER (8050)	2	1	
625 (7)	CHILD ENDANGERMENT (8030)	1	2	
625 (8)	OWPD (8029)	1	5	
625m	CDL DRIVER .04 & OVER (8048)	0	0	
	TOTAL	225	142	

		ARRESTS		
·	Males	Females	Total	
TOTAL	167	58	225	
Per 10M Vehicle Miles	2.27	0.79	3.06	
Per 100 Miles of Road	12.37	4.30	16.66	
Per 10K Population	23.90	8.30	32.20	

<sup>\*</sup>Not related to county of arrest. Felonies may be from prior year arrests.

Date Run: Page: 4/28/2021 38

# **ISABELLA**

Arresting Agency	Instrument Number	Breath Test Totals	.00	<u>.0107</u>	.0809	<u>.1016</u>	<u>.1799</u>	Blood Test Totals	.00 .0	0107	.0809	<u>.1016</u>	<u>.1799</u>	Refused	<u>Total</u>
MSP TRI-CITY	09031	0	0	0	0	0	0	1	1	0	0	0	0	0	1
MI DNR LAW ENFORCEMENT	33998	1	0	0	0	0	1	0	0	0	0	0	0	0	1
MSP MT PLEASANT	37063	11	1	1	1	5	3	15	6	0	0	4	5	1	27
SO ISABELLA CO	37137	1	0	0	0	1	0	45	24	2	0	6	13	9	55
PD MT PLEASANT	37599	7	0	0	1	5	1	38	5	1	2	14	16	21	66
PD SHEPHERD	37741	0	0	0	0	0	0	2	2	0	0	0	0	0	2
PD CENTRAL MI UNIV	37870	4	0	0	1	1	2	2	1	0	0	0	1	1	7
US SAGINAW CHIPPEWA TP	DI053	23	1	0	1	13	8	23	22	0	0	0	1	20	66
Totals:		47	2	1	4	25	15	126	61	3	2	24	36	52	225
Percent Totals:		20.89%						56.00%						23.11%	

2020 Michigan Annual Drunk Driving Audit	Jackson	(County #38)
Pursuant to MCL 257.625	Miles of Road in This County (2019):	1,928
Data on file as of 04/26/2021	Vehicle Miles Traveled (2019):	1,736,515,523
	County Population (2019):	158,510

		INJ	JURY CRASH	S		
				Both	No Alcohol	
		Only	Only	Alcohol	&	
		Alcohol	Drugs	& Drugs	No Drugs	
	Total	Involved	Involved	Involved	Involved	
Total Injury	611	55	11	10	535	
Per 10M Vehicle Miles	3.52	0.32	0.06	0.06	3.08	
Per 100 Miles of Road	31.69	2.85	0.57	0.52	27.75	
Per 10K Population	38.55	3.47	0.69	0.63	33.75	

		PEF	RSONS INJUR	ED							
				Both	No Alcohol						
		Only	Only	Alcohol	&						
		Alcohol	Drugs	& Drugs	No Drugs						
	Total	Involved	Involved	Involved	Involved						
Total Injury	798	66	21	12	699						
Per 10M Vehicle Miles	4.60	0.38	0.12	0.07	4.03						
Per 100 Miles of Road	41.38	3.42	1.09	0.62	36.25						
Per 10K Population	50.34	4.16	1.32	0.76	44.10						

#### 625i (1b) Total Fatal Crashes

		FATAL CRASHES											
				Both	No Alcohol &								
		Only	Only	Alcohol									
		Alcohol	Drugs	& Drugs	No Drugs								
	Total	Involved	Involved	Involved	Involved								
Total Fatal	14	2	2	3	7								
Per 10M Vehicle Miles	0.08	0.01	0.01	0.02	0.04								
Per 100 Miles of Road	0.73	0.10	0.10	0.16	0.36								
Per 10K Population	0.88	0.13	0.13	0.19	0.44								

		PERSONS KILLED											
				Both	No Alcohol								
		Only	Only	Alcohol	&								
		Alcohol	Drugs	& Drugs	No Drugs								
	Total	Involved	Involved	Involved	Involved								
Total Fatal	15	2	2	3	8								
Per 10M Vehicle Miles	0.09	0.01	0.01	0.02	0.05								
Per 100 Miles of Road	0.78	0.10	0.10	0.16	0.41								
Per 10K Population	0.95	0.13	0.13	0.19	0.50								

## 625i (1c) Total Property Damage (PD) Crashes

		PROPERT	Y DAMAGE C	RASHES		
·				Both	No Alcohol	
		Only	Only	Alcohol	&	
		Alcohol	& Drugs	No Drugs		
	Total	Involved	Involved	Involved	Involved	
Total Property Damage	3,841	97	16	23	3,705	
Per 10M Vehicle Miles	22.12	0.56	0.09	0.13	21.34	
Per 100 Miles of Road	199.20	5.03	0.83	1.19	192.14	
Per 10K Population	242.32	6.12	1.01	1.45	233.74	

		Persons	*Convictions
	Description and Charge Code	Arrested	of Residents
625 (1)(a),(b),(c)	OUIL (8027, 8028, 8031, 8032, 8041, 8042, 8044)	490	218
625 (3)	IMPAIRED (8033, 8043)	9	224
625 (4)	DRUG OR ALC. DEATH CRASH (8039, 8046)	1	0
625 (5)	OUIL INJURY CRASH (8047)	0	1
625 (6)	UNDER 21 .02 & OVER (8050)	1	2
625 (7)	CHILD ENDANGERMENT (8030)	4	5
625 (8)	OWPD (8029)	10	7
625m	CDL DRIVER .04 & OVER (8048)	0	0
	TOTAL	515	457

		ARRESTS		
	Males	Females	Total	
TOTAL	362	153	515	
Per 10M Vehicle Miles	2.08	0.88	2.97	
Per 100 Miles of Road	18.77	7.93	26.71	
Per 10K Population	22.84	9.65	32.49	

<sup>\*</sup>Not related to county of arrest. Felonies may be from prior year arrests.

Date Run: Page: 4/28/2021 39

## **JACKSON**

Arresting Agency	Instrument Number	Breath Test Totals	<u>.00</u>	<u>.0107</u>	.0809	<u>.1016</u>	.1799	Blood Test Totals	.00 .	0107	.0809	<u>.1016</u>	<u>.1799</u>	Refused	<u>Total</u>
MSP 1ST DISTRICT HEADQUA	R1 33010	1	0	0	0	0	1	0	0	0	0	0	0	0	1
MSP JACKSON	38041	0	0	0	0	0	0	77	14	4	6	24	29	13	90
SO JACKSON CO	38138	0	0	0	0	0	0	109	36	0	7	23	43	32	141
PD COLUMBIA TWP	38326	0	0	0	0	0	0	15	3	0	1	5	6	3	18
PD JACKSON	38497	3	0	0	0	1	2	109	103	0	0	2	4	43	155
PD NAPOLEON TWP	38606	0	0	0	0	0	0	13	2	2	0	3	6	0	13
PD SPRING ARBOR	38755	0	0	0	0	0	0	1	0	0	0	0	1	0	1
PD SPRINGPORT TWP	38758	0	0	0	0	0	0	2	2	0	0	0	0	1	3
PD BLACKMAN TWP	38890	0	0	0	0	0	0	76	21	2	3	15	35	16	92
MSP MONROE	58028	0	0	0	0	0	0	1	0	0	0	0	1	0	1
Totals:		4	0	0	0	1	3	403	181	8	17	72	125	108	515
Percent Totals:		0.78%						78.25%						20.97%	

2020 Michigan Annual Drunk Driving Audit	Kalamazoo	(County #39)
Pursuant to MCL 257.625	Miles of Road in This County (2019):	1,921
Data on file as of 04/26/2021	Vehicle Miles Traveled (2019):	2,617,159,979
	County Population (2019):	265,066

` '											
	INJURY CRASHES										
		Both No Alc									
		Only	Only	Alcohol	&						
		Alcohol Drugs & Drugs									
	Total	Involved	Involved	Involved	Involved						
Total Injury	1,194	98	21	13	1,062						
Per 10M Vehicle Miles	4.56	0.37	0.08	0.05	4.06						
Per 100 Miles of Road	62.16	5.10	1.09	0.68	55.29						
Per 10K Population	45.05	3.70	0.79	0.49	40.07						

	PERSONS INJURED								
		Both No Alco							
		Only	Only	Alcohol	&				
		Alcohol Drugs & Drugs							
	Total	Involved	Involved	Involved	Involved				
Total Injury	1,536	125	24	19	1,368				
Per 10M Vehicle Miles	5.87	0.48	0.09	0.07	5.23				
Per 100 Miles of Road	79.97	6.51	1.25	0.99	71.22				
Per 10K Population	57.95	4.72	0.91	0.72	51.61				

#### 625i (1b) Total Fatal Crashes

6251 (1D) Total Fatal Cra	snes										
		FATAL CRASHES									
,				Both	No Alcohol						
		Only	Only	Alcohol	&						
		Alcohol	Drugs	& Drugs	No Drugs						
	Total	Involved	Involved	Involved	Involved						
Total Fatal	21	4	0	8	9						
Per 10M Vehicle Miles	0.08	0.02	0.00	0.03	0.03						
Per 100 Miles of Road	1.09	0.21	0.00	0.42	0.47						
Per 10K Population	0.79	0.15	0.00	0.30	0.34						

	PERSONS KILLED										
		Both No Alcohol									
		Only	Only	Alcohol	&						
		Alcohol	Drugs	Drugs & Drugs No Drug							
	Total	Involved	Involved	Involved	Involved						
Total Fatal	22	5	0	8	9						
Per 10M Vehicle Miles	0.08	0.02	0.00	0.03	0.03						
Per 100 Miles of Road	1.15	0.26	0.00	0.42	0.47						
Per 10K Population	0.83	0.19	0.00	0.30	0.34						

## 625i (1c) Total Property Damage (PD) Crashes

	PROPERTY DAMAGE CRASHES										
				Both	No Alcohol						
		Only	Only	Alcohol	&						
		No Drugs									
	Total	Involved	Involved	Involved	Involved						
Total Property Damage	5,718	141	25	8	5,544						
Per 10M Vehicle Miles	21.85	0.54	0.10	0.03	21.18						
Per 100 Miles of Road	297.70	7.34	1.30	0.42	288.64						
Per 10K Population	215.72	5.32	0.94	0.30	209.16						

		Persons	*Convictions
	Description and Charge Code	Arrested	of Residents
625 (1)(a),(b),(c)	OUIL (8027, 8028, 8031, 8032, 8041, 8042, 8044)	527	321
625 (3)	IMPAIRED (8033, 8043)	7	199
625 (4)	DRUG OR ALC. DEATH CRASH (8039, 8046)	0	0
625 (5)	OUIL INJURY CRASH (8047)	0	2
625 (6)	UNDER 21 .02 & OVER (8050)	2	1
625 (7)	CHILD ENDANGERMENT (8030)	1	5
625 (8)	OWPD (8029)	7	5
625m	CDL DRIVER .04 & OVER (8048)	0	0
	TOTAL	544	533

	ARRESTS						
	Males	Females	Total				
TOTAL	383	161	544				
Per 10M Vehicle Miles	1.46	0.62	2.08				
Per 100 Miles of Road	19.94	8.38	28.32				
Per 10K Population	14.45	6.07	20.52				

<sup>\*</sup>Not related to county of arrest. Felonies may be from prior year arrests.

Date Run: Page: 4/28/2021 40

## **KALAMAZOO**

Arresting Agency	Instrument Number	Breath Test Totals	.00	<u>.0107</u>	.0809	<u>.1016</u>	.1799	Blood Test Totals	<u>.00</u> .	<u>0107</u>	.0809	<u>.1016</u>	<u>.1799</u>	Refused	<u>Total</u>
MSP WAYLAND	03056	0	0	0	0	0	0	1	0	0	0	0	1	0	1
MI DNR LAW ENFORCEMENT	33998	1	0	0	0	1	0	0	0	0	0	0	0	0	1
MSP JACKSON	38041	0	0	0	0	0	0	1	1	0	0	0	0	0	1
SO KALAMAZOO CO	39139	36	0	2	1	18	15	44	17	2	1	5	19	20	100
PD KALAMAZOO	39499	105	5	3	6	37	54	47	39	0	0	3	5	55	207
PD KALAMAZOO TWP	39500	14	0	1	2	6	5	28	26	0	0	2	0	12	54
PD_PORTAGE DPS	39678	57	3	1	1	27	25	25	10	0	1	6	8	6	88
PD RICHLAND	39698	2	0	0	0	1	1	1	1	0	0	0	0	3	6
PD SCHOOLCRAFT	39736	1	0	0	0	1	0	2	2	0	0	0	0	2	5
PD VICKSBURG	39799	4	0	0	0	2	2	3	1	0	0	1	1	0	7
PD WESTERN MI UNIV	39881	3	0	0	0	2	1	4	0	0	0	0	4	1	8
PD MANISTIQUE DEPT OF PU	BI 77551	0	0	0	0	0	0	0	0	0	0	0	0	1	1
MSP PAW PAW	80051	13	0	0	1	3	9	42	7	1	3	13	18	10	65
Totals:		236	8	7	11	98	112	198	104	3	5	30	56	110	544
Percent Totals:		43.38%						36.40%						20.22%	

2020 Michigan Annual Drunk Driving Audit	Kalkaska	(County #40)
Pursuant to MCL 257.625	Miles of Road in This County (2019):	922
Data on file as of 04/26/2021	Vehicle Miles Traveled (2019):	259,897,092
	County Population (2019)	18 038

	INJURY CRASHES										
		Both No Alcoh									
		Only	Only	Alcohol	&						
		Alcohol Drugs & Drugs									
	Total	Involved	Involved	Involved	Involved						
Total Injury	77	11	4	2	60						
Per 10M Vehicle Miles	2.96	0.42	0.15	0.08	2.31						
Per 100 Miles of Road	8.35	1.19	0.43	0.22	6.51						
Per 10K Population	42.69	6.10	2.22	1.11	33.26						

	PERSONS INJURED									
		Both No Alco								
		Only	Only	Alcohol	&					
		Alcohol Drugs & Drugs								
	Total	Involved	Involved	Involved	Involved					
Total Injury	107	12	7	5	83					
Per 10M Vehicle Miles	4.12	0.46	0.27	0.19	3.19					
Per 100 Miles of Road	11.60	1.30	0.76	0.54	9.00					
Per 10K Population	59.32	6.65	3.88	2.77	46.01					

### 625i (1b) Total Fatal Crashes

0231 (1b) Total Fatal Orașiles										
		FATAL CRASHES								
				Both	No Alcohol					
		Only	Only	Alcohol	&					
		Alcohol	Drugs	& Drugs	No Drugs					
	Total	Involved	Involved	Involved	Involved					
Total Fatal	3	1	0	1	1					
Per 10M Vehicle Miles	0.12	0.04	0.00	0.04	0.04					
Per 100 Miles of Road	0.33	0.11	0.00	0.11	0.11					
Per 10K Population	1.66	0.55	0.00	0.55	0.55					

		PERSONS KILLED							
		Both No Alco							
		Only	Only	Alcohol	&				
		Alcohol	Drugs	& Drugs	No Drugs				
	Total	Involved	Involved	Involved	Involved				
Total Fatal	4	1	0	2	1				
Per 10M Vehicle Miles	0.15	0.04	0.00	0.08	0.04				
Per 100 Miles of Road	0.43	0.11	0.00	0.22	0.11				
Per 10K Population	2.22	0.55	0.00	1.11	0.55				

## 625i (1c) Total Property Damage (PD) Crashes

	PROPERTY DAMAGE CRASHES							
·				Both	No Alcohol			
		Only	Only	Alcohol	&			
		Alcohol	Drugs	& Drugs	No Drugs			
	Total	Involved	Involved	Involved	Involved			
Total Property Damage	451	3	0	1	447			
Per 10M Vehicle Miles	17.35	0.12	0.00	0.04	17.20			
Per 100 Miles of Road	48.90	0.33	0.00	0.11	48.47			
Per 10K Population	250.03	1.66	0.00	0.55	247.81			

		Persons	*Convictions
	Description and Charge Code	Arrested	of Residents
625 (1)(a),(b),(c)	OUIL (8027, 8028, 8031, 8032, 8041, 8042, 8044)	68	32
625 (3)	IMPAIRED (8033, 8043)	3	25
625 (4)	DRUG OR ALC. DEATH CRASH (8039, 8046)	0	0
625 (5)	OUIL INJURY CRASH (8047)	0	0
625 (6)	UNDER 21 .02 & OVER (8050)	1	1
625 (7)	CHILD ENDANGERMENT (8030)	0	0
625 (8)	OWPD (8029)	0	0
625m	CDL DRIVER .04 & OVER (8048)	0	0
	TOTAL	72	58

	ARRESTS						
·	Males	Females	Total				
TOTAL	50	22	72				
Per 10M Vehicle Miles	1.92	0.85	2.77				
Per 100 Miles of Road	5.42	2.39	7.81				
Per 10K Population	27.72	12.20	39.92				

<sup>\*</sup>Not related to county of arrest. Felonies may be from prior year arrests.

Date Run: Page: 4/28/2021 41

# KALKASKA

Arresting Agency	Instrument Number	<u>Breath Test</u> <u>Totals</u>	.00	<u>.0107</u>	.0809	<u>.1016</u>	.1799	Blood Test Totals	.00 .0	0107	.0809	<u>.1016</u>	<u>.1799</u>	Refused	<u>Total</u>
MSP 7TH DISTRICT HEADQUA	AR 28070	2	0	0	0	1	1	2	0	0	0	1	1	0	4
MI DNR LAW ENFORCEMENT	33998	0	0	0	0	0	0	2	1	0	0	0	1	0	2
SO KALKASKA CO	40140	17	1	1	1	5	9	15	15	0	0	0	0	9	41
PD KALKASKA	40502	7	0	1	0	4	2	6	6	0	0	0	0	3	16
MSP HOUGHTON LAKE	72075	2	0	0	0	2	0	5	0	1	0	2	2	2	9
Totals:		28	1	2	1	12	12	30	22	1	0	3	4	14	72
Percent Totals:		38.89%						41.67%						19.44%	

2020 Michigan Annual Drunk Driving Audit	Kent	(County #41)
Pursuant to MCL 257.625	Miles of Road in This County (2019):	3,505
Data on file as of 04/26/2021	Vehicle Miles Traveled (2019):	6,112,474,980
	County Population (2019):	656,955

` '										
		INJURY CRASHES								
		Both No Alco								
		Only	Only	Alcohol	&					
		Alcohol	Drugs	& Drugs	No Drugs					
	Total	Involved	Involved	Involved	Involved					
Total Injury	3,162	248	62	36	2,816					
Per 10M Vehicle Miles	5.17	0.41	0.10	0.06	4.61					
Per 100 Miles of Road	90.22	7.08	1.77	1.03	80.35					
Per 10K Population	48.13	3.77	0.94	0.55	42.86					

		PERSONS INJURED								
		Both No Ald								
		Only	Only	Alcohol	&					
		Alcohol	Drugs	& Drugs	No Drugs					
	Total	Involved	Involved	Involved	Involved					
Total Injury	4,188	331	98	71	3,688					
Per 10M Vehicle Miles	6.85	0.54	0.16	0.12	6.03					
Per 100 Miles of Road	119.49	9.44	2.80	2.03	105.23					
Per 10K Population	63.75	5.04	1.49	1.08	56.14					

#### 625i (1b) Total Fatal Crashes

0231 (1b) Total Fatal Orașiles										
		FATAL CRASHES								
				Both	No Alcohol					
		Only	Only	Alcohol	&					
		Alcohol	Drugs	& Drugs	No Drugs					
	Total	Involved	Involved	Involved	Involved					
Total Fatal	55	9	6	14	26					
Per 10M Vehicle Miles	0.09	0.01	0.01	0.02	0.04					
Per 100 Miles of Road	1.57	0.26	0.17	0.40	0.74					
Per 10K Population	0.84	0.14	0.09	0.21	0.40					

		PERSONS KILLED							
				Both	No Alcohol				
		Only	Only	Alcohol	&				
		Alcohol	Drugs	& Drugs	No Drugs				
	Total	Involved	Involved	Involved	Involved				
Total Fatal	55	9	6	14	26				
Per 10M Vehicle Miles	0.09	0.01	0.01	0.02	0.04				
Per 100 Miles of Road	1.57	0.26	0.17	0.40	0.74				
Per 10K Population	0.84	0.14	0.09	0.21	0.40				

## 625i (1c) Total Property Damage (PD) Crashes

	PROPERTY DAMAGE CRASHES							
				Both	No Alcohol			
		Only	Only	Alcohol	&			
		Alcohol	Drugs	& Drugs	No Drugs			
	Total	Involved	Involved	Involved	Involved			
Total Property Damage	13,839	391	62	35	13,351			
Per 10M Vehicle Miles	22.64	0.64	0.10	0.06	21.84			
Per 100 Miles of Road	394.86	11.16	1.77	1.00	380.93			
Per 10K Population	210.65	5.95	0.94	0.53	203.23			

		Persons	*Convictions
	Description and Charge Code	Arrested	of Residents
625 (1)(a),(b),(c)	OUIL (8027, 8028, 8031, 8032, 8041, 8042, 8044)	1,230	915
625 (3)	IMPAIRED (8033, 8043)	29	430
625 (4)	DRUG OR ALC. DEATH CRASH (8039, 8046)	1	3
625 (5)	OUIL INJURY CRASH (8047)	3	3
625 (6)	UNDER 21 .02 & OVER (8050)	3	12
625 (7)	CHILD ENDANGERMENT (8030)	13	18
625 (8)	OWPD (8029)	20	28
625m	CDL DRIVER .04 & OVER (8048)	0	0
	TOTAL	1,299	1,409

		ARRESTS			
	Males	Females	Total		
TOTAL	956	343	1,299		
Per 10M Vehicle Miles	1.56	0.56	2.13		
Per 100 Miles of Road	27.28	9.79	37.06		
Per 10K Population	14.55	5.22	19.77		

<sup>\*</sup>Not related to county of arrest. Felonies may be from prior year arrests.

Date Run: Page: 4/28/2021 42

# **KENT**

Arresting Agency	Instrument Number	Breath Test Totals	.00	.0107	.0809	<u>.1016</u>	<u>.1799</u>	Blood Test Totals	<u>.00</u> .	0107	.0809	<u>.1016</u>	<u>.1799</u>	Refused	<u>Total</u>
SO BARRY CO	08108	1	0	0	0	0	1	0	0	0	0	0	0	0	1
MSP 6TH DISTRICT HEADQUAR	<sup>-</sup> 41060	1	0	0	0	1	0	0	0	0	0	0	0	1	2
MSP ROCKFORD	41061	127	3	7	11	69	37	62	27	1	1	17	16	23	212
SO KENT CO	41141	163	0	4	12	82	65	127	37	3	5	26	56	83	373
PD EAST GRAND RAPIDS	41361	4	1	0	0	2	1	2	0	0	0	2	0	4	10
PD GRAND RAPIDS COLLEGE	41429	1	0	0	1	0	0	0	0	0	0	0	0	0	1
PD GRAND RAPIDS	41436	187	2	6	9	77	93	95	92	0	0	2	1	97	379
PD GRANDVILLE	41437	14	0	0	1	4	9	9	3	0	0	0	6	2	25
PD GRAND RAPIDS INTLAIRPO	41441	1	0	0	0	1	0	0	0	0	0	0	0	0	1
PD LOWELL	41539	8	0	0	1	6	1	2	2	0	0	0	0	2	12
PD ROCKFORD DEPT OF PUBL	J 41704	4	0	0	1	2	1	1	1	0	0	0	0	1	6
PD SPARTA	41754	1	0	0	0	0	1	2	0	0	0	0	2	4	7
PD WALKER	41802	20	0	0	0	7	13	4	4	0	0	0	0	11	35
PD WYOMING	41834	47	0	1	4	22	20	54	6	7	1	8	32	27	128
PD KENTWOOD	41850	46	1	2	1	19	23	33	13	0	3	5	12	26	105
MSP HART	64066	0	0	0	0	0	0	2	2	0	0	0	0	0	2
Totals:		625	7	20	41	292	265	393	187	11	10	60	125	281	1,299
Percent Totals:		48.11%						30.25%						21.63%	

2020 Michigan Annual Drunk Driving Audit	Keweenaw	(County #42)
Pursuant to MCL 257.625	Miles of Road in This County (2019):	231
Data on file as of 04/26/2021	Vehicle Miles Traveled (2019):	47,632,163
	County Population (2019):	2.116

		INJURY CRASHES											
		Both											
		Only	Only	Alcohol	&								
		Alcohol	Drugs	& Drugs	No Drugs								
	Total	Involved	Involved	Involved	Involved								
Total Injury	12	3	0	0	9								
Per 10M Vehicle Miles	2.52	0.63	0.00	0.00	1.89								
Per 100 Miles of Road	5.19	1.30	0.00	0.00	3.89								
Per 10K Population	56.71	14.18	0.00	0.00	42.53								

		DEDOONS IN HIDED										
		PERSONS INJURED										
				Both	No Alcohol							
		Only	Only	Alcohol	&							
		Alcohol	Drugs	& Drugs	No Drugs							
	Total	Involved	Involved	Involved	Involved							
Total Injury	14	5	0	0	9							
Per 10M Vehicle Miles	2.94	1.05	0.00	0.00	1.89							
Per 100 Miles of Road	6.06	2.16	0.00	0.00	3.89							
Per 10K Population	66.16	23.63	0.00	0.00	42.53							

#### 625i (1b) Total Fatal Crashes

6251 (1b) Total Fatal Grasnes											
		FA	TAL CRASHE	S							
·				Both	No Alcohol						
		Only	Only	Alcohol	&						
		Alcohol	Drugs	& Drugs	No Drugs						
	Total	Involved	Involved	Involved	Involved						
Total Fatal	0	0	0	0	0						
Per 10M Vehicle Miles	0.00	0.00	0.00	0.00	0.00						
Per 100 Miles of Road	0.00	0.00	0.00	0.00	0.00						
Per 10K Population	0.00	0.00	0.00	0.00	0.00						

		PERSONS KILLED											
				Both	No Alcohol								
		Only	Only	Alcohol	&								
		Alcohol	Drugs	& Drugs	No Drugs								
	Total	Involved	Involved	Involved	Involved								
Total Fatal	0	0	0	0	0								
Per 10M Vehicle Miles	0.00	0.00	0.00	0.00	0.00								
Per 100 Miles of Road	0.00	0.00	0.00	0.00	0.00								
Per 10K Population	0.00	0.00	0.00	0.00	0.00								

## 625i (1c) Total Property Damage (PD) Crashes

		PROPERT	Y DAMAGE C	RASHES	
·			Both	No Alcohol	
		Only	Only	Alcohol	&
		Alcohol	Drugs	& Drugs	No Drugs
	Total	Involved	Involved	Involved	Involved
Total Property Damage	46	3	0	0	43
Per 10M Vehicle Miles	9.66	0.63	0.00	0.00	9.03
Per 100 Miles of Road	19.90	1.30	0.00	0.00	18.61
Per 10K Population	217.39	14.18	0.00	0.00	203.21

		Persons	*Convictions
	Description and Charge Code	Arrested	of Residents
625 (1)(a),(b),(c)	OUIL (8027, 8028, 8031, 8032, 8041, 8042, 8044)	8	2
625 (3)	IMPAIRED (8033, 8043)	1	3
625 (4)	DRUG OR ALC. DEATH CRASH (8039, 8046)	0	0
625 (5)	OUIL INJURY CRASH (8047)	0	0
625 (6)	UNDER 21 .02 & OVER (8050)	0	0
625 (7)	CHILD ENDANGERMENT (8030)	0	0
625 (8)	OWPD (8029)	0	0
625m	CDL DRIVER .04 & OVER (8048)	0	0
	TOTAL	9	5

		ARRESTS	
	Males	Females	Total
TOTAL	7	2	9
Per 10M Vehicle Miles	1.47	0.42	1.89
Per 100 Miles of Road	3.03	0.87	3.89
Per 10K Population	33.08	9.45	42.53

<sup>\*</sup>Not related to county of arrest. Felonies may be from prior year arrests.

Date Run: Page: 4/28/2021

43

## KEWEENAW

Arresting Agency	Instrument Number	Breath Test Totals	<u>.00</u>	<u>.0107</u>	.0809	<u>.1016</u>	.1799	Blood Test Totals	.00 .0	0107	.0809	<u>.1016</u>	<u>.1799</u>	Refused	<u>Total</u>
MSP CALUMET	31090	1	0	0	0	1	0	1	0	0	0	0	1	0	2
SO KEWEENAW CO	42142	2	0	0	0	0	2	1	1	0	0	0	0	4	7
Totals:		3	0	0	0	1	2	2	1	0	0	0	1	4	9
Percent Totals:		33.33%						22.22%						44.44%	

2020 Michigan Annual Drunk Driving Audit	Lake	(County #43)
Pursuant to MCL 257.625	Miles of Road in This County (2019):	1,065
Data on file as of 04/26/2021	Vehicle Miles Traveled (2019):	119,264,105
	County Population (2019):	11,853

	INJURY CRASHES										
	Both No Alcoho										
		Only	Only	Alcohol	&						
		Alcohol	No Drugs								
	Total	Involved	Involved	Involved	Involved						
Total Injury	57	5	0	0	52						
Per 10M Vehicle Miles	4.78	0.42	0.00	0.00	4.36						
Per 100 Miles of Road	5.35	0.47	0.00	0.00	4.88						
Per 10K Population	48.09	4.22	0.00	0.00	43.87						

	PERSONS INJURED								
		Both							
		Only	Only	Alcohol	&				
		Alcohol	hol Drugs & Drugs No E						
	Total	Involved	Involved	Involved	Involved				
Total Injury	63	6	0	0	57				
Per 10M Vehicle Miles	5.28	0.50	0.00	0.00	4.78				
Per 100 Miles of Road	5.91	0.56	0.00	0.00	5.35				
Per 10K Population	53.15	5.06	0.00	0.00	48.09				

#### 625i (1b) Total Fatal Crashes

		FATAL CRASHES									
				Both	No Alcohol						
		Only	Only	Alcohol	&						
		Alcohol	Drugs	& Drugs	No Drugs						
	Total	Involved	Involved	Involved	Involved						
Total Fatal	2	0	1	0	1						
Per 10M Vehicle Miles	0.17	0.00	0.08	0.00	0.08						
Per 100 Miles of Road	0.19	0.00	0.09	0.00	0.09						
Per 10K Population	1.69	0.00	0.84	0.00	0.84						

	PERSONS KILLED									
		Both No Alcoho								
		Only	Only	Alcohol	&					
		Alcohol	hol Drugs & Drugs No		No Drugs					
	Total	Involved	Involved	Involved	Involved					
Total Fatal	2	0	1	0	1					
Per 10M Vehicle Miles	0.17	0.00	0.08	0.00	0.08					
Per 100 Miles of Road	0.19	0.00	0.09	0.00	0.09					
Per 10K Population	1.69	0.00	0.84	0.00	0.84					

## 625i (1c) Total Property Damage (PD) Crashes

	PROPERTY DAMAGE CRASHES									
·		Both								
		Only	Only	Alcohol	&					
		Alcohol Drugs & Drugs No Dr								
	Total	Involved	Involved	Involved	Involved					
Total Property Damage	344	7	2	3	332					
Per 10M Vehicle Miles	28.84	0.59	0.17	0.25	27.84					
Per 100 Miles of Road	32.29	0.66	0.19	0.28	31.17					
Per 10K Population	290.22	5.91	1.69	2.53	280.10					

		Persons	*Convictions
	Description and Charge Code	Arrested	of Residents
625 (1)(a),(b),(c)	OUIL (8027, 8028, 8031, 8032, 8041, 8042, 8044)	40	16
625 (3)	IMPAIRED (8033, 8043)	0	15
625 (4)	DRUG OR ALC. DEATH CRASH (8039, 8046)	0	0
625 (5)	OUIL INJURY CRASH (8047)	0	1
625 (6)	UNDER 21 .02 & OVER (8050)	0	1
625 (7)	CHILD ENDANGERMENT (8030)	0	0
625 (8)	OWPD (8029)	0	0
625m	CDL DRIVER .04 & OVER (8048)	0	0
	TOTAL	40	33

	ARRESTS							
·	Males Females To							
TOTAL	32	8	40					
Per 10M Vehicle Miles	2.68	0.67	3.35					
Per 100 Miles of Road	3.00	0.75	3.75					
Per 10K Population	27.00	6.75	33.75					

<sup>\*</sup>Not related to county of arrest. Felonies may be from prior year arrests.

Date Run: Page:

4/28/2021

LAKE

Arresting Agency	Instrument Number	Breath Test Totals	.00	<u>.0107</u>	.0809	<u>.1016</u>	.1799	Blood Test Totals	<u>.00</u> .00.	0107	.0809	<u>.1016</u>	<u>.1799</u>	Refused	<u>Total</u>
MI DNR LAW ENFORCEMENT	33998	1	0	0	1	0	0	0	0	0	0	0	0	1	2
SO LAKE CO	43143	20	0	1	4	5	10	8	8	0	0	0	0	8	36
MSP HART	64066	0	0	0	0	0	0	1	0	0	0	0	1	1	2
Totals:		21	0	1	5	5	10	9	8	0	0	0	1	10	40
Percent Totals:		52.50%						22.50%						25.00%	

2020 Michigan Annual Drunk Driving Audit	Lapeer	(County #44)
Pursuant to MCL 257.625	Miles of Road in This County (2019):	1,504
Data on file as of 04/26/2021	Vehicle Miles Traveled (2019):	1,000,791,665
	County Population (2019):	87 607

	INJURY CRASHES										
		Both									
		Only	Only	Alcohol	&						
		Alcohol	Drugs	& Drugs	No Drugs						
	Total	Involved	Involved	Involved	Involved						
Total Injury	325	31	7	6	281						
Per 10M Vehicle Miles	3.25	0.31	0.07	0.06	2.81						
Per 100 Miles of Road	21.62	2.06	0.47	0.40	18.69						
Per 10K Population	37.10	3.54	0.80	0.68	32.08						

	PERSONS INJURED									
		Both No Alco								
		Only	Only	Alcohol	&					
		Alcohol	Drugs	& Drugs	No Drugs					
	Total	Involved	Involved	Involved	Involved					
Total Injury	421	36	8	10	367					
Per 10M Vehicle Miles	4.21	0.36	0.08	0.10	3.67					
Per 100 Miles of Road	28.00	2.39	0.53	0.67	24.41					
Per 10K Population	48.06	4.11	0.91	1.14	41.89					

#### 625i (1b) Total Fatal Crashes

6251 (1b) Total Fatal Crashes										
		FATAL CRASHES								
·			Both	No Alcohol						
		Only	Only	Alcohol	&					
		Alcohol	Drugs	& Drugs	No Drugs					
	Total	Involved	Involved	Involved	Involved					
Total Fatal	7	0	1	1	5					
Per 10M Vehicle Miles	0.07	0.00	0.01	0.01	0.05					
Per 100 Miles of Road	0.47	0.00	0.07	0.07	0.33					
Per 10K Population	0.80	0.00	0.11	0.11	0.57					

		PERSONS KILLED							
		Both No Ald							
		Only	Only	Alcohol	&				
		Alcohol	Drugs	& Drugs	No Drugs				
	Total	Involved	Involved	Involved	Involved				
Total Fatal	7	0	1	1	5				
Per 10M Vehicle Miles	0.07	0.00	0.01	0.01	0.05				
Per 100 Miles of Road	0.47	0.00	0.07	0.07	0.33				
Per 10K Population	0.80	0.00	0.11	0.11	0.57				

## 625i (1c) Total Property Damage (PD) Crashes

	PROPERTY DAMAGE CRASHES							
				Both	No Alcohol			
		Only	Only	Alcohol	&			
		Alcohol	Drugs	& Drugs	No Drugs			
	Total	Involved	Involved	Involved	Involved			
Total Property Damage	2,205	43	7	10	2,145			
Per 10M Vehicle Miles	22.03	0.43	0.07	0.10	21.43			
Per 100 Miles of Road	146.65	2.86	0.47	0.67	142.66			
Per 10K Population	251.69	4.91	0.80	1.14	244.84			

		Persons	*Convictions
	Description and Charge Code	Arrested	of Residents
625 (1)(a),(b),(c)	OUIL (8027, 8028, 8031, 8032, 8041, 8042, 8044)	308	96
625 (3)	IMPAIRED (8033, 8043)	6	92
625 (4)	DRUG OR ALC. DEATH CRASH (8039, 8046)	0	1
625 (5)	OUIL INJURY CRASH (8047)	1	1
625 (6)	UNDER 21 .02 & OVER (8050)	0	1
625 (7)	CHILD ENDANGERMENT (8030)	0	1
625 (8)	OWPD (8029)	0	3
625m	CDL DRIVER .04 & OVER (8048)	0	0
	TOTAL	315	195

	ARRESTS						
	Males	Females	Total				
TOTAL	230	85	315				
Per 10M Vehicle Miles	2.30	0.85	3.15				
Per 100 Miles of Road	15.30	5.65	20.95				
Per 10K Population	26.25	9.70	35.96				

<sup>\*</sup>Not related to county of arrest. Felonies may be from prior year arrests.

Date Run: Page:

4/28/2021 45

# **LAPEER**

Arresting Agency	Instrument Number	<u>Breath Test</u> <u>Totals</u>	.00	<u>.0107</u>	<u>.0809</u>	<u>.1016</u>	<u>.1799</u>	Blood Test Totals	<u>.00</u> .	0107	.0809	<u>.1016</u>	<u>.1799</u>	Refused	<u>Total</u>
MI DNR LAW ENFORCEMENT	33998	0	0	0	0	0	0	1	1	0	0	0	0	0	1
MSP LAPEER	44038	13	0	0	0	4	9	43	30	0	1	5	7	7	63
SO LAPEER CO	44144	39	0	0	3	19	17	74	51	0	1	9	13	14	127
PD ALMONT	44214	12	0	0	1	9	2	7	7	0	0	0	0	3	22
PD DRYDEN TWP	44356	4	1	0	0	3	0	4	4	0	0	0	0	0	8
PD IMLAY CITY	44488	7	0	0	1	2	4	9	9	0	0	0	0	2	18
PD LAPEER	44520	11	0	0	2	6	3	37	23	0	1	6	7	4	52
PD METAMORA TWP	44578	7	0	0	0	5	2	14	13	0	0	1	0	1	22
PD LAPEER TWP	44876	1	0	0	0	0	1	1	1	0	0	0	0	0	2
Totals:		94	1	0	7	48	38	190	139	0	3	21	27	31	315
Percent Totals:		29.84%						60.32%						9.84%	

Note: A small percentage of alcohol-related arrests may not be reported due to inaccurate entry of ORI numbers. This number is less than 1/2 percent.

2020 Michigan Annual Drunk Driving Audit	Leelanau	(County #45)
Pursuant to MCL 257.625	Miles of Road in This County (2019):	733
Data on file as of 04/26/2021	Vehicle Miles Traveled (2019):	271,556,879
	County Population (2019):	21.761

	INJURY CRASHES								
				Both	No Alcohol				
		Only	Only	Alcohol	&				
		Alcohol	Drugs	& Drugs	No Drugs				
	Total	Involved	Involved	Involved	Involved				
Total Injury	52	13	0	1	38				
Per 10M Vehicle Miles	1.91	0.48	0.00	0.04	1.40				
Per 100 Miles of Road	7.10	1.77	0.00	0.14	5.19				
Per 10K Population	23.90	5.97	0.00	0.46	17.46				

		PERSONS INJURED							
		Both No Ale							
		Only	Only	Alcohol	&				
		Alcohol	Drugs	& Drugs	No Drugs				
	Total	Involved	Involved	Involved	Involved				
Total Injury	67	15	0	1	51				
Per 10M Vehicle Miles	2.47	0.55	0.00	0.04	1.88				
Per 100 Miles of Road	9.14	2.05	0.00	0.14	6.96				
Per 10K Population	30.79	6.89	0.00	0.46	23.44				

### 625i (1b) Total Fatal Crashes

ozor (15) Total Futarios									
		FATAL CRASHES							
				Both	No Alcohol				
		Only	Only	Alcohol	&				
		Alcohol	Drugs	& Drugs	No Drugs				
	Total	Involved	Involved	Involved	Involved				
Total Fatal	1	0	0	0	1				
Per 10M Vehicle Miles	0.04	0.00	0.00	0.00	0.04				
Per 100 Miles of Road	0.14	0.00	0.00	0.00	0.14				
Per 10K Population	0.46	0.00	0.00	0.00	0.46				

		PERSONS KILLED							
		Both No Alco							
		Only	Only	Alcohol	&				
		Alcohol	Drugs	& Drugs	No Drugs				
	Total	Involved	Involved	Involved	Involved				
Total Fatal	1	0	0	0	1				
Per 10M Vehicle Miles	0.04	0.00	0.00	0.00	0.04				
Per 100 Miles of Road	0.14	0.00	0.00	0.00	0.14				
Per 10K Population	0.46	0.00	0.00	0.00	0.46				

## 625i (1c) Total Property Damage (PD) Crashes

		PROPERTY DAMAGE CRASHES							
		Both							
		Only	Only	Alcohol	&				
		Alcohol	Drugs	& Drugs	No Drugs				
	Total	Involved	Involved	Involved	Involved				
Total Property Damage	460	16	3	5	436				
Per 10M Vehicle Miles	16.94	0.59	0.11	0.18	16.06				
Per 100 Miles of Road	62.79	2.18	0.41	0.68	59.51				
Per 10K Population	211.39	7.35	1.38	2.30	200.36				

		Persons	*Convictions
	Description and Charge Code	Arrested	of Residents
625 (1)(a),(b),(c)	OUIL (8027, 8028, 8031, 8032, 8041, 8042, 8044)	85	30
625 (3)	IMPAIRED (8033, 8043)	4	17
625 (4)	DRUG OR ALC. DEATH CRASH (8039, 8046)	0	0
625 (5)	OUIL INJURY CRASH (8047)	0	0
625 (6)	UNDER 21 .02 & OVER (8050)	4	2
625 (7)	CHILD ENDANGERMENT (8030)	0	0
625 (8)	OWPD (8029)	0	0
625m	CDL DRIVER .04 & OVER (8048)	0	0
	TOTAL	93	49

	ARRESTS									
	Males	Females	Total							
TOTAL	67	26	93							
Per 10M Vehicle Miles	2.47	0.96	3.42							
Per 100 Miles of Road	9.14	3.55	12.69							
Per 10K Population	30.79	11.95	42.74							

<sup>\*</sup>Not related to county of arrest. Felonies may be from prior year arrests.

Date Run: Page: 4/28/2021 46

LEELANAU

Arresting Agency	Instrument Number	Breath Test <u>Totals</u>	.00	<u>.0107</u>	.0809	<u>.1016</u>	.1799	Blood Test Totals	<u>.00</u> .	0107	.0809	<u>.1016</u>	<u>.1799</u>	Refused	<u>Total</u>
SO GD TRAVERSE CO	28128	1	0	0	0	1	0	0	0	0	0	0	0	0	1
PD TRAVERSE CITY	28781	0	0	0	0	0	0	0	0	0	0	0	0	1	1
SO LEELANAU CO	45145	53	0	6	8	27	12	11	5	0	0	3	3	16	80
PD GD TRAVERSE TRIBAL	45969	4	0	0	0	2	2	2	1	1	0	0	0	3	9
MSP CADILLAC	83076	0	0	0	0	0	0	2	0	0	0	2	0	0	2
Totals:		58	0	6	8	30	14	15	6	1	0	5	3	20	93
Percent Totals:		62.37%						16.13%						21.51%	

Note: A small percentage of alcohol-related arrests may not be reported due to inaccurate entry of ORI numbers. This number is less than 1/2 percent.

2020 Michigan Annual Drunk Driving Audit	Lenawee	(County #46)
Pursuant to MCL 257.625	Miles of Road in This County (2019):	1,885
Data on file as of 04/26/2021	Vehicle Miles Traveled (2019):	869,842,225
	County Population (2019):	98,451

		INJURY CRASHES											
				Both	No Alcohol								
		Only	Only	Alcohol	&								
		Alcohol	Drugs	& Drugs	No Drugs								
	Total	Involved	Involved	Involved	Involved								
Total Injury	393	32	11	5	345								
Per 10M Vehicle Miles	4.52	0.37	0.13	0.06	3.97								
Per 100 Miles of Road	20.85	1.70	0.58	0.27	18.30								
Per 10K Population	39.92	3.25	1.12	0.51	35.04								

		PFI	RSONS INJUR	FD							
		Both No A									
		Only	Only	Alcohol	&						
		Alcohol	Drugs	& Drugs	No Drugs						
	Total	Involved	Involved	Involved	Involved						
Total Injury	528	36	17	12	463						
Per 10M Vehicle Miles	6.07	0.41	0.20	0.14	5.32						
Per 100 Miles of Road	28.01	1.91	0.90	0.64	24.56						
Per 10K Population	53.63	3.66	1.73	1.22	47.03						

### 625i (1b) Total Fatal Crashes

		FATAL CRASHES											
				Both	No Alcohol								
		Only Only Alcoh		Alcohol	&								
		Alcohol	Drugs	& Drugs	No Drugs								
	Total	Involved	Involved	Involved	Involved								
Total Fatal	13	2	0	4	7								
Per 10M Vehicle Miles	0.15	0.02	0.00	0.05	0.08								
Per 100 Miles of Road	0.69	0.11	0.00	0.21	0.37								
Per 10K Population	1.32	0.20	0.00	0.41	0.71								

		PERSONS KILLED											
		Both No Alco											
		Only	Only	Alcohol	&								
		Alcohol	Drugs	& Drugs	No Drugs								
	Total	Involved	Involved	Involved	Involved								
Total Fatal	14	2	0	4	8								
Per 10M Vehicle Miles	0.16	0.02	0.00	0.05	0.09								
Per 100 Miles of Road	0.74	0.11	0.00	0.21	0.42								
Per 10K Population	1.42	0.20	0.00	0.41	0.81								

## 625i (1c) Total Property Damage (PD) Crashes

	PROPERT	TY DAMAGE C	RASHES								
			Both	No Alcohol							
	Only	Only	Alcohol	&							
	Alcohol	Drugs	& Drugs	No Drugs							
Total	Involved	Involved	Involved	Involved							
1,738	36	10	6	1,686							
19.98	0.41	0.11	0.07	19.38							
92.20	1.91	0.53	0.32	89.44							
176.53	3.66	1.02	0.61	171.25							
	<b>1,738</b> 19.98 92.20	Only Alcohol Involved 1,738 36 19.98 0.41 92.20 1.91	Only         Only           Alcohol         Drugs           Total         Involved         Involved           1,738         36         10           19.98         0.41         0.11           92.20         1.91         0.53	Only         Only         Alcohol           Alcohol         Drugs         & Drugs           Total         Involved         Involved           1,738         36         10         6           19.98         0.41         0.11         0.07           92.20         1.91         0.53         0.32							

		Persons	*Convictions
	Description and Charge Code	Arrested	of Residents
625 (1)(a),(b),(c)	OUIL (8027, 8028, 8031, 8032, 8041, 8042, 8044)	240	90
625 (3)	IMPAIRED (8033, 8043)	2	99
625 (4)	DRUG OR ALC. DEATH CRASH (8039, 8046)	0	0
625 (5)	OUIL INJURY CRASH (8047)	0	0
625 (6)	UNDER 21 .02 & OVER (8050)	2	0
625 (7)	CHILD ENDANGERMENT (8030)	0	0
625 (8)	OWPD (8029)	1	2
625m	CDL DRIVER .04 & OVER (8048)	0	0
	TOTAL	245	191

	ARRESTS									
	Males	Females	Total							
TOTAL	176	69	245							
Per 10M Vehicle Miles	2.02	0.79	2.82							
Per 100 Miles of Road	9.34	3.66	13.00							
Per 10K Population	17.88	7.01	24.89							

<sup>\*</sup>Not related to county of arrest. Felonies may be from prior year arrests.

Date Run: Page: 4/28/2021 47

## **LENAWEE**

Arresting Agency	Instrument Number	Breath Test Totals	.00	<u>.0107</u>	.0809	<u>.1016</u>	<u>.1799</u>	Blood Test Totals	<u>.00</u> .0	0107	.0809	<u>.1016</u>	<u>.1799</u>	Refused	<u>Total</u>
CT 02A DIST CT ADRIAN	46002	1	0	0	0	0	1	0	0	0	0	0	0	0	1
SO LENAWEE CO	46146	43	0	3	5	22	13	27	26	0	0	0	1	5	75
PD ADRIAN	46202	12	0	0	2	7	3	24	8	0	0	9	7	3	39
PD ADRIAN TWP	46203	7	0	0	3	3	1	10	10	0	0	0	0	2	19
PD BLISSFIELD	46260	9	0	0	1	7	1	3	3	0	0	0	0	0	12
PD CLINTON	46320	1	0	0	0	1	0	2	2	0	0	0	0	0	3
PD HUDSON	46485	1	0	0	0	1	0	1	1	0	0	0	0	0	2
PD MORENCI	46594	2	0	0	0	1	1	0	0	0	0	0	0	0	2
PD RAISIN TWP	46689	3	0	0	0	2	1	2	2	0	0	0	0	1	6
PD TECUMSEH	46776	15	3	0	0	4	8	6	6	0	0	0	0	1	22
PD CAMBRIDGE TWP	46931	5	0	0	1	2	2	5	5	0	0	0	0	0	10
PD MADISON TWP	46935	0	0	0	0	0	0	5	4	0	0	1	0	0	5
MSP MONROE	58028	10	1	0	1	7	1	34	30	0	0	2	2	5	49
Totals:		109	4	3	13	57	32	119	97	0	0	12	10	17	245
Percent Totals:		44.49%						48.57%						6.94%	

2020 Michigan Annual Drunk Driving Audit	Livingston	(County #47)
Pursuant to MCL 257.625	Miles of Road in This County (2019):	1,528
Data on file as of 04/26/2021	Vehicle Miles Traveled (2019):	2,430,280,418
	County Population (2019)	191 995

	INJURY CRASHES									
				Both	No Alcohol					
		Only	Only	Alcohol	&					
		Alcohol	Drugs	& Drugs	No Drugs					
	Total	Involved	Involved	Involved	Involved					
Total Injury	532	55	6	15	456					
Per 10M Vehicle Miles	2.19	0.23	0.02	0.06	1.88					
Per 100 Miles of Road	34.81	3.60	0.39	0.98	29.84					
Per 10K Population	27.71	2.86	0.31	0.78	23.75					

	PERSONS INJURED									
		Both No								
		Only	Only	Alcohol	&					
		Alcohol	Drugs	& Drugs	No Drugs					
	Total	Involved	Involved	Involved	Involved					
Total Injury	709	69	7	19	614					
Per 10M Vehicle Miles	2.92	0.28	0.03	0.08	2.53					
Per 100 Miles of Road	46.39	4.51	0.46	1.24	40.17					
Per 10K Population	36.93	3.59	0.36	0.99	31.98					

#### 625i (1b) Total Fatal Crashes

oza (Ib) Total Fatal Grasnes										
		FATAL CRASHES								
				Both	No Alcohol					
		Only Only Alco		Alcohol	&					
	Alcohol D		Drugs	& Drugs	No Drugs					
	Total	Involved	Involved	Involved	Involved					
Total Fatal	21	2	4	2	13					
Per 10M Vehicle Miles	0.09	0.01	0.02	0.01	0.05					
Per 100 Miles of Road	1.37	0.13	0.26	0.13	0.85					
Per 10K Population	1.09	0.10	0.21	0.10	0.68					

		PERSONS KILLED									
		Both N									
		Only	Only	Alcohol	&						
		Alcohol	Drugs	& Drugs	No Drugs						
	Total	Involved	Involved	Involved	Involved						
Total Fatal	22	2	4	3	13						
Per 10M Vehicle Miles	0.09	0.01	0.02	0.01	0.05						
Per 100 Miles of Road	1.44	0.13	0.26	0.20	0.85						
Per 10K Population	1.15	0.10	0.21	0.16	0.68						

## 625i (1c) Total Property Damage (PD) Crashes

	PROPERTY DAMAGE CRASHES									
				Both	No Alcohol					
		Only	Only	Alcohol	&					
		Alcohol	Drugs	& Drugs	No Drugs					
	Total	Involved	Involved	Involved	Involved					
Total Property Damage	3,035	84	20	9	2,922					
Per 10M Vehicle Miles	12.49	0.35	0.08	0.04	12.02					
Per 100 Miles of Road	198.58	5.50	1.31	0.59	191.18					
Per 10K Population	158.08	4.38	1.04	0.47	152.19					

		Persons	*Convictions
	Description and Charge Code	Arrested	of Residents
625 (1)(a),(b),(c)	OUIL (8027, 8028, 8031, 8032, 8041, 8042, 8044)	399	157
625 (3)	IMPAIRED (8033, 8043)	1	126
625 (4)	DRUG OR ALC. DEATH CRASH (8039, 8046)	1	0
625 (5)	OUIL INJURY CRASH (8047)	1	1
625 (6)	UNDER 21 .02 & OVER (8050)	5	4
625 (7)	CHILD ENDANGERMENT (8030)	3	3
625 (8)	OWPD (8029)	7	2
625m	CDL DRIVER .04 & OVER (8048)	1	0
	TOTAL	418	293

	ARRESTS						
	Males	Females	Total				
TOTAL	296	122	418				
Per 10M Vehicle Miles	1.22	0.50	1.72				
Per 100 Miles of Road	19.37	7.98	27.35				
Per 10K Population	15.42	6.35	21.77				

<sup>\*</sup>Not related to county of arrest. Felonies may be from prior year arrests.

Date Run: Page:

4/28/2021 48

# LIVINGSTON

Arresting Agency	Instrument Number	Breath Test Totals	.00	<u>.0107</u>	.0809	<u>.1016</u>	<u>.1799</u>	Blood Test Totals	.00	.0107	.0809	<u>.1016</u>	<u>.1799</u>	Refused	<u>Total</u>
MSP BRIGHTON	47012	4	0	0	0	1	3	76	19	1	4	21	31	19	99
SO LIVINGSTON	47147	20	1	1	3	8	7	101	87	1	1	6	6	26	147
PD BRIGHTON	47269	2	0	0	0	1	1	10	0	1	0	1	8	10	22
PD FOWLERVILLE	47405	3	0	0	0	1	2	20	13	0	0	3	4	5	28
PD HAMBURG TWP	47451	0	0	0	0	0	0	26	5	1	0	6	14	6	32
PD HOWELL	47482	4	0	0	0	3	1	8	8	0	0	0	0	7	19
PD PINCKNEY	47667	2	0	0	0	1	1	11	11	0	0	0	0	2	15
PD GREEN OAK TWP	47865	0	0	0	0	0	0	34	33	0	0	1	0	15	49
PD UNADILLA TWP	47941	0	0	0	0	0	0	4	4	0	0	0	0	2	6
MSP METRO SOUTH POST	82022	1	0	0	0	0	1	0	0	0	0	0	0	0	1
Totals:		36	1	1	3	15	16	290	180	4	5	38	63	92	418
Percent Totals:		8.61%						69.38%	, 0					22.01%	

2	2020 Michigan Annual Drunk Driving Audit	Luce	(County #48)
F	Pursuant to MCL 257.625	Miles of Road in This County (2019):	469
	Data on file as of 04/26/2021	Vehicle Miles Traveled (2019):	82,202,405
		County Population (2019):	6,229

	INJURY CRASHES									
		Both N								
		Only	Only	Alcohol	&					
		Alcohol	Drugs	& Drugs	No Drugs					
	Total	Involved	Involved	Involved	Involved					
Total Injury	23	1	1	1	20					
Per 10M Vehicle Miles	2.80	0.12	0.12	0.12	2.43					
Per 100 Miles of Road	4.90	0.21	0.21	0.21	4.26					
Per 10K Population	36.92	1.61	1.61	1.61	32.11					

	PERSONS INJURED								
				Both	No Alcohol				
		Only	Only	Alcohol	&				
		Alcohol	Drugs	& Drugs	No Drugs				
	Total	Involved	Involved	Involved	Involved				
Total Injury	36	1	1	1	33				
Per 10M Vehicle Miles	4.38	0.12	0.12	0.12	4.01				
Per 100 Miles of Road	7.67	0.21	0.21	0.21	7.03				
Per 10K Population	57.79	1.61	1.61	1.61	52.98				

#### 625i (1b) Total Fatal Crashes

6251 (1b) Total Fatal Crasnes												
	FATAL CRASHES											
·				Both	No Alcohol							
		Only	Only	Alcohol	&							
		Alcohol	Drugs	& Drugs	No Drugs							
	Total	Involved	Involved	Involved	Involved							
Total Fatal	0	0	0	0	0							
Per 10M Vehicle Miles	0.00	0.00	0.00	0.00	0.00							
Per 100 Miles of Road	0.00	0.00	0.00	0.00	0.00							
Per 10K Population	0.00	0.00	0.00	0.00	0.00							

	PERSONS KILLED											
		Both No Alco										
		Only	Only	Alcohol	&							
		Alcohol	Drugs	& Drugs	No Drugs							
	Total	Involved	Involved	Involved	Involved							
Total Fatal	0	0	0	0	0							
Per 10M Vehicle Miles	0.00	0.00	0.00	0.00	0.00							
Per 100 Miles of Road	0.00	0.00	0.00	0.00	0.00							
Per 10K Population	0.00	0.00	0.00	0.00	0.00							

## 625i (1c) Total Property Damage (PD) Crashes

	PROPERTY DAMAGE CRASHES											
·				Both	No Alcohol							
		Only	Only	Alcohol	&							
		& Drugs	No Drugs									
	Total	Involved	Involved	Involved	Involved							
Total Property Damage	105	1	0	0	104							
Per 10M Vehicle Miles	12.77	0.12	0.00	0.00	12.65							
Per 100 Miles of Road	22.38	0.21	0.00	0.00	22.17							
Per 10K Population	168.57	1.61	0.00	0.00	166.96							

		Persons	*Convictions
	Description and Charge Code	Arrested	of Residents
625 (1)(a),(b),(c)	OUIL (8027, 8028, 8031, 8032, 8041, 8042, 8044)	26	14
625 (3)	IMPAIRED (8033, 8043)	3	9
625 (4)	DRUG OR ALC. DEATH CRASH (8039, 8046)	0	0
625 (5)	OUIL INJURY CRASH (8047)	0	0
625 (6)	UNDER 21 .02 & OVER (8050)	0	0
625 (7)	CHILD ENDANGERMENT (8030)	0	0
625 (8)	OWPD (8029)	1	0
625m	CDL DRIVER .04 & OVER (8048)	0	0
	TOTAL	30	23

	ARRESTS								
	Males	Females	Total						
TOTAL	27	3	30						
Per 10M Vehicle Miles	3.28	0.36	3.65						
Per 100 Miles of Road	5.76	0.64	6.40						
Per 10K Population	43.35	4.82	48.16						

<sup>\*</sup>Not related to county of arrest. Felonies may be from prior year arrests.

Date Run: Page: 4/28/2021

49

# **LUCE**

Arresting Agency	Instrument Number	Breath Test Totals	<u>.00</u>	<u>.0107</u>	<u>.0809</u>	<u>.1016</u>	.1799	Blood Test Totals	.00 .0	0107	.0809	<u>.1016</u>	.1799	Refused	<u>Total</u>
MSP SAULT STE MARIE	17093	8	1	0	0	6	1	19	4	2	2	7	4	2	29
SO LUCE CO	48148	1	0	0	0	1	0	0	0	0	0	0	0	0	1
Totals:		9	1	0	0	7	1	19	4	2	2	7	4	2	30
Percent Totals:		30.00%						63.33%						6.67%	

2020 Michigan Annual Drunk Driving Audit	Mackinac	(County #49)
Pursuant to MCL 257.625	Miles of Road in This County (2019):	937
Data on file as of 04/26/2021	Vehicle Miles Traveled (2019):	268,212,060
	County Population (2019):	10.799

	INJURY CRASHES									
		Both								
		Only	Only	Alcohol	&					
		Alcohol	Drugs	& Drugs	No Drugs					
	Total	Involved	Involved	Involved	Involved					
Total Injury	52	6	3	3	40					
Per 10M Vehicle Miles	1.94	0.22	0.11	0.11	1.49					
Per 100 Miles of Road	5.55	0.64	0.32	0.32	4.27					
Per 10K Population	48.15	5.56	2.78	2.78	37.04					

		PERSONS INJURED								
		Both No Alco								
		Only	Only	Alcohol	&					
		Alcohol Drugs & Drugs								
	Total	Involved	Involved	Involved	Involved					
Total Injury	65	6	4	5	50					
Per 10M Vehicle Miles	2.42	0.22	0.15	0.19	1.86					
Per 100 Miles of Road	6.94	0.64	0.43	0.53	5.34					
Per 10K Population	60.19	5.56	3.70	4.63	46.30					

## 625i (1b) Total Fatal Crashes

oza (15) Total Fatal Orașiles										
		FATAL CRASHES								
				Both	No Alcohol					
		Only	Only	Alcohol	&					
		Alcohol	Drugs	& Drugs	No Drugs					
	Total	Involved	Involved	Involved	Involved					
Total Fatal	1	0	1	0	0					
Per 10M Vehicle Miles	0.04	0.00	0.04	0.00	0.00					
Per 100 Miles of Road	0.11	0.00	0.11	0.00	0.00					
Per 10K Population	0.93	0.00	0.93	0.00	0.00					

	PERSONS KILLED										
		Both No Alcohol									
		Only	Only	Alcohol	&						
		Alcohol	Alcohol Drugs & Drugs		No Drugs						
	Total	Involved	Involved	Involved	Involved						
Total Fatal	1	0	1	0	0						
Per 10M Vehicle Miles	0.04	0.00	0.04	0.00	0.00						
Per 100 Miles of Road	0.11	0.00	0.11	0.00	0.00						
Per 10K Population	0.93	0.00	0.93	0.00	0.00						

# 625i (1c) Total Property Damage (PD) Crashes

	PROPERTY DAMAGE CRASHES								
·				Both	No Alcohol				
		Only	Only	Alcohol	&				
		Alcohol Drugs & Drugs N							
	Total	Involved	Involved	Involved	Involved				
Total Property Damage	389	8	0	1	380				
Per 10M Vehicle Miles	14.50	0.30	0.00	0.04	14.17				
Per 100 Miles of Road	41.51	0.85	0.00	0.11	40.55				
Per 10K Population	360.22	7.41	0.00	0.93	351.88				

		Persons	*Convictions
	Description and Charge Code	Arrested	of Residents
625 (1)(a),(b),(c)	OUIL (8027, 8028, 8031, 8032, 8041, 8042, 8044)	63	10
625 (3)	IMPAIRED (8033, 8043)	3	18
625 (4)	DRUG OR ALC. DEATH CRASH (8039, 8046)	0	0
625 (5)	OUIL INJURY CRASH (8047)	0	0
625 (6)	UNDER 21 .02 & OVER (8050)	0	0
625 (7)	CHILD ENDANGERMENT (8030)	0	0
625 (8)	OWPD (8029)	1	0
625m	CDL DRIVER .04 & OVER (8048)	0	0
	TOTAL	67	28

	ARRESTS						
·	Males	Females	Total				
TOTAL	49	18	67				
Per 10M Vehicle Miles	1.83	0.67	2.50				
Per 100 Miles of Road	5.23	1.92	7.15				
Per 10K Population	45.37	16.67	62.04				

<sup>\*</sup>Not related to county of arrest. Felonies may be from prior year arrests.

Date Run: Page: 4/28/2021 50

# **MACKINAC**

Arresting Agency	Instrument Number	Breath Test Totals	.00	.0107	.0809	<u>.1016</u>	.1799	Blood Test Totals	.00 .0	0107	.0809	<u>.1016</u>	<u>.1799</u>	Refused	<u>Total</u>
MSP SAULT STE MARIE	17093	0	0	0	0	0	0	1	0	0	0	0	1	1	2
MSP ST IGNACE	49083	7	1	0	0	4	2	35	21	4	0	4	6	4	46
SO MACKINAC CO	49149	9	0	2	2	3	2	3	3	0	0	0	0	2	14
PD ST IGNACE	49724	2	0	0	0	0	2	2	2	0	0	0	0	0	4
MSP NEGAUNEE	52081	0	0	0	0	0	0	1	0	0	0	1	0	0	1
Totals:		18	1	2	2	7	6	42	26	4	0	5	7	7	67
Percent Totals:		26.87%						62.69%						10.45%	

2020 Michigan Annual Drunk Driving Audit	Macomb	(County #50)
Pursuant to MCL 257.625	Miles of Road in This County (2019):	3,270
Data on file as of 04/26/2021	Vehicle Miles Traveled (2019):	6,784,652,999
	County Population (2019):	873,972

	INJURY CRASHES									
		Both								
		Only	Only	Alcohol	&					
		Alcohol Drugs & Drugs								
	Total	Involved	Involved	Involved	Involved					
Total Injury	3,816	208	68	30	3,510					
Per 10M Vehicle Miles	5.62	0.31	0.10	0.04	5.17					
Per 100 Miles of Road	116.71	6.36	2.08	0.92	107.35					
Per 10K Population	43.66	2.38	0.78	0.34	40.16					

	PERSONS INJURED								
		Both No Al							
		Only	Only	Alcohol	&				
		No Drugs							
	Total	Involved	Involved	Involved	Involved				
Total Injury	5,211	283	90	38	4,800				
Per 10M Vehicle Miles	7.68	0.42	0.13	0.06	7.07				
Per 100 Miles of Road	159.38	8.66	2.75	1.16	146.81				
Per 10K Population	59.62	3.24	1.03	0.43	54.92				

#### 625i (1b) Total Fatal Crashes

oza (15) Total Fatal Orașiles									
		FATAL CRASHES							
		Both No Alcohol							
		Only	Only	Alcohol	&				
		Alcohol	Drugs	& Drugs	No Drugs				
	Total	Involved	Involved	Involved	Involved				
Total Fatal	40	6	3	3	28				
Per 10M Vehicle Miles	0.06	0.01	0.00	0.00	0.04				
Per 100 Miles of Road	1.22	0.18	0.09	0.09	0.86				
Per 10K Population	0.46	0.07	0.03	0.03	0.32				

	PERSONS KILLED								
		Both No Alcohol							
		Only	Only	Alcohol	&				
		Alcohol	Drugs	& Drugs	No Drugs				
	Total	Involved	Involved	Involved	Involved				
Total Fatal	41	6	3	3	29				
Per 10M Vehicle Miles	0.06	0.01	0.00	0.00	0.04				
Per 100 Miles of Road	1.25	0.18	0.09	0.09	0.89				
Per 10K Population	0.47	0.07	0.03	0.03	0.33				

# 625i (1c) Total Property Damage (PD) Crashes

		PROPERTY DAMAGE CRASHES							
		Both							
		Only	Only	Alcohol	&				
		Alcohol	Drugs	& Drugs	No Drugs				
	Total	Involved	Involved	Involved	Involved				
Total Property Damage	13,940	311	60	32	13,537				
Per 10M Vehicle Miles	20.55	0.46	0.09	0.05	19.95				
Per 100 Miles of Road	426.36	9.51	1.84	0.98	414.03				
Per 10K Population	159.50	3.56	0.69	0.37	154.89				

		Persons	*Convictions
	Description and Charge Code	Arrested	of Residents
625 (1)(a),(b),(c)	OUIL (8027, 8028, 8031, 8032, 8041, 8042, 8044)	1,803	644
625 (3)	IMPAIRED (8033, 8043)	24	778
625 (4)	DRUG OR ALC. DEATH CRASH (8039, 8046)	1	2
625 (5)	OUIL INJURY CRASH (8047)	4	8
625 (6)	UNDER 21 .02 & OVER (8050)	11	4
625 (7)	CHILD ENDANGERMENT (8030)	6	9
625 (8)	OWPD (8029)	16	11
625m	CDL DRIVER .04 & OVER (8048)	0	0
	TOTAL	1,865	1,456

		ARRESTS	
	Males	Females	Total
TOTAL	1,356	509	1,865
Per 10M Vehicle Miles	2.00	0.75	2.75
Per 100 Miles of Road	41.47	15.57	57.04
Per 10K Population	15.52	5.82	21.34

<sup>\*</sup>Not related to county of arrest. Felonies may be from prior year arrests.

Date Run: Page: 4/28/2021 51

# **MACOMB**

Arresting Agency	Instrument Number	Breath Test Totals	.00	<u>.0107</u>	.0809	<u>.1016</u>	<u>.1799</u>	Blood Test Totals	<u>.00</u> .00.	0107	.0809	<u>.1016</u>	<u>.1799</u>	Refused	<u>Total</u>
MSP LAPEER	44038	1	0	1	0	0	0	0	0	0	0	0	0	0	1
SO MACOMB CO	50150	309	1	12	22	152	122	119	119	0	0	0	0	58	486
PD ARMADA	50220	0	0	0	0	0	0	2	2	0	0	0	0	0	2
PD CENTER LINE	50303	0	0	0	0	0	0	0	0	0	0	0	0	4	4
PD EASTPOINTE	50360	85	4	2	6	36	37	31	29	0	0	0	2	17	133
PD FRASER	50409	26	1	1	1	10	13	22	14	0	1	4	3	8	56
PD NEW BALTIMORE	50610	39	1	5	7	17	9	7	7	0	0	0	0	5	51
PD RICHMOND	50699	8	0	0	1	2	5	1	1	0	0	0	0	2	11
PD ROMEO	50708	5	0	0	3	2	0	3	2	0	0	1	0	1	9
PD ROSEVILLE	50713	35	1	1	1	11	21	18	10	0	1	1	6	13	66
PD ST CLAIR SHORES	50722	88	4	0	4	32	48	31	30	0	0	0	1	38	157
PD SHELBY TWP	50740	69	2	1	5	28	33	44	28	0	1	1	14	15	128
PD STERLING HEIGHTS	50765	77	1	1	6	30	39	23	9	2	0	1	11	28	128
PD UTICA	50792	2	0	0	0	1	1	34	34	0	0	0	0	11	47
PD WARREN	50806	49	3	2	1	15	28	42	41	0	1	0	0	25	116
PD CLINTON TWP	50849	101	3	1	2	44	51	51	17	0	2	11	21	40	192
PD CHESTERFIELD TWP	50902	99	0	2	8	51	38	53	53	0	0	0	0	20	172
PD MACOMB COMM COLLEGE	50912	0	0	0	0	0	0	1	0	0	0	1	0	0	1
PD STONY CREEK METRO PK	50918	2	0	0	0	0	2	0	0	0	0	0	0	0	2
MSP METRO NORTH POST	63021	66	4	3	3	33	23	32	20	2	1	3	6	4	102
PD GROSSE PTE WOODS	82450	1	0	0	1	0	0	0	0	0	0	0	0	0	1
Totals:		1,062	25	32	71	464	470	514	416	4	7	23	64	289	1,865
Percent Totals:		56.94%						27.56%						15.50%	

2020 Michigan Annual Drunk Driving Audit	Manistee	(County #51)
Pursuant to MCL 257.625	Miles of Road in This County (2019):	1,226
Data on file as of 04/26/2021	Vehicle Miles Traveled (2019):	270,361,992
	County Population (2019):	24 558

` '										
		INJURY CRASHES								
		Both No Alcoh								
		Only	Only	Alcohol	&					
		Alcohol	Drugs	& Drugs	No Drugs					
	Total	Involved	Involved	Involved	Involved					
Total Injury	89	6	2	1	80					
Per 10M Vehicle Miles	3.29	0.22	0.07	0.04	2.96					
Per 100 Miles of Road	7.26	0.49	0.16	0.08	6.53					
Per 10K Population	36.24	2.44	0.81	0.41	32.58					

		PERSONS INJURED							
		Both No Alcoho							
		Only	Only	Alcohol	&				
		Alcohol	Drugs	& Drugs	No Drugs				
	Total	Involved	Involved	Involved	Involved				
Total Injury	124	8	2	2	112				
Per 10M Vehicle Miles	4.59	0.30	0.07	0.07	4.14				
Per 100 Miles of Road	10.12	0.65	0.16	0.16	9.14				
Per 10K Population	50.49	3.26	0.81	0.81	45.61				

#### 625i (1b) Total Fatal Crashes

		FATAL CRASHES								
		Both No Alcohol								
		Only	Only	Alcohol	&					
		Alcohol	Drugs	& Drugs	No Drugs					
	Total	Involved	Involved	Involved	Involved					
Total Fatal	6	1	1	1	3					
Per 10M Vehicle Miles	0.22	0.04	0.04	0.04	0.11					
Per 100 Miles of Road	0.49	0.08	0.08	0.08	0.24					
Per 10K Population	2.44	0.41	0.41	0.41	1.22					

	PERSONS KILLED								
		Both No Alcohol							
		Only	Only	Alcohol	&				
		Alcohol	Drugs	& Drugs	No Drugs				
	Total	Involved	Involved	Involved	Involved				
Total Fatal	7	1	2	1	3				
Per 10M Vehicle Miles	0.26	0.04	0.07	0.04	0.11				
Per 100 Miles of Road	0.57	0.08	0.16	0.08	0.24				
Per 10K Population	2.85	0.41	0.81	0.41	1.22				

# 625i (1c) Total Property Damage (PD) Crashes

		PROPERTY DAMAGE CRASHES							
·		Both No Alcohol							
		Only	Only	Alcohol	&				
		Alcohol	Drugs	& Drugs	No Drugs				
	Total	Involved	Involved	Involved	Involved				
Total Property Damage	767	10	1	3	753				
Per 10M Vehicle Miles	28.37	0.37	0.04	0.11	27.85				
Per 100 Miles of Road	62.58	0.82	0.08	0.24	61.44				
Per 10K Population	312.32	4.07	0.41	1.22	306.62				

		Persons	*Convictions
	Description and Charge Code	Arrested	of Residents
625 (1)(a),(b),(c)	OUIL (8027, 8028, 8031, 8032, 8041, 8042, 8044)	72	41
625 (3)	IMPAIRED (8033, 8043)	5	27
625 (4)	DRUG OR ALC. DEATH CRASH (8039, 8046)	0	0
625 (5)	OUIL INJURY CRASH (8047)	0	0
625 (6)	UNDER 21 .02 & OVER (8050)	2	2
625 (7)	CHILD ENDANGERMENT (8030)	0	1
625 (8)	OWPD (8029)	0	0
625m	CDL DRIVER .04 & OVER (8048)	0	0
	TOTAL	79	71

	ARRESTS									
	Males	Females	Total							
TOTAL	67	12	79							
Per 10M Vehicle Miles	2.48	0.44	2.92							
Per 100 Miles of Road	5.47	0.98	6.45							
Per 10K Population	27.28	4.89	32.17							

<sup>\*</sup>Not related to county of arrest. Felonies may be from prior year arrests.

Date Run: Page: 4/28/2021 52

# **MANISTEE**

Arresting Agency	Instrument Number	Breath Test Totals	<u>.00</u>	<u>.0107</u>	.0809	<u>.1016</u>	.1799	Blood Test Totals	.00 .0	0107	.0809	<u>.1016</u>	<u>.1799</u>	Refused	<u>Total</u>
MI DNR LAW ENFORCEMENT	33998	0	0	0	0	0	0	1	1	0	0	0	0	0	1
SO MANISTEE CO	51151	1	0	0	0	1	0	22	8	0	1	5	8	5	28
PD MANISTEE	51550	8	0	1	0	2	5	13	6	1	1	1	4	4	25
MSP CADILLAC	83076	8	0	0	3	4	1	7	1	0	0	0	6	2	17
US LITTLE RIVER BAND TRIB	AL DI060	3	0	0	0	2	1	1	0	0	0	0	1	4	8
Totals:		20	0	1	3	9	7	44	16	1	2	6	19	15	79
Percent Totals:		25.32%						55.70%						18.99%	

Note: A small percentage of alcohol-related arrests may not be reported due to inaccurate entry of ORI numbers. This number is less than 1/2 percent.

2020 Michigan Annual Drunk Driving Audit	Marquette	(County #52)
Pursuant to MCL 257.625	Miles of Road in This County (2019):	1,608
Data on file as of 04/26/2021	Vehicle Miles Traveled (2019):	588,907,598
	County Population (2019):	66,699

		IN	JURY CRASH	S	
				Both	No Alcohol
		Only	Only	Alcohol	&
		Alcohol	Drugs	& Drugs	No Drugs
	Total	Involved	Involved	Involved	Involved
Total Injury	199	19	7	8	165
Per 10M Vehicle Miles	3.38	0.32	0.12	0.14	2.80
Per 100 Miles of Road	12.38	1.18	0.44	0.50	10.26
Per 10K Population	29.84	2.85	1.05	1.20	24.74

		PEF	RSONS INJUR	ED		
				Both	No Alcohol	
		Only	Only	Alcohol	&	
		Alcohol	Drugs	& Drugs	No Drugs	
	Total	Involved	Involved	Involved	Involved	
Total Injury	268	23	12	10	223	
Per 10M Vehicle Miles	4.55	0.39	0.20	0.17	3.79	
Per 100 Miles of Road	16.67	1.43	0.75	0.62	13.87	
Per 10K Population	40.18	3.45	1.80	1.50	33.43	

#### 625i (1b) Total Fatal Crashes

6251 (1b) Total Fatal Grasnes												
		FA	TAL CRASHE	S								
·				Both	No Alcohol							
		Only	Only	Alcohol	&							
		Alcohol	Drugs	& Drugs	No Drugs							
	Total	Involved	Involved	Involved	Involved							
Total Fatal	4	1	1	0	2							
Per 10M Vehicle Miles	0.07	0.02	0.02	0.00	0.03							
Per 100 Miles of Road	0.25	0.06	0.06	0.00	0.12							
Per 10K Population	0.60	0.15	0.15	0.00	0.30							

		PERSONS KILLED											
				Both	No Alcohol								
		Only	Only	Alcohol	&								
		Alcohol	Drugs	& Drugs	No Drugs								
	Total	Involved	Involved	Involved	Involved								
Total Fatal	4	1	1	0	2								
Per 10M Vehicle Miles	0.07	0.02	0.02	0.00	0.03								
Per 100 Miles of Road	0.25	0.06	0.06	0.00	0.12								
Per 10K Population	0.60	0.15	0.15	0.00	0.30								

# 625i (1c) Total Property Damage (PD) Crashes

		PROPER1	Y DAMAGE C	RASHES		
·				Both	No Alcohol	
		Only	Only	Alcohol	&	
		Alcohol	Drugs	& Drugs	No Drugs	
	Total	Involved	Involved	Involved	Involved	
Total Property Damage	1,147	34	6	3	1,104	
Per 10M Vehicle Miles	19.48	0.58	0.10	0.05	18.75	
Per 100 Miles of Road	71.34	2.11	0.37	0.19	68.67	
Per 10K Population	171.97	5.10	0.90	0.45	165.52	

		Persons	*Convictions
	Description and Charge Code	Arrested	of Residents
625 (1)(a),(b),(c)	OUIL (8027, 8028, 8031, 8032, 8041, 8042, 8044)	293	107
625 (3)	IMPAIRED (8033, 8043)	10	111
625 (4)	DRUG OR ALC. DEATH CRASH (8039, 8046)	0	0
625 (5)	OUIL INJURY CRASH (8047)	0	0
625 (6)	UNDER 21 .02 & OVER (8050)	1	2
625 (7)	CHILD ENDANGERMENT (8030)	3	3
625 (8)	OWPD (8029)	7	0
625m	CDL DRIVER .04 & OVER (8048)	0	0
	TOTAL	314	223

		ARRESTS	
	Males	Females	Total
TOTAL	211	103	314
Per 10M Vehicle Miles	3.58	1.75	5.33
Per 100 Miles of Road	13.12	6.41	19.53
Per 10K Population	31.63	15.44	47.08

<sup>\*</sup>Not related to county of arrest. Felonies may be from prior year arrests.

Date Run: Page: 4/28/2021 53

# **MARQUETTE**

Arresting Agency	Instrument Number	Breath Test <u>Totals</u>	.00	<u>.0107</u>	.0809	<u>.1016</u>	<u>.1799</u>	Blood Test Totals	<u>.00</u> .	.0107	.0809	<u>.1016</u>	<u>.1799</u>	Refused	<u>Total</u>
CD MARQUETTE CO	52001	0	0	0	0	0	0	1	1	0	0	0	0	0	1
MSP 8TH DISTRICT HEADQUA	R 52080	0	0	0	0	0	0	4	1	0	0	1	2	1	5
MSP NEGAUNEE	52081	17	0	0	0	10	7	93	12	1	2	20	58	23	133
SO MARQUETTE	52152	1	0	0	0	0	1	42	35	0	0	0	7	6	49
PD CHOCOLAY TWP	52312	0	0	0	0	0	0	11	11	0	0	0	0	3	14
PD ISHPEMING	52495	2	0	0	0	2	0	27	27	0	0	0	0	4	33
PD MARQUETTE	52559	42	3	1	2	23	13	19	14	1	2	2	0	6	67
PD NEGAUNEE	52609	3	0	0	0	3	0	2	2	0	0	0	0	0	5
PD NORTHERN MICH UNIV	52623	3	0	0	0	1	2	0	0	0	0	0	0	1	4
PD FORSYTH TWP	52841	1	0	0	0	0	1	1	1	0	0	0	0	0	2
US KEWEENAW BAY TRIBAL P	PD DI050	0	0	0	0	0	0	0	0	0	0	0	0	1	1
Totals:		69	3	1	2	39	24	200	104	2	4	23	67	45	314
Percent Totals:		21.97%						63.69%	)					14.33%	

2020 Michigan Annual Drunk Driving Audit	Mason	(County #53)
Pursuant to MCL 257.625	Miles of Road in This County (2019):	1,083
Data on file as of 04/26/2021	Vehicle Miles Traveled (2019):	329,733,996
	County Population (2019):	29.144

	INJURY CRASHES										
				Both	No Alcohol						
		Only	Only	Alcohol	&						
		Alcohol Drugs & Drugs		& Drugs	No Drugs						
	Total	Involved	Involved	Involved	Involved						
Total Injury	106	7	1	1	97						
Per 10M Vehicle Miles	3.21	0.21	0.03	0.03	2.94						
Per 100 Miles of Road	9.79	0.65	0.09	0.09	8.96						
Per 10K Population	36.37	2.40	0.34	0.34	33.28						

	PERSONS INJURED								
		Both No Alcol							
		Only	Only	Alcohol	&				
		Alcohol	Drugs	& Drugs	No Drugs				
	Total	Involved	Involved	Involved	Involved				
Total Injury	149	9	3	1	136				
Per 10M Vehicle Miles	4.52	0.27	0.09	0.03	4.12				
Per 100 Miles of Road	13.76	0.83	0.28	0.09	12.56				
Per 10K Population	51.13	3.09	1.03	0.34	46.66				

#### 625i (1b) Total Fatal Crashes

ozar (15) Total Fatal orașiles											
		FATAL CRASHES									
		Both									
		Only	Only	Alcohol	&						
		Alcohol	Drugs	& Drugs	No Drugs						
	Total	Involved	Involved	Involved	Involved						
Total Fatal	5	0	1	0	4						
Per 10M Vehicle Miles	0.15	0.00	0.03	0.00	0.12						
Per 100 Miles of Road	0.46	0.00	0.09	0.00	0.37						
Per 10K Population	1.72	0.00	0.34	0.00	1.37						

		PERSONS KILLED									
		Both No Alcoho									
		Only	Alcohol	&							
		Alcohol	ol Drugs & Drugs No		No Drugs						
	Total	Involved	Involved	Involved	Involved						
Total Fatal	5	0	1	0	4						
Per 10M Vehicle Miles	0.15	0.00	0.03	0.00	0.12						
Per 100 Miles of Road	0.46	0.00	0.09	0.00	0.37						
Per 10K Population	1.72	0.00	0.34	0.00	1.37						

# 625i (1c) Total Property Damage (PD) Crashes

	PROPERTY DAMAGE CRASHES									
·				Both	No Alcohol					
		Only	Only	Alcohol	&					
	Alcohol Drugs & D		& Drugs	No Drugs						
	Total	Involved	Involved	Involved	Involved					
Total Property Damage	1,067	13	3	4	1,047					
Per 10M Vehicle Miles	32.36	0.39	0.09	0.12	31.75					
Per 100 Miles of Road	98.51	1.20	0.28	0.37	96.66					
Per 10K Population	366.11	4.46	1.03	1.37	359.25					

		Persons	*Convictions
	Description and Charge Code	Arrested	of Residents
625 (1)(a),(b),(c)	OUIL (8027, 8028, 8031, 8032, 8041, 8042, 8044)	92	44
625 (3)	IMPAIRED (8033, 8043)	4	44
625 (4)	DRUG OR ALC. DEATH CRASH (8039, 8046)	0	0
625 (5)	OUIL INJURY CRASH (8047)	0	0
625 (6)	UNDER 21 .02 & OVER (8050)	0	1
625 (7)	CHILD ENDANGERMENT (8030)	0	0
625 (8)	OWPD (8029)	0	0
625m	CDL DRIVER .04 & OVER (8048)	0	0
	TOTAL	96	89

	ARRESTS							
·	Males Females To							
TOTAL	72	24	96					
Per 10M Vehicle Miles	2.18	0.73	2.91					
Per 100 Miles of Road	6.65	2.22	8.86					
Per 10K Population	24.70	8.23	32.94					

<sup>\*</sup>Not related to county of arrest. Felonies may be from prior year arrests.

Date Run: Page:

4/28/2021 54

# **MASON**

Arresting Agency	Instrument Number	Breath Test Totals	.00	<u>.0107</u>	.0809	<u>.1016</u>	.1799	Blood Test Totals	<u>.00 .</u> 0	<u>0107</u>	.0809	<u>.1016</u>	<u>.1799</u>	Refused	<u>Total</u>
MI DNR LAW ENFORCEMENT	33998	0	0	0	0	0	0	1	1	0	0	0	0	0	1
SO MASON CO	53153	0	0	0	0	0	0	29	29	0	0	0	0	8	37
PD LUDINGTON	53540	0	0	0	0	0	0	27	6	0	1	9	11	8	35
PD SCOTTVILLE	53737	0	0	0	0	0	0	3	3	0	0	0	0	0	3
MSP HART	64066	0	0	0	0	0	0	20	7	1	0	6	6	0	20
Totals:		0	0	0	0	0	0	80	46	1	1	15	17	16	96
Percent Totals:		0.00%						83.33%						16.67%	

2020 Michigan Annual Drunk Driving Audit	Mecosta	(County #54)
Pursuant to MCL 257.625	Miles of Road in This County (2019):	1,282
Data on file as of 04/26/2021	Vehicle Miles Traveled (2019):	495,652,512
	County Population (2019):	43.453

	INJURY CRASHES									
		Both								
		Only	Only	Alcohol	&					
		Alcohol	Drugs	& Drugs	No Drugs					
	Total	Involved	Involved	Involved	Involved					
Total Injury	161	12	2	0	147					
Per 10M Vehicle Miles	3.25	0.24	0.04	0.00	2.97					
Per 100 Miles of Road	12.56	0.94	0.16	0.00	11.47					
Per 10K Population	37.05	2.76	0.46	0.00	33.83					

	PERSONS INJURED									
		Both No Alco								
		Only	Only	Alcohol	&					
		Alcohol	Drugs	& Drugs	No Drugs					
	Total	Involved	Involved	Involved	Involved					
Total Injury	227	13	5	0	209					
Per 10M Vehicle Miles	4.58	0.26	0.10	0.00	4.22					
Per 100 Miles of Road	17.71	1.01	0.39	0.00	16.31					
Per 10K Population	52.24	2.99	1.15	0.00	48.10					

#### 625i (1b) Total Fatal Crashes

6251 (1b) Total Fatal Crasnes									
		FATAL CRASHES							
·					No Alcohol				
		Only	Only	Alcohol	&				
		Alcohol	Drugs	& Drugs	No Drugs				
	Total	Involved	Involved	Involved	Involved				
Total Fatal	5	0	1	1	3				
Per 10M Vehicle Miles	0.10	0.00	0.02	0.02	0.06				
Per 100 Miles of Road	0.39	0.00	0.08	0.08	0.23				
Per 10K Population	1.15	0.00	0.23	0.23	0.69				

		PERSONS KILLED								
		Both No Alcoh								
		Only	Only	Alcohol	&					
		Alcohol	Drugs	& Drugs	No Drugs					
	Total	Involved	Involved	Involved	Involved					
Total Fatal	5	0	1	1	3					
Per 10M Vehicle Miles	0.10	0.00	0.02	0.02	0.06					
Per 100 Miles of Road	0.39	0.00	0.08	0.08	0.23					
Per 10K Population	1.15	0.00	0.23	0.23	0.69					

# 625i (1c) Total Property Damage (PD) Crashes

• , ,									
	PROPERTY DAMAGE CRASHES								
			Both	No Alcohol					
	Only	Only	Alcohol	&					
	Alcohol	Drugs	& Drugs	No Drugs					
Total	Involved	Involved	Involved	Involved					
1,377	28	4	0	1,345					
27.78	0.56	0.08	0.00	27.14					
107.44	2.18	0.31	0.00	104.94					
316.89	6.44	0.92	0.00	309.53					
	<b>1,377</b> 27.78 107.44	Only Alcohol Involved 1,377 28 27.78 0.56 107.44 2.18	Only         Only           Alcohol         Drugs           Total         Involved         Involved           1,377         28         4           27.78         0.56         0.08           107.44         2.18         0.31	Only         Only         Alcohol           Alcohol         Drugs         & Drugs           Total         Involved         Involved           1,377         28         4         0           27.78         0.56         0.08         0.00           107.44         2.18         0.31         0.00					

		Persons	*Convictions
	Description and Charge Code	Arrested	of Residents
625 (1)(a),(b),(c)	OUIL (8027, 8028, 8031, 8032, 8041, 8042, 8044)	141	60
625 (3)	IMPAIRED (8033, 8043)	1	24
625 (4)	DRUG OR ALC. DEATH CRASH (8039, 8046)	0	0
625 (5)	OUIL INJURY CRASH (8047)	0	0
625 (6)	UNDER 21 .02 & OVER (8050)	2	1
625 (7)	CHILD ENDANGERMENT (8030)	0	1
625 (8)	OWPD (8029)	3	2
625m	CDL DRIVER .04 & OVER (8048)	0	0
	TOTAL	147	88

	ARRESTS						
	Males	Females	Total				
TOTAL	113	34	147				
Per 10M Vehicle Miles	2.28	0.69	2.97				
Per 100 Miles of Road	8.82	2.65	11.47				
Per 10K Population	26.01	7.82	33.83				

<sup>\*</sup>Not related to county of arrest. Felonies may be from prior year arrests.

Date Run: Page: 4/28/2021 55

# **MECOSTA**

Arresting Agency	Instrument Number	Breath Test <u>Totals</u>	.00	.0107	.0809	<u>.1016</u>	<u>.1799</u>	Blood Test Totals	<u>.00</u> .	0107	.0809	<u>.1016</u>	<u>.1799</u>	Refused	<u>Total</u>
MI DNR LAW ENFORCEMENT	33998	1	0	0	0	1	0	0	0	0	0	0	0	0	1
MSP MT PLEASANT	37063	2	0	0	0	2	0	2	1	0	0	0	1	2	6
SO ISABELLA CO	37137	0	0	0	0	0	0	0	0	0	0	0	0	1	1
MSP 6TH DISTRICT HEADQUA	R 41060	0	0	0	0	0	0	0	0	0	0	0	0	1	1
SO MECOSTA CO	54154	51	2	1	4	26	18	25	19	1	0	0	5	2	78
PD BIG RAPIDS	54256	35	0	2	1	18	14	11	4	0	0	3	4	6	52
PD FERRIS STATE UNIV	54864	5	0	0	0	3	2	2	1	0	0	1	0	0	7
MSP GAYLORD REG DISP #1	69073	0	0	0	0	0	0	1	1	0	0	0	0	0	1
Totals:		94	2	3	5	50	34	41	26	1	0	4	10	12	147
Percent Totals:		63.95%						27.89%						8.16%	

2020 Michigan Annual Drunk Driving Audit	Menominee	(County #55)
Pursuant to MCL 257.625	Miles of Road in This County (2019):	1,329
Data on file as of 04/26/2021	Vehicle Miles Traveled (2019):	256,557,596
	County Population (2019):	22.780

		INJURY CRASHES								
				Both	No Alcohol					
		Only	Only	Alcohol	&					
		Alcohol	Drugs	& Drugs	No Drugs					
	Total	Involved	Involved	Involved	Involved					
Total Injury	86	10	1	1	74					
Per 10M Vehicle Miles	3.35	0.39	0.04	0.04	2.88					
Per 100 Miles of Road	6.47	0.75	0.08	0.08	5.57					
Per 10K Population	37.75	4.39	0.44	0.44	32.48					

	PERSONS INJURED								
		Both No Ald							
		Only	Only	Alcohol	&				
		Alcohol	Drugs	& Drugs	No Drugs				
	Total	Involved	Involved	Involved	Involved				
Total Injury	129	12	3	1	113				
Per 10M Vehicle Miles	5.03	0.47	0.12	0.04	4.40				
Per 100 Miles of Road	9.71	0.90	0.23	0.08	8.50				
Per 10K Population	56.63	5.27	1.32	0.44	49.60				

#### 625i (1b) Total Fatal Crashes

ozor (15) Total Fatal Orașiles										
		FATAL CRASHES								
				Both	No Alcohol					
		Only	Only	Alcohol	&					
		Alcohol	Drugs	& Drugs	No Drugs					
	Total	Involved	Involved	Involved	Involved					
Total Fatal	6	3	1	0	2					
Per 10M Vehicle Miles	0.23	0.12	0.04	0.00	0.08					
Per 100 Miles of Road	0.45	0.23	0.08	0.00	0.15					
Per 10K Population	2.63	1.32	0.44	0.00	0.88					

		PERSONS KILLED								
		Both No Alcoh								
		Only	Only	Alcohol	&					
		Alcohol	Drugs	& Drugs	No Drugs					
	Total	Involved	Involved	Involved	Involved					
Total Fatal	6	3	1	0	2					
Per 10M Vehicle Miles	0.23	0.12	0.04	0.00	0.08					
Per 100 Miles of Road	0.45	0.23	0.08	0.00	0.15					
Per 10K Population	2.63	1.32	0.44	0.00	0.88					

## 625i (1c) Total Property Damage (PD) Crashes

	PROPERTY DAMAGE CRASHES								
1				Both	No Alcohol				
		Only	Only	Alcohol	&				
		Alcohol	Drugs	& Drugs	No Drugs				
	Total	Involved	Involved	Involved	Involved				
Total Property Damage	286	8	4	0	274				
Per 10M Vehicle Miles	11.15	0.31	0.16	0.00	10.68				
Per 100 Miles of Road	21.52	0.60	0.30	0.00	20.61				
Per 10K Population	125.55	3.51	1.76	0.00	120.28				

		Persons	*Convictions
	Description and Charge Code	Arrested	of Residents
625 (1)(a),(b),(c)	OUIL (8027, 8028, 8031, 8032, 8041, 8042, 8044)	101	39
625 (3)	IMPAIRED (8033, 8043)	5	30
625 (4)	DRUG OR ALC. DEATH CRASH (8039, 8046)	0	0
625 (5)	OUIL INJURY CRASH (8047)	0	0
625 (6)	UNDER 21 .02 & OVER (8050)	0	1
625 (7)	CHILD ENDANGERMENT (8030)	0	0
625 (8)	OWPD (8029)	1	1
625m	CDL DRIVER .04 & OVER (8048)	0	0
	TOTAL	107	71

	ARRESTS									
·	Males	Females	Total							
TOTAL	80	27	107							
Per 10M Vehicle Miles	3.12	1.05	4.17							
Per 100 Miles of Road	6.02	2.03	8.05							
Per 10K Population	35.12	11.85	46.97							

<sup>\*</sup>Not related to county of arrest. Felonies may be from prior year arrests.

Date Run: Page: 4/28/2021 56

**MENOMINEE** 

Arresting Agency	Instrument Number	Breath Test <u>Totals</u>	<u>.00.</u>	<u>.0107</u>	.0809	<u>.1016</u>	.1799	Blood Test Totals	.00	0107	.0809	<u>.1016</u>	<u>.1799</u>	Refused	<u>Total</u>
MSP GLADSTONE	21085	3	0	0	0	1	2	14	6	0	0	4	4	6	23
MSP 8TH DISTRICT HEADQU	AR 52080	0	0	0	0	0	0	0	0	0	0	0	0	1	1
SO MENOMINEE CO	55155	6	1	0	0	3	2	1	1	0	0	0	0	0	7
PD MENOMINEE	55575	37	0	0	1	19	17	30	25	1	0	1	3	7	74
PD HANNAHVILLE TRIBAL	55968	0	0	0	0	0	0	2	1	0	0	0	1	0	2
Totals:		46	1	0	1	23	21	47	33	1	0	5	8	14	107
Percent Totals:		42.99%						43.93%						13.08%	

Note: A small percentage of alcohol-related arrests may not be reported due to inaccurate entry of ORI numbers. This number is less than 1/2 percent.

2020 Michigan Annual Drunk Driving Audit	Midland	(County #56)
Pursuant to MCL 257.625	Miles of Road in This County (2019):	1,207
Data on file as of 04/26/2021	Vehicle Miles Traveled (2019):	917,511,295
	County Population (2019):	83,156

		IN	JURY CRASH	S	
				Both	No Alcohol
		Only	Only	Alcohol	&
		Alcohol	Drugs	& Drugs	No Drugs
	Total	Involved	Involved	Involved	Involved
Total Injury	298	27	4	6	261
Per 10M Vehicle Miles	3.25	0.29	0.04	0.07	2.84
Per 100 Miles of Road	24.68	2.24	0.33	0.50	21.62
Per 10K Population	35.84	3.25	0.48	0.72	31.39

		PERSONS INJURED											
				Both	No Alcohol								
		Only	Only	Alcohol	&								
		Alcohol	Drugs	& Drugs	No Drugs								
	Total	Involved	Involved	Involved	Involved								
Total Injury	432	41	10	6	375								
Per 10M Vehicle Miles	4.71	0.45	0.11	0.07	4.09								
Per 100 Miles of Road	35.78	3.40	0.83	0.50	31.06								
Per 10K Population	51.95	4.93	1.20	0.72	45.10								

#### 625i (1b) Total Fatal Crashes

625i (1b) Total Fatal Crasnes													
		FATAL CRASHES											
·				Both	No Alcohol								
		Only	Only	Alcohol	&								
		Alcohol	Drugs	& Drugs	No Drugs								
	Total	Involved	Involved	Involved	Involved								
Total Fatal	9	1	2	1	5								
Per 10M Vehicle Miles	0.10	0.01	0.02	0.01	0.05								
Per 100 Miles of Road	0.75	0.08	0.17	0.08	0.41								
Per 10K Population	1.08	0.12	0.24	0.12	0.60								

		PERSONS KILLED											
		Both No											
		Only	Only	Alcohol	&								
		Alcohol	Drugs	& Drugs	No Drugs								
	Total	Involved	Involved	Involved	Involved								
Total Fatal	9	1	2	1	5								
Per 10M Vehicle Miles	0.10	0.01	0.02	0.01	0.05								
Per 100 Miles of Road	0.75	0.08	0.17	0.08	0.41								
Per 10K Population	1.08	0.12	0.24	0.12	0.60								

# 625i (1c) Total Property Damage (PD) Crashes

	PROPERTY DAMAGE CRASHES											
			Both	No Alcohol								
	Only	Only	Alcohol	&								
	Alcohol	Drugs	& Drugs	No Drugs								
Total	Involved	Involved	Involved	Involved								
1,833	24	3	5	1,801								
19.98	0.26	0.03	0.05	19.63								
151.80	1.99	0.25	0.41	149.15								
220.43	2.89	0.36	0.60	216.58								
	<b>1,833</b> 19.98 151.80	Only Alcohol Involved 1,833 24 19.98 0.26 151.80 1.99	Only         Only           Alcohol         Drugs           Total         Involved         Involved           1,833         24         3           19.98         0.26         0.03           151.80         1.99         0.25	Only         Only         Alcohol           Alcohol         Drugs         & Drugs           Total         Involved         Involved           19.98         0.26         0.03         0.05           151.80         1.99         0.25         0.41								

		Persons	*Convictions
	Description and Charge Code	Arrested	of Residents
625 (1)(a),(b),(c)	OUIL (8027, 8028, 8031, 8032, 8041, 8042, 8044)	172	96
625 (3)	IMPAIRED (8033, 8043)	5	63
625 (4)	DRUG OR ALC. DEATH CRASH (8039, 8046)	0	0
625 (5)	OUIL INJURY CRASH (8047)	1	1
625 (6)	UNDER 21 .02 & OVER (8050)	2	3
625 (7)	CHILD ENDANGERMENT (8030)	1	4
625 (8)	OWPD (8029)	0	1
625m	CDL DRIVER .04 & OVER (8048)	0	0
	TOTAL	181	168

	ARRESTS									
·	Males	Females	Total							
TOTAL	132	49	181							
Per 10M Vehicle Miles	1.44	0.53	1.97							
Per 100 Miles of Road	10.93	4.06	14.99							
Per 10K Population	15.87	5.89	21.77							

<sup>\*</sup>Not related to county of arrest. Felonies may be from prior year arrests.

Date Run: Page: 4/28/2021 57

# **MIDLAND**

Arresting Agency	Instrument Number	Breath Test Totals	.00	<u>.0107</u>	.0809	<u>.1016</u>	<u>.1799</u>	Blood Test Totals	.00.	0107	.0809	<u>.1016</u>	<u>.1799</u>	Refused	<u>Total</u>
MSP TRI-CITY	09031	4	0	0	1	1	2	19	7	0	2	1	9	1	24
SO MIDLAND CO	56156	17	0	0	2	4	11	20	5	0	0	5	10	14	51
PD COLEMAN	56323	3	0	0	0	1	2	0	0	0	0	0	0	1	4
PD MIDLAND	56583	47	0	2	4	26	15	37	22	1	0	4	10	18	102
Totals:		71	0	2	7	32	30	76	34	1	2	10	29	34	181
Percent Totals:		39.23%						41.99%						18.78%	

Note: A small percentage of alcohol-related arrests may not be reported due to inaccurate entry of ORI numbers. This number is less than 1/2 percent.

2020 Michigan Annual Drunk Driving Audit	Missaukee	(County #57)
Pursuant to MCL 257.625	Miles of Road in This County (2019):	931
Data on file as of 04/26/2021	Vehicle Miles Traveled (2019):	167,331,395
	County Population (2019):	15.118

	INJURY CRASHES										
				Both	No Alcohol						
		Only	Only	Alcohol	&						
		Alcohol	Drugs & Drugs		No Drugs						
	Total	Involved	Involved	Involved	Involved						
Total Injury	63	8	1	1	53						
Per 10M Vehicle Miles	3.76	0.48	0.06	0.06	3.17						
Per 100 Miles of Road	6.77	0.86	0.11	0.11	5.70						
Per 10K Population	41.67	5.29	0.66	0.66	35.06						

	PERSONS INJURED								
			Both	No Alcohol					
		Only	Only	Alcohol	&				
		Alcohol Drugs & D		& Drugs	No Drugs				
	Total	Involved	Involved	Involved	Involved				
Total Injury	90	9	1	3	77				
Per 10M Vehicle Miles	5.38	0.54	0.06	0.18	4.60				
Per 100 Miles of Road	9.67	0.97	0.11	0.32	8.27				
Per 10K Population	59.53	5.95	0.66	1.98	50.93				

#### 625i (1b) Total Fatal Crashes

oza (15) Total Fatal orașiles											
		FATAL CRASHES									
				Both	No Alcohol						
	Only Only Ald		Alcohol	&							
	Alcohol		Drugs	& Drugs	No Drugs						
	Total	Involved	Involved	Involved	Involved						
Total Fatal	4	0	1	1	2						
Per 10M Vehicle Miles	0.24	0.00	0.06	0.06	0.12						
Per 100 Miles of Road	0.43	0.00	0.11	0.11	0.21						
Per 10K Population	2.65	0.00	0.66	0.66	1.32						

		PERSONS KILLED									
		Both No Alc									
		Only	Only	Alcohol	&						
		Alcohol	Alcohol Drugs & Drugs		No Drugs						
	Total	Involved	Involved	Involved	Involved						
Total Fatal	4	0	1	1	2						
Per 10M Vehicle Miles	0.24	0.00	0.06	0.06	0.12						
Per 100 Miles of Road	0.43	0.00	0.11	0.11	0.21						
Per 10K Population	2.65	0.00	0.66	0.66	1.32						

# 625i (1c) Total Property Damage (PD) Crashes

PROPERTY DAMAGE CRASHES									
	Both		No Alcohol						
	Only	Only	Alcohol	&					
	Alcohol	Drugs	& Drugs	No Drugs					
Total	Involved	Involved	Involved	Involved					
569	11	1	0	557					
34.00	0.66	0.06	0.00	33.29					
61.14	1.18	0.11	0.00	59.86					
376.37	7.28	0.66	0.00	368.43					
	<b>569</b> 34.00 61.14	Only Alcohol Involved 569 11 34.00 0.66 61.14 1.18	Only         Only           Alcohol         Drugs           Total         Involved         Involved           569         11         1           34.00         0.66         0.06           61.14         1.18         0.11	Only         Only         Alcohol           Alcohol         Drugs         & Drugs           Total         Involved         Involved           34.00         0.66         0.06         0.00           61.14         1.18         0.11         0.00					

		Persons	*Convictions
	Description and Charge Code	Arrested	of Residents
625 (1)(a),(b),(c)	OUIL (8027, 8028, 8031, 8032, 8041, 8042, 8044)	53	28
625 (3)	IMPAIRED (8033, 8043)	1	22
625 (4)	DRUG OR ALC. DEATH CRASH (8039, 8046)	0	0
625 (5)	OUIL INJURY CRASH (8047)	1	1
625 (6)	UNDER 21 .02 & OVER (8050)	1	2
625 (7)	CHILD ENDANGERMENT (8030)	0	0
625 (8)	OWPD (8029)	1	0
625m	CDL DRIVER .04 & OVER (8048)	0	0
	TOTAL	57	53

	ARRESTS							
	Males	Females	Total					
TOTAL	40	17	57					
Per 10M Vehicle Miles	2.39	1.02	3.41					
Per 100 Miles of Road	4.30	1.83	6.13					
Per 10K Population	26.46	11.24	37.70					

<sup>\*</sup>Not related to county of arrest. Felonies may be from prior year arrests.

Date Run: Page: 4/28/2021 58

# **MISSAUKEE**

Arresting Agency	Instrument Number	Breath Test Totals	<u>.00</u>	<u>.0107</u>	.0809	<u>.1016</u>	.1799 E	Blood Test Totals	.00 .0	0107	.0809	<u>.1016</u>	<u>.1799</u>	Refused	<u>Total</u>
SO MISSAUKEE CO	57157	29	0	2	3	17	7	13	11	0	0	1	1	6	48
MSP HOUGHTON LAKE	72075	6	0	0	1	2	3	1	0	0	0	1	0	2	9
Totals:		35	0	2	4	19	10	14	11	0	0	2	1	8	57
Percent Totals:		61.40%						24.56%						14.04%	

2020 Michigan Annual Drunk Driving Audit	Monroe	(County #58)
Pursuant to MCL 257.625	Miles of Road in This County (2019):	1,612
Data on file as of 04/26/2021	Vehicle Miles Traveled (2019):	2,036,500,077
	County Population (2019):	150 500

	INJURY CRASHES									
				Both	No Alcohol					
		Only	Only	Alcohol	&					
		Alcohol Drugs & Drugs		& Drugs	No Drugs					
	Total	Involved	Involved	Involved	Involved					
Total Injury	603	69	14	29	491					
Per 10M Vehicle Miles	2.96	0.34	0.07	0.14	2.41					
Per 100 Miles of Road	37.40	4.28	0.87	1.80	30.45					
Per 10K Population	40.07	4.58	0.93	1.93	32.62					

	PERSONS INJURED									
		Both								
		Only	Only	Alcohol	&					
		Alcohol	Drugs	& Drugs	No Drugs					
	Total	Involved	Involved	Involved	Involved					
Total Injury	805	92	20	44	649					
Per 10M Vehicle Miles	3.95	0.45	0.10	0.22	3.19					
Per 100 Miles of Road	49.93	5.71	1.24	2.73	40.25					
Per 10K Population	53.49	6.11	1.33	2.92	43.12					

# 625i (1b) Total Fatal Crashes

6251 (10) Total Fatal Crasnes									
	FATAL CRASHES								
		Both No Alcohol							
		Only	Only	Alcohol	&				
		Alcohol	Drugs	& Drugs	No Drugs				
	Total	Involved	Involved	Involved	Involved				
Total Fatal	20	4	4	5	7				
Per 10M Vehicle Miles	0.10	0.02	0.02	0.02	0.03				
Per 100 Miles of Road	1.24	0.25	0.25	0.31	0.43				
Per 10K Population	1.33	0.27	0.27	0.33	0.47				

		PERSONS KILLED							
		Both No Alcoh							
		Only	Only	Alcohol	&				
		Alcohol	Drugs	& Drugs	No Drugs				
	Total	Involved	Involved	Involved	Involved				
Total Fatal	25	4	6	5	10				
Per 10M Vehicle Miles	0.12	0.02	0.03	0.02	0.05				
Per 100 Miles of Road	1.55	0.25	0.37	0.31	0.62				
Per 10K Population	1.66	0.27	0.40	0.33	0.66				

# 625i (1c) Total Property Damage (PD) Crashes

	PROPERTY DAMAGE CRASHES							
,			Both	No Alcohol				
		Only	Only	Alcohol	&			
		Alcohol	Drugs	& Drugs	No Drugs			
	Total	Involved	Involved	Involved	Involved			
Total Property Damage	2,671	84	15	18	2,554			
Per 10M Vehicle Miles	13.12	0.41	0.07	0.09	12.54			
Per 100 Miles of Road	165.66	5.21	0.93	1.12	158.40			
Per 10K Population	177.48	5.58	1.00	1.20	169.70			

		Persons	*Convictions
	Description and Charge Code	Arrested	of Residents
625 (1)(a),(b),(c)	OUIL (8027, 8028, 8031, 8032, 8041, 8042, 8044)	411	152
625 (3)	IMPAIRED (8033, 8043)	4	173
625 (4)	DRUG OR ALC. DEATH CRASH (8039, 8046)	0	1
625 (5)	OUIL INJURY CRASH (8047)	1	2
625 (6)	UNDER 21 .02 & OVER (8050)	4	5
625 (7)	CHILD ENDANGERMENT (8030)	1	0
625 (8)	OWPD (8029)	20	1
625m	CDL DRIVER .04 & OVER (8048)	0	0
	TOTAL	441	334

	ARRESTS						
	Males Females To						
TOTAL	322	119	441				
Per 10M Vehicle Miles	1.58	0.58	2.17				
Per 100 Miles of Road	19.97	7.38	27.35				
Per 10K Population	21.40	7.91	29.30				

<sup>\*</sup>Not related to county of arrest. Felonies may be from prior year arrests.

Date Run: Page:

4/28/2021 59

# **MONROE**

Arresting Agency	Instrument Number	Breath Test	.00	.0107	.0809	.1016	.1799	Blood Test	.00	.0107	.0809	.1016	.1799	Refused	<u>Total</u>
· · · · · · · · · · · · · · · · · · ·	Number	<u>Totals</u>						<u>Totals</u>							<u> </u>
MSP 1ST DISTRICT HEADQUA	R1 33010	1	0	0	0	1	0	0	0	0	0	0	0	0	1
MI DNR LAW ENFORCEMENT	33998	0	0	0	0	0	0	1	1	0	0	0	0	0	1
MSP BRIGHTON	47012	0	0	0	0	0	0	0	0	0	0	0	0	1	1
MSP MONROE	58028	2	1	0	0	0	1	113	103	0	1	6	3	29	144
SO MONROE CO	58158	8	0	0	0	3	5	122	51	1	0	23	47	41	171
PD CARLETON	58287	0	0	0	0	0	0	8	8	0	0	0	0	0	8
PD DUNDEE	58357	0	0	0	0	0	0	3	2	0	0	1	0	0	3
PD ERIE TWP	58381	0	0	0	0	0	0	4	4	0	0	0	0	0	4
PD LUNA PIER	58541	0	0	0	0	0	0	1	1	0	0	0	0	0	1
PD MONROE	58590	5	1	0	1	1	2	74	17	5	2	19	31	23	102
PD SOUTH ROCKWOOD	58750	0	0	0	0	0	0	1	1	0	0	0	0	1	2
PD MILAN	81584	0	0	0	0	0	0	2	2	0	0	0	0	1	3
Totals:		16	2	0	1	5	8	329	190	6	3	49	81	96	441
Percent Totals:		3.63%						74.60%						21.77%	

Note: A small percentage of alcohol-related arrests may not be reported due to inaccurate entry of ORI numbers. This number is less than 1/2 percent.

2020 Michigan Annual Drunk Driving Audit	Montcalm	(County #59)
Pursuant to MCL 257.625	Miles of Road in This County (2019):	1,751
Data on file as of 04/26/2021	Vehicle Miles Traveled (2019):	651,325,758
	County Population (2019):	63.888

	INJURY CRASHES								
		Both No Ald							
		Only	Only	Alcohol	&				
		Alcohol	Drugs	& Drugs	No Drugs				
	Total	Involved	Involved	Involved	Involved				
Total Injury	267	28	6	7	226				
Per 10M Vehicle Miles	4.10	0.43	0.09	0.11	3.47				
Per 100 Miles of Road	15.25	1.60	0.34	0.40	12.90				
Per 10K Population	41.79	4.38	0.94	1.10	35.37				

	PERSONS INJURED							
		Both No Alcohol						
		Only	Only	Alcohol	&			
		Alcohol	Drugs	& Drugs	No Drugs			
	Total	Involved	Involved	Involved	Involved			
Total Injury	391	37	17	10	327			
Per 10M Vehicle Miles	6.00	0.57	0.26	0.15	5.02			
Per 100 Miles of Road	22.33	2.11	0.97	0.57	18.67			
Per 10K Population	61.20	5.79	2.66	1.57	51.18			

## 625i (1b) Total Fatal Crashes

		FATAL CRASHES								
				Both	No Alcohol					
		Only	Only	Alcohol	&					
		Alcohol	Drugs	& Drugs	No Drugs					
	Total	Involved	Involved	Involved	Involved					
Total Fatal	9	3	1	1	4					
Per 10M Vehicle Miles	0.14	0.05	0.02	0.02	0.06					
Per 100 Miles of Road	0.51	0.17	0.06	0.06	0.23					
Per 10K Population	1.41	0.47	0.16	0.16	0.63					

		PERSONS KILLED							
		Both No Alcohol							
		Only	Only	Alcohol	&				
		Alcohol	Drugs	& Drugs	No Drugs				
	Total	Involved	Involved	Involved	Involved				
Total Fatal	11	3	1	1	6				
Per 10M Vehicle Miles	0.17	0.05	0.02	0.02	0.09				
Per 100 Miles of Road	0.63	0.17	0.06	0.06	0.34				
Per 10K Population	1.72	0.47	0.16	0.16	0.94				

# 625i (1c) Total Property Damage (PD) Crashes

		PROPERTY DAMAGE CRASHES							
·		Both							
		Only	Only	Alcohol	&				
		Alcohol	Drugs	& Drugs	No Drugs				
	Total	Involved	Involved	Involved	Involved				
Total Property Damage	1,548	30	2	5	1,511				
Per 10M Vehicle Miles	23.77	0.46	0.03	0.08	23.20				
Per 100 Miles of Road	88.39	1.71	0.11	0.29	86.28				
Per 10K Population	242.30	4.70	0.31	0.78	236.51				

		Persons	*Convictions
	Description and Charge Code	Arrested	of Residents
625 (1)(a),(b),(c)	OUIL (8027, 8028, 8031, 8032, 8041, 8042, 8044)	123	91
625 (3)	IMPAIRED (8033, 8043)	2	53
625 (4)	DRUG OR ALC. DEATH CRASH (8039, 8046)	1	0
625 (5)	OUIL INJURY CRASH (8047)	0	0
625 (6)	UNDER 21 .02 & OVER (8050)	5	2
625 (7)	CHILD ENDANGERMENT (8030)	0	1
625 (8)	OWPD (8029)	1	3
625m	CDL DRIVER .04 & OVER (8048)	0	0
	TOTAL	132	150

	ARRESTS								
	Males	Females	Total						
TOTAL	94	38	132						
Per 10M Vehicle Miles	1.44	0.58	2.03						
Per 100 Miles of Road	5.37	2.17	7.54						
Per 10K Population	14.71	5.95	20.66						

<sup>\*</sup>Not related to county of arrest. Felonies may be from prior year arrests.

Date Run: Page:

4/28/2021 60

# **MONTCALM**

Arresting Agency	Instrument Number	Breath Test Totals	.00	<u>.0107</u>	.0809	<u>.1016</u>	.1799	Blood Test Totals	.00.	0107	.0809	<u>.1016</u>	<u>.1799</u>	Refused	<u>Total</u>
MSP ROCKFORD	41061	1	0	0	0	1	0	0	0	0	0	0	0	0	1
MSP LAKEVIEW	59067	37	0	3	1	19	14	26	9	0	1	3	13	11	74
SO MONTCALM CO	59159	15	0	0	0	7	8	10	8	0	0	0	2	3	28
PD CARSON CITY	59291	2	0	0	0	1	1	1	1	0	0	0	0	0	3
PD GREENVILLE DEPT OF PU	IBI 59442	8	0	0	0	6	2	15	8	1	0	1	5	2	25
PD STANTON	59761	0	0	0	0	0	0	1	1	0	0	0	0	0	1
Totals:		63	0	3	1	34	25	53	27	1	1	4	20	16	132
Percent Totals:		47.73%						40.15%						12.12%	

2020 Michigan Annual Drunk Driving Audit	Montmorency	(County #60)
Pursuant to MCL 257.625	Miles of Road in This County (2019):	703
Data on file as of 04/26/2021	Vehicle Miles Traveled (2019):	112,514,178
	County Population (2019):	9,328

		IN	JURY CRASHE	ES		
				Both	No Alcohol &	
		Only	Only	Alcohol		
	Alcohol Drugs		Drugs	& Drugs	No Drugs	
	Total	Involved	Involved	Involved	Involved	
Total Injury	21	6	0	1	14	
Per 10M Vehicle Miles	1.87	0.53	0.00	0.09	1.24	
Per 100 Miles of Road	2.99	0.85	0.00	0.14	1.99	
Per 10K Population	22.51	6.43	0.00	1.07	15.01	

		PEF	RSONS INJUR	ED	
				Both	No Alcohol
		Only	Only	Alcohol	&
		Alcohol	Drugs	& Drugs	No Drugs
	Total	Involved	Involved	Involved	Involved
Total Injury	29	6	0	1	22
Per 10M Vehicle Miles	2.58	0.53	0.00	0.09	1.96
Per 100 Miles of Road	4.13	0.85	0.00	0.14	3.13
Per 10K Population	31.09	6.43	0.00	1.07	23.58

## 625i (1b) Total Fatal Crashes

		FATAL CRASHES											
				Both	No Alcohol								
		Only	Only	Alcohol	&								
		Alcohol	Drugs	& Drugs	No Drugs								
	Total	Involved	Involved	Involved	Involved								
Total Fatal	0	0	0	0	0								
Per 10M Vehicle Miles	0.00	0.00	0.00	0.00	0.00								
Per 100 Miles of Road	0.00	0.00	0.00	0.00	0.00								
Per 10K Population	0.00	0.00	0.00	0.00	0.00								

		PERSONS KILLED											
				Both	No Alcohol								
		Only	Only	Alcohol	&								
		Alcohol	Drugs	& Drugs	No Drugs								
	Total	Involved	Involved	Involved	Involved								
Total Fatal	0	0	0	0	0								
Per 10M Vehicle Miles	0.00	0.00	0.00	0.00	0.00								
Per 100 Miles of Road	0.00	0.00	0.00	0.00	0.00								
Per 10K Population	0.00	0.00	0.00	0.00	0.00								

# 625i (1c) Total Property Damage (PD) Crashes

		PROPERT	Y DAMAGE C	RASHES		
				Both	No Alcohol &	
		Only	Only	Alcohol		
		Alcohol	Drugs	& Drugs	No Drugs	
	Total	Involved	Involved	Involved	Involved	
Total Property Damage	261	10	1	0	250	
Per 10M Vehicle Miles	23.20	0.89	0.09	0.00	22.22	
Per 100 Miles of Road	37.13	1.42	0.14	0.00	35.56	
Per 10K Population	279.80	10.72	1.07	0.00	268.01	

		Persons	*Convictions
	Description and Charge Code	Arrested	of Residents
625 (1)(a),(b),(c)	OUIL (8027, 8028, 8031, 8032, 8041, 8042, 8044)	40	22
625 (3)	IMPAIRED (8033, 8043)	1	9
625 (4)	DRUG OR ALC. DEATH CRASH (8039, 8046)	0	0
625 (5)	OUIL INJURY CRASH (8047)	0	0
625 (6)	UNDER 21 .02 & OVER (8050)	0	0
625 (7)	CHILD ENDANGERMENT (8030)	0	1
625 (8)	OWPD (8029)	0	0
625m	CDL DRIVER .04 & OVER (8048)	0	0
	TOTAL	41	32

	ARRESTS									
	Males	Females	Total							
TOTAL	36	5	41							
Per 10M Vehicle Miles	3.20	0.44	3.64							
Per 100 Miles of Road	5.12	0.71	5.83							
Per 10K Population	38.59	5.36	43.95							

<sup>\*</sup>Not related to county of arrest. Felonies may be from prior year arrests.

Date Run: Page:

4/28/2021 61

# **MONTMORENCY**

Arresting Agency	Instrument Number	Breath Test Totals	.00	<u>.0107</u>	<u>.0809</u>	<u>.1016</u>	<u>.1799</u>	Blood Test Totals	<u>.00</u> .0	0107	.0809	<u>.1016</u>	<u>.1799</u>	Refused	<u>Total</u>
MSP ALPENA	04074	1	0	0	0	1	0	0	0	0	0	0	0	1	2
MI DNR LAW ENFORCEMENT	33998	6	0	0	0	2	4	2	1	0	0	0	1	1	9
SO MONTMORENCY	60160	23	0	3	2	12	6	4	2	0	0	1	1	3	30
Totals:		30	0	3	2	15	10	6	3	0	0	1	2	5	41
Percent Totals:		73.17%						14.63%						12.20%	

2020 Michigan Annual Drunk Driving Audit	Muskegon	(County #61)
Pursuant to MCL 257.625	Miles of Road in This County (2019):	1,736
Data on file as of 04/26/2021	Vehicle Miles Traveled (2019):	1,541,097,581
	County Population (2019)	173 566

	INJURY CRASHES									
		В								
		Only	Only	Alcohol	&					
		Alcohol Drugs & Drugs		No Drugs						
	Total	Involved	Involved	Involved	Involved					
Total Injury	738	55	18	18	647					
Per 10M Vehicle Miles	4.79	0.36	0.12	0.12	4.20					
Per 100 Miles of Road	42.51	3.17	1.04	1.04	37.27					
Per 10K Population	42.52	3.17	1.04	1.04	37.28					

	PERSONS INJURED									
		Both No Alcoh								
		Only	Only	Alcohol	&					
		Alcohol	Drugs	& Drugs	No Drugs					
	Total	Involved	Involved	Involved	Involved					
Total Injury	1,025	74	32	30	889					
Per 10M Vehicle Miles	6.65	0.48	0.21	0.19	5.77					
Per 100 Miles of Road	59.04	4.26	1.84	1.73	51.21					
Per 10K Population	59.06	4.26	1.84	1.73	51.22					

## 625i (1b) Total Fatal Crashes

ozor (15) Total Fatta Orașilos									
	FATAL CRASHES								
	Both N								
	Only	Only	Alcohol	&					
	Alcohol	Drugs	& Drugs	No Drugs					
Total	Involved	Involved	Involved	Involved					
23	3	3	7	10					
0.15	0.02	0.02	0.05	0.06					
1.32	0.17	0.17	0.40	0.58					
1.33	0.17	0.17	0.40	0.58					
	Total 23 0.15 1.32	Only   Alcohol   Involved   23   3   0.15   0.02   1.32   0.17	FATAL CRASHE	FATAL CRASHES   Both					

	PERSONS KILLED									
		Both No Alc								
		Only	Only	Alcohol	&					
		Alcohol	Drugs	& Drugs	No Drugs					
	Total	Involved	Involved	Involved	Involved					
Total Fatal	23	3	3	7	10					
Per 10M Vehicle Miles	0.15	0.02	0.02	0.05	0.06					
Per 100 Miles of Road	1.32	0.17	0.17	0.40	0.58					
Per 10K Population	1.33	0.17	0.17	0.40	0.58					

# 625i (1c) Total Property Damage (PD) Crashes

	PROPERTY DAMAGE CRASHES									
·				Both	No Alcohol					
		Only	Only	Alcohol	&					
	Alcohol Drugs & I		& Drugs	No Drugs						
	Total	Involved	Involved	Involved	Involved					
Total Property Damage	3,481	96	25	9	3,351					
Per 10M Vehicle Miles	22.59	0.62	0.16	0.06	21.74					
Per 100 Miles of Road	200.51	5.53	1.44	0.52	193.02					
Per 10K Population	200.56	5.53	1.44	0.52	193.07					

		Persons	*Convictions
	Description and Charge Code	Arrested	of Residents
625 (1)(a),(b),(c)	OUIL (8027, 8028, 8031, 8032, 8041, 8042, 8044)	514	360
625 (3)	IMPAIRED (8033, 8043)	21	163
625 (4)	DRUG OR ALC. DEATH CRASH (8039, 8046)	0	0
625 (5)	OUIL INJURY CRASH (8047)	1	2
625 (6)	UNDER 21 .02 & OVER (8050)	5	12
625 (7)	CHILD ENDANGERMENT (8030)	2	5
625 (8)	OWPD (8029)	6	4
625m	CDL DRIVER .04 & OVER (8048)	0	0
	TOTAL	549	546

	ARRESTS						
	Males	Females	Total				
TOTAL	390	159	549				
Per 10M Vehicle Miles	2.53	1.03	3.56				
Per 100 Miles of Road	22.46	9.16	31.62				
Per 10K Population	22.47	9.16	31.63				

<sup>\*</sup>Not related to county of arrest. Felonies may be from prior year arrests.

Date Run: Page: 4/28/2021 62

# **MUSKEGON**

Arresting Agency	Instrument Number	Breath Test Totals	.00	<u>.0107</u>	.0809	<u>.1016</u>	<u>.1799</u>	Blood Test Totals	<u>.00</u> .	0107	.0809	<u>.1016</u>	.1799	Refused	<u>Total</u>
MSP UNDERWATER RECOVER	RY 33001	1	0	0	0	0	1	0	0	0	0	0	0	0	1
MSP ROCKFORD	41061	64	4	3	4	33	20	36	19	2	0	5	10	7	107
SO MUSKEGON CO	61161	51	4	1	5	18	23	27	22	0	0	3	2	20	98
PD FRUITPORT	61412	18	0	0	0	13	5	10	7	0	0	1	2	1	29
PD MONTAGUE	61591	3	0	0	0	1	2	0	0	0	0	0	0	0	3
PD MUSKEGON FRONT DESK	61603	87	0	9	1	35	42	66	33	2	1	11	19	38	191
PD MUSKEGON HEIGHTS	61604	2	1	0	0	0	1	13	10	0	0	2	1	4	19
PD MUSKEGON TWP	61605	7	2	0	1	2	2	13	11	0	0	0	2	0	20
PD NORTH MUSKEGON	61622	4	0	0	0	3	1	0	0	0	0	0	0	0	4
PD NORTON SHORES	61625	29	3	1	3	12	10	11	11	0	0	0	0	6	46
PD ROOSEVELT PARK	61710	0	0	0	0	0	0	0	0	0	0	0	0	1	1
PD WHITEHALL	61824	20	0	2	1	11	6	7	7	0	0	0	0	3	30
Totals:		286	14	16	15	128	113	183	120	4	1	22	36	80	549
Percent Totals:		52.09%						33.33%						14.57%	

2020 Michigan Annual Drunk Driving Audit	Newaygo	(County #62)
Pursuant to MCL 257.625	Miles of Road in This County (2019):	1,595
Data on file as of 04/26/2021	Vehicle Miles Traveled (2019):	379,729,888
	County Population (2019):	48.980

	INJURY CRASHES									
		Bo								
		Only	Only	Alcohol	&					
		Alcohol	Drugs	& Drugs	No Drugs					
	Total	Involved	Involved	Involved	Involved					
Total Injury	218	18	4	5	191					
Per 10M Vehicle Miles	5.74	0.47	0.11	0.13	5.03					
Per 100 Miles of Road	13.67	1.13	0.25	0.31	11.97					
Per 10K Population	44.51	3.67	0.82	1.02	39.00					

	PERSONS INJURED										
		Both No Alcoho									
		Only	Only	Alcohol	&						
		Alcohol	Drugs	& Drugs	No Drugs						
	Total	Involved	Involved	Involved	Involved						
Total Injury	305	21	6	9	269						
Per 10M Vehicle Miles	8.03	0.55	0.16	0.24	7.08						
Per 100 Miles of Road	19.12	1.32	0.38	0.56	16.86						
Per 10K Population	62.27	4.29	1.22	1.84	54.92						

#### 625i (1b) Total Fatal Crashes

ozor (1b) Total Fatal Grasiles										
		FATAL CRASHES								
				Both	No Alcohol					
		Only	Only	Alcohol	&					
		Alcohol	Drugs	& Drugs	No Drugs					
	Total	Involved	Involved	Involved	Involved					
Total Fatal	13	4	2	2	5					
Per 10M Vehicle Miles	0.34	0.11	0.05	0.05	0.13					
Per 100 Miles of Road	0.81	0.25	0.13	0.13	0.31					
Per 10K Population	2.65	0.82	0.41	0.41	1.02					

		PERSONS KILLED							
		Both No Alcohol							
		Only	Only	Alcohol	&				
		Alcohol	Drugs	& Drugs	No Drugs				
	Total	Involved	Involved	Involved	Involved				
Total Fatal	16	5	2	2	7				
Per 10M Vehicle Miles	0.42	0.13	0.05	0.05	0.18				
Per 100 Miles of Road	1.00	0.31	0.13	0.13	0.44				
Per 10K Population	3.27	1.02	0.41	0.41	1.43				

# 625i (1c) Total Property Damage (PD) Crashes

		PROPERTY DAMAGE CRASHES							
		Both							
		Only	Only	Alcohol	&				
		Alcohol	Drugs	& Drugs	No Drugs				
	Total	Involved	Involved	Involved	Involved				
Total Property Damage	1,269	31	3	7	1,228				
Per 10M Vehicle Miles	33.42	0.82	0.08	0.18	32.34				
Per 100 Miles of Road	79.55	1.94	0.19	0.44	76.98				
Per 10K Population	259.09	6.33	0.61	1.43	250.71				

		Persons	*Convictions
	Description and Charge Code	Arrested	of Residents
625 (1)(a),(b),(c)	OUIL (8027, 8028, 8031, 8032, 8041, 8042, 8044)	211	85
625 (3)	IMPAIRED (8033, 8043)	4	69
625 (4)	DRUG OR ALC. DEATH CRASH (8039, 8046)	1	1
625 (5)	OUIL INJURY CRASH (8047)	0	2
625 (6)	UNDER 21 .02 & OVER (8050)	1	3
625 (7)	CHILD ENDANGERMENT (8030)	1	1
625 (8)	OWPD (8029)	3	1
625m	CDL DRIVER .04 & OVER (8048)	0	0
	TOTAL	221	162

	ARRESTS						
·	Males	Females	Total				
TOTAL	169	52	221				
Per 10M Vehicle Miles	4.45	1.37	5.82				
Per 100 Miles of Road	10.59	3.26	13.85				
Per 10K Population	34.50	10.62	45.12				

<sup>\*</sup>Not related to county of arrest. Felonies may be from prior year arrests.

Date Run: Page:

4/28/2021 63

**NEWAYGO** 

Arresting Agency	Instrument Number	Breath Test Totals	<u>.00</u>	.0107	.0809	<u>.1016</u>	.1799	Blood Test Totals	<u>.00</u> .00	0107	.0809	<u>.1016</u>	.1799	Refused	<u>Total</u>
MI DNR LAW ENFORCEMENT	33998	1	0	0	0	0	1	0	0	0	0	0	0	0	1
SO NEWAYGO SO	62162	28	2	1	4	17	4	65	16	0	0	20	29	17	110
PD GRANT	62438	5	0	2	0	2	1	7	6	0	0	0	1	1	13
PD NEWAYGO	62616	2	0	0	0	1	1	8	8	0	0	0	0	2	12
PD WHITE CLOUD	62820	1	0	0	0	1	0	4	1	0	0	3	0	0	5
PD FREMONT	62842	0	0	0	0	0	0	23	22	0	0	0	1	5	28
MSP HART	64066	23	0	2	6	10	5	24	5	0	2	3	14	5	52
Totals:		60	2	5	10	31	12	131	58	0	2	26	45	30	221
Percent Totals:		27.15%						59.28%						13.57%	

2020 Michigan Annual Drunk Driving Audit	Oakland	(County #63)
Pursuant to MCL 257.625	Miles of Road in This County (2019):	5,811
Data on file as of 04/26/2021	Vehicle Miles Traveled (2019):	13,083,863,205
	County Population (2019):	1,257,584

	INJURY CRASHES								
				Both	No Alcohol				
		Only	Only	Alcohol	&				
		Alcohol	Drugs	& Drugs	No Drugs				
	Total	Involved	Involved	Involved	Involved				
Total Injury	4,962	296	62	60	4,544				
Per 10M Vehicle Miles	3.79	0.23	0.05	0.05	3.47				
Per 100 Miles of Road	85.40	5.09	1.07	1.03	78.20				
Per 10K Population	39.46	2.35	0.49	0.48	36.13				

		PERSONS INJURED							
		PEI	KOUNO INJUK	ED					
		Both No Ald							
		Only	Only	Alcohol	&				
		Alcohol	Drugs	& Drugs	No Drugs				
	Total	Involved	Involved	Involved	Involved				
Total Injury	6,563	404	87	89	5,983				
Per 10M Vehicle Miles	5.02	0.31	0.07	0.07	4.57				
Per 100 Miles of Road	112.95	6.95	1.50	1.53	102.97				
Per 10K Population	52.19	3.21	0.69	0.71	47.58				

#### 625i (1b) Total Fatal Crashes

ozor (15) Total Fatal Grashes										
		FATAL CRASHES								
				Both	No Alcohol					
		Only	Only	Alcohol	&					
		Alcohol	Drugs	& Drugs	No Drugs					
	Total	Involved	Involved	Involved	Involved					
Total Fatal	55	13	1	5	36					
Per 10M Vehicle Miles	0.04	0.01	0.00	0.00	0.03					
Per 100 Miles of Road	0.95	0.22	0.02	0.09	0.62					
Per 10K Population	0.44	0.10	0.01	0.04	0.29					

		PERSONS KILLED							
		Both No Alco							
		Only	Only	Alcohol	&				
		Alcohol	Drugs	& Drugs	No Drugs				
	Total	Involved	Involved	Involved	Involved				
Total Fatal	62	14	2	6	40				
Per 10M Vehicle Miles	0.05	0.01	0.00	0.00	0.03				
Per 100 Miles of Road	1.07	0.24	0.03	0.10	0.69				
Per 10K Population	0.49	0.11	0.02	0.05	0.32				

# 625i (1c) Total Property Damage (PD) Crashes

		PROPERTY DAMAGE CRASHES							
·		Both							
		Only	Only	Alcohol	&				
		Alcohol	Drugs	& Drugs	No Drugs				
	Total	Involved	Involved	Involved	Involved				
Total Property Damage	21,299	468	99	73	20,659				
Per 10M Vehicle Miles	16.28	0.36	0.08	0.06	15.79				
Per 100 Miles of Road	366.56	8.05	1.70	1.26	355.54				
Per 10K Population	169.36	3.72	0.79	0.58	164.28				

		Persons	*Convictions
	Description and Charge Code	Arrested	of Residents
625 (1)(a),(b),(c)	OUIL (8027, 8028, 8031, 8032, 8041, 8042, 8044)	3,092	971
625 (3)	IMPAIRED (8033, 8043)	20	900
625 (4)	DRUG OR ALC. DEATH CRASH (8039, 8046)	5	3
625 (5)	OUIL INJURY CRASH (8047)	2	7
625 (6)	UNDER 21 .02 & OVER (8050)	15	10
625 (7)	CHILD ENDANGERMENT (8030)	27	34
625 (8)	OWPD (8029)	24	14
625m	CDL DRIVER .04 & OVER (8048)	0	0
	TOTAL	3,185	1,939

	ARRESTS						
	Males Females Tota						
TOTAL	2,206	979	3,185				
Per 10M Vehicle Miles	1.69	0.75	2.43				
Per 100 Miles of Road	37.97	16.85	54.81				
Per 10K Population	17.54	7.78	25.33				

<sup>\*</sup>Not related to county of arrest. Felonies may be from prior year arrests.

Date Run: Page: 4/28/2021 64

# **OAKLAND**


Arresting Agency	Instrument Number	Breath Test Totals	.00	<u>.0107</u>	.0809	<u>.1016</u>	.1799	Blood Test Totals	<u>.00</u> .	<u>0107</u>	.0809	<u>.1016</u>	.1799	Refused	<u>Total</u>
MSP EMERGENCY SUPPORT T	E 33001	0	0	0	0	0	0	1	0	0	0	0	1	0	1
MSP LAPEER	44038	1	0	0	0	1	0	0	0	0	0	0	0	0	1
MSP METRO NORTH POST	63021	155	13	2	10	78	52	156	79	5	7	28	37	38	349
SO OAKLAND CO	63163	11	1	0	0	8	2	338	261	3	2	23	49	65	414
PD BERKLEY	63251	56	0	1	0	25	30	33	29	0	0	3	1	33	122
PD BEVERLY HILLS DPS	63255	1	0	0	0	0	1	11	11	0	0	0	0	10	22
PD BIRMINGHAM	63259	1	1	0	0	0	0	18	18	0	0	0	0	9	28
PD BLOOMFIELD HILLS	63261	6	0	0	0	2	4	16	16	0	0	0	0	5	27
PD BLOOMFIELD TWP	63262	102	3	1	2	57	39	41	41	0	0	0	0	23	166
PD CLAWSON	63316	3	0	0	0	2	1	29	29	0	0	0	0	11	43
PD CLAWSON BOOKING	63316	0	0	0	0	0	0	8	8	0	0	0	0	3	11
PD FARMINGTON DEPT OF PU	IE 63388	8	0	0	0	4	4	26	5	0	1	6	14	5	39
PD FARMINGTON HILLS	63389	71	3	0	3	30	35	31	30	0	0	1	0	20	122
PD FERNDALE	63394	28	1	0	2	16	9	49	48	0	0	0	1	21	98
PD FRANKLIN-BINGHAM FARM	15 63408	3	0	0	0	2	1	1	1	0	0	0	0	3	7
CT 45TH DIST OAK PARK	63451	0	0	0	0	0	0	0	0	0	0	0	0	1	1
PD HAZEL PARK	63465	81	1	1	4	33	42	28	28	0	0	0	0	44	153
PD HOLLY	63475	5	0	0	0	4	1	0	0	0	0	0	0	0	5
PD HUNTINGTON WOODS	63487	5	1	0	0	1	3	1	0	0	0	0	1	2	8
PD KEEGO HARBOR	63503	0	0	0	0	0	0	10	9	0	1	0	0	4	14
PD LAKE ORION	63516	4	0	0	1	2	1	5	1	1	1	1	1	0	9
PD LATHRUP VILLAGE	63521	4	1	0	0	1	2	4	0	0	0	0	4	1	9
PD MADISON HGTS	63547	65	5	2	2	30	26	18	15	0	0	1	2	12	95
PD MILFORD	63585	29	0	2	1	17	9	15	14	0	0	0	1	4	48
PD NOVI	63627	60	1	1	7	29	22	52	49	0	0	1	2	12	124
PD OAK PARK	63628	38	1	0	3	20	14	27	4	0	0	8	15	22	87
PD ORCHARD LAKE	63636	1	0	0	0	0	1	6	6	0	0	0	0	1	8
PD OXFORD	63646	10	3	0	0	3	4	4	4	0	0	0	0	1	15
PD PLEASANT RIDGE	63671	0	0	0	0	0	0	2	0	0	0	0	2	1	3
PD ROCHESTER	63702	75	0	1	5	40	29	8	8	0	0	0	0	13	96

Note: A small percentage of alcohol-related arrests may not be reported due to inaccurate entry of ORI numbers. This number is less than 1/2 percent.

Date Run: Page: 4/28/2021 65

# **OAKLAND**

Arresting Agency	Instrument Number	Breath Test Totals	.00	.0107	.0809	<u>.1016</u>	.1799	Blood Test Totals	<u>.00</u> .	0107	.0809	<u>.1016</u>	.1799	Refused	<u>Total</u>
PD ROYAL OAK	63714	107	1	0	3	55	48	38	38	0	0	0	0	33	178
PD SOUTH LYON	63748	7	0	0	2	5	0	4	4	0	0	0	0	3	14
PD SOUTHFIELD	63751	25	0	3	0	16	6	35	35	0	0	0	0	32	92
PD TROY	63784	40	0	3	3	17	17	145	135	0	1	4	5	45	230
PD TROY BOOKING	63784	2	0	0	2	0	0	2	2	0	0	0	0	2	6
PD WALLED LAKE	63804	5	2	0	0	1	2	16	16	0	0	0	0	2	23
PD_WATERFORD TWP	63808	81	8	3	2	36	32	56	56	0	0	0	0	38	175
PD WEST BLOOMFIELD TWP	63815	10	1	1	1	4	3	32	6	0	1	13	12	11	53
PD WHITE LAKE TWP	63821	53	1	2	2	24	24	34	16	3	1	5	9	12	99
PD WIXOM	63827	11	2	0	0	3	6	6	4	0	1	0	1	5	22
PD WOLVERINE LAKE	63829	4	0	0	1	2	1	2	2	0	0	0	0	3	9
PD AUBURN HILLS	63851	48	3	1	1	24	19	71	69	1	0	0	1	18	137
PD OAKLAND UNIV	63888	7	0	1	1	3	2	4	4	0	0	0	0	1	12
MSP METRO SOUTH POST	82022	0	0	0	0	0	0	1	0	0	0	0	1	2	3
PD NORTHVILLE	82624	5	0	0	0	4	1	1	1	0	0	0	0	0	6
PD NORTHVILLE TWP	82868	0	0	0	0	0	0	0	0	0	0	0	0	1	1
Totals:		1,228	53	25	58	599	493	1,385	####	13	16	94	160	572	3,185
Percent Totals:		38.56%						43.49%	)					17.96%	



2020 Michigan Annual Drunk Driving Audit	Oceana	(County #64)
Pursuant to MCL 257.625	Miles of Road in This County (2019):	1,238
Data on file as of 04/26/2021	Vehicle Miles Traveled (2019):	364,108,197
	County Population (2019):	26,467

		INJURY CRASHES							
				Both	No Alcohol				
		Only	Only	Alcohol	&				
		Alcohol	Drugs	& Drugs	No Drugs				
	Total	Involved	Involved	Involved	Involved				
Total Injury	118	13	3	1	101				
Per 10M Vehicle Miles	3.24	0.36	0.08	0.03	2.77				
Per 100 Miles of Road	9.53	1.05	0.24	0.08	8.16				
Per 10K Population	44.58	4.91	1.13	0.38	38.16				

	PERSONS INJURED								
		PERSONS INJURED							
		Both No Alcoho							
		Only	Only	Alcohol	&				
		Alcohol	Drugs	& Drugs	No Drugs				
	Total	Involved	Involved	Involved	Involved				
Total Injury	151	17	5	1	128				
Per 10M Vehicle Miles	4.15	0.47	0.14	0.03	3.52				
Per 100 Miles of Road	12.20	1.37	0.40	0.08	10.34				
Per 10K Population	57.05	6.42	1.89	0.38	48.36				

## 625i (1b) Total Fatal Crashes

		FATAL CRASHES							
			Both	No Alcohol					
		Only	Only	Alcohol	&				
		Alcohol	Drugs	& Drugs	No Drugs				
	Total	Involved	Involved	Involved	Involved				
Total Fatal	4	3	0	0	1				
Per 10M Vehicle Miles	0.11	0.08	0.00	0.00	0.03				
Per 100 Miles of Road	0.32	0.24	0.00	0.00	0.08				
Per 10K Population	1.51	1.13	0.00	0.00	0.38				

		PERSONS KILLED							
		Both No Alcohol							
		Only	Only	Alcohol	&				
		Alcohol	Drugs	& Drugs	No Drugs				
	Total	Involved	Involved	Involved	Involved				
Total Fatal	5	4	0	0	1				
Per 10M Vehicle Miles	0.14	0.11	0.00	0.00	0.03				
Per 100 Miles of Road	0.40	0.32	0.00	0.00	0.08				
Per 10K Population	1.89	1.51	0.00	0.00	0.38				

# 625i (1c) Total Property Damage (PD) Crashes

		PROPERTY DAMAGE CRASHES							
			Both	No Alcohol					
		Only	Only	Alcohol	&				
		Alcohol	Drugs	& Drugs	No Drugs				
	Total	Involved	Involved	Involved	Involved				
Total Property Damage	849	18	1	1	829				
Per 10M Vehicle Miles	23.32	0.49	0.03	0.03	22.77				
Per 100 Miles of Road	68.60	1.45	0.08	0.08	66.98				
Per 10K Population	320.78	6.80	0.38	0.38	313.22				

		Persons	*Convictions
	Description and Charge Code	Arrested	of Residents
625 (1)(a),(b),(c)	OUIL (8027, 8028, 8031, 8032, 8041, 8042, 8044)	75	76
625 (3)	IMPAIRED (8033, 8043)	1	27
625 (4)	DRUG OR ALC. DEATH CRASH (8039, 8046)	0	0
625 (5)	OUIL INJURY CRASH (8047)	0	0
625 (6)	UNDER 21 .02 & OVER (8050)	1	1
625 (7)	CHILD ENDANGERMENT (8030)	3	1
625 (8)	OWPD (8029)	0	1
625m	CDL DRIVER .04 & OVER (8048)	0	0
	TOTAL	80	106

	ARRESTS						
·	Males	Total					
TOTAL	60	20	80				
Per 10M Vehicle Miles	1.65	0.55	2.20				
Per 100 Miles of Road	4.85	1.62	6.46				
Per 10K Population	22.67	7.56	30.23				

<sup>\*</sup>Not related to county of arrest. Felonies may be from prior year arrests.

Date Run: Page: 4/28/2021 66

# **OCEANA**

Arresting Agency	Instrument Number	Breath Test Totals	<u>.00</u>	.0107	.0809	<u>.1016</u>	.1799	Blood Test Totals	<u>.00</u> .	0107	.0809	<u>.1016</u>	.1799	Refused	<u>Total</u>
MI DNR LAW ENFORCEMENT	33998	0	0	0	0	0	0	1	1	0	0	0	0	0	1
MSP HART	64066	0	0	0	0	0	0	27	5	2	2	10	8	2	29
SO OCEANA CO	64164	0	0	0	0	0	0	34	3	0	3	11	17	8	42
PD HART	64462	0	0	0	0	0	0	2	2	0	0	0	0	0	2
PD HESPERIA	64469	0	0	0	0	0	0	3	1	1	0	0	1	0	3
PD SHELBY	64739	0	0	0	0	0	0	2	2	0	0	0	0	1	3
Totals:		0	0	0	0	0	0	69	14	3	5	21	26	11	80
Percent Totals:		0.00%						86.25%						13.75%	

2020 Michigan Annual Drunk Driving Audit	Ogemaw	(County #65)
Pursuant to MCL 257.625	Miles of Road in This County (2019):	946
Data on file as of 04/26/2021	Vehicle Miles Traveled (2019):	311,387,792
	County Population (2019):	20,997

	INJURY CRASHES											
			Both	No Alcohol								
		Only	Only	Alcohol	&							
		Alcohol Drugs & Drugs		& Drugs	No Drugs							
	Total	Involved	Involved	Involved	Involved							
Total Injury	98	7	1	1	89							
Per 10M Vehicle Miles	3.15	0.22	0.03	0.03	2.86							
Per 100 Miles of Road	10.36	0.74	0.11	0.11	9.41							
Per 10K Population	46.67	3.33	0.48	0.48	42.39							

	PERSONS INJURED											
		Both No A										
		Only	Only	Alcohol	&							
		Alcohol	Drugs	& Drugs	No Drugs							
	Total	Involved	Involved	Involved	Involved							
Total Injury	128	9	4	1	114							
Per 10M Vehicle Miles	4.11	0.29	0.13	0.03	3.66							
Per 100 Miles of Road	13.53	0.95	0.42	0.11	12.05							
Per 10K Population	60.96	4.29	1.91	0.48	54.29							

#### 625i (1b) Total Fatal Crashes

0231 (1b) Total Fatal Cla	101100												
		FATAL CRASHES											
			Both	No Alcohol									
		Only	Only	Alcohol	&								
		Alcohol	Drugs	& Drugs	No Drugs								
	Total	Involved	Involved	Involved	Involved								
Total Fatal	6	1	1	0	4								
Per 10M Vehicle Miles	0.19	0.03	0.03	0.00	0.13								
Per 100 Miles of Road	0.63	0.11	0.11	0.00	0.42								
Per 10K Population	2.86	0.48	0.48	0.00	1.91								

		PERSONS KILLED												
				Both	No Alcohol									
		Only	Only	Alcohol	&									
		Alcohol	Drugs	& Drugs	No Drugs									
	Total	Involved	Involved	Involved	Involved									
Total Fatal	6	1	1	0	4									
Per 10M Vehicle Miles	0.19	0.03	0.03	0.00	0.13									
Per 100 Miles of Road	0.63	0.11	0.11	0.00	0.42									
Per 10K Population	2.86	0.48	0.48	0.00	1.91									

# 625i (1c) Total Property Damage (PD) Crashes

	PROPERTY DAMAGE CRASHES											
·			Both	No Alcohol								
		Only	Only	Alcohol	&							
		Alcohol	& Drugs	No Drugs								
	Total	Involved	Involved	Involved	Involved							
Total Property Damage	605	8	1	2	594							
Per 10M Vehicle Miles	19.43	0.26	0.03	0.06	19.08							
Per 100 Miles of Road	63.96	0.85	0.11	0.21	62.80							
Per 10K Population	288.14	3.81	0.48	0.95	282.90							

		Persons	*Convictions
	Description and Charge Code	Arrested	of Residents
625 (1)(a),(b),(c)	OUIL (8027, 8028, 8031, 8032, 8041, 8042, 8044)	37	14
625 (3)	IMPAIRED (8033, 8043)	0	25
625 (4)	DRUG OR ALC. DEATH CRASH (8039, 8046)	0	0
625 (5)	OUIL INJURY CRASH (8047)	0	0
625 (6)	UNDER 21 .02 & OVER (8050)	0	0
625 (7)	CHILD ENDANGERMENT (8030)	0	0
625 (8)	OWPD (8029)	1	0
625m	CDL DRIVER .04 & OVER (8048)	0	0
	TOTAL	38	39

	ARRESTS									
	Males	Females	Total							
TOTAL	30	8	38							
Per 10M Vehicle Miles	0.96	0.26	1.22							
Per 100 Miles of Road	3.17	0.85	4.02							
Per 10K Population	14.29	3.81	18.10							

<sup>\*</sup>Not related to county of arrest. Felonies may be from prior year arrests.

Date Run: Page: 4/28/2021 67

# **OGEMAW**

Arresting Agency	Instrument Number	Breath Test Totals	.00	.0107	.0809	<u>.1016</u>	<u>.1799</u>	Blood Test Totals	.00 .0	0107	.0809	<u>.1016</u>	<u>.1799</u>	Refused	<u>Total</u>
MI DNR LAW ENFORCEMENT	33998	2	0	0	0	0	2	0	0	0	0	0	0	0	2
MSP WEST BRANCH	65036	8	1	0	1	2	4	9	5	0	0	1	3	3	20
SO OGEMAW CO	65165	7	1	0	0	5	1	2	2	0	0	0	0	0	9
PD ROSE CITY	65712	0	0	0	0	0	0	1	1	0	0	0	0	0	1
PD WEST BRANCH	65816	3	0	0	0	2	1	3	2	0	0	0	1	0	6
Totals:		20	2	0	1	9	8	15	10	0	0	1	4	3	38
Percent Totals:		52.63%						39.47%						7.89%	

2020 Michigan Annual Drunk Driving Audit	Ontonagon	(County #66)
Pursuant to MCL 257.625	Miles of Road in This County (2019):	857
Data on file as of 04/26/2021	Vehicle Miles Traveled (2019):	115,131,906
	County Population (2019):	5.720

	INJURY CRASHES										
		Both N									
		Only	Only	Alcohol	&						
		Alcohol	Drugs & Drugs		No Drugs						
	Total	Involved	Involved	Involved	Involved						
Total Injury	24	4	0	1	19						
Per 10M Vehicle Miles	2.08	0.35	0.00	0.09	1.65						
Per 100 Miles of Road	2.80	0.47	0.00	0.12	2.22						
Per 10K Population	41.96	6.99	0.00	1.75	33.22						

		PERSONS INJURED								
		Both No.								
		Only	Only	Alcohol	&					
		Alcohol	Drugs	& Drugs	No Drugs					
	Total	Involved	Involved	Involved	Involved					
Total Injury	30	4	0	1	25					
Per 10M Vehicle Miles	2.61	0.35	0.00	0.09	2.17					
Per 100 Miles of Road	3.50	0.47	0.00	0.12	2.92					
Per 10K Population	52.45	6.99	0.00	1.75	43.71					

#### 625i (1b) Total Fatal Crashes

6251 (1D) Total Fatal Crasnes											
		FATAL CRASHES									
•				Both	No Alcohol						
		Only	Only	Alcohol	&						
	Alcohol Drugs & Dr		& Drugs	No Drugs							
	Total	Involved	Involved	Involved	Involved						
Total Fatal	0	0	0	0	0						
Per 10M Vehicle Miles	0.00	0.00	0.00	0.00	0.00						
Per 100 Miles of Road	0.00	0.00	0.00	0.00	0.00						
Per 10K Population	0.00	0.00	0.00	0.00	0.00						

		PERSONS KILLED									
				Both	No Alcohol						
		Only	Only	Alcohol	&						
		Alcohol	Drugs & Drugs		No Drugs						
	Total	Involved	Involved	Involved	Involved						
Total Fatal	0	0	0	0	0						
Per 10M Vehicle Miles	0.00	0.00	0.00	0.00	0.00						
Per 100 Miles of Road	0.00	0.00	0.00	0.00	0.00						
Per 10K Population	0.00	0.00	0.00	0.00	0.00						

## 625i (1c) Total Property Damage (PD) Crashes

	PROPERTY DAMAGE CRASHES									
				Both	No Alcohol					
		Only	Only	Alcohol	&					
	Alcohol Drugs 8		& Drugs	No Drugs						
	Total	Involved	Involved	Involved	Involved					
Total Property Damage	234	3	0	0	231					
Per 10M Vehicle Miles	20.32	0.26	0.00	0.00	20.06					
Per 100 Miles of Road	27.32	0.35	0.00	0.00	26.97					
Per 10K Population	409.09	5.24	0.00	0.00	403.85					

		Persons	*Convictions
	Description and Charge Code	Arrested	of Residents
625 (1)(a),(b),(c)	OUIL (8027, 8028, 8031, 8032, 8041, 8042, 8044)	14	13
625 (3)	IMPAIRED (8033, 8043)	0	11
625 (4)	DRUG OR ALC. DEATH CRASH (8039, 8046)	0	0
625 (5)	OUIL INJURY CRASH (8047)	0	0
625 (6)	UNDER 21 .02 & OVER (8050)	0	0
625 (7)	CHILD ENDANGERMENT (8030)	0	0
625 (8)	OWPD (8029)	0	0
625m	CDL DRIVER .04 & OVER (8048)	0	0
	TOTAL	14	24

	ARRESTS						
	Males Females Total						
TOTAL	11	3	14				
Per 10M Vehicle Miles	0.96	0.26	1.22				
Per 100 Miles of Road	1.28	0.35	1.63				
Per 10K Population	19.23	5.24	24.48				

<sup>\*</sup>Not related to county of arrest. Felonies may be from prior year arrests.

Date Run: Page:

4/28/2021

8/2021 68

## **ONTONAGON**

Arresting Agency	Instrument Number	Breath Test Totals	.00	<u>.0107</u>	<u>.0809</u>	<u>.1016</u>	<u>.1799</u>	Blood Test Totals	<u>.00</u> .0	0107	.0809	<u>.1016</u>	<u>.1799</u>	Refused	<u>Total</u>
MSP WAKEFIELD	27087	3	0	0	0	2	1	8	0	0	0	3	5	1	12
MI DNR LAW ENFORCEMENT	33998	0	0	0	0	0	0	1	1	0	0	0	0	0	1
SO ONTONAGON CO	66166	0	0	0	0	0	0	1	0	0	0	1	0	0	1
Totals:		3	0	0	0	2	1	10	1	0	0	4	5	1	14
Percent Totals:		21.43%						71.43%						7.14%	

2020 Michigan Annual Drunk Driving Audit	Osceola	(County #67)
Pursuant to MCL 257.625	Miles of Road in This County (2019):	1,070
Data on file as of 04/26/2021	Vehicle Miles Traveled (2019):	409,426,986
	County Population (2019):	23,460

` '											
	INJURY CRASHES										
				Both	No Alcohol						
		Only Only Alcohol		Alcohol	&						
		Alcohol	Drugs	& Drugs	No Drugs						
	Total	Involved	Involved	Involved	Involved						
Total Injury	106	7	2	1	96						
Per 10M Vehicle Miles	2.59	0.17	0.05	0.02	2.34						
Per 100 Miles of Road	9.91	0.65	0.19	0.09	8.98						
Per 10K Population	45.18	2.98	0.85	0.43	40.92						

	PERSONS INJURED								
		Both No							
		Only	Only	Alcohol	&				
		Alcohol	Drugs	& Drugs	No Drugs				
	Total	Involved	Involved	Involved	Involved				
Total Injury	147	10	3	2	132				
Per 10M Vehicle Miles	3.59	0.24	0.07	0.05	3.22				
Per 100 Miles of Road	13.74	0.93	0.28	0.19	12.34				
Per 10K Population	62.66	4.26	1.28	0.85	56.27				

#### 625i (1b) Total Fatal Crashes

6251 (1b) Total Fatal Crasnes										
		FATAL CRASHES								
				Both	No Alcohol					
		Only	Only	Alcohol	&					
		Alcohol	Drugs	& Drugs	No Drugs					
	Total	Involved	Involved	Involved	Involved					
Total Fatal	13	4	2	2	5					
Per 10M Vehicle Miles	0.32	0.10	0.05	0.05	0.12					
Per 100 Miles of Road	1.22	0.37	0.19	0.19	0.47					
Per 10K Population	5.54	1.71	0.85	0.85	2.13					

		PERSONS KILLED								
				Both	No Alcohol					
		Only	Only	Alcohol	&					
		Alcohol	Drugs	& Drugs	No Drugs					
	Total	Involved	Involved	Involved	Involved					
Total Fatal	13	4	2	2	5					
Per 10M Vehicle Miles	0.32	0.10	0.05	0.05	0.12					
Per 100 Miles of Road	1.22	0.37	0.19	0.19	0.47					
Per 10K Population	5.54	1.71	0.85	0.85	2.13					

## 625i (1c) Total Property Damage (PD) Crashes

	• , ,									
		PROPERTY DAMAGE CRASHES								
'				Both	No Alcohol					
		Only	Only	Alcohol	&					
		Alcohol	Drugs	& Drugs	No Drugs					
	Total	Involved	Involved	Involved	Involved					
Total Property Damage	925	19	1	1	904					
Per 10M Vehicle Miles	22.59	0.46	0.02	0.02	22.08					
Per 100 Miles of Road	86.48	1.78	0.09	0.09	84.52					
Per 10K Population	394.29	8.10	0.43	0.43	385.34					

		Persons	*Convictions
	Description and Charge Code	Arrested	of Residents
625 (1)(a),(b),(c)	OUIL (8027, 8028, 8031, 8032, 8041, 8042, 8044)	57	16
625 (3)	IMPAIRED (8033, 8043)	2	19
625 (4)	DRUG OR ALC. DEATH CRASH (8039, 8046)	0	1
625 (5)	OUIL INJURY CRASH (8047)	0	0
625 (6)	UNDER 21 .02 & OVER (8050)	1	1
625 (7)	CHILD ENDANGERMENT (8030)	1	1
625 (8)	OWPD (8029)	2	0
625m	CDL DRIVER .04 & OVER (8048)	0	0
	TOTAL	63	38

	ARRESTS						
	Males	Females	Total				
TOTAL	48	15	63				
Per 10M Vehicle Miles	1.17	0.37	1.54				
Per 100 Miles of Road	4.49	1.40	5.89				
Per 10K Population	20.46	6.39	26.85				

<sup>\*</sup>Not related to county of arrest. Felonies may be from prior year arrests.

Date Run: Page:

4/28/2021 69

# **OSCEOLA**

Arresting Agency	Instrument Number	Breath Test <u>Totals</u>	.00	<u>.0107</u>	.0809	<u>.1016</u>	.1799	Blood Test Totals	.00 .	0107	.0809	<u>.1016</u>	<u>.1799</u>	Refused	<u>Total</u>
MSP MT PLEASANT	37063	13	2	2	1	4	4	2	1	0	0	1	0	1	16
SO OSCEOLA	67167	19	1	1	0	10	7	6	5	1	0	0	0	5	30
PD EVART	67385	2	0	0	0	2	0	2	2	0	0	0	0	0	4
PD REED CITY	67694	5	0	0	0	3	2	3	3	0	0	0	0	0	8
MSP GAYLORD REG DISP #1	69073	1	0	0	0	1	0	0	0	0	0	0	0	0	1
MSP CADILLAC	83076	2	0	0	0	2	0	2	0	0	0	1	1	0	4
Totals:		42	3	3	1	22	13	15	11	1	0	2	1	6	63
Percent Totals:		66.67%						23.81%						9.52%	

2020 Michigan Annual Drunk Driving Audit	Oscoda	(County #68)
Pursuant to MCL 257.625	Miles of Road in This County (2019):	926
Data on file as of 04/26/2021	Vehicle Miles Traveled (2019):	91,314,506
	County Population (2019):	8.241

	INJURY CRASHES									
				Both	No Alcohol					
		Only	Only	Alcohol	&					
		Alcohol	Drugs	& Drugs	No Drugs					
	Total	Involved	Involved	Involved	Involved					
Total Injury	31	6	0	0	25					
Per 10M Vehicle Miles	3.39	0.66	0.00	0.00	2.74					
Per 100 Miles of Road	3.35	0.65	0.00	0.00	2.70					
Per 10K Population	37.62	7.28	0.00	0.00	30.34					

		PERSONS INJURED								
				Both	No Alcohol					
		Only	Only	Alcohol	&					
		Alcohol	Drugs	& Drugs	No Drugs					
	Total	Involved	Involved	Involved	Involved					
Total Injury	51	6	0	2	43					
Per 10M Vehicle Miles	5.59	0.66	0.00	0.22	4.71					
Per 100 Miles of Road	5.51	0.65	0.00	0.22	4.65					
Per 10K Population	61.89	7.28	0.00	2.43	52.18					

#### 625i (1b) Total Fatal Crashes

ozor (15) Total Fatal Orașiles										
	FATAL CRASHES									
·				Both	No Alcohol					
		Only	Only	Alcohol	&					
		Alcohol	Drugs	& Drugs	No Drugs					
	Total	Involved	Involved	Involved	Involved					
Total Fatal	4	1	1	1	1					
Per 10M Vehicle Miles	0.44	0.11	0.11	0.11	0.11					
Per 100 Miles of Road	0.43	0.11	0.11	0.11	0.11					
Per 10K Population	4.85	1.21	1.21	1.21	1.21					

		PERSONS KILLED								
				Both	No Alcohol					
		Only	Only	Alcohol	&					
		Alcohol	Drugs	& Drugs	No Drugs					
	Total	Involved	Involved	Involved	Involved					
Total Fatal	5	1	1	1	2					
Per 10M Vehicle Miles	0.55	0.11	0.11	0.11	0.22					
Per 100 Miles of Road	0.54	0.11	0.11	0.11	0.22					
Per 10K Population	6.07	1.21	1.21	1.21	2.43					

## 625i (1c) Total Property Damage (PD) Crashes

PROPERTY DAMAGE CRASHES								
			Both	No Alcohol				
	Only	Only	Alcohol	&				
	Alcohol	Drugs	& Drugs	No Drugs				
Total	Involved	Involved	Involved	Involved				
182	6	1	3	172				
19.93	0.66	0.11	0.33	18.84				
19.66	0.65	0.11	0.32	18.58				
220.85	7.28	1.21	3.64	208.71				
	182 19.93 19.66	Only Alcohol Total Involved 182 6 19.93 0.66 19.66 0.65	Only         Only           Alcohol         Drugs           Total         Involved         Involved           182         6         1           19.93         0.66         0.11           19.66         0.65         0.11	Only         Only         Alcohol           Alcohol         Drugs         & Drugs           Total         Involved         Involved           19.93         0.66         0.11         0.33           19.66         0.65         0.11         0.32				

		Persons	*Convictions
	Description and Charge Code	Arrested	of Residents
625 (1)(a),(b),(c)	OUIL (8027, 8028, 8031, 8032, 8041, 8042, 8044)	40	17
625 (3)	IMPAIRED (8033, 8043)	2	11
625 (4)	DRUG OR ALC. DEATH CRASH (8039, 8046)	0	0
625 (5)	OUIL INJURY CRASH (8047)	0	0
625 (6)	UNDER 21 .02 & OVER (8050)	0	0
625 (7)	CHILD ENDANGERMENT (8030)	0	0
625 (8)	OWPD (8029)	0	1
625m	CDL DRIVER .04 & OVER (8048)	0	0
	TOTAL	42	29

		ARRESTS	
·	Males	Females	Total
TOTAL	35	7	42
Per 10M Vehicle Miles	3.83	0.77	4.60
Per 100 Miles of Road	3.78	0.76	4.54
Per 10K Population	42.47	8.49	50.96

<sup>\*</sup>Not related to county of arrest. Felonies may be from prior year arrests.

Date Run: Page: 4/28/2021 70

# **OSCODA**

Arresting Agency	Instrument Number	Breath Test Totals	.00	<u>.0107</u>	.0809	<u>.1016</u>	.1799 E	Blood Test Totals	.00 .0	0107	.0809	<u>.1016</u>	<u>.1799</u>	Refused	<u>Total</u>
MSP ALPENA	04074	4	0	0	0	3	1	2	2	0	0	0	0	0	6
MI DNR LAW ENFORCEMENT	33998	1	0	0	0	1	0	0	0	0	0	0	0	0	1
SO OSCODA CO	68168	21	0	1	2	10	8	9	6	0	0	0	3	5	35
Totals:		26	0	1	2	14	9	11	8	0	0	0	3	5	42
Percent Totals:		61.90%						26.19%						11.90%	

2020 Michigan Annual Drunk Driving Audit	Otsego	(County #69)
Pursuant to MCL 257.625	Miles of Road in This County (2019):	914
Data on file as of 04/26/2021	Vehicle Miles Traveled (2019):	397,855,486
	County Population (2019):	24,668

		IN	JURY CRASH	ES		
				Both	No Alcohol & No Drugs	
		Only	Only	Alcohol		
		Alcohol	Drugs	& Drugs		
	Total	Involved	Involved	Involved	Involved	
Total Injury	117	7	3	1	106	
Per 10M Vehicle Miles	2.94	0.18	0.08	0.03	2.66	
Per 100 Miles of Road	12.81	0.77	0.33	0.11	11.60	
Per 10K Population	47.43	2.84	1.22	0.41	42.97	

		PEF	RSONS INJUR	ED	
				Both	No Alcohol
		Only	Only	Alcohol	&
		Alcohol	Drugs	& Drugs	No Drugs
	Total	Involved	Involved	Involved	Involved
Total Injury	162	8	3	2	149
Per 10M Vehicle Miles	4.07	0.20	0.08	0.05	3.75
Per 100 Miles of Road	17.73	0.88	0.33	0.22	16.31
Per 10K Population	65.67	3.24	1.22	0.81	60.40

#### 625i (1b) Total Fatal Crashes

OZSI (13) Total Fatal Grasiles													
		FATAL CRASHES											
				Both	No Alcohol &								
		Only	Only	Alcohol									
		Alcohol	Drugs	& Drugs	No Drugs								
	Total	Involved	Involved	Involved	Involved								
Total Fatal	5	2	0	1	2								
Per 10M Vehicle Miles	0.13	0.05	0.00	0.03	0.05								
Per 100 Miles of Road	0.55	0.22	0.00	0.11	0.22								
Per 10K Population	2.03	0.81	0.00	0.41	0.81								
L													

		PERSONS KILLED											
				Both	No Alcohol								
		Only	Only	Alcohol	&								
		Alcohol	Alcohol Drugs & Drugs		No Drugs								
	Total	Involved	Involved	Involved	Involved								
Total Fatal	5	2	0	1	2								
Per 10M Vehicle Miles	0.13	0.05	0.00	0.03	0.05								
Per 100 Miles of Road	0.55	0.22	0.00	0.11	0.22								
Per 10K Population	2.03	0.81	0.00	0.41	0.81								

## 625i (1c) Total Property Damage (PD) Crashes

		PROPERT	TY DAMAGE C	RASHES	
·				Both	No Alcohol
		Only	Only	Alcohol	&
		Alcohol	Drugs	& Drugs	No Drugs
	Total	Involved	Involved	Involved	Involved
Total Property Damage	626	14	1	1	610
Per 10M Vehicle Miles	15.73	0.35	0.03	0.03	15.33
Per 100 Miles of Road	68.52	1.53	0.11	0.11	66.77
Per 10K Population	253.77	5.68	0.41	0.41	247.28

		Persons	*Convictions
	Description and Charge Code	Arrested	of Residents
625 (1)(a),(b),(c)	OUIL (8027, 8028, 8031, 8032, 8041, 8042, 8044)	160	92
625 (3)	IMPAIRED (8033, 8043)	12	54
625 (4)	DRUG OR ALC. DEATH CRASH (8039, 8046)	2	0
625 (5)	OUIL INJURY CRASH (8047)	0	1
625 (6)	UNDER 21 .02 & OVER (8050)	1	0
625 (7)	CHILD ENDANGERMENT (8030)	0	1
625 (8)	OWPD (8029)	0	0
625m	CDL DRIVER .04 & OVER (8048)	0	0
	TOTAL	175	148

		ARRESTS		
•	Males	Females	Total	
TOTAL	124	51	175	
Per 10M Vehicle Miles	3.12	1.28	4.40	
Per 100 Miles of Road	13.57	5.58	19.15	
Per 10K Population	50.27	20.67	70.94	

<sup>\*</sup>Not related to county of arrest. Felonies may be from prior year arrests.

Date Run: Page: 4/28/2021 71

# **OTSEGO**

Arresting Agency	Instrument Number	Breath Test Totals	<u>.00</u>	.0107	.0809	<u>.1016</u>	.1799	Blood Test Totals	<u>.00</u> .0	0107	.0809	<u>.1016</u>	<u>.1799</u>	Refused	<u>Total</u>
MSP 7TH DISTRICT HEADQUAR	R <sup>-</sup> 28070	0	0	0	0	0	0	2	1	0	0	0	1	0	2
MI DNR LAW ENFORCEMENT	33998	1	0	0	0	0	1	0	0	0	0	0	0	0	1
MSP GAYLORD	69073	1	0	0	0	1	0	68	9	3	5	27	24	7	76
MSP GAYLORD REG DISP	69073	0	0	0	0	0	0	4	1	0	0	3	0	0	4
MSP GAYLORD REG DISP #1	69073	0	0	0	0	0	0	6	6	0	0	0	0	2	8
MSP GAYLORD REG DISP #2	69073	0	0	0	0	0	0	1	1	0	0	0	0	0	1
MSP GAYLORD REG DISP #3	69073	0	0	0	0	0	0	2	1	0	1	0	0	0	2
SO OTSEGO CO	69169	11	1	0	0	7	3	38	33	1	0	3	1	0	49
PD GAYLORD	69421	1	0	0	0	0	1	25	16	0	1	5	3	6	32
Totals:		14	1	0	0	8	5	146	68	4	7	38	29	15	175
Percent Totals:		8.00%						83.43%						8.57%	

2020 Michigan Annual Drunk Driving Audit	Ottawa	(County #70)
Pursuant to MCL 257.625	Miles of Road in This County (2019):	2,095
Data on file as of 04/26/2021	Vehicle Miles Traveled (2019):	2,532,886,986
	County Population (2019):	291,830

	INJURY CRASHES								
				Both	No Alcohol				
		Only	Only	Alcohol	&				
	Alcohol Drugs & Dr			& Drugs	No Drugs				
	Total	Involved	Involved	Involved	Involved				
Total Injury	1,096	70	12	16	998				
Per 10M Vehicle Miles	4.33	0.28	0.05	0.06	3.94				
Per 100 Miles of Road	52.32	3.34	0.57	0.76	47.64				
Per 10K Population	37.56	2.40	0.41	0.55	34.20				

	PERSONS INJURED									
		Both No Alco								
		Only	Only	Alcohol	&					
		Alcohol	Drugs	& Drugs	No Drugs					
	Total	Involved	Involved	Involved	Involved					
Total Injury	1,503	98	13	25	1,367					
Per 10M Vehicle Miles	5.93	0.39	0.05	0.10	5.40					
Per 100 Miles of Road	71.75	4.68	0.62	1.19	65.26					
Per 10K Population	51.50	3.36	0.45	0.86	46.84					

#### 625i (1b) Total Fatal Crashes

		FATAL CRASHES									
		Both									
		Only	Only	Alcohol	&						
		Alcohol	Drugs	& Drugs	No Drugs						
	Total	Involved	Involved	Involved	Involved						
Total Fatal	14	2	2	0	10						
Per 10M Vehicle Miles	0.06	0.01	0.01	0.00	0.04						
Per 100 Miles of Road	0.67	0.10	0.10	0.00	0.48						
Per 10K Population	0.48	0.07	0.07	0.00	0.34						

	PERSONS KILLED									
		Both No Alco								
		Only	Only	Alcohol	&					
		Alcohol	Drugs	& Drugs	No Drugs					
	Total	Involved	Involved	Involved	Involved					
Total Fatal	15	2	2	0	11					
Per 10M Vehicle Miles	0.06	0.01	0.01	0.00	0.04					
Per 100 Miles of Road	0.72	0.10	0.10	0.00	0.53					
Per 10K Population	0.51	0.07	0.07	0.00	0.38					

## 625i (1c) Total Property Damage (PD) Crashes

	PROPERTY DAMAGE CRASHES								
				Both	No Alcohol				
		Only Only Alcohol		&					
	Alcohol Drugs & Drugs		No Drugs						
	Total	Involved	Involved	Involved	Involved				
Total Property Damage	5,329	129	25	12	5,163				
Per 10M Vehicle Miles	21.04	0.51	0.10	0.05	20.38				
Per 100 Miles of Road	254.39	6.16	1.19	0.57	246.47				
Per 10K Population	182.61	4.42	0.86	0.41	176.92				

		Persons	*Convictions
	Description and Charge Code	Arrested	of Residents
625 (1)(a),(b),(c)	OUIL (8027, 8028, 8031, 8032, 8041, 8042, 8044)	564	379
625 (3)	IMPAIRED (8033, 8043)	0	120
625 (4)	DRUG OR ALC. DEATH CRASH (8039, 8046)	0	2
625 (5)	OUIL INJURY CRASH (8047)	1	2
625 (6)	UNDER 21 .02 & OVER (8050)	8	6
625 (7)	CHILD ENDANGERMENT (8030)	10	12
625 (8)	OWPD (8029)	3	4
625m	CDL DRIVER .04 & OVER (8048)	0	0
	TOTAL	586	525

	ARRESTS							
·	Males	Females	Total					
TOTAL	429	157	586					
Per 10M Vehicle Miles	1.69	0.62	2.31					
Per 100 Miles of Road	20.48	7.49	27.97					
Per 10K Population	14.70	5.38	20.08					

<sup>\*</sup>Not related to county of arrest. Felonies may be from prior year arrests.

Date Run: Page: 4/28/2021 72

# **OTTAWA**

Arresting Agency	Instrument Number	Breath Test Totals	.00	<u>.0107</u>	.0809	<u>.1016</u>	<u>.1799</u>	Blood Test Totals	.00	.0107	.0809	<u>.1016</u>	.1799	Refused	<u>Total</u>
MSP ROCKFORD	41061	1	0	0	0	0	1	3	2	0	0	1	0	0	4
SO OTTAWA CO	70170	30	0	1	3	13	13	288	9	11	16	91	161	62	380
PD GRAND HAVEN	70432	32	0	2	2	23	5	10	4	1	0	3	2	6	48
PD HOLLAND	70474	13	1	0	1	9	2	69	12	1	2	16	38	23	105
PD ZEELAND	70837	1	0	0	0	1	0	26	7	2	0	10	7	5	32
PD GRAND VALLEY STATE U	NIV 70883	2	0	0	0	2	0	12	3	5	0	3	1	2	16
MSP 5TH DISTRICT HEADQU	AR 80050	0	0	0	0	0	0	0	0	0	0	0	0	1	1
Totals:		79	1	3	6	48	21	408	37	20	18	124	209	99	586
Percent Totals:		13.48%						69.62%						16.89%	

2020 Michigan Annual Drunk Driving Audit	Presque Isle	(County #71)
Pursuant to MCL 257.625	Miles of Road in This County (2019):	938
Data on file as of 04/26/2021	Vehicle Miles Traveled (2019):	156,475,439
	County Population (2019):	12.592

	INJURY CRASHES									
		Both No								
		Only	Only	Alcohol	&					
	Alcohol Drugs & Drugs			& Drugs	No Drugs					
	Total	Involved	Involved	Involved	Involved					
Total Injury	38	5	0	1	32					
Per 10M Vehicle Miles	2.43	0.32	0.00	0.06	2.05					
Per 100 Miles of Road	4.05	0.53	0.00	0.11	3.41					
Per 10K Population	30.18	3.97	0.00	0.79	25.41					

	PERSONS INJURED								
		Both No Ald							
		Only	Only	Alcohol	&				
		Alcohol	Drugs	& Drugs	No Drugs				
	Total	Involved	Involved	Involved	Involved				
Total Injury	42	5	1	1	35				
Per 10M Vehicle Miles	2.68	0.32	0.06	0.06	2.24				
Per 100 Miles of Road	4.48	0.53	0.11	0.11	3.73				
Per 10K Population	33.35	3.97	0.79	0.79	27.80				

#### 625i (1b) Total Fatal Crashes

6251 (1b) Total Fatal Crashes									
		FATAL CRASHES							
·			Both	No Alcohol					
		Only	Only	Alcohol	&				
		Alcohol	Drugs	& Drugs	No Drugs				
	Total	Involved	Involved	Involved	Involved				
Total Fatal	2	1	1	0	0				
Per 10M Vehicle Miles	0.13	0.06	0.06	0.00	0.00				
Per 100 Miles of Road	0.21	0.11	0.11	0.00	0.00				
Per 10K Population	1.59	0.79	0.79	0.00	0.00				

		PERSONS KILLED								
		Both N								
		Only	Only	Alcohol	&					
		Alcohol	Drugs	& Drugs	No Drugs					
	Total	Involved	Involved	Involved	Involved					
Total Fatal	2	1	1	0	0					
Per 10M Vehicle Miles	0.13	0.06	0.06	0.00	0.00					
Per 100 Miles of Road	0.21	0.11	0.11	0.00	0.00					
Per 10K Population	1.59	0.79	0.79	0.00	0.00					

## 625i (1c) Total Property Damage (PD) Crashes

	PROPERTY DAMAGE CRASHES							
				Both	No Alcohol			
		Only	Only	Alcohol	&			
		Alcohol	Drugs	& Drugs	No Drugs			
	Total	Involved	Involved	Involved	Involved			
Total Property Damage	448	7	0	3	438			
Per 10M Vehicle Miles	28.63	0.45	0.00	0.19	27.99			
Per 100 Miles of Road	47.76	0.75	0.00	0.32	46.69			
Per 10K Population	355.78	5.56	0.00	2.38	347.84			

		Persons	*Convictions
	Description and Charge Code	Arrested	of Residents
625 (1)(a),(b),(c)	OUIL (8027, 8028, 8031, 8032, 8041, 8042, 8044)	41	15
625 (3)	IMPAIRED (8033, 8043)	0	12
625 (4)	DRUG OR ALC. DEATH CRASH (8039, 8046)	0	1
625 (5)	OUIL INJURY CRASH (8047)	0	0
625 (6)	UNDER 21 .02 & OVER (8050)	0	0
625 (7)	CHILD ENDANGERMENT (8030)	0	1
625 (8)	OWPD (8029)	0	0
625m	CDL DRIVER .04 & OVER (8048)	0	0
	TOTAL	41	29

	ARRESTS						
	Males	Females	Total				
TOTAL	24	17	41				
Per 10M Vehicle Miles	1.53	1.09	2.62				
Per 100 Miles of Road	2.56	1.81	4.37				
Per 10K Population	19.06	13.50	32.56				

<sup>\*</sup>Not related to county of arrest. Felonies may be from prior year arrests.

Date Run: Page: 4/28/2021

73

## PRESQUE ISLE

Arresting Agency	Instrument Number	Breath Test Totals	.00	<u>.0107</u>	.0809	<u>.1016</u>	<u>.1799</u>	Blood Test Totals	<u>.00</u> .0	0107	.0809	<u>.1016</u>	<u>.1799</u>	Refused	<u>Total</u>
MSP ALPENA	04074	4	1	0	0	1	2	3	1	1	1	0	0	1	8
SO PRESQUE ISLE CO SO	71171	20	3	0	2	11	4	7	6	0	0	1	0	2	29
PD ROGERS CITY	71706	4	0	0	0	3	1	0	0	0	0	0	0	0	4
Totals:		28	4	0	2	15	7	10	7	1	1	1	0	3	41
Percent Totals:		68.29%						24.39%						7.32%	

2020 Michigan Annual Drunk Driving Audit	Roscommon	(County #72)
Pursuant to MCL 257.625	Miles of Road in This County (2019):	971
Data on file as of 04/26/2021	Vehicle Miles Traveled (2019):	420,599,893
	County Population (2019):	24 019

		INJURY CRASHES									
		Both No Ald									
		Only	Only	Alcohol	&						
		Alcohol	Drugs	& Drugs	No Drugs						
	Total	Involved	Involved	Involved	Involved						
Total Injury	133	11	4	2	116						
Per 10M Vehicle Miles	3.16	0.26	0.10	0.05	2.76						
Per 100 Miles of Road	13.70	1.13	0.41	0.21	11.95						
Per 10K Population	55.37	4.58	1.67	0.83	48.30						

· ·									
		PERSONS INJURED							
·		Both No Alc							
		Only	Only	Alcohol	&				
		Alcohol	Drugs	& Drugs	No Drugs				
	Total	Involved	Involved	Involved	Involved				
Total Injury	188	19	10	4	155				
Per 10M Vehicle Miles	4.47	0.45	0.24	0.10	3.69				
Per 100 Miles of Road	19.36	1.96	1.03	0.41	15.96				
Per 10K Population	78.27	7.91	4.16	1.67	64.53				

#### 625i (1b) Total Fatal Crashes

oza (15) Total Fatal Orașiles										
		FATAL CRASHES								
				Both	No Alcohol					
		Only	Only	Alcohol	&					
		Alcohol	Drugs	& Drugs	No Drugs					
	Total	Involved	Involved	Involved	Involved					
Total Fatal	4	0	1	2	1					
Per 10M Vehicle Miles	0.10	0.00	0.02	0.05	0.02					
Per 100 Miles of Road	0.41	0.00	0.10	0.21	0.10					
Per 10K Population	1.67	0.00	0.42	0.83	0.42					

	PERSONS KILLED								
		Both No Alcoho							
		Only	Only	Alcohol	&				
		Alcohol	Drugs	& Drugs	No Drugs				
	Total	Involved	Involved	Involved	Involved				
Total Fatal	4	0	1	2	1				
Per 10M Vehicle Miles	0.10	0.00	0.02	0.05	0.02				
Per 100 Miles of Road	0.41	0.00	0.10	0.21	0.10				
Per 10K Population	1.67	0.00	0.42	0.83	0.42				

## 625i (1c) Total Property Damage (PD) Crashes

	PROPERTY DAMAGE CRASHES							
·				Both	No Alcohol			
		Only	Only	Alcohol	&			
		Alcohol	Drugs	& Drugs	No Drugs			
	Total	Involved	Involved	Involved	Involved			
Total Property Damage	536	12	2	0	522			
Per 10M Vehicle Miles	12.74	0.29	0.05	0.00	12.41			
Per 100 Miles of Road	55.20	1.24	0.21	0.00	53.76			
Per 10K Population	223.16	5.00	0.83	0.00	217.33			

		Persons	*Convictions
	Description and Charge Code	Arrested	of Residents
625 (1)(a),(b),(c)	OUIL (8027, 8028, 8031, 8032, 8041, 8042, 8044)	104	28
625 (3)	IMPAIRED (8033, 8043)	7	34
625 (4)	DRUG OR ALC. DEATH CRASH (8039, 8046)	0	0
625 (5)	OUIL INJURY CRASH (8047)	0	0
625 (6)	UNDER 21 .02 & OVER (8050)	2	1
625 (7)	CHILD ENDANGERMENT (8030)	0	2
625 (8)	OWPD (8029)	1	0
625m	CDL DRIVER .04 & OVER (8048)	0	0
	TOTAL	114	65

	ARRESTS								
	Males	Females	Total						
TOTAL	86	28	114						
Per 10M Vehicle Miles	2.04	0.67	2.71						
Per 100 Miles of Road	8.86	2.88	11.74						
Per 10K Population	35.80	11.66	47.46						

<sup>\*</sup>Not related to county of arrest. Felonies may be from prior year arrests.

Date Run: Page: 4/28/2021 74

## **ROSCOMMON**

Arresting Agency	Instrument Number	Breath Test <u>Totals</u>	<u>.00</u>	<u>.0107</u>	.0809	<u>.1016</u>	<u>.1799</u>	Blood Test Totals	.00 .0	0107	.0809	<u>.1016</u>	.1799	Refused	<u>Total</u>
MSP 3RD DISTRICT HEADQUAR	09030	1	0	0	0	0	1	0	0	0	0	0	0	0	1
MI DNR LAW ENFORCEMENT	33998	1	0	0	0	0	1	0	0	0	0	0	0	0	1
MSP HOUGHTON LAKE	72075	23	0	5	2	9	7	11	7	1	0	1	2	8	42
SO ROSCOMMON CO	72172	44	1	3	5	17	18	5	5	0	0	0	0	6	55
PD DENTON TWP	72355	1	0	0	1	0	0	3	3	0	0	0	0	3	7
RICHFIELD TOWNSHIP DPS	72901	6	0	0	0	1	5	0	0	0	0	0	0	0	6
PD GERRISH TWP	72946	2	0	0	0	1	1	0	0	0	0	0	0	0	2
Totals:		78	1	8	8	28	33	19	15	1	0	1	2	17	114
Percent Totals:		68.42%						16.67%						14.91%	

2020 Michigan Annual Drunk Driving Audit	Saginaw	(County #73)
Pursuant to MCL 257.625	Miles of Road in This County (2019):	2,410
Data on file as of 04/26/2021	Vehicle Miles Traveled (2019):	2,153,758,274
	County Population (2019):	190 539

		INJ	IURY CRASHI	S	
				Both	No Alcohol
		Only	Only	Alcohol	&
		Alcohol	Drugs	& Drugs	No Drugs
	Total	Involved	Involved	Involved	Involved
Total Injury	834	68	17	17	732
Per 10M Vehicle Miles	3.87	0.32	0.08	0.08	3.40
Per 100 Miles of Road	34.60	2.82	0.71	0.71	30.37
Per 10K Population	43.77	3.57	0.89	0.89	38.42

		PERSONS INJURED											
		FEI	VOCIAS INSOL	LU									
				Both	No Alcohol								
		Only	Only	Alcohol	&								
		Alcohol	Drugs	& Drugs	No Drugs								
	Total	Involved	Involved	Involved	Involved								
Total Injury	1,249	89	22	28	1,110								
Per 10M Vehicle Miles	5.80	0.41	0.10	0.13	5.15								
Per 100 Miles of Road	51.82	3.69	0.91	1.16	46.05								
Per 10K Population	65.55	4.67	1.15	1.47	58.26								

#### 625i (1b) Total Fatal Crashes

6251 (1b) Total Fatal Grasnes													
		FATAL CRASHES											
,				Both	No Alcohol								
		Only	Only	Alcohol	&								
		Alcohol	Drugs	& Drugs	No Drugs								
	Total	Involved	Involved	Involved	Involved								
Total Fatal	14	1	2	1	10								
Per 10M Vehicle Miles	0.07	0.00	0.01	0.00	0.05								
Per 100 Miles of Road	0.58	0.04	0.08	0.04	0.41								
Per 10K Population	0.73	0.05	0.10	0.05	0.52								

		PERSONS KILLED											
				Both	No Alcohol								
		Only	Only	Alcohol	&								
		Alcohol	Drugs	& Drugs	No Drugs								
	Total	Involved	Involved	Involved	Involved								
Total Fatal	14	1	2	1	10								
Per 10M Vehicle Miles	0.07	0.00	0.01	0.00	0.05								
Per 100 Miles of Road	0.58	0.04	0.08	0.04	0.41								
Per 10K Population	0.73	0.05	0.10	0.05	0.52								

## 625i (1c) Total Property Damage (PD) Crashes

		PROPERT	Y DAMAGE C	RASHES	
,				Both	No Alcohol
		Only	Only	Alcohol	&
		Alcohol	Drugs	& Drugs	No Drugs
	Total	Involved	Involved	Involved	Involved
Total Property Damage	3,950	93	21	20	3,816
Per 10M Vehicle Miles	18.34	0.43	0.10	0.09	17.72
Per 100 Miles of Road	163.87	3.86	0.87	0.83	158.31
Per 10K Population	207.31	4.88	1.10	1.05	200.27

		Persons	*Convictions
	Description and Charge Code	Arrested	of Residents
625 (1)(a),(b),(c)	OUIL (8027, 8028, 8031, 8032, 8041, 8042, 8044)	604	196
625 (3)	IMPAIRED (8033, 8043)	12	224
625 (4)	DRUG OR ALC. DEATH CRASH (8039, 8046)	1	0
625 (5)	OUIL INJURY CRASH (8047)	0	0
625 (6)	UNDER 21 .02 & OVER (8050)	2	2
625 (7)	CHILD ENDANGERMENT (8030)	4	5
625 (8)	OWPD (8029)	11	2
625m	CDL DRIVER .04 & OVER (8048)	0	0
	TOTAL	634	429

	ARRESTS								
	Males	Females	Total						
TOTAL	469	165	634						
Per 10M Vehicle Miles	2.18	0.77	2.94						
Per 100 Miles of Road	19.46	6.85	26.30						
Per 10K Population	24.61	8.66	33.27						

<sup>\*</sup>Not related to county of arrest. Felonies may be from prior year arrests.

Date Run: Page: 4/28/2021 75

# **SAGINAW**

Arresting Agency	Instrument Number	Breath Test Totals	.00	<u>.0107</u>	.0809	<u>.1016</u>	<u>.1799</u>	Blood Test Totals	<u>.00</u> .	<u>0107</u>	.0809	<u>.1016</u>	<u>.1799</u>	Refused	<u>Total</u>
MSP 3RD DISTRICT HEADQU	AR. 09030	34	1	2	4	19	8	64	28	1	4	14	17	15	113
MSP TRI-CITY	09031	29	0	1	1	16	11	45	26	0	0	7	12	16	90
SO SAGINAW CO	73173	6	0	1	0	2	3	122	115	2	2	3	0	13	141
PD BIRCH RUN	73258	0	0	0	0	0	0	3	3	0	0	0	0	3	6
PD CARROLLTON TWP	73288	12	0	0	0	9	3	7	7	0	0	0	0	0	19
PD CHESANING	73311	1	0	0	0	0	1	2	2	0	0	0	0	0	3
PD FRANKENMUTH	73406	2	0	1	0	1	0	0	0	0	0	0	0	0	2
PD RICHLAND TWP	73466	1	0	0	0	0	1	2	2	0	0	0	0	2	5
PD SAGINAW	73717	1	0	0	1	0	0	58	58	0	0	0	0	25	84
PD SAGINAW TWP	73718	10	0	0	0	4	6	47	28	0	0	5	14	12	69
PD SAGINAW VALLEY UNIV	73719	0	0	0	0	0	0	1	0	0	0	1	0	0	1
PD ST CHARLES	73720	1	0	0	0	0	1	1	1	0	0	0	0	0	2
PD TITTABAWASSEE TWP	73778	1	0	0	0	0	1	1	1	0	0	0	0	0	2
PD BUENA VISTA TWP	73856	1	0	0	0	0	1	17	16	0	0	0	1	12	30
PD BRIDGEPORT TWP	73863	0	0	0	0	0	0	11	11	0	0	0	0	1	12
PD THOMAS TWP	73894	27	2	2	3	15	5	19	12	0	0	4	3	6	52
MSP CARO	79039	0	0	0	0	0	0	2	2	0	0	0	0	1	3
Totals:		126	3	7	9	66	41	402	312	3	6	34	47	106	634
Percent Totals:		19.87%						63.41%						16.72%	

2020 Michigan Annual Drunk Driving Audit	Saint Clair	(County #74)
Pursuant to MCL 257.625	Miles of Road in This County (2019):	1,948
Data on file as of 04/26/2021	Vehicle Miles Traveled (2019):	1,518,161,936
	County Population (2019):	159,128

	INJURY CRASHES										
		Both									
		Only	Only	Alcohol	&						
		Alcohol	& Drugs	No Drugs							
	Total	Involved	Involved	Involved	Involved						
Total Injury	623	60	16	9	538						
Per 10M Vehicle Miles	4.10	0.40	0.11	0.06	3.54						
Per 100 Miles of Road	31.97	3.08	0.82	0.46	27.61						
Per 10K Population	39.15	3.77	1.01	0.57	33.81						

	PERSONS INJURED									
		Both No Alcoh								
		Only	Only	Alcohol	&					
		Alcohol	Drugs	& Drugs	No Drugs					
	Total	Involved	Involved	Involved	Involved					
Total Injury	858	84	35	16	723					
Per 10M Vehicle Miles	5.65	0.55	0.23	0.11	4.76					
Per 100 Miles of Road	44.04	4.31	1.80	0.82	37.11					
Per 10K Population	53.92	5.28	2.20	1.01	45.44					

#### 625i (1b) Total Fatal Crashes

	FATAL CRASHES										
	FATAL CRASHES										
				Both	No Alcohol						
		Only Only Alcoho		Alcohol	&						
		Alcohol	& Drugs	No Drugs							
	Total	Involved	Involved	Involved	Involved						
Total Fatal	20	4	9	4	3						
Per 10M Vehicle Miles	0.13	0.03	0.06	0.03	0.02						
Per 100 Miles of Road	1.03	0.21	0.46	0.21	0.15						
Per 10K Population	1.26	0.25	0.57	0.25	0.19						

	PERSONS KILLED								
		Only	Only	Both Alcohol	No Alcohol &				
		Alcohol	Drugs	& Drugs	No Drugs				
	Total	Involved	Involved	Involved	Involved				
Total Fatal	24	4	10	7	3				
Per 10M Vehicle Miles	0.16	0.03	0.07	0.05	0.02				
Per 100 Miles of Road	1.23	0.21	0.51	0.36	0.15				
Per 10K Population	1.51	0.25	0.63	0.44	0.19				

## 625i (1c) Total Property Damage (PD) Crashes

	PROPERTY DAMAGE CRASHES								
·			Both	No Alcohol					
		Only	Only	Alcohol	&				
		& Drugs	No Drugs						
	Total	Involved	Involved	Involved	Involved				
Total Property Damage	2,667	60	18	4	2,585				
Per 10M Vehicle Miles	17.57	0.40	0.12	0.03	17.03				
Per 100 Miles of Road	136.88	3.08	0.92	0.21	132.67				
Per 10K Population	167.60	3.77	1.13	0.25	162.45				

		Persons	*Convictions
	Description and Charge Code	Arrested	of Residents
625 (1)(a),(b),(c)	OUIL (8027, 8028, 8031, 8032, 8041, 8042, 8044)	463	229
625 (3)	IMPAIRED (8033, 8043)	6	164
625 (4)	DRUG OR ALC. DEATH CRASH (8039, 8046)	1	0
625 (5)	OUIL INJURY CRASH (8047)	0	0
625 (6)	UNDER 21 .02 & OVER (8050)	2	2
625 (7)	CHILD ENDANGERMENT (8030)	2	5
625 (8)	OWPD (8029)	3	4
625m	CDL DRIVER .04 & OVER (8048)	0	0
	TOTAL	477	404

	ARRESTS						
	Males	Females	Total				
TOTAL	356	121	477				
Per 10M Vehicle Miles	2.34	0.80	3.14				
Per 100 Miles of Road	18.27	6.21	24.48				
Per 10K Population	22.37	7.60	29.98				

<sup>\*</sup>Not related to county of arrest. Felonies may be from prior year arrests.

Date Run: Page: 4/28/2021 76

# SAINT CLAIR

Arresting Agency	Instrument Number	<u>Breath Test</u> <u>Totals</u>	.00	<u>.0107</u>	.0809	<u>.1016</u>	<u>.1799</u>	Blood Test Totals	.00 .	0107	.0809	<u>.1016</u>	<u>.1799</u>	Refused	<u>Total</u>
MI DNR LAW ENFORCEMENT	33998	0	0	0	0	0	0	1	1	0	0	0	0	0	1
MSP LAPEER	44038	15	1	0	2	3	9	38	15	1	1	9	12	4	57
SO ST CLAIR CO	74174	78	1	0	1	33	43	61	31	1	1	3	25	18	157
PD CAPAC	74286	0	0	0	0	0	0	1	1	0	0	0	0	1	2
PD MARINE CITY	74556	6	0	0	0	2	4	0	0	0	0	0	0	1	7
PD MARYSVILLE	74562	19	1	0	1	9	8	6	6	0	0	0	0	2	27
PD PORT HURON	74676	63	1	2	6	29	25	45	32	0	0	1	12	28	136
PD ST CLAIR	74721	8	0	0	1	3	4	5	5	0	0	0	0	2	15
PD CLAY TWP	74867	48	2	1	3	25	17	14	14	0	0	0	0	13	75
Totals:		237	6	3	14	104	110	171	105	2	2	13	49	69	477
Percent Totals:		49.69%						35.85%						14.47%	

2020 Michigan Annual Drunk Driving Audit	Saint Joseph	(County #75)
Pursuant to MCL 257.625	Miles of Road in This County (2019):	1,300
Data on file as of 04/26/2021	Vehicle Miles Traveled (2019):	495,491,888
	County Population (2019):	60.964

	INJURY CRASHES										
		Both									
		Only	Only	Alcohol	&						
		Alcohol Drugs & Drugs			No Drugs						
	Total	Involved	Involved	Involved	Involved						
Total Injury	235	25	4	5	201						
Per 10M Vehicle Miles	4.74	0.50	0.08	0.10	4.06						
Per 100 Miles of Road	18.08	1.92	0.31	0.38	15.46						
Per 10K Population	38.55	4.10	0.66	0.82	32.97						

	PERSONS INJURED									
		Both No Alcol								
		Only	Only	Alcohol	&					
		Alcohol	Drugs	& Drugs	No Drugs					
	Total	Involved	Involved	Involved	Involved					
Total Injury	315	37	9	6	263					
Per 10M Vehicle Miles	6.36	0.75	0.18	0.12	5.31					
Per 100 Miles of Road	24.24	2.85	0.69	0.46	20.24					
Per 10K Population	51.67	6.07	1.48	0.98	43.14					

#### 625i (1b) Total Fatal Crashes

0231(1b) Total Fatal Glashes										
		FATAL CRASHES								
				Both	No Alcohol					
		Only	Only	Alcohol	&					
		Alcohol	Drugs	& Drugs	No Drugs					
	Total	Involved	Involved	Involved	Involved					
Total Fatal	16	3	3	0	10					
Per 10M Vehicle Miles	0.32	0.06	0.06	0.00	0.20					
Per 100 Miles of Road	1.23	0.23	0.23	0.00	0.77					
Per 10K Population	2.62	0.49	0.49	0.00	1.64					
rei Tok Fopulation	2.02	0.49	0.43	0.00	1.04					

	PERSONS KILLED								
		Both No Alcohol							
		Only	Only	Alcohol	&				
		Alcohol	Drugs	& Drugs	No Drugs				
	Total	Involved	Involved	Involved	Involved				
Total Fatal	17	3	3	0	11				
Per 10M Vehicle Miles	0.34	0.06	0.06	0.00	0.22				
Per 100 Miles of Road	1.31	0.23	0.23	0.00	0.85				
Per 10K Population	2.79	0.49	0.49	0.00	1.80				

## 625i (1c) Total Property Damage (PD) Crashes

	PROPERTY DAMAGE CRASHES							
,		Both						
		Only	Only	Alcohol	&			
		Alcohol	Drugs	& Drugs	No Drugs			
	Total	Involved	Involved	Involved	Involved			
Total Property Damage	1,237	38	4	4	1,191			
Per 10M Vehicle Miles	24.97	0.77	0.08	0.08	24.04			
Per 100 Miles of Road	95.17	2.92	0.31	0.31	91.63			
Per 10K Population	202.91	6.23	0.66	0.66	195.36			

		Persons	*Convictions
	Description and Charge Code	Arrested	of Residents
625 (1)(a),(b),(c)	OUIL (8027, 8028, 8031, 8032, 8041, 8042, 8044)	147	62
625 (3)	IMPAIRED (8033, 8043)	4	56
625 (4)	DRUG OR ALC. DEATH CRASH (8039, 8046)	0	0
625 (5)	OUIL INJURY CRASH (8047)	0	0
625 (6)	UNDER 21 .02 & OVER (8050)	1	1
625 (7)	CHILD ENDANGERMENT (8030)	0	1
625 (8)	OWPD (8029)	2	3
625m	CDL DRIVER .04 & OVER (8048)	0	0
	TOTAL	154	123

	ARRESTS							
	Males Females Total							
TOTAL	116	38	154					
Per 10M Vehicle Miles	2.34	0.77	3.11					
Per 100 Miles of Road	8.92	2.92	11.85					
Per 10K Population	19.03	6.23	25.26					

<sup>\*</sup>Not related to county of arrest. Felonies may be from prior year arrests.

Date Run: Page: 4/28/2021 77

# **SAINT JOSEPH**

Arresting Agency	<u>Instrument</u> <u>Number</u>	Breath Test Totals	.00	<u>.0107</u>	.0809	<u>.1016</u>	<u>.1799</u>	Blood Test Totals	.00 .0	0107	.0809	<u>.1016</u>	<u>.1799</u>	Refused	<u>Total</u>
MSP MARSHALL	13043	16	1	3	1	5	6	11	4	0	0	2	5	5	32
MSP FLINT	25035	0	0	0	0	0	0	1	1	0	0	0	0	0	1
SO ST JOSEPH CO	75175	22	1	2	1	12	6	37	17	2	1	8	9	13	72
PD COLON	75325	0	0	0	0	0	0	2	2	0	0	0	0	0	2
PD CONSTANTINE	75329	0	0	0	0	0	0	6	5	0	0	1	0	0	6
PD STURGIS	75768	16	1	1	1	7	6	6	4	0	0	1	1	4	26
PD THREE RIVERS	75780	2	0	0	0	0	2	6	6	0	0	0	0	1	9
PD WHITE PIGEON	75822	1	0	0	0	1	0	3	3	0	0	0	0	2	6
Totals:		57	3	6	3	25	20	72	42	2	1	12	15	25	154
Percent Totals:		37.01%						46.75%						16.23%	

2020 Michigan Annual Drunk Driving Audit	Sanilac	(County #76)
Pursuant to MCL 257.625	Miles of Road in This County (2019):	2,042
Data on file as of 04/26/2021	Vehicle Miles Traveled (2019):	462,352,857
	County Population (2019):	41 170

	INJURY CRASHES								
				Both	No Alcohol				
		Only	Only	Alcohol	&				
		Alcohol	Drugs	& Drugs	No Drugs				
	Total	Involved	Involved	Involved	Involved				
Total Injury	136	17	1	2	116				
Per 10M Vehicle Miles	2.94	0.37	0.02	0.04	2.51				
Per 100 Miles of Road	6.66	0.83	0.05	0.10	5.68				
Per 10K Population	33.03	4.13	0.24	0.49	28.18				

	PERSONS INJURED								
		Both No Alcoh							
		Only	Only	Alcohol	&				
		Alcohol	Drugs	& Drugs	No Drugs				
	Total	Involved	Involved	Involved	Involved				
Total Injury	181	21	1	4	155				
Per 10M Vehicle Miles	3.91	0.45	0.02	0.09	3.35				
Per 100 Miles of Road	8.86	1.03	0.05	0.20	7.59				
Per 10K Population	43.96	5.10	0.24	0.97	37.65				

#### 625i (1b) Total Fatal Crashes

oza (15) Total Fatal Orașiles										
		FATAL CRASHES								
				Both	No Alcohol					
		Only	Only	Alcohol	&					
		Alcohol	Drugs	& Drugs	No Drugs					
	Total	Involved	Involved	Involved	Involved					
Total Fatal	3	0	0	0	3					
Per 10M Vehicle Miles	0.06	0.00	0.00	0.00	0.06					
Per 100 Miles of Road	0.15	0.00	0.00	0.00	0.15					
Per 10K Population	0.73	0.00	0.00	0.00	0.73					

	PERSONS KILLED								
		Both No Alcoho							
		Only	Only	Alcohol	&				
		Alcohol	Drugs	& Drugs	No Drugs				
	Total	Involved	Involved	Involved	Involved				
Total Fatal	3	0	0	0	3				
Per 10M Vehicle Miles	0.06	0.00	0.00	0.00	0.06				
Per 100 Miles of Road	0.15	0.00	0.00	0.00	0.15				
Per 10K Population	0.73	0.00	0.00	0.00	0.73				

## 625i (1c) Total Property Damage (PD) Crashes

	PROPERTY DAMAGE CRASHES								
·			Both	No Alcohol					
		Only	Only	Alcohol	&				
		Alcohol	Drugs	& Drugs	No Drugs				
	Total	Involved	Involved	Involved	Involved				
Total Property Damage	1,357	10	3	0	1,344				
Per 10M Vehicle Miles	29.35	0.22	0.06	0.00	29.07				
Per 100 Miles of Road	66.45	0.49	0.15	0.00	65.81				
Per 10K Population	329.61	2.43	0.73	0.00	326.45				

		Persons	*Convictions
	Description and Charge Code	Arrested	of Residents
625 (1)(a),(b),(c)	OUIL (8027, 8028, 8031, 8032, 8041, 8042, 8044)	88	44
625 (3)	IMPAIRED (8033, 8043)	1	50
625 (4)	DRUG OR ALC. DEATH CRASH (8039, 8046)	0	0
625 (5)	OUIL INJURY CRASH (8047)	0	0
625 (6)	UNDER 21 .02 & OVER (8050)	0	0
625 (7)	CHILD ENDANGERMENT (8030)	1	0
625 (8)	OWPD (8029)	1	1
625m	CDL DRIVER .04 & OVER (8048)	0	0
	TOTAL	91	95

	ARRESTS										
·	Males	Females	Total								
TOTAL	75	16	91								
Per 10M Vehicle Miles	1.62	0.35	1.97								
Per 100 Miles of Road	3.67	0.78	4.46								
Per 10K Population	18.22	3.89	22.10								

<sup>\*</sup>Not related to county of arrest. Felonies may be from prior year arrests.

Date Run: Page: 4/28/2021

78

# **SANILAC**

Arresting Agency I	<u>nstrument</u> <u>Number</u>	Breath Test Totals	<u>.00</u>	<u>.0107</u>	<u>.0809</u>	<u>.1016</u>	.1799	Blood Test <u>Totals</u>	<u>.00 .</u> 0	0107	.0809	<u>.1016</u>	.1799	Refused	<u>Total</u>
SO SANILAC CO	76176	19	0	0	1	6	12	6	6	0	0	0	0	4	29
PD CROSWELL	76336	4	0	0	0	3	1	0	0	0	0	0	0	0	4
PD LEXINGTON	76530	10	0	0	2	5	3	2	2	0	0	0	0	5	17
PD MARLETTE POLICE DEPART	76558	2	0	0	0	2	0	1	1	0	0	0	0	0	3
PD SANDUSKY	76730	9	0	0	1	5	3	2	2	0	0	0	0	4	15
MSP CARO	79039	14	1	0	1	5	7	6	3	0	0	0	3	3	23
Totals:		58	1	0	5	26	26	17	14	0	0	0	3	16	91
Percent Totals:		63.74%						18.68%						17.58%	

2020 Michigan Annual Drunk Driving Audit	Schoolcraft	(County #77)
Pursuant to MCL 257.625	Miles of Road in This County (2019):	673
Data on file as of 04/26/2021	Vehicle Miles Traveled (2019):	197,064,052
	County Population (2019)	8 094

		INJURY CRASHES										
				Both	No Alcohol							
		Only	Only	Alcohol	&							
		Alcohol	Drugs	& Drugs	No Drugs							
	Total	Involved	Involved	Involved	Involved							
Total Injury	30	3	0	1	26							
Per 10M Vehicle Miles	1.52	0.15	0.00	0.05	1.32							
Per 100 Miles of Road	4.46	0.45	0.00	0.15	3.86							
Per 10K Population	37.06	3.71	0.00	1.24	32.12							

		PEI	ED			
				Both	No Alcohol	
		Only	Only	Alcohol	&	
		Alcohol	Drugs	& Drugs	No Drugs	
	Total	Involved	Involved	Involved	Involved	
Total Injury	37	3	0	1	33	
Per 10M Vehicle Miles	1.88	0.15	0.00	0.05	1.67	
Per 100 Miles of Road	5.50	0.45	0.00	0.15	4.91	
Per 10K Population	45.71	3.71	0.00	1.24	40.77	

#### 625i (1b) Total Fatal Crashes

0231 (1b) Total Fatal Orașiles													
		FATAL CRASHES											
				Both	No Alcohol								
		Only Only Alcohol		Alcohol	&								
		Alcohol	Drugs	& Drugs	No Drugs								
	Total	Involved	Involved	Involved	Involved								
Total Fatal	2	1	0	1	0								
Per 10M Vehicle Miles	0.10	0.05	0.00	0.05	0.00								
Per 100 Miles of Road	0.30	0.15	0.00	0.15	0.00								
Per 10K Population	2.47	1.24	0.00	1.24	0.00								

		PERSONS KILLED											
				Both	No Alcohol								
		Only	Only	Alcohol	&								
		Alcohol	Drugs	& Drugs	No Drugs								
	Total	Involved	Involved	Involved	Involved								
Total Fatal	2	1	0	1	0								
Per 10M Vehicle Miles	0.10	0.05	0.00	0.05	0.00								
Per 100 Miles of Road	0.30	0.15	0.00	0.15	0.00								
Per 10K Population	2.47	1.24	0.00	1.24	0.00								

## 625i (1c) Total Property Damage (PD) Crashes

		PROPERT	Y DAMAGE C	RASHES	
·				Both	No Alcohol
	Only Only Alcohol		Alcohol	&	
		Alcohol	Drugs	gs & Drugs No Dr	
	Total	Involved	Involved	Involved	Involved
Total Property Damage	291	10	0	3	278
Per 10M Vehicle Miles	14.77	0.51	0.00	0.15	14.11
Per 100 Miles of Road	43.26	1.49	0.00	0.45	41.32
Per 10K Population	359.53	12.35	0.00	3.71	343.46

		Persons	*Convictions
	Description and Charge Code	Arrested	of Residents
625 (1)(a),(b),(c)	OUIL (8027, 8028, 8031, 8032, 8041, 8042, 8044)	39	8
625 (3)	IMPAIRED (8033, 8043)	0	10
625 (4)	DRUG OR ALC. DEATH CRASH (8039, 8046)	0	0
625 (5)	OUIL INJURY CRASH (8047)	0	0
625 (6)	UNDER 21 .02 & OVER (8050)	0	0
625 (7)	CHILD ENDANGERMENT (8030)	0	0
625 (8)	OWPD (8029)	1	0
625m	CDL DRIVER .04 & OVER (8048)	0	0
	TOTAL	40	18

	ARRESTS									
	Males	Females	Total							
TOTAL	29	11	40							
Per 10M Vehicle Miles	1.47	0.56	2.03							
Per 100 Miles of Road	4.31	1.64	5.95							
Per 10K Population	35.83	13.59	49.42							

<sup>\*</sup>Not related to county of arrest. Felonies may be from prior year arrests.

Date Run: Page: 4/28/2021 79

# **SCHOOLCRAFT**

Arresting Agency	<u>Instrument</u> <u>Number</u>	<u>Breath Test</u> <u>Totals</u>	<u>.00</u>	<u>.0107</u>	.0809	<u>.1016</u>	<u>.1799</u>	Blood Test Totals	.00 .0	<u>0107</u>	.0809	<u>.1016</u>	<u>.1799</u>	Refused	<u>Total</u>
MSP GLADSTONE	21085	0	0	0	0	0	0	2	1	0	0	0	1	0	2
MI DNR LAW ENFORCEMENT	33998	0	0	0	0	0	0	1	0	0	0	0	1	0	1
MSP MANISTIQUE OUTPOST	77084	0	0	0	0	0	0	18	9	0	1	0	8	5	23
SO SCHOOLCRAFT CO	77177	0	0	0	0	0	0	1	1	0	0	0	0	0	1
PD MANISTIQUE DEPT OF PU	BI 77551	0	0	0	0	0	0	7	7	0	0	0	0	5	12
PD SAULT STE MARIE TRIBAL	DI052	0	0	0	0	0	0	1	0	0	0	1	0	0	1
Totals:		0	0	0	0	0	0	30	18	0	1	1	10	10	40
Percent Totals:		0.00%						75.00%						25.00%	

2020 Michigan Annual Drunk Driving Audit	Shiawassee	(County #78)
Pursuant to MCL 257.625	Miles of Road in This County (2019):	1,350
Data on file as of 04/26/2021	Vehicle Miles Traveled (2019):	850,799,963
	County Population (2019):	68,122

	INJURY CRASHES										
		INJURY CRASHES									
		Both									
		Only	Only	Alcohol	&						
		Alcohol	Drugs	& Drugs	No Drugs						
	Total	Involved	Involved	Involved	Involved						
Total Injury	270	34	5	8	223						
Per 10M Vehicle Miles	3.17	0.40	0.06	0.09	2.62						
Per 100 Miles of Road	20.00	2.52	0.37	0.59	16.52						
Per 10K Population	39.63	4.99	0.73	1.17	32.74						

	PERSONS INJURED									
		Both No Ald								
		Only	Only	Alcohol	&					
		Alcohol	Drugs	& Drugs	No Drugs					
	Total	Involved	Involved	Involved	Involved					
Total Injury	358	42	9	9	298					
Per 10M Vehicle Miles	4.21	0.49	0.11	0.11	3.50					
Per 100 Miles of Road	26.52	3.11	0.67	0.67	22.07					
Per 10K Population	52.55	6.17	1.32	1.32	43.75					

#### 625i (1b) Total Fatal Crashes

0231 (1b) Total Fatal Grasiles											
		FATAL CRASHES									
			Both	No Alcohol							
		Only	Only	Alcohol	&						
		Alcohol	Drugs	& Drugs	No Drugs						
	Total	Involved	Involved	Involved	Involved						
Total Fatal	8	3	2	0	3						
Per 10M Vehicle Miles	0.09	0.04	0.02	0.00	0.04						
Per 100 Miles of Road	0.59	0.22	0.15	0.00	0.22						
Per 10K Population	1.17	0.44	0.29	0.00	0.44						

	PERSONS KILLED									
		Both								
		Only	Only	Alcohol	&					
		Alcohol	Drugs	& Drugs	No Drugs					
	Total	Involved	Involved	Involved	Involved					
Total Fatal	9	3	2	0	4					
Per 10M Vehicle Miles	0.11	0.04	0.02	0.00	0.05					
Per 100 Miles of Road	0.67	0.22	0.15	0.00	0.30					
Per 10K Population	1.32	0.44	0.29	0.00	0.59					

## 625i (1c) Total Property Damage (PD) Crashes

	PROPERTY DAMAGE CRASHES									
				Both	No Alcohol					
		Only	Only	Alcohol	&					
		Alcohol	Drugs	& Drugs	No Drugs					
	Total	Involved	Involved	Involved	Involved					
Total Property Damage	1,652	42	10	3	1,597					
Per 10M Vehicle Miles	19.42	0.49	0.12	0.04	18.77					
Per 100 Miles of Road	122.35	3.11	0.74	0.22	118.28					
Per 10K Population	242.51	6.17	1.47	0.44	234.43					

		Persons	*Convictions
	Description and Charge Code	Arrested	of Residents
625 (1)(a),(b),(c)	OUIL (8027, 8028, 8031, 8032, 8041, 8042, 8044)	156	77
625 (3)	IMPAIRED (8033, 8043)	9	59
625 (4)	DRUG OR ALC. DEATH CRASH (8039, 8046)	0	0
625 (5)	OUIL INJURY CRASH (8047)	0	1
625 (6)	UNDER 21 .02 & OVER (8050)	0	0
625 (7)	CHILD ENDANGERMENT (8030)	1	3
625 (8)	OWPD (8029)	0	2
625m	CDL DRIVER .04 & OVER (8048)	0	0
	TOTAL	166	142

	ARRESTS							
	Males	Females	Total					
TOTAL	128	38	166					
Per 10M Vehicle Miles	1.50	0.45	1.95					
Per 100 Miles of Road	9.48	2.81	12.29					
Per 10K Population	18.79	5.58	24.37					

<sup>\*</sup>Not related to county of arrest. Felonies may be from prior year arrests.

Date Run: Page: 4/28/2021 80

## SHIAWASSEE

Arresting Agency	Instrument Number	Breath Test <u>Totals</u>	.00	<u>.0107</u>	<u>.0809</u>	<u>.1016</u>	<u>.1799</u>	Blood Test Totals	<u>.00</u> .	0107	.0809	<u>.1016</u>	<u>.1799</u>	Refused	<u>Total</u>
MSP 3RD DISTRICT HEADQUA	AR. 09030	0	0	0	0	0	0	0	0	0	0	0	0	1	1
MSP FLINT	25035	1	1	0	0	0	0	71	41	1	0	14	15	15	87
SO SHIAWASSEE	78178	0	0	0	0	0	0	29	14	1	0	6	8	3	32
PD CORUNNA	78335	0	0	0	0	0	0	5	3	0	0	0	2	1	6
PD DURAND	78358	0	0	0	0	0	0	4	4	0	0	0	0	0	4
PD LAINGSBURG	78510	0	0	0	0	0	0	5	5	0	0	0	0	0	5
PD MORRICE	78596	1	1	0	0	0	0	0	0	0	0	0	0	0	1
PD OWOSSO	78645	2	0	0	0	0	2	20	2	0	0	3	15	4	26
PD PERRY	78660	0	0	0	0	0	0	4	4	0	0	0	0	0	4
Totals:		4	2	0	0	0	2	138	73	2	0	23	40	24	166
Percent Totals:		2.41%						83.13%						14.46%	

2020 Michigan Annual Drunk Driving Audit	Tuscola	(County #79)
Pursuant to MCL 257.625	Miles of Road in This County (2019):	1,869
Data on file as of 04/26/2021	Vehicle Miles Traveled (2019):	532,971,648
	County Population (2019):	52.245

· ·											
	INJURY CRASHES										
		Both No Al									
		Only	Only	Alcohol	&						
		Alcohol	Drugs	& Drugs	No Drugs						
	Total	Involved	Involved	Involved	Involved						
Total Injury	220	26	6	12	176						
Per 10M Vehicle Miles	4.13	0.49	0.11	0.23	3.30						
Per 100 Miles of Road	11.77	1.39	0.32	0.64	9.42						
Per 10K Population	42.11	4.98	1.15	2.30	33.69						

		PERSONS INJURED								
		Both N								
		Only	Only	Alcohol	&					
		Alcohol	Drugs	& Drugs	No Drugs					
	Total	Involved	Involved	Involved	Involved					
Total Injury	311	32	9	16	254					
Per 10M Vehicle Miles	5.84	0.60	0.17	0.30	4.77					
Per 100 Miles of Road	16.64	1.71	0.48	0.86	13.59					
Per 10K Population	59.53	6.12	1.72	3.06	48.62					

#### 625i (1b) Total Fatal Crashes

0231 (1b) Total Fatal Grasiles										
		FATAL CRASHES								
				Both	No Alcohol					
		Only	Only	Alcohol	&					
		Alcohol	Drugs	& Drugs	No Drugs					
	Total	Involved	Involved	Involved	Involved					
Total Fatal	12	5	3	2	2					
Per 10M Vehicle Miles	0.23	0.09	0.06	0.04	0.04					
Per 100 Miles of Road	0.64	0.27	0.16	0.11	0.11					
Per 10K Population	2.30	0.96	0.57	0.38	0.38					
Per 10K Population	2.30	0.96	0.57	0.38	0.38					

		PERSONS KILLED								
		Both N								
		Only	Only	Alcohol	&					
		Alcohol	Drugs	& Drugs	No Drugs					
	Total	Involved	Involved	Involved	Involved					
Total Fatal	12	5	3	2	2					
Per 10M Vehicle Miles	0.23	0.09	0.06	0.04	0.04					
Per 100 Miles of Road	0.64	0.27	0.16	0.11	0.11					
Per 10K Population	2.30	0.96	0.57	0.38	0.38					

## 625i (1c) Total Property Damage (PD) Crashes

	PROPERTY DAMAGE CRASHES							
·		Both						
		Only	Only	Alcohol	&			
		Alcohol	Drugs	& Drugs	No Drugs			
	Total	Involved	Involved	Involved	Involved			
Total Property Damage	1,428	37	10	8	1,373			
Per 10M Vehicle Miles	26.79	0.69	0.19	0.15	25.76			
Per 100 Miles of Road	76.41	1.98	0.54	0.43	73.47			
Per 10K Population	273.33	7.08	1.91	1.53	262.80			

		Persons	*Convictions
	Description and Charge Code	Arrested	of Residents
625 (1)(a),(b),(c)	OUIL (8027, 8028, 8031, 8032, 8041, 8042, 8044)	182	79
625 (3)	IMPAIRED (8033, 8043)	5	61
625 (4)	DRUG OR ALC. DEATH CRASH (8039, 8046)	0	0
625 (5)	OUIL INJURY CRASH (8047)	0	1
625 (6)	UNDER 21 .02 & OVER (8050)	0	1
625 (7)	CHILD ENDANGERMENT (8030)	0	6
625 (8)	OWPD (8029)	0	1
625m	CDL DRIVER .04 & OVER (8048)	0	0
	TOTAL	187	149

	ARRESTS					
	Males	Females	Total			
TOTAL	145	42	187			
Per 10M Vehicle Miles	2.72	0.79	3.51			
Per 100 Miles of Road	7.76	2.25	10.01			
Per 10K Population	27.75	8.04	35.79			

<sup>\*</sup>Not related to county of arrest. Felonies may be from prior year arrests.

Date Run: Page:

4/28/2021 81

# **TUSCOLA**

Arresting Agency	Instrument Number	Breath Test Totals	.00	<u>.0107</u>	.0809	<u>.1016</u>	<u>.1799</u>	Blood Test Totals	<u>.00</u> .	.0107	.0809	<u>.1016</u>	<u>.1799</u>	Refused	<u>Total</u>
MSP 3RD DISTRICT HEADQUA	AR. 09030	0	0	0	0	0	0	8	3	0	5	0	0	0	8
MSP TRI-CITY	09031	0	0	0	0	0	0	1	0	0	1	0	0	0	1
MI DNR LAW ENFORCEMENT	33998	1	0	0	0	0	1	1	1	0	0	0	0	0	2
MSP CARO	79039	16	1	0	1	9	5	30	21	0	0	3	6	8	54
SO TUSCOLA CO	79179	15	1	0	1	10	3	43	18	3	2	10	10	24	82
PD CARO	79290	4	0	1	1	2	0	8	8	0	0	0	0	6	18
PD CASS CITY	79296	0	0	0	0	0	0	1	1	0	0	0	0	0	1
PD KINGSTON	79509	0	0	0	0	0	0	3	3	0	0	0	0	1	4
PD REESE	79695	0	0	0	0	0	0	1	1	0	0	0	0	0	1
PD VASSAR	79795	1	1	0	0	0	0	13	9	0	1	2	1	2	16
Totals:		37	3	1	3	21	9	109	65	3	9	15	17	41	187
Percent Totals:		19.79%						58.29%						21.93%	

2020 Michigan Annual Drunk Driving Audit	Van Buren	(County #80)
Pursuant to MCL 257.625	Miles of Road in This County (2019):	1,607
Data on file as of 04/26/2021	Vehicle Miles Traveled (2019):	1,089,468,153
	County Population (2019):	75,677

		INJURY CRASHES									
		Both No Alco									
		Only	Only	Alcohol	&						
		Alcohol	Drugs	& Drugs	No Drugs						
	Total	Involved	Involved	Involved	Involved						
Total Injury	306	34	7	4	261						
Per 10M Vehicle Miles	2.81	0.31	0.06	0.04	2.40						
Per 100 Miles of Road	19.04	2.12	0.44	0.25	16.24						
Per 10K Population	40.44	4.49	0.92	0.53	34.49						

		PERSONS INJURED							
				Both	No Alcohol				
		Only	Only	Alcohol	&				
		Alcohol	Drugs	& Drugs	No Drugs				
	Total	Involved	Involved	Involved	Involved				
Total Injury	419	43	14	7	355				
Per 10M Vehicle Miles	3.85	0.39	0.13	0.06	3.26				
Per 100 Miles of Road	26.07	2.68	0.87	0.44	22.08				
Per 10K Population	55.37	5.68	1.85	0.92	46.91				

#### 625i (1b) Total Fatal Crashes

0231 (1b) Total Fatal Grasiles										
		FATAL CRASHES								
				Both	No Alcohol					
		Only	Only	Alcohol	&					
		Alcohol	Drugs	& Drugs	No Drugs					
	Total	Involved	Involved	Involved	Involved					
Total Fatal	13	1	3	3	6					
Per 10M Vehicle Miles	0.12	0.01	0.03	0.03	0.06					
Per 100 Miles of Road	0.81	0.06	0.19	0.19	0.37					
Per 10K Population	1.72	0.13	0.40	0.40	0.79					

		PERSONS KILLED								
		Both N								
		Only	Only	Alcohol	&					
		Alcohol	Drugs	& Drugs	No Drugs					
	Total	Involved	Involved	Involved	Involved					
Total Fatal	15	1	3	3	8					
Per 10M Vehicle Miles	0.14	0.01	0.03	0.03	0.07					
Per 100 Miles of Road	0.93	0.06	0.19	0.19	0.50					
Per 10K Population	1.98	0.13	0.40	0.40	1.06					

## 625i (1c) Total Property Damage (PD) Crashes

		PROPERTY DAMAGE CRASHES							
·		Both No Ald							
		Only	Only	Alcohol	&				
		Alcohol	Drugs	& Drugs	No Drugs				
	Total	Involved	Involved	Involved	Involved				
Total Property Damage	1,654	58	10	5	1,581				
Per 10M Vehicle Miles	15.18	0.53	0.09	0.05	14.51				
Per 100 Miles of Road	102.90	3.61	0.62	0.31	98.36				
Per 10K Population	218.56	7.66	1.32	0.66	208.91				

		Persons	*Convictions
	Description and Charge Code	Arrested	of Residents
625 (1)(a),(b),(c)	OUIL (8027, 8028, 8031, 8032, 8041, 8042, 8044)	311	119
625 (3)	IMPAIRED (8033, 8043)	2	105
625 (4)	DRUG OR ALC. DEATH CRASH (8039, 8046)	1	1
625 (5)	OUIL INJURY CRASH (8047)	0	0
625 (6)	UNDER 21 .02 & OVER (8050)	3	4
625 (7)	CHILD ENDANGERMENT (8030)	1	4
625 (8)	OWPD (8029)	5	2
625m	CDL DRIVER .04 & OVER (8048)	0	0
	TOTAL	323	235

	ARRESTS									
	Males	Females	Total							
TOTAL	257	66	323							
Per 10M Vehicle Miles	2.36	0.61	2.96							
Per 100 Miles of Road	15.99	4.11	20.09							
Per 10K Population	33.96	8.72	42.68							

<sup>\*</sup>Not related to county of arrest. Felonies may be from prior year arrests.

Date Run: Page: 4/28/2021 82

## **VAN BUREN**

Arresting Agency	Instrument Number	Breath Test Totals	.00	<u>.0107</u>	.0809	<u>.1016</u>	<u>.1799</u> !	Blood Test Totals	<u>.00</u> .0	0107	.0809	<u>.1016</u>	<u>.1799</u>	Refused	<u>Total</u>
MSP IRON MOUNTAIN	22086	1	0	0	1	0	0	0	0	0	0	0	0	0	1
SO JACKSON CO	38138	0	0	0	0	0	0	1	1	0	0	0	0	0	1
PD KALAMAZOO	39499	0	0	0	0	0	0	0	0	0	0	0	0	2	2
SO MONROE CO	58158	0	0	0	0	0	0	1	1	0	0	0	0	0	1
MSP METRO NORTH POST	63021	1	1	0	0	0	0	0	0	0	0	0	0	0	1
MSP GAYLORD REG DISP #3	69073	0	0	0	0	0	0	0	0	0	0	0	0	1	1
MSP 5TH DISTRICT HEADQUAR	R <sup>-</sup> 80050	1	0	0	0	0	1	0	0	0	0	0	0	0	1
MSP PAW PAW	80051	11	0	0	1	4	6	27	15	0	0	5	7	9	47
SO VAN BUREN CO	80180	70	0	2	6	44	18	54	41	0	0	4	9	10	134
PD BANGOR	80231	2	0	0	0	0	2	5	5	0	0	0	0	0	7
PD DECATUR	80345	6	0	1	1	1	3	2	0	0	0	2	0	1	9
PD HARTFORD	80463	1	0	0	0	1	0	2	2	0	0	0	0	0	3
PD LAWTON	80524	7	0	2	1	3	1	3	1	0	0	1	1	1	11
PD MATTAWAN	80564	7	0	0	0	2	5	10	10	0	0	0	0	0	17
PD PAW PAW	80651	18	0	2	2	8	6	7	4	0	0	0	3	5	30
PD SOUTH HAVEN	80747	24	1	1	1	9	12	6	5	1	0	0	0	4	34
PD COVERT TWP	80873	7	0	1	0	4	2	4	3	0	0	0	1	4	15
MSP CADILLAC	83076	1	0	0	0	1	0	0	0	0	0	0	0	0	1
US POKAGON BAND TRIBAL P	D DI009	2	0	0	0	1	1	4	4	0	0	0	0	1	7
Totals:		159	2	9	13	78	57	126	92	1	0	12	21	38	323
Percent Totals:		49.23%						39.01%						11.76%	

2020 Michigan Annual Drunk Driving Audit	Washtenaw	(County #81)
Pursuant to MCL 257.625	Miles of Road in This County (2019):	2,267
Data on file as of 04/26/2021	Vehicle Miles Traveled (2019):	3,953,349,203
	County Population (2019):	367,601

	INJURY CRASHES											
				Both	No Alcohol							
		Only	Only	Alcohol	&							
		Alcohol	Drugs	& Drugs	No Drugs							
	Total	Involved	Involved	Involved	Involved							
Total Injury	1,275	100	21	31	1,123							
Per 10M Vehicle Miles	3.23	0.25	0.05	0.08	2.84							
Per 100 Miles of Road	56.24	4.41	0.93	1.37	49.54							
Per 10K Population	34.68	2.72	0.57	0.84	30.55							

		PERSONS INJURED											
		FEI	VOCINO INJUN	CU	1								
				Both	No Alcohol								
		Only Only Alcohol		Alcohol	&								
		Alcohol	Drugs	& Drugs	No Drugs								
	Total	Involved	Involved	Involved	Involved								
Total Injury	1,649	127	31	47	1,444								
Per 10M Vehicle Miles	4.17	0.32	0.08	0.12	3.65								
Per 100 Miles of Road	72.74	5.60	1.37	2.07	63.70								
Per 10K Population	44.86	3.45	0.84	1.28	39.28								

#### 625i (1b) Total Fatal Crashes

0231 (1b) Total Fatal Grashes													
		FATAL CRASHES											
				Both	No Alcohol								
		Only	Only	Alcohol	&								
		Alcohol	Drugs	& Drugs	No Drugs								
	Total	Involved	Involved	Involved	Involved								
Total Fatal	23	0	6	5	12								
Per 10M Vehicle Miles	0.06	0.00	0.02	0.01	0.03								
Per 100 Miles of Road	1.01	0.00	0.26	0.22	0.53								
Per 10K Population	0.63	0.00	0.16	0.14	0.33								

		PERSONS KILLED											
		Both No Alco											
	Only Only Alcoho		Alcohol	&									
		Alcohol	Drugs	& Drugs	No Drugs								
	Total	Involved	Involved	Involved	Involved								
Total Fatal	26	0	7	7	12								
Per 10M Vehicle Miles	0.07	0.00	0.02	0.02	0.03								
Per 100 Miles of Road	1.15	0.00	0.31	0.31	0.53								
Per 10K Population	0.71	0.00	0.19	0.19	0.33								

## 625i (1c) Total Property Damage (PD) Crashes

		PROPERT	Y DAMAGE C	RASHES		
·				Both	No Alcohol	
		Only	Only	Alcohol	&	
		Alcohol	Drugs	Drugs & Drugs No Dr		
	Total	Involved	Involved	Involved	Involved	
Total Property Damage	5,866	113	30	21	5,702	
Per 10M Vehicle Miles	14.84	0.29	0.08	0.05	14.42	
Per 100 Miles of Road	258.76	4.98	1.32	0.93	251.53	
Per 10K Population	159.58	3.07	0.82	0.57	155.11	

		Persons	*Convictions
	Description and Charge Code	Arrested	of Residents
625 (1)(a),(b),(c)	OUIL (8027, 8028, 8031, 8032, 8041, 8042, 8044)	676	227
625 (3)	IMPAIRED (8033, 8043)	2	265
625 (4)	DRUG OR ALC. DEATH CRASH (8039, 8046)	1	1
625 (5)	OUIL INJURY CRASH (8047)	0	0
625 (6)	UNDER 21 .02 & OVER (8050)	1	4
625 (7)	CHILD ENDANGERMENT (8030)	4	8
625 (8)	OWPD (8029)	3	9
625m	CDL DRIVER .04 & OVER (8048)	0	0
	TOTAL	687	514

		ARRESTS	
	Males	Females	Total
TOTAL	495	192	687
Per 10M Vehicle Miles	1.25	0.49	1.74
Per 100 Miles of Road	21.84	8.47	30.31
Per 10K Population	13.47	5.22	18.69

<sup>\*</sup>Not related to county of arrest. Felonies may be from prior year arrests.

Date Run: Page: 4/28/2021 83

## WASHTENAW

Arresting Agency	Instrument Number	Breath Test Totals	.00	<u>.0107</u>	.0809	<u>.1016</u>	.1799	Blood Test Totals	.00	<u>0107</u>	.0809	<u>.1016</u>	<u>.1799</u>	Refused	<u>Total</u>
MSP BRIGHTON	47012	2	0	0	0	1	1	99	37	0	4	26	32	29	130
MSP MONROE	58028	0	0	0	0	0	0	1	1	0	0	0	0	0	1
SO WASHTENAW CO	81181	4	0	0	1	1	2	128	123	0	0	2	3	31	163
PD ANN ARBOR	81218	63	4	1	10	28	20	21	14	1	0	0	6	15	99
PD CHELSEA	81310	0	0	0	0	0	0	4	0	0	0	0	4	1	5
PD EASTERN MICH UNIV	81366	11	0	0	1	9	1	31	19	0	0	5	7	18	60
PD MILAN	81584	3	0	0	0	2	1	17	17	0	0	0	0	3	23
PD SALINE	81728	9	0	0	1	4	4	3	3	0	0	0	0	4	16
PD YPSILANTI	81836	28	7	0	2	14	5	56	55	0	0	0	1	19	103
UNIV OF MICH DPS AND SECU	R 81903	5	0	0	1	4	0	7	7	0	0	0	0	1	13
PD PITTSFIELD TWP	81906	10	1	1	0	2	6	47	43	0	0	1	3	4	61
PD NORTHFIELD TWP	81964	2	0	0	0	1	1	7	1	0	0	4	2	3	12
MSP METRO SOUTH POST	82022	0	0	0	0	0	0	1	0	0	0	0	1	0	1
Totals:		137	12	2	16	66	41	422	320	1	4	38	59	128	687
Percent Totals:		19.94%						61.43%						18.63%	

2020 Michigan Annual Drunk Driving Audit	Wayne	(County #82)
Pursuant to MCL 257.625	Miles of Road in This County (2019):	7,045
Data on file as of 04/26/2021	Vehicle Miles Traveled (2019):	15,829,408,246
	County Population (2019):	1,749,343

` '					
		IN.	JURY CRASHE	S	
				Both	No Alcohol
		Only	Only	Alcohol	&
		Alcohol	Drugs	& Drugs	No Drugs
	Total	Involved	Involved	Involved	Involved
Total Injury	10,561	444	110	81	9,926
Per 10M Vehicle Miles	6.67	0.28	0.07	0.05	6.27
Per 100 Miles of Road	149.90	6.30	1.56	1.15	140.89
Per 10K Population	60.37	2.54	0.63	0.46	56.74

	PERSONS INJURED												
				Both	No Alcohol								
		Only	Only	Alcohol	&								
		Alcohol	Drugs	& Drugs	No Drugs								
	Total	Involved	Involved	Involved	Involved								
Total Injury	15,051	711	158	132	14,050								
Per 10M Vehicle Miles	9.51	0.45	0.10	0.08	8.88								
Per 100 Miles of Road	213.63	10.09	2.24	1.87	199.42								
Per 10K Population	86.04	4.06	0.90	0.75	80.32								

#### 625i (1b) Total Fatal Crashes

ozor (15) Total Fatal Orașiles													
		F#	TAL CRASHE	s									
				Both	No Alcohol								
		Only	Only	Alcohol	&								
		Alcohol	Drugs	& Drugs	No Drugs								
	Total	Involved	Involved	Involved	Involved								
Total Fatal	234	41	7	12	174								
Per 10M Vehicle Miles	0.15	0.03	0.00	0.01	0.11								
Per 100 Miles of Road	3.32	0.58	0.10	0.17	2.47								
Per 10K Population	1.34	0.23	0.04	0.07	0.99								

		PE	RSONS KILLE	D		
				Both	No Alcohol	
		Only	Only	Alcohol	&	
		Alcohol Drug		& Drugs	No Drugs	
	Total	Involved	Involved	Involved	Involved	
Total Fatal	252	46	7	12	187	
Per 10M Vehicle Miles	0.16	0.03	0.00	0.01	0.12	
Per 100 Miles of Road	3.58	0.65	0.10	0.17	2.65	
Per 10K Population	1.44	0.26	0.04	0.07	1.07	

## 625i (1c) Total Property Damage (PD) Crashes

		PROPERT	Y DAMAGE C	RASHES	
·				Both	No Alcohol
		Only	Only	Alcohol	&
		Alcohol	Drugs	& Drugs	No Drugs
	Total	Involved	Involved	Involved	Involved
Total Property Damage	33,222	701	125	59	32,337
Per 10M Vehicle Miles	20.99	0.44	0.08	0.04	20.43
Per 100 Miles of Road	471.54	9.95	1.77	0.84	458.98
Per 10K Population	189.91	4.01	0.71	0.34	184.85

		Persons	*Convictions
	Description and Charge Code	Arrested	of Residents
625 (1)(a),(b),(c)	OUIL (8027, 8028, 8031, 8032, 8041, 8042, 8044)	3,626	1,100
625 (3)	IMPAIRED (8033, 8043)	29	1,962
625 (4)	DRUG OR ALC. DEATH CRASH (8039, 8046)	9	5
625 (5)	OUIL INJURY CRASH (8047)	5	9
625 (6)	UNDER 21 .02 & OVER (8050)	9	19
625 (7)	CHILD ENDANGERMENT (8030)	15	36
625 (8)	OWPD (8029)	25	23
625m	CDL DRIVER .04 & OVER (8048)	2	0
	TOTAL	3,720	3,154

		ARRESTS		
	Males	Total		
TOTAL	2,576	1,144	3,720	
Per 10M Vehicle Miles	1.63	0.72	2.35	
Per 100 Miles of Road	36.56	16.24	52.80	
Per 10K Population	14.73	6.54	21.27	

<sup>\*</sup>Not related to county of arrest. Felonies may be from prior year arrests.

Date Run: Page: 4/28/2021

# WAYNE

Arresting Agency	Instrument Number	Breath Test Totals	.00	.0107	.0809	<u>.1016</u>	.1799	Blood Test Totals	<u>.00</u> .	<u>0107</u>	.0809	<u>.1016</u>	.1799	Refused	<u>Total</u>
MI DNR LAW ENFORCEMENT	33998	2	0	0	0	1	1	0	0	0	0	0	0	0	2
MSP BRIGHTON	47012	0	0	0	0	0	0	1	0	0	0	0	1	0	1
MSP METRO NORTH POST	63021	3	0	0	0	2	1	4	2	0	0	2	0	0	7
PD ZEELAND	70837	0	0	0	0	0	0	1	0	0	0	1	0	0	1
MSP 2ND DISTRICT HEADQUA	R. 82020	0	0	0	0	0	0	1	1	0	0	0	0	0	1
MSP METRO SOUTH POST	82022	68	6	0	5	27	30	100	59	1	1	10	29	42	210
SO WAYNE CO	82182	13	0	0	0	7	6	3	3	0	0	0	0	1	17
PD ALLEN PARK	82212	61	3	2	1	28	27	5	5	0	0	0	0	11	77
PD BELLEVILLE	82246	10	0	0	0	4	6	6	5	0	0	0	1	1	17
PD DEARBORN	82343	95	3	1	4	39	48	83	82	0	0	1	0	41	219
PD DEARBORN DETECTIVES	82343	1	0	0	0	0	1	0	0	0	0	0	0	0	1
PD DEARBORN HEIGHTS	82344	64	8	0	1	29	26	27	26	0	0	0	1	34	125
PD DETROIT	82349	14	4	0	0	5	5	1	1	0	0	0	0	1	16
PD DETROIT 10TH PRECINCT	82349	20	2	0	1	7	10	0	0	0	0	0	0	6	26
PD DETROIT 11TH PRECINCT	82349	16	0	0	2	6	8	2	2	0	0	0	0	7	25
PD DETROIT 12TH PRECINCT	82349	27	2	0	0	9	16	2	2	0	0	0	0	2	31
PD DETROIT 2ND PRECINCT	82349	21	1	1	1	7	11	0	0	0	0	0	0	2	23
PD DETROIT 3RD PRECINCT	82349	33	2	0	2	14	15	2	2	0	0	0	0	2	37
PD DETROIT 4TH PRECINCT	82349	25	1	1	1	9	13	0	0	0	0	0	0	5	30
PD DETROIT 5TH PRECINCT	82349	29	2	0	2	4	21	1	0	0	0	1	0	4	34
PD DETROIT 6TH PRECINCT	82349	30	3	0	1	12	14	3	3	0	0	0	0	6	39
PD DETROIT 7TH PRECINCT	82349	10	1	0	0	5	4	1	1	0	0	0	0	3	14
PD DETROIT 8TH PRECINCT	82349	53	2	1	2	21	27	2	2	0	0	0	0	9	64
PD DETROIT 9TH PRECINCT	82349	29	3	0	0	10	16	0	0	0	0	0	0	6	35
PD DETROIT ABANDON VEH	82349	1	0	0	0	0	1	0	0	0	0	0	0	0	1
PD DETROIT DOWNTOWN SE	R\ 82349	3	0	0	0	2	1	0	0	0	0	0	0	0	3
PD DETROIT IDENT SEC	82349	46	7	0	1	11	27	0	0	0	0	0	0	11	57
PD ECORSE	82370	7	2	0	0	1	4	1	1	0	0	0	0	1	9
PD FLAT ROCK	82397	23	0	0	1	10	12	6	6	0	0	0	0	3	32
PD GARDEN CITY	82420	69	1	0	5	44	19	31	31	0	0	0	0	24	124

Date Run: Page: 4/28/2021 85

# WAYNE

Arresting Agency	Instrument Number	Breath Test Totals	<u>.00</u>	<u>.0107</u>	.0809	<u>.1016</u>	.1799	Blood Test Totals	<u>.00 .0</u>	0107	.0809	<u>.1016</u>	.1799	Refused	<u>Total</u>
PD GIBRALTAR	82423	3	0	0	0	1	2	3	3	0	0	0	0	1	7
PD GROSSE ILE TWP	82445	17	0	0	2	5	10	3	3	0	0	0	0	1	21
PD GROSSE PTE CITY	82446	0	0	0	0	0	0	12	12	0	0	0	0	4	16
PD GROSSE PTE FARMS	82447	38	1	0	1	15	21	9	8	0	0	1	0	5	52
PD GROSSE PTE PARK	82448	28	0	0	2	9	17	4	4	0	0	0	0	7	39
PD GROSSE PTE SHORES	82449	18	2	0	0	6	10	12	12	0	0	0	0	2	32
PD GROSSE PTE WOODS	82450	7	0	0	0	2	5	14	8	0	0	1	5	1	22
PD HAMTRAMCK	82453	34	0	0	1	14	19	19	15	0	0	0	4	13	66
PD HARPER WOODS	82458	10	1	1	1	2	5	8	6	0	0	1	1	5	23
PD HIGHLAND PK	82471	40	4	0	5	16	15	2	2	0	0	0	0	1	43
PD INKSTER	82490	8	0	0	1	4	3	13	11	0	1	1	0	5	26
PD LINCOLN PARK	82534	39	3	1	2	17	16	46	32	2	1	6	5	27	112
PD LIVONIA	82538	75	3	3	6	39	24	128	90	0	0	12	26	46	249
PD MELVINDALE	82572	15	0	0	1	6	8	10	9	0	0	0	1	2	27
PD NORTHVILLE	82624	9	0	0	0	2	7	2	2	0	0	0	0	3	14
PD PLYMOUTH	82672	15	3	0	1	8	3	11	4	0	0	2	5	9	35
PD REDFORD TWP	82693	44	9	1	2	18	14	21	21	0	0	0	0	11	76
PD RIVER ROUGE	82700	26	5	1	2	5	13	2	2	0	0	0	0	2	30
PD RIVERVIEW	82701	14	0	1	0	5	8	6	4	0	0	0	2	2	22
PD ROCKWOOD	82705	17	0	0	1	11	5	9	9	0	0	0	0	7	33
PD ROMULUS	82709	11	0	0	1	4	6	33	33	0	0	0	0	26	70
PD SOUTHGATE	82752	53	0	4	3	16	30	38	17	4	1	4	12	24	115
PD SUMPTER TWP	82770	16	0	0	1	7	8	3	3	0	0	0	0	3	22
PD TAYLOR	82775	5	0	1	0	3	1	58	54	0	1	1	2	16	79
PD TRENTON	82783	15	2	0	0	3	10	9	6	0	0	0	3	10	34
PD VAN BUREN TWP	82793	28	1	0	1	8	18	18	8	1	0	1	8	13	59
PD WAYNE	82812	22	3	1	0	8	10	10	10	0	0	0	0	12	44
PD WESTLAND	82817	143	11	6	9	61	56	80	20	2	3	22	33	35	258
PD WOODHAVEN	82831	8	1	0	0	1	6	1	1	0	0	0	0	1	10
PD WYANDOTTE	82833	38	1	0	0	19	18	5	0	0	0	3	2	18	61

Date Run: Page:

4/28/2021 86

# WAYNE

Arresting Agency	Instrument Number	Breath Test <u>Totals</u>	.00	<u>.0107</u>	.0809	<u>.1016</u>	<u>.1799</u>	Blood Test Totals	.00 .0	0107	.0809	<u>.1016</u>	<u>.1799</u>	Refused	<u>Total</u>
PD LOWER HURON METRO PA	K 82844	1	0	0	0	0	1	1	1	0	0	0	0	0	2
PD HURON TWP	82862	15	0	1	1	7	6	37	29	0	0	2	6	11	63
PD NORTHVILLE TWP	82868	13	0	0	1	7	5	8	8	0	0	0	0	5	26
PD WAYNE STATE UNIV	82880	51	7	0	5	22	17	41	2	2	1	17	19	8	100
PD CANTON TWP	82908	217	3	10	22	99	83	81	39	6	2	12	22	53	351
PD NORFOLK SOUTHERN RR	82938	1	0	0	0	1	0	0	0	0	0	0	0	0	1
PD WAYNE COUNTY AIRPORT	82939	9	3	1	0	2	3	10	10	0	0	0	0	7	26
PD BROWNSTOWN TWP	82947	50	0	0	1	20	29	32	24	0	0	3	5	11	93
PD PLYMOUTH TWP	82965	31	1	0	5	11	14	43	32	0	0	3	8	9	83
Totals:		1,957	117	38	108	798	896	1,125	788	18	11	107	201	638	3,720
Percent Totals:		52.61%						30.24%	)					17.15%	

2020 Michigan Annual Drunk Driving Audit	Wexford	(County #83)
Pursuant to MCL 257.625	Miles of Road in This County (2019):	1,303
Data on file as of 04/26/2021	Vehicle Miles Traveled (2019):	463,897,174
	County Population (2019):	33,631

#### 625i (1a) Total Personal Injury (PI) Crashes

	INJURY CRASHES									
		Both No A								
		Only	Only	Alcohol	&					
		Alcohol	Drugs	& Drugs	No Drugs					
	Total	Involved	Involved	Involved	Involved					
Total Injury	160	19	6	4	131					
Per 10M Vehicle Miles	3.45	0.41	0.13	0.09	2.82					
Per 100 Miles of Road	12.28	1.46	0.46	0.31	10.05					
Per 10K Population	47.58	5.65	1.78	1.19	38.95					

		PERSONS INJURED								
		Both No A								
		Only	Only	Alcohol	&					
		Alcohol	Drugs	& Drugs	No Drugs					
	Total	Involved	Involved	Involved	Involved					
Total Injury	231	29	10	6	186					
Per 10M Vehicle Miles	4.98	0.63	0.22	0.13	4.01					
Per 100 Miles of Road	17.73	2.23	0.77	0.46	14.27					
Per 10K Population	68.69	8.62	2.97	1.78	55.31					

#### 625i (1b) Total Fatal Crashes

6251 (1b) Total Fatal Crasnes										
	FATAL CRASHES									
·				Both	No Alcohol					
		Only	Only	Alcohol	&					
		Alcohol	Drugs	& Drugs	No Drugs					
	Total	Involved	Involved	Involved	Involved					
Total Fatal	4	0	2	0	2					
Per 10M Vehicle Miles	0.09	0.00	0.04	0.00	0.04					
Per 100 Miles of Road	0.31	0.00	0.15	0.00	0.15					
Per 10K Population	1.19	0.00	0.59	0.00	0.59					

		PERSONS KILLED								
		Both No Alcol								
		Only	Only	Alcohol	&					
		Alcohol	Drugs	& Drugs	No Drugs					
	Total	Involved	Involved	Involved	Involved					
Total Fatal	4	0	2	0	2					
Per 10M Vehicle Miles	0.09	0.00	0.04	0.00	0.04					
Per 100 Miles of Road	0.31	0.00	0.15	0.00	0.15					
Per 10K Population	1.19	0.00	0.59	0.00	0.59					

#### 625i (1c) Total Property Damage (PD) Crashes

	PROPERTY DAMAGE CRASHES											
·				Both	No Alcohol							
		Only	Only	Alcohol	&							
		Alcohol	Drugs	& Drugs	No Drugs							
	Total	Involved	Involved Involv		Involved							
Total Property Damage	930	19	5	5	901							
Per 10M Vehicle Miles	20.05	0.41	0.11	0.11	19.42							
Per 100 Miles of Road	71.37	1.46	0.38	0.38	69.14							
Per 10K Population	276.53	5.65	1.49	1.49	267.91							

#### 625f Implied Consent Suspensions of Residents of This County: 10

		Persons	*Convictions
	Description and Charge Code	Arrested	of Residents
625 (1)(a),(b),(c)	OUIL (8027, 8028, 8031, 8032, 8041, 8042, 8044)	83	37
625 (3)	IMPAIRED (8033, 8043)	9	39
625 (4)	DRUG OR ALC. DEATH CRASH (8039, 8046)	0	0
625 (5)	OUIL INJURY CRASH (8047)	1	1
625 (6)	UNDER 21 .02 & OVER (8050)	0	1
625 (7)	CHILD ENDANGERMENT (8030)	0	0
625 (8)	OWPD (8029)	0	0
625m	CDL DRIVER .04 & OVER (8048)	0	0
	TOTAL	93	78

	ARRESTS							
·	Males	Females	Total					
TOTAL	70	23	93					
Per 10M Vehicle Miles	1.51	0.50	2.00					
Per 100 Miles of Road	5.37	1.77	7.14					
Per 10K Population	20.81	6.84	27.65					

<sup>\*</sup>Not related to county of arrest. Felonies may be from prior year arrests.

#### Michigan State Police Michigan Statewide Breath Testing Program

Date Run: Page: 4/28/2021 87

**WEXFORD** 

Arresting Agency	<u>Instrument</u> <u>Number</u>	Breath Test Totals	<u>.00</u>	<u>.0107</u>	.0809	<u>.1016</u>	.1799	Blood Test Totals	.00 .0	0107	.0809	<u>.1016</u>	<u>.1799</u>	Refused	<u>Total</u>
MSP 7TH DISTRICT HEADQUAR	R <sup>-</sup> 28070	0	0	0	0	0	0	0	0	0	0	0	0	1	1
MI DNR LAW ENFORCEMENT	33998	0	0	0	0	0	0	0	0	0	0	0	0	1	1
MSP CADILLAC	83076	12	0	1	1	7	3	29	4	0	4	13	8	6	47
SO WEXFORD CO	83183	3	0	0	0	3	0	19	13	1	0	2	3	3	25
PD CADILLAC	83281	1	0	0	0	1	0	15	15	0	0	0	0	3	19
Totals:		16	0	1	1	11	3	63	32	1	4	15	11	14	93
Percent Totals:		17.20%						67.74%						15.05%	

Note: A small percentage of alcohol-related arrests may not be reported due to inaccurate entry of ORI numbers. This number is less than 1/2 percent.

2020 Michigan Annual Drunk Driving Audit	Statewide	(County #99)
Pursuant to MCL 257.625	Miles of Road Statewide (2019):	122,181
Data on file as of 04/26/2021	Vehicle Miles Traveled Statewide (2019):	102,173,974,426
	Population Statewide (2019):	9,986,857

#### 625i (1a) Total Personal Injury (PI) Crashes

		INJURY CRASHES									
		Both No A									
		Only	Only	Alcohol	&						
		Alcohol Drugs & D			No Drugs						
	Total	Involved	Involved	Involved	Involved						
Total Injury	44,417	3,106	726	625	39,960						
Per 10M Vehicle Miles	4.35	0.30	0.07	0.06	3.91						
Per 100 Miles of Road	36.35	2.54	0.59	0.51	32.71						
Per 10K Population	44.48	3.11	0.73	0.63	40.01						

	PERSONS INJURED								
		PEI	KOUNO INJUK	ED					
·				Both	No Alcohol				
		Only	Only	Alcohol	&				
		Alcohol	Drugs	& Drugs	No Drugs				
	Total	Involved	Involved	Involved	Involved				
Total Injury	60,986	4,182	1,158	956	54,690				
Per 10M Vehicle Miles	5.97	0.41	0.11	0.09	5.35				
Per 100 Miles of Road	49.91	3.42	0.95	0.78	44.76				
Per 10K Population	61.07	4.19	1.16	0.96	54.76				

#### 625i (1b) Total Fatal Crashes

0251 (15) Total Fatal Grasiles										
		FATAL CRASHES								
		Both No Alco								
		Only	Only	Alcohol	&					
		Alcohol	Drugs	& Drugs	No Drugs					
	Total	Involved	Involved	Involved	Involved					
Total Fatal	1,010	172	119	131	588					
Per 10M Vehicle Miles	0.10	0.02	0.01	0.01	0.06					
Per 100 Miles of Road	0.83	0.14	0.10	0.11	0.48					
Per 10K Population	1.01	0.17	0.12	0.13	0.59					

	PERSONS KILLED							
		Both No Alcoho						
		Only	Only	Alcohol	&			
		Alcohol	Drugs	& Drugs	No Drugs			
	Total	Involved	Involved	Involved	Involved			
Total Fatal	1,083	186	127	140	630			
Per 10M Vehicle Miles	0.11	0.02	0.01	0.01	0.06			
Per 100 Miles of Road	0.89	0.15	0.10	0.11	0.52			
Per 10K Population	1.08	0.19	0.13	0.14	0.63			

#### 625i (1c) Total Property Damage (PD) Crashes

		PROPERTY DAMAGE CRASHES							
		Both I							
		Only	Only	Alcohol	&				
		Alcohol	Drugs	& Drugs	No Drugs				
	Total	Involved	Involved	Involved	Involved				
Total Property Damage	200,005	4,464	859	580	194,102				
Per 10M Vehicle Miles	19.57	0.44	0.08	0.06	19.00				
Per 100 Miles of Road	163.70	3.65	0.70	0.47	158.86				
Per 10K Population	200.27	4.47	0.86	0.58	194.36				

#### 625f Implied Consent Suspensions of Residents Statewide: 3,891

		Persons	*Convictions
	Description and Charge Code	Arrested	of Residents
625 (1)(a),(b),(c)	OUIL (8027, 8028, 8031, 8032, 8041, 8042, 8044)	24,680	10,357
625 (3)	IMPAIRED (8033, 8043)	495	9,561
625 (4)	DRUG OR ALC. DEATH CRASH (8039, 8046)	35	30
625 (5)	OUIL INJURY CRASH (8047)	32	58
625 (6)	UNDER 21 .02 & OVER (8050)	130	146
625 (7)	CHILD ENDANGERMENT (8030)	144	244
625 (8)	OWPD (8029)	298	216
625m	CDL DRIVER .04 & OVER (8048)	6	0
	TOTAL	25,820	20,612

	ARRESTS					
	Males	Females	Total			
TOTAL	18,607	7,213	25,820			
Per 10M Vehicle Miles	1.82	0.71	2.53			
Per 100 Miles of Road	15.23	5.90	21.13			
Per 10K Population	18.63	7.22	25.85			

<sup>\*</sup>Felonies may be from prior year arrests.


#### Michigan State Police Michigan Statewide Breath Testing Program

Date Run: Page: 4/28/2021

88

	Instrument Number	Breath Test Totals	<u>.00</u>	<u>.0107</u>	.0809	<u>.1016</u>	<u>.1799</u>	Blood Test Totals	<u>.00</u>	.0107	.0809	<u>.1016</u>	<u>.1799</u>	REFUSED	TOTAL
Grand Totals		9,454	343	288	594	4,347	3,882	12,038	7,342	189	262	1,605	2,640	4,328	25,820

# Appendices For Section I



## APPENDIX 1 County Rankings by Total Crashes

Wayne	44,017	Marquette	1,350
Oakland	26,316	Mason	1,178
Macomb	17,796	Wexford	1,094
Kent	17,056	Delta	1,087
Genesee	9,031	Emmet	1,044
Washtenaw	7,164	Osceola	1,044
Kalamazoo	6,933	Clare	973
Ingham	6,927	Oceana	971
Ottawa	6,439	Charlevoix	944
Saginaw	4,798	Cheboygan	924
Jackson	4,466	Manistee	862
Muskegon	4,242	Antrim	796
Berrien	3,901	Dickinson	771
Livingston	3,588	Chippewa	754
Calhoun	3,422	Otsego	748
Saint Clair	3,310	Arenac	731
Monroe	3,294	Gladwin	716
Allegan	3,252	Ogemaw	709
Statewide Average	2,957	Roscommon	673
Grand Traverse	2,821	Houghton	671
Eaton	2,700	Missaukee	636
Bay	2,568	Alpena	600
Lapeer	2,537	Crawford	577
Isabella	2,171	losco	549
Lenawee	2,144	Kalkaska	531
Midland	2,140	Leelanau	513
Clinton	2,114	Benzie	500
Van Buren	1,973	Presque Isle	488
Shiawassee	1,930	Alcona	463
Montcalm	1,824	Mackinac	442
Tuscola	1,660	Iron	431
Hillsdale	1,591	Lake	403
Mecosta	1,543	Menominee	378
Ionia	1,508	Schoolcraft	323
Newaygo	1,500	Montmorency	282
Sanilac	1,496	Alger	266
Saint Joseph	1,488	Ontonagon	258
Barry	1,466	Baraga	242
Gratiot	1,457	Gogebic	219
Branch	1,443	Oscoda	217
Cass	1,439	Luce	128
Huron	1,423	Keweenaw	58

# APPENDIX 1 County Rankings by Total Crashes In Descending Order by Crash Rate Per 10K Population

	Crashes	Rate		Crashes	Rate
Arenac	731	491.16	Benzie	500	281.44
Huron	1,423	459.31	Gladwin	716	281.35
Ontonagon	258	451.05	Roscommon	673	280.19
Osceola	1,044	445.01	Cass	1,439	277.87
Alcona	463	444.98	Allegan	3,252	275.40
Missaukee	636	420.69	Keweenaw	58	274.10
Crawford	577	411.29	Clinton	2,114	265.59
Mackinac	442	409.30	Oscoda	217	263.32
Mason	1,178	404.20	Kalamazoo	6,933	261.56
Schoolcraft	323	399.06	Van Buren	1,973	260.71
Iron	431	389.48	Kent	17,056	259.62
Presque Isle	488	387.55	Midland	2,140	257.35
Oceana	971	366.87	Calhoun	3,422	255.07
Cheboygan	924	365.56	Berrien	3,901	254.30
Sanilac	1,496	363.37	Saginaw	4,798	251.81
Charlevoix	944	361.09	Wayne	44,017	251.62
Gratiot	1,457	357.89	Bay	2,568	249.02
Mecosta	1,543	355.10	Statewide	245,432	245.75
Manistee	862	351.01	Eaton	2,700	244.86
Hillsdale	1,591	348.87	Muskegon	4,242	244.40
Antrim	796	341.28	Saint Joseph	1,488	244.08
Lake	403	340.00	Barry	1,466	238.18
Ogemaw	709	337.67	Ingham	6,927	236.90
Branch	1,443	331.59	Leelanau	513	235.74
Wexford	1,094	325.30	Ionia	1,508	233.09
Tuscola	1,660	317.73	Genesee	9,031	222.54
Clare	973	314.38	Ottawa	6,439	220.64
Emmet	1,044	312.43	Monroe	3,294	218.87
Isabella	2,171	310.71	losco	549	218.49
Newaygo	1,500	306.25	Lenawee	2,144	217.77
Dickinson	771	305.48	Alpena	600	211.23
Delta	1,087	303.77	Oakland	26,316	209.26
Otsego	748	303.23	Saint Clair	3,310	208.01
Grand Traverse	2,821	303.05	Luce	128	205.49
Montmorency	282	302.32	Macomb	17,796	203.62
Baraga	242	294.80	Marquette	1,350	202.40
Kalkaska	531	294.38	Chippewa	754	201.88
Alger	266	292.05	Washtenaw	7,164	194.89
Lapeer	2,537	289.59	Houghton	671	188.04
Montcalm	1,824	285.50	Livingston	3,588	186.88
Shiawassee	1,930	283.32	Menominee	378	165.94
Jackson	4,466	281.75	Gogebic	219	156.71

# APPENDIX 2 County Rankings by OUIL and OWPD Arrests

Wayne	3,720	Montcalm	132
Oakland	3,185	Barry	130
Macomb	1,865	Alpena	119
Kent	1,299	Roscommon	114
Genesee	954	losco	107
Washtenaw	687	Menominee	107
Saginaw	634	Cass	103
Berrien	598	Clare	100
Ottawa	586	Crawford	99
Muskegon	549	Gladwin	99
Kalamazoo	544	Charlevoix	98
Ingham	526	Cheboygan	97
Allegan	515	Mason	96
Jackson	515	Huron	94
Saint Clair	477	Leelanau	93
Monroe	441	Wexford	93
Livingston	418	Branch	92
Calhoun	370	Sanilac	91
Bay	345	Benzie	85
Van Buren	323	Hillsdale	81
Grand Traverse	321	Oceana	80
Lapeer	315	Manistee	79
Marquette	314	Kalkaska	72
Statewide Average	311	Mackinac	67
Lenawee	245	Antrim	66
Isabella	225	Osceola	63
Newaygo	221	Gogebic	58
Eaton	200	Missaukee	57
Emmet	197	Arenac	55
Delta	194	Baraga	46
Clinton	193	Alger	44
Tuscola	187	Iron	43
Midland	181	Oscoda	42
Otsego	175	Montmorency	41
Chippewa	173	Presque Isle	41
Shiawassee	166	Lake	40
Saint Joseph	154	Schoolcraft	40
Ionia	153	Ogemaw	38
Mecosta	147	Alcona	32
Gratiot	145	Luce	30
Dickinson	138	Ontonagon	14
Houghton	138	Keweenaw	9

# APPENDIX 2 County Rankings by OUIL and OWPD Arrests In Descending Order by Arrest Rate Per 10K Population

	Arrests	Rate		Arrests	Rate
Otsego	175	70.94	Mason	96	32.94
Crawford	99	70.57	Presque Isle	41	32.56
Mackinac	67	62.04	Jackson	515	32.49
Emmet	197	58.96	Clare	100	32.31
Baraga	46	56.04	Isabella	225	32.20
Dickinson	138	54.68	Manistee	79	32.17
Delta	194	54.21	Muskegon	549	31.63
Oscoda	42	50.96	Alcona	32	30.75
Schoolcraft	40	49.42	Huron	94	30.34
Alger	44	48.31	Oceana	80	30.23
Luce	30	48.16	Saint Clair	477	29.98
Benzie	85	47.84	Monroe	441	29.30
Roscommon	114	47.46	Antrim	66	28.30
Marquette	314	47.08	Wexford	93	27.65
Menominee	107	46.97	Calhoun	370	27.58
Chippewa	173	46.32	Osceola	63	26.85
Newaygo	221	45.12	Statewide	25,820	25.85
Montmorency	41	43.95	Oakland	3,185	25.33
Allegan	515	43.61	Saint Joseph	154	25.26
Leelanau	93	42.74	Lenawee	245	24.89
Van Buren	323	42.68	Ontonagon	14	24.48
losco	107	42.58	Shiawassee	166	24.37
Keweenaw	9	42.53	Clinton	193	24.25
Alpena	119	41.89	Ionia	153	23.65
Gogebic	58	41.50	Genesee	954	23.51
Kalkaska	72	39.92	Sanilac	91	22.10
Berrien	598	38.98	Livingston	418	21.77
Gladwin	99	38.90	Midland	181	21.77
Iron	43	38.86	Macomb	1,865	21.34
Houghton	138	38.67	Wayne	3,720	21.27
Cheboygan	97	38.38	Branch	92	21.14
Missaukee	57	37.70	Barry	130	21.12
Charlevoix	98	37.49	Montcalm	132	20.66
Arenac	55	36.95	Kalamazoo	544	20.52
Lapeer	315	35.96	Ottawa	586	20.08
Tuscola	187	35.79	Cass	103	19.89
Gratiot	145	35.62	Kent	1,299	19.77
Grand Traverse	321	34.48	Washtenaw	687	18.69
Mecosta	147	33.83	Eaton	200	18.14
Lake	40	33.75	Ogemaw	38	18.10
Bay	345	33.45	Ingham	526	17.99
Saginaw	634	33.27	Hillsdale	81	17.76
<del>-</del>			•		

### APPENDIX 3 County Rankings by Alcohol-Involved Crashes

(Crashes May Involve Drugs)

(Fatal, Personal Injury, and Property Damage Crashes)

Wayne	1,338	Mecosta	41
Oakland	915	Houghton	39
Kent	733	Branch	37
Macomb	590	Crawford	37
Genesee	311	Oceana	36
Kalamazoo	272	Antrim	35
Washtenaw	270	Clare	35
Ingham	236	Leelanau	35
Ottawa	229	Osceola	34
Monroe	209	Gratiot	32
Saginaw	200	Hillsdale	32
Jackson	190	losco	32
Muskegon	188	Cheboygan	31
Berrien	173	Benzie	29
Livingston	167	Sanilac	29
Allegan	155	Arenac	28
Saint Clair	141	Charlevoix	28
Calhoun	133	Roscommon	27
Bay	118	Otsego	26
Statewide Average	109	Mason	25
Van Buren	105	Manistee	22
Grand Traverse	92	Menominee	22
Lapeer	91	Dickinson	21
Shiawassee	90	Missaukee	21
Tuscola	90	Kalkaska	19
Eaton	87	Ogemaw	19
Lenawee	85	Schoolcraft	19
Saint Joseph	75	Alpena	18
Montcalm	74	Gladwin	18
Newaygo	67	Mackinac	18
Cass	66	Montmorency	17
Ionia	66	Oscoda	17
Marquette	65	Presque Isle	17
Midland	64	Alcona	16
Isabella	62	Iron	16
Clinton	59	Alger	15
Barry	55	Gogebic	15
Wexford	47	Lake	15
Chippewa	44	Baraga	11
Delta	42	Ontonagon	8
Emmet	42	Keweenaw	6
Huron	41	Luce	3

## APPENDIX 3 County Rankings by Alcohol-Involved Crashes In Descending Order by Crash Rate Per 10K Population

(Crashes May Involve Drugs)

(Fatal, Personal Injury, and Property Damage Crashes)

	Crashes	Rate		Crashes	Rate
Keweenaw	6	28.36	Houghton	39	10.93
Crawford	37	26.37	Muskegon	188	10.83
Schoolcraft	19	23.47	Gogebic	15	10.73
Oscoda	17	20.63	Charlevoix	28	10.71
Arenac	28	18.81	Otsego	26	10.54
Montmorency	17	18.22	Kalkaska	19	10.53
Tuscola	90	17.23	Saginaw	200	10.50
Mackinac	18	16.67	Lapeer	91	10.39
Alger	15	16.47	Kalamazoo	272	10.26
Benzie	29	16.32	Ionia	66	10.20
Leelanau	35	16.08	Calhoun	133	9.91
Alcona	16	15.38	Grand Traverse	92	9.88
Antrim	35	15.01	Marquette	65	9.75
Osceola	34	14.49	Menominee	22	9.66
Iron	16	14.46	Mecosta	41	9.44
Ontonagon	8	13.99	Statewide	9,078	9.09
Wexford	47	13.98	Ogemaw	19	9.05
Missaukee	21	13.89	Manistee	22	8.96
Monroe	209	13.89	Barry	55	8.94
Van Buren	105	13.87	Isabella	62	8.87
Newaygo	67	13.68	Saint Clair	141	8.86
Oceana	36	13.60	Livingston	167	8.70
Presque Isle	17	13.50	Lenawee	85	8.63
Baraga	11	13.40	Mason	25	8.58
Huron	41	13.23	Branch	37	8.50
Shiawassee	90	13.21	Dickinson	21	8.32
Allegan	155	13.13	Ingham	236	8.07
Cass	66	12.74	Eaton	87	7.89
losco	32	12.74	Gratiot	32	7.86
Lake	15	12.66	Ottawa	229	7.85
Emmet	42	12.57	Midland	64	7.70
Saint Joseph	75	12.30	Genesee	311	7.66
Cheboygan	31	12.26	Wayne	1,338	7.65
Jackson	190	11.99	Clinton	59	7.41
Chippewa	44	11.78	Washtenaw	270	7.34
Delta	42	11.74	Oakland	915	7.28
Montcalm	74	11.58	Gladwin	18	7.07
Bay	118	11.44	Sanilac	29	7.04
Clare	35	11.31	Hillsdale	32	7.02
Berrien	173	11.28	Macomb	590	6.75
Roscommon	27	11.24	Alpena	18	6.34
Kent	733	11.16	Luce	3	4.82

## APPENDIX 4 County Rankings by Alcohol-Involved Fatal Crashes

(Crashes May Involve Drugs)

Wayne	53	Iron	2
Kent	23	Kalkaska	2
Oakland	18	Manistee	2
Kalamazoo	12	Midland	2
Muskegon	10	Oscoda	2
Genesee	9	Ottawa	2
Macomb	9	Roscommon	2
Monroe	9	Saginaw	2
Saint Clair	8	Schoolcraft	2
Berrien	7	Alcona	1
Tuscola	7	Antrim	1
Calhoun	6	Branch	1
Lenawee	6	Charlevoix	1
Newaygo	6	losco	1
Osceola	6	Lapeer	1
Allegan	5	Marquette	1
Ionia	5	Mecosta	1
Jackson	5	Missaukee	1
Washtenaw	5	Ogemaw	1
Cass	4	Presque Isle	1
Ingham	4	Alger	0
Isabella	4	Alpena	0
Livingston	4	Benzie	0
Montcalm	4	Cheboygan	0
Statewide Average	4	Clare	0
Van Buren	4	Delta	0
Arenac	3	Dickinson	0
Bay	3	Gogebic	0
Clinton	3	Gratiot	0
Gladwin	3	Hillsdale	0
Menominee	3	Houghton	0
Oceana	3	Huron	0
Otsego	3	Keweenaw	0
Saint Joseph	3	Lake	0
Shiawassee	3	Leelanau	0
Baraga	2	Luce	0
Barry	2	Mackinac	0
Chippewa	2	Mason	0
Crawford	2	Montmorency	0
Eaton	2	Ontonagon	0
Emmet	2	Sanilac	0
Grand Traverse	2	Wexford	0


## APPENDIX 4 County Rankings by Alcohol-Involved Fatal Crashes In Descending Order by Crash Rate Per 10K Population

(Crashes May Involve Drugs)

	Crashes	Rate		Crashes	Rate
Osceola	6	2.56	Barry	2	0.32
Schoolcraft	2	2.47	Jackson	5	0.32
Baraga	2	2.44	Statewide	303	0.30
Oscoda	2	2.43	Wayne	53	0.30
Arenac	3	2.02	Bay	3	0.29
Iron	2	1.81	Midland	2	0.24
Crawford	2	1.43	Mecosta	1	0.23
Tuscola	7	1.34	Branch	1	0.23
Menominee	3	1.32	Genesee	9	0.22
Newaygo	6	1.22	Grand Traverse	2	0.21
Otsego	3	1.22	Livingston	4	0.21
Gladwin	3	1.18	Eaton	2	0.18
Oceana	3	1.13	Marquette	1	0.15
Kalkaska	2	1.11	Oakland	18	0.14
Alcona	1	0.96	Ingham	4	0.14
Roscommon	2	0.83	Washtenaw	5	0.14
Manistee	2	0.81	Lapeer	1	0.11
Presque Isle	1	0.79	Saginaw	2	0.10
Ionia	5	0.77	Macomb	9	0.10
Cass	4	0.77	Ottawa	2	0.07
Missaukee	1	0.66	Alger	0	0.00
Montcalm	4	0.63	Alpena	0	0.00
Lenawee	6	0.61	Benzie	0	0.00
Emmet	2	0.60	Cheboygan	0	0.00
Monroe	9	0.60	Clare	0	0.00
Muskegon	10	0.58	Delta	0	0.00
Isabella	4	0.57	Dickinson	0	0.00
Chippewa	2	0.54	Gogebic	0	0.00
Van Buren	4	0.53	Gratiot	0	0.00
Saint Clair	8	0.50	Hillsdale	0	0.00
Saint Joseph	3	0.49	Houghton	0	0.00
Ogemaw	1	0.48	Huron	0	0.00
Berrien	7	0.46	Keweenaw	0	0.00
Kalamazoo	12	0.45	Lake	0	0.00
Calhoun	6	0.45	Leelanau	0	0.00
Shiawassee	3	0.44	Luce	0	0.00
Antrim	1	0.43	Mackinac	0	0.00
Allegan	5	0.42	Mason	0	0.00
losco	1	0.40	Montmorency	0	0.00
Charlevoix	1	0.38	Ontonagon	0	0.00
Clinton	3	0.38	Sanilac	0	0.00
Kent	23	0.35	Wexford	0	0.00

## **Section II**

Conviction
Disposition
Data



#### Michigan Department of State Conviction Disposition Summary Interpretation Guide

#### **Understanding the Conviction Disposition Summary**

The data reported here is collected by the Michigan Department of State (MDOS), as authorized by MCL 257.625i(2). The report includes cases adjudicated in the past calendar year. Obtaining information for the Conviction Disposition Summary is a two-step process.

Upon receiving a plea, the conviction abstract that Michigan courts send within 5 days of adjudication provides the conviction information for the audit.

At sentencing, the "Michigan Alcohol Audit Statistical Report," or sentencing abstract, provides disposition and sanctions (e.g., fine and costs, community service, imprisonment, immobilization, forfeiture, alcohol treatment), typically several weeks after a plea.

Comparing judge activities from this report may be misleading. Judges may have reports from different judicial levels and/or courts due to assignments. Circuit court OWI cases are felonies and have greater sanctions.

All data is gathered from information supplied by the courts to the MDOS. If the statistical data for a given court appears to be abnormal, contact the court directly. The court personnel may be able to work with their court management computer system vendor to clarify the information.

#### Judge Identification Number - P Number

Each attorney in Michigan is assigned a "P Number" as an identification number. The State Court Administrator's Office has provided the MDOS with a list of P numbers for judges and for temporarily assigned judges. Edits have been programmed to ensure accurate numbers. There is a column heading labeled "Unknown" for the few abstracts with P Numbers that cannot be identified.

#### Index and Organization of Report

The organized report is by circuit court, district court, municipal court, and family (probate) court judges. Within each court type, the judges' summaries are arranged alphabetically by the city in which the court is located. Additional indexes list judges alphabetically by last name for easy reference.

The exception to this format is the summary data for Alcohol Immobilizations, 904 Immobilizations, Forfeitures, and Licensing Sanctions Imposed by the Secretary of State (SOS). These reports follow the Court Disposition Summaries.

Data summaries for each court type included in the report are included at the end of the data section for the type of court. A statewide summary can be found at the end of the report.

For retired, deceased, or temporarily assigned judges, the data will be reported under the primary court in which the most data was received.

#### **Element Definitions**

#### **Adjudication Results**

#### **Merit Dismissals (Merit Dismiss)**

This category lists the number of cases where the charges against the driver were dismissed because of the merits of the case. No driver license actions or criminal punishment result from this dismissal.

#### No Prosecution Dismissals (No Pros Dism)

These are cases that were never prosecuted or were dismissed by plea agreement so no conviction data is associated with the arrest. No driver license actions or criminal punishment result from this dismissal.

#### **Acquittals by Trial (Trial Acquit)**

In this category, a trial was held on the charges before a judge or jury. Based on the testimony presented and the facts of the case, the driver was acquitted of the charges. No driver license action or criminal punishment is assessed.

#### **Convictions**

This number is the total convictions for the specific alcohol charge listed in that column heading. The driver either pled to, or was found guilty of one of the alcohol violations:

**OWI (Intox)** -- Operating while intoxicated .08 or more. Operating while intoxicated .17 grams or more. Operating under the influence of alcohol, controlled substance or other intoxicating substance or a combination of alcohol, controlled substance and/or other intoxicating substance [MCL 257.625(1)]

**OWVI (Impair)** -- Operating while visibly impaired ability by consumption of intoxicating liquor, controlled substance, and/or other intoxicating substance [MCL 257.625(3)]

**DEATH (Death)** -- Operating while intoxicated/controlled substance or other intoxicating substance causing death of another person [MCL 257.625(4)]

**INJURY (Injur)** -- Operating while intoxicated/controlled substance or other intoxicating substance causing injury [MCL 257.625(5)]

**ZERO T (ZeroT)** -- Person under 21 with any bodily alcohol content above 0.02 and less than .08 [MCL 257.625(6)]

**CDL.04 (CDL)** -- Operating a commercial vehicle with bodily alcohol content between .04 and .07 [MCL 257.625m]

MIP (MIP) -- Person under 21 Purchase/Consume/Possess Liguor [MCL 436.1703(1)]

**ID (ID)** -- Fraudulent identification used to purchase liquor [MCL 436.1703(2)]

**ENDGR (Endgr)** -- Operating a vehicle in violation of subsection (1), (3), (4) or (5) while another person is less than 16 years of age is occupying the vehicle [MCL 257.625(7)]

#### **Convictions (Cont'd)**

**OWPD (OWPD)** -- Operated with the presence of drugs 333.72122, 333.7214(a)(iv) [MCL 257.625(8)]

**Reduced to non-alcohol offense** -- This count shows the number of persons arrested for drunk driving who were convicted of a non-alcohol related offense. This field was moved to the lower left of the disposition.

**Total --** The Total row adds the Merit Dismissals, No Prosecution Dismissals, Trial Acquittals and Convictions for each offense. The Total Column includes all the offenses for Merit Dismissal, No Prosecution Dismissal, Trial Acquittal and Conviction dispositions. Totaling both the row and the column, allows comparison by both disposition and offense.

#### **Licensing Sanctions**

The number of each type of sanction, by conviction offense, can be found in the "Sanctions Taken by the Secretary of State" report. License sanctions for offenses listed in the *Michigan Annual Drunk Driving Audit* are the responsibility of the MDOS.

#### **Criminal Sanctions**

For judges sitting on multiple benches, sentence averages may or may not be court specific as court codes were not always available.

#### Incarceration (Avg Jail)

Incarceration is the actual time ordered. This is reported as the number of **days** ordered by the judge as part of the sentence to be served in a county, local facility or state institution. This includes time ordered in jail after the point of arrest, including credit given for time served, and any program maintained through the sheriff's department; such as a tethering.

Incarceration shows both the statistical average (mean) for all cases and the length most frequently reported (mode).

#### **Community Service (Avg Comm Srv)**

Community service is reported as the number of **days** of community service ordered by the judge as part of the sentence for a drinking driving conviction.

Both the statistical average for all cases (mean) and the community service length most frequently reported (mode) are shown.

#### Fine (Avg Fine)

Fines are reported as the number of whole **dollars** ordered as part of the sentence for a drinking driving conviction.

#### "Fine" includes:

- Fines assessed
- Court costs
- Probationary oversight fee, if any mandatory
- Crime Victim Fund assessment state minimum cost

#### **Criminal Sanctions** (Cont'd)

#### "Fine" does not include:

- Alcohol assessment screening costs
- Alcohol education or treatment costs
- Community service expenses indigent
- Counsel fee reimbursement restitution

Both the statistical average for all cases (mean) and the fine dollar amount most frequently reported (mode) are shown. The maximum fine that can be shown in the audit is \$99,999.

#### **Alcohol Treatment (Treat Rehab)**

Alcohol treatment is reported as the number of defendants ordered by a judge to attend an alcohol treatment or a rehabilitation program.

#### **Appendices for Section II**

#### **Implied Consent Suspensions**

Section MCL 257.625a(6)(b)(v) allows for the suspension of operating privileges when a person refuses the request to take a chemical test of blood, urine, or breath.

#### **Alcohol Immobilization Report**

Section MCL 257.904d(1)(a) allows for the immobilization of the vehicle used in the offense for a single OWI/OWVI/OWPD or Child Endangerment, with no prior convictions.

Section MCL 257.904d(1) requires immobilization of the vehicle used in the offense for single OWI/OWVI/OWPD Causing Death or OWI/OWVI/OWPD Causing Serious Injury with no prior convictions, or, multiple convictions for OWI/OWVI/OWPD Causing Death or OWI/OWVI/OWPD Causing Serious Injury or Child Endangerment.

#### **Vehicle Forfeiture Report**

This section allows forfeiture of the vehicle used in the offense. A "Vehicle Forfeit" box was added to the paper abstract and programs were altered to allow the electronic submission of this information.

#### **Immobilization Report for 904 Suspensions**

Section MCL 257.904d(2)(a) allows for the immobilization of a vehicle used in the offense if the driver has one previous suspension, revocation or denial under Section 904 (10), (11), or (12) or former Section 904 (2) or (4) within the past seven years.

Section MCL 257.904d(2)(c) and (d) require the immobilization of a vehicle used in the offense if the driver has two or more previous suspension, revocation or denial under Section MCL 257.904 (10), (11), or (12) or former Section MCL 257.904 (2) or (4) within the past seven years.

#### **Total Sanctions Taken by the MDOS**

The MDOS is responsible for imposing licensing actions for offenses listed in the *Annual Michigan Drunk Driving Audit*.

Name	P Number	Court Code
Adams, Deborah Ross	032519	114C
Adams, Lydia Nance	051424	114D
Ager, William F Jr	010066	008C
Agnello, Joseph S	010067	410D
Alderson, Louise	040151	382D
Allen, Alex J Jr	010108	114D
Allen, David J	048982	114C
Allen, Donald L Jr	036538	415D
Allen, Dorene	032468	418P
Allen, Gary J	010112	214D
Allen, Janet M	030817	584D
Allsburg, Jon A Van	032690	216C
Alston, Craig D	032090	033D
Anastor, Peter	010162	186D
Anderegg, Michael J	010162	413P
Anderson, Martha	027910	515C
•		
Andrews, Steven N	010202	515C
Antwerp, Daniel J Van	021703 010226	114D
Anuta, Michael J		000R
Appel, Michelle Friedman	032709	480D
Aquilina, Rosemarie E	037670	415D
Archbold, Carolyn A	024979	687D
Archer, Roberta C	058996	114D
Archer, Trudy DunCombe	033300	114D
Arnold, Frank L	052771	421P
Arnold, Jack T	010260	298P
Asadoorian, Lisa L	042708	544D
Atkins, Marylin E	031426	114D
Avadenka, Edward	027121	042D
Ackert, Terence J	037123	218P
Adair, James P	010029	516C
Alexander, James M	023289	515C
Alst, Audrey D Van	046531	070D
Alst, Edward Dennis Van	060702	070D
Ankley, Tiffany A	052047	
Anzalone, Anna Marie	063267	001C
Arvant, Cynthia Meagher	053690	584D
Ausilio, Dean	038829	422C
Baguley, Norman A	010336	383C
Baillargeon, William A	038048	003D
Baird, Laura	030180	382C
Bajorek, David A	039096	386D
Ball, Richard D	026513	144D
Baltimore, Joseph N	010399	114D
Barglind, Mary Brouillette	036160	294C
Barkey, Jennie E	030405	186P
Barnard, Laura Cheger	030249	383D
Barnes, Jennifer Cass	062808	033D
Barron, Marc B	047112	042D

Name	P Number	Court Code
Barsamian, Y Gladys	010498	689P
Barstow, Jeffrey G	026527	417D
Barton, Maria I	043034	078D
Batchik, Michael	010534	461D
Battani, Marianne O	010538	114C
Batzer, James M	029305	411C
Baugh, Russell L	010551	320D
Baumgartner, Michael J	023694	549C
Baxter, Wendy M	029961	114C
Beach, Harry A	010571	003C
Beagle, Duncan M	024980	186C
Beale, Thomas A	010576	418C
Beebe, Susan E	063085	320C
Behm, F Kay	051902	186P
Bell, Curtis J	049730	350P
Benson, Quinn E	010701	350D
Benson, Robert A	010702	428D
Berger, Paul F	010717	077D
Bergeron, Ronald M	024383	591C
Berry, Annette Jurkiewizc	042275	114C
BeGole, George L	010627	084D
Bielawski, Lawrence M	010786	033C
Biernat, James M Sr	010793	422C
Bill, Gregory D	034096	114C
Binkowski, Don	010807	683D
Blackwell-Hatcher, June E	030983	114P
Blatchford, Anne E	044377	350D
Blount, Nancy McCaughan	025584	114D
Boedeker, Joseph F	033122	550D
Boes, Janet M	037714	580C
Bokos, C Charles	010961	689D
Bolle, William E	010970	625D
Bondy, Robert M	037358	461D
Borchard, Fred L	011003	580C
Borman, Susan D	011016	114C
Borrello, Leopold P	011023	580C
Borsos, Robert L	011025	350C
Bosman, Calvin L	011030	216C
Bouzas, Karen Khalil	041981	540D
Bowen, M Scott	043813	693D
Bowler, Patrick C	025420	218D
Bowman, Leo	034867	515C
Boyd, Christopher S	029107	580D
Boyd, Thomas P	044720	415D
Bradfield, David Martin	027057	114D
Bradley, Russell W	011101	417D
Brady, James	030534	180D
Braunlich, Mark S	032926	421D
Braxton, Margie R	037284	114C
Breck, David F	011152	515C

Name	P Number	Court Code
Breighner, Martin B	011157	076C
Brennan, Megan M	040923	114C
Brennan, Terrence H	027456	551D
Brennan, Theresa M	034510	045D
Brennan, Thomas E Jr	028582	415D
Brennan, Timothy S	041461	381P
Bright, Izetta	029689	114D
Britten, Gordon W	011216	320P
Bronson, Terrence P	026847	421D
Brookover, Thomas W	024039	042D
Brown, Archie Cameron	030360	008C
Brown, Barbara J	039888	454D
Brown, Christopher C	011267	515D
Brown, Elwood L	030069	516P
Brown, Helen E	030642	114C
Brown, Thomas Leo	011303	382C
Brown, William R	011310	623C
Bruce, Gary J	031356	590D
Bruff, John B	011320	422C
Bryant-Weekes, Esther Lynise	045706	114D
Brzezinski, Robert B	011336	387D
Buck, Michael L	027674	003P
Buday, Lynne Marie	035771	352P
Buhl, William C	011366	510C
Bulgarelli, Harold M	011371	461D
Burgess, Janis M	030253	481P
Burress, Daniel A	011445	263C
Burtell, Joseph J	011452	112D
Burton, Freddie G Jr	037600	114P
Buter, David J	027432	218D
Buth, George S	011479	218C
Butts, Robert John	034271	078P
Butzbaugh, Alfred	011492	590C
Byerley, Thomas K	028937	077P
Bakker, Kristin M	049056	298P
Bakker, Margaret Zuzick	031035	003C
Bazzi, Mariam S	068777	114C
Beale, Michael J	044233	418C
Beardslee, Paul K	042177	032D
Bell, Celeste D	041453	186C
Bennett, Robert W	044262	549C
Berger, Brian S	034678	590P
Bianchi, Michelle Snell	039145	260P
Biernat, James Michael Jr	057419	422C
Blount, Christopher Michael	070790	114D
Blubaugh, Eric	055427	582P
Bolser, Benjamin T	047932	010P
Booher, Kimberly L	052670	040D
Borchard, James T	027015	580C
Borrello, Andre R	048651	580C

Name	P Number	Court Code
Boykin, Ulysses W	011082	114C
Braunlich, Mark	023926	421D
Brennan, Mary Ellen T	043706	515P
Brickley, Kathleen M	041930	510D
Bridenstine, Paul J	046410	350D
Brue, Demetria	042062	114D
Brunner, Thomas N	025720	411P
Buchanan, Stacia J	061500	382D
Bunce, Craig E	043747	216D
Burke, Joseph F	033801	008D
Burmeister, Monte J	048732	221D
Cahalan, William Leo	011509	114C
Cahill, Patrick T	023753	250D
Callahan, J William	024391	114C
Callahan, James A	011525	114C
Callahan, Michael J	025721	114C
Campbell, Herman C	011549	651D
Campbell, Patricia B	025351	114P
Campbell, Ross W Jr	011565	008C
Cannon, William H	011579	423D
Caprathe, William J	011596	033C
Caretti, Richard L	031357	422C
Carmody, William W	037454	427P
Carmody, William W	033398	427C
Carney, John R Jr	023261	389D
Carniak, Nancy Tolwin	037601	544D
Carnovale, Dominick R	011633	113D
Carpenter, Nanaruth H	027756	218P
Carr, James E	011647	083D
Carr, Robert W	011654	684D
Carter, Ruth C	040556	114D
Cassidy, Paul	029361	451D
Chahat Ras Jac	024291	294C
Chambanlain Baul II	028006 031682	515C 426C
Chamberlain, Paul H	031662	542D
Charron, Raymond A Chatman, George A	034577	342D 114D
Cherry, Michael H	025111	083C
Cherry, Patrick F	011829	382D
Chmura, John M	041733	683D
Cholack, Eric William	043901	114C
Christensen, J Michael	027411	218D
Chrzanowski, Mary A	039944	422C
Chrzanowski, Robert J	011875	422C
Chrzanowski, Susan R	048846	683D
Church, Elizabeth B	047227	582D
Chylinski, James R	024293	114C
Cicirelli, Sandra A Ference	037975	689D
Cifelli, Gus	011898	042D
Ciungan, Michael F	033601	147D

Name	P Number	Court Code
Clabuesch, David L	027758	030P
Clark, Terry L	032605	580D
Clarke,, Arthur H III	029110	583D
Clarkson, S James	011951	584D
Clarkson, Ward L	036073	084D
Clatterbaugh, James R	011953	084P
Clem, Terrance A	011965	382D
Clements, Martin E	011968	383C
Closz, Harold R III	028260	428D
Clulo, Paul J	011990	418C
Coleman, Donald	039982	114D
Collette, William E	012056	382C
Collier-Nix, Tracy L	026837	186D
Collins, James M	012062	413D
Collins, John B	012064	721D
Colombo, Robert J Jr	025806	114C
Conlin, Patrick J	012126	008C
Conlin, Richard Edmund	025354	079D
Conlon, Patricia N	030116	350P
Connolly, John T Connors, Timothy P	012140 031762	383D 008C
Conover, John L	012147	111D
Cook, James H	012147	254P
Cooley, Richard A Jr	012170	516D
Cooper, Stephen C	012103	584D
Cooper, Jessica R	023242	515C
Cooper, Michael K	028815	211P
Cooper, Richard I	023239	389C
Corden, James T	012226	516D
Corsiglia, George R	012239	003C
Cortes, Pablo	053757	693D
Corwin, Charles D	027138	070C
Costello, Joseph A Jr	033769	421C
Costello, Mary Patricia	012245	421D
Courtright, John T	040153	004D
Cox, Sean F	035729	114C
Coyle, David T	012292	083D
Coyle, James P	012293	350D
Crane, William A	012318	580C
Crawford, William H II	034767	186D
Crockett, George W III	012345	114C
Crouchman, William A	012358	587D
Cummings, John G	012386	516D
Cunningham, Robert E	012396	515D
Curran, Beverly A Curtis, Daphne Means	014405 026255	226D 114C
Cyrul, Richard E	026255	547D
Calkins, Jarod M	064661	421D
Cameron, Thomas C	054636	114C
Canady, Clinton III	023262	382C
canady, crimcon iii	020202	3020

Name	P Number	Court Code
Carpenter, Michael D	049909	418D
Carras, Stephen P	052700	418D
Cavanagh, Jerome C	054872	114P
Cavanaugh, Miriam A	061875	263P
Chupa, Michael C	051333	683D
Clarizio, Michael E	043749	589D
Clark, Robert J	040658	455D
Clarke, Hugh Barrington Jr	030156	382D
Clifton, Gregory A	034052	386D
Cotter, Arthur	038007	455D
Cox, Kevin J	036925	114C
Cronin, Kevin W	038915	003C
Cunningham, Janice K	038700	077C
Cusick, Paul John	070895	114C
D'Agostini, Diane	044512	042D
Daniels, R Max	012484	428C
Danielson, Brent V	025922	411D
Davis, Alton T Jr	024472	221C
Davis, Linda	039851	423D
Davis, Stephen T	023598	150C
Deats, Paul E	023743	073D
Debbrecht, Jodine R	066230	684D
Deegan, Joseph E	012618	385P
Deegan, Peter E	012619	516C
DelVero, Frank R	025524	263D
Deming, Hudson E	012664	256C
Denenfeld, Paul J	036982	218C
Dewane, John E	012735	590C
DeFrancesco, Joseph G	012622	580D
DeGrand, Robert J	012628	150D
DeLuca, Frank J	012656	382D
DeVries, John R	012733	411P
Dignan, Terrance P	027180	
Dillon, John M	012780	
Dimkoff, Graydon W	012790	
Dingell, Christopher D	040930	114C
Dobrich, Susan L	032783	073P
Dodge, Michael E	022836	073C
Doherty, William M	041960	256P
Donahue, John M	038669	590C
Doner, Paul N	012868	033P
Donofrio, Pat M	012880	422C
Donoghue, Robert L	038701	418D
Doss, Theresa	012906	114D
Dosson, Douglas C	026312	549P
Dotson, Norma Y	032430	114D
Dowd, Mary Catherine	043434	186D
Draganchuk, Joyce A	039417	382C
Drain, Gershwin Allen	012937	114C
Drake, H Kevin	031607	690D

Name	P Number	Court Code
Drake, Maggie	035240	114C
Drury, Dennis C	012972	625D
Druzinski, Diane M	048507	422C
Durham, Samuel I Jr	029115	032D
Dwyer, Paul T Jr	013052	254D
Dignan, Thomas J	042382	084P
Distel, Michael J	043814	218D
Doner, Janice E	038956	033D
Dufon, Jeffery J	045292	510C
Duthie, Mark H	033313	426C
Dykman, Melissa K	060988	690D
Economy, R George	013095	382P
Edwards, Prentis	013114	114C
Eggleston, Thomas J	013121	690P
Elden, S J	013136	008D
Elder, Charlene M	055783	114C
Elliott, Philip C	013156	186C
Emmert, Lawrence L	013181	692D
Ernst, J Richard	013220	620C
Ervin, William T	030654	426P
Ethridge, Russell F	032931	223M
Evans, Robert L	013247	114C
Evans, Thomas R	038525	214C
Evans, Vonda R	043475	114C
Evans, William R	013249	425D
Eveland, Thomas S	013253	077C
Ewell, Edward Jr	038962	114C
Easthope, Christopher S	053097	008D
Economopolous, John B	058074	150C
Edwards, Prentis Jr	069337	114D
Elmore, Christina M	068216	218D
Elshenheimer, Kevin A	049293	385C
Engle, Kent D	030288	698P
Erhart, James N	030026	511D
Evans, Wanda A	052837	114D
Fabrizio, Joseph G	060950	081D
Fagerman, William M	027271	070C
Fairbrother, Louis E	013271	515D
Falahee, Charles J Jr	027915	320D
Farabaugh, Richard J	013288	690D
Farah, Joseph J	030439	186C
Farmer, Edward Campbell Jr	013298	428D
Farmer, Nancy A	037648	114D
Farrell, Joshua M	060752	253D
Faunce, Sherman P II	013316	683D
Feeney, Kathleen A	040614	218C
Fekkes, Stephanie S	043549	256P
Ferguson, Robert R	013383	254C
Feyen, Mark A	032369	698P
Fields, John N	026641	590C

Name	P Number	Court Code
Filice, Charles F	013417	382D
Filip, Joseph S	022920	320D
Fisher, James H	026437	256C
Fitzgerald, John E	013491	010P
Fleming, James G	013516	320C
Foley, John F	013549	350C
Foran, Leo K	013556	113D
Ford, Deborah G	035273	114D
Foresman, John D	013573	623d
Forster, Charles M	013577	035C
Fortinberry, Dana L	034205	081D
Foster, John C	028189	422C
Foster, Robert G	013597	294P
Francis, Nancy Cornelia	024700	008P
Frank, Alfred T	045016	580D
Frankel, Marvin F	013640	480D
Fraser, Robert G	013657	418D
Fratarcangeli, Mark A	047117	587D
Freeman, Donald R	013685	186C
Fresard, Patricia Susan	039787	114C
Fricke, Kenneth A	013707	517D
Friedman, Benjamin J	013719	480D
Friedman, Bernard A	013721	042D
Fullerton, Judith A	020455	186C
Faber, Jennifer	058329	218D
Faunce, Jennifer M	043816	683D
Faunce, Suzanne M	058682	683D
Fortino, Brien R	039901	077D
Fowikes, Ronda M	052855	515D
Fox, Todd A	048963	684D
Frawley, Laura A	039644	254C
Fuca, Carrie L	055932	091D
Gadola, John A	046456	186C
Gage, Hilda R	013785	515C
Garbrecht, Allen L	027036	032C
Garcia, Richard Joseph	038996	382P
Gardner, Patricia D	035521	218P
Garian, Kalem E	013852	259D
Garrett, Ruth Ann	037281	114D
Gartin, Claudia Lauchie	032642	114D
Geddis, L Suzanne	035307	263D
George, Kathryn A	044196	422P
Gerou, Michael J	038777	514D
Gibson, Beth A	045659	454D
Giddings, James R	013960	382C
Gilbert, Alice L	013968	515C
Gilbert, Robert S	013974	580C
Gilbert, Thomas S	039947	623D
Giles, Ronald	038107	114D
Gillis, John H Jr	028527	114C

Name	P Number	Court Code
Giovan, William J	014020	114C
Girard, Dennis H	036190	413D
Glaspie, Kim David	031610	072D
Glazer, Lawrence M	014041	382C
Goebel, Robert E Jr	023020	150P
Goedert, Charles G	039645	410D
Goggins, David J	043842	212D
Goldsmith, Mark A	032324	515C
Goodman, Charles R	026443	262C
Goodridge, Julie Creal	042534	008D
Gorsalitz, Stephen D	026933	350C
Gotham, Roy D	023246	038C
Grant, Barry M	014267	515P
Grant, Edward J	014272	320C
Grant, Susan H	033079	040D
Grathwohl, Casper Othello	014282	590C
Graves, James M Jr	024233	428C
Gray, Jimmylee	024850	114D
Green, Tina Brooks	041649	548D
Greig, George A	014362	003P
Grier, David C	014373	583D
Grimm, Fredric A Jr	014395	428D
Groner, David Alan	037921	114C
Gruenburg, Dawnn M	031542	683D
Gubow, David M	024778	480D
Garagiola, Carol Hackett	033371	263P
Garrett, Austin William	073372	114D
Gerds, Carl F III	027221	141M
Gierhart, Amy	051305	072C
Giguere, Gary C Jr	046950	350C
Gill, Harry P	026321	033C
Goodwin, Kirby J	028011	003D
Goostrey, Daniel A	058019	
Gorcyca, Lisa Ortlieb	047882	515P
Graham, W Clayton	046165	588P
Grant, Nanci J	042865	515C
Guinn, G David	056984	186D
Hackell, William H III	039767	451D
Haley, Michael J	024476	623D
Hall, Lysle G	014548	320D
Hallacy, John	042351	032D
Hallmark, Linda S	028066	515P
Halloran, Richard B Jr	025664	114C
Halstead, Donald R	014564	350P
Hamilton, John D	028067	620P
Hamlin, Ward S Jr	022840	583D
Hammer, Richard L Jr	025732	210D
Hammond, John T	014585	590C
Hamre, Paul E	032636	510C
Hannon, Ann L	026277	350D

Name	P Number	Court Code
Hansen, Katherine L	045431	114D
Hansen, Kenneth A	014621	077D
Hansen, Kurt N	014622	214C
Harris, Frederick L	014672	180D
Harrison, Faye M	014687	580P
Hart, John Henry	039794	418D
Harter, Phillip E	024309	032P
Hartsfield, Judy A	034025	114P
Harwood, Pamela R	026737	114C
Hathaway, Amy Patricia	040786	114C
Hathaway, Cynthia Gray	040096	114C
Hathaway, Diane Marie	039999	114C
Hathaway, Michael M	014744	114C
Hathaway, William J	014746	114D
Hausner, John H	014755	114C
Havey, Gordon E	014757	593D
Hayes, Norman R	030063	035P
Hayes-Sipes, Beverly J	042787	114D
Hayman, Archie L	037516	186C
Haynes, Janet A	033411	218P
Heathscott, Lynda L	030091	580C
Hemingsen, Donald R	028528	592D
Hentchel, Robert T	028946	510D
Herrington, David B	040360	030D
Hicks, Timothy G	035198	428C
Higgins, Michael P	014948	383C
Hill-Kennedy, Scott P	041542	040C
Hillary, Patrick	035303	218P
Hines, Elizabeth Pollard	027711	008D
Hoagland, L Kim	035218	114C
Hoekstra, Joel P	023193	218D
Hoffman, Harvey J	033753	077D
Hogg, David A	025559	070D
Hohman, John Alfred Jr	033143	421P
Holman, Gary R	015079	256D
Holmes, John R	015083	032D
Hood, Garfield W	015101	262C
Hood, Karen Fort	042479	114C
Hoopes, Maria Ladas	053470	428D
Hoort, David A	028492	293C
Horn, Carl L Howard, Barry L	015124 023458	591C
Huft, John F	023438	515C
Hughes, Muriel D	036362	580P 114C
Hughes, Richard L	015242	047D
Hull, LaVail E	025275	047D 040P
Hultgren, William C	015255	112D
Humphries, Paula G	031275	114D
Hunt, Keith P	041501	257D
Hunter, Bristol E	015275	625D
nancor, bridge i	010270	0200

Name	P Number	Court Code
Hunter, John G	027417	221P
Hupy, William A	032867	417P
Husum, Carol A	036054	350D
Haenicke, Christopher T	047665	350D
Haley, Vikki Bayeh	043811	425D
Harrison, Sandra A	057456	422P
Hartig, Kristen Nielsen	045155	625D
Hass, Daniel E	037233	417D
Hathaway, Dana Margaret	068588	114C
Hathaway, Daniel A	048434	114C
Hatty, Michael P	030990	263C
Hayes, Roy C III	050042	076C
Hegarty, Charles S	049000	114C
Heise, Catherine L	041614	114C
Hemingway, Kathleen	070627	350D
Herman, Mark A	034735	073C
Hesson, Jennifer Coleman	054946	691D
Hill, Cheryl L	043370	413P
Hoffman, David D	042025	580C
Holmes, Shannon Ann	058705	114D
Holowka, Nick O	026095	383C
Hoogstra, Kathy L	044691	428C
Houten, Margaret M Van	051899	114C
Howard, Donna B	057635	590D
Hulewicz, Michael L	047897	430D
Hulsing, Jon H	044682	216C
Hunt, Loda Eugene Jr	038363	112D
Hunter, Colin G	071821	221C
Iddings, Gregg P	049074	001P
Jaaskelainen, James G	025931	140P
Jackson, Darnell	034737	580C
Jackson, Thomas Edward	022819	114C
Jakubowski, Walter A Jr	015425	683D
James, Donald E	015428	351D
James, Sylvia A	030118	292D
Jameson, Charles W	015435	001P
Jarboe, Carl F	033059	225M
Jefferson, Patricia L	039654	114D
Johnson, Charles W	028926	511C
Johnson, Harold A Jr	015526	078D
Johnson, J Richardson	015527	350C
Johnson, Shelia R	037145	584D
Johnson, Theodore O	023445	007D
Johnston, Donald A III	015554	218C
Jonas, Susan A	037957	261D
Jones, Vera Massey	015595	114C
Jones-Bradley, Vanesa F	032461	114D
Jordon, David L	024248	144D
Joslyn, Patrick Reed	015613	072C
Jourdan, J Phillip	022989	514D

Name	P Number	Court Code
Jurrens, Mark Randall	027637	580D
Justin, James M	015629	320D
Jaconette, Michael L	047209	032P
Jaklevic, Peter	049075	040D
James, Eric	042026	426D
Jamo, James S	036650	382C
Janer, Mark E	034342	033D
Jarbou, Hala Y	055039	515C
Johnson, Adrienne Hinnant	068999	114D
Johnson, Sabrina L	054940	292D
Jones, Kenyetta Sandford	066888	114D
Jones-Coleman, Alicia A	046310	114D
Joseph, Edward J	040575	114P
Kaczmarek, Robert L	015639	580C
Kalmbach, Randy L	015661	692D
Kandrevas, James A	015674	585D
Kangas, Roger W	040816	413D
Keller, Edward M	015809	620D
Kelly, Daniel J	024338	516C
Kelly, Kirsten Frank	033570	114C
Kelly, Mary Beth	040646	114C
Kelly, Timothy J	036209	033D
Kelly, William G	025380	353D
Kennedy, Cornelia G	015876	114C
Kenny, Timothy Michael	023009	114C
Kent, W Wallace Jr	015902	072P
Kersten, James Kurt	032550	691D
Kersten, Kurt G	015914	691D
Kerwin, David P	015915	114D
Keyes, Allen E	015931	581C
Kida, Nancy A	031953	039P
King, Kenneth J	054983	114D
Kingsley, James C	015983	032C
Kirkendall, John N	016010	
Kirwan, John R	016013	
Klaeren, Michael J	032163 049753	320D
Klida, Dawn A Kloote, Richard J	016062	033D 216D
Knoblock, M Richard	024808	030C
Knoll, Bradley S	028449	261D
Kolenda, Dennis C	016129	218C
Koselka, Harvey A	016160	001C
Koselka, Natalia M	016161	001C
Kosnic, Kenneth J	016165	593D
Kostin, Kelley	045198	081D
Kowalski, John F	016181	001B
Kraus, Karl E	016224	030D
Krause, Amy	041113	382D
Kropf, Robert C	016262	517D
	010202	91 <i>1D</i>

Name		P Number	Court Code
Krupp, Frederick S		025781	380P
Kuhn, Richard D		016285	515C
Kuhn,, Richard D Jr		042390	684D
Kukkonen, Phillip L		016287	262D
Kumar, Shalina D		056595	515C
Kusz, Michael J		029262	294D
Kashian, Kirk A		040499	083P
Kavanagh, Sean P		035676	387D
Keith, Terrance A		037738	114P
Kergis, Roberts A		047062	003C
Keuvelaar, John C		037406	033P
Kirkham, Brian K		035111	032C
Klaus, Marcy A		059564	253P
Konschuh, Byron		038504	383C
Kostrzewa, Raymond J Jr		046458	428D
Kreeger, Suzanne Hoseth		042238	293C
Krot, Alexis Grace		068217	250D
Kuhnke, Carol Anne		055348	008C
Lacey, James E		016327	114P
Lamb, Richard Ryan		016362	350C
Lambros, Nicholas J		016368	582C
Lancaster, Arthalu		013069	187D
Langford-Morris, Denise k	Karen	034884	515C
Langston, Deborah L		034839	114D
Latreille, Stanley J		016441	263C
Lauderbach, Jonathan E		051313	418C
Lawless, Janelle A		033152	382C
LaBeau, Michael W		023716	421C
LaFlamme, Richard N		032641	320C
LaRose, Roger J		023316	252D
LaSata, Charles T		042878	590C
LaVille, Jeanine Nemesi		029139	218D
LaVoy, William F		016453	421C
Leaming, John C		016483	033D
Lefere, Carlene G		026616	320D
Levy, Bryan Howard Lewis, Frederick M		025576	584D
		016631	211P
LeDuc, Denis R Liedel, Richard J		016495 016665	547D 000R
Linck, Tom H		016686	428P
Line, Franklin K Jr		028725	032D
Lipscomb, Willie G Jr		025783	114D
Lipsey, Alexander C		028305	350C
Livo, Robert C		016740	078C
Lloyd, Leonia		033450	114D
Logan, Ben H II		016765	218D
Lombard, Arthur J		026234	114C
Long, Kenneth E		016783	350D
Longo, Joseph		029712	184D
Lostracco, Gerald D		016808	084C
,			

Name	P Number	Court Code
Lowe, Ronald W	033915	514D
Lucas, William	016840	114C
Lucido, Sebastian	054825	091D
Ludington, Thomas L	031391	418C
Luoma, Mark E	031242	427D
Lytle, Kerry	032692	698P
Lacost, Julie A	052547	294D
Lacross, Thomas J	036751	007P
Lambourn, Shanade A	062378	688P
Lambrix, Bradley G	037708	255D
Lambros, James P	062099	582C
Lane, Cynthia A	032136	516C
Langton, Lisa	041171	515C
Larkin, Andrea Andrews	035607	144D
Latchana, Mark W	057002	047D
Law, T David	052935	461D
Leiber, Dennis B	022889	218C
Lightvogt, Pamela L	047677	350C
Lillard, Qiana D	064230	114C
Lincoln, Sarah Soules	061907	032C
Lisznyai, Sara S	043799	260D
Lohmeyer, Cheryl E	055710	421P
Maceroni, Michael S	030042	593D
Maceroni, Peter J	016922	422C
Mack, Laura Redmond	047612	687D
Mack, Milton L Jr	025193	114P
Mackie, James B	016939	298D
MacDonald, John E	016914	514D
MacDonald, Kathleen I	038029	114C
MacDonald, Michael W	033780	582D
MacKenzie, Brian W	024097	461D
Maher, Cathie B	033121	114P
Maher, Martin T	024099	
Maloney, Paul L	025194	
Maltby, R Terry	025295	581P
Manderfield, Paula J	034319	382C
Manning, Sheila Gibson	037512	114C
Marable,, Herman Jr	048326	186D
Marcus, James A	017078	581D
Marietti, William C	017085	428C
Markey, Jane E	032723	218D
Martin-Clark, Miriam B	034684	114D
Martinez, Michael C	044500	515D
Martlew, Jeffrey L	026563	589C
Martone, Michael A	036550	625D
Massie, Joel L	030622	038P
Mattson, Ann E	029910	008D
Matuzak, Michael J	033668	688C
May, Richard William	023180	076D
Mayfield, Mabel Johnson	041498	590P
	0 11 100	0001

Name	P Number	Court Code
Mazur, R Darryl	023327	320D
McAra, Michael D	025863	186D
McBain, John G Jr	047476	320C
McCabe, Mark C	026329	183D
McCabe, Pamila J	033783	415D
McCann, James R	017278	387D
McCann, Kathleen J	029828	387D
McCarthy, Kathleen M	048821	114C
McCartney, John H	017290	292D
McCauley, Patrick H	017298	350C
McConico, William C	064258	114D
McCormick, James R	017333	623D
McCready, William H	017343	620P
McCree, Wade H	037626	114C
McDevitt, Mary E	017357	
McDonald, Charles W	017361	
McDonald, John James	017370	
McDonald, Stewart D	030191	
McDonell, Thomas W	017377	
McDowell, Amy	052898	256C
McGraw, Patrick J	034430	
McKnight, Gail	027420	689D
McLaughlin, Thomas P	026570	
McManus, William L	017519	075D
McNally, Gerald E	017531	
McNally, Michael K	035803	
Meek, Stuart F Jr	017581	
Menezes, Marco S	043539	
Mester, Fred M	017653	515C 6
Meter, Patrick M	023536	580C
Metry, Theodore A	047087	228M
Meyers, Hannes Jr	017675	261D
Micklow, Patricia L	027201	413D
Middleton, Jeffrey C	033555	075D
Miel, Charles H	017698	293C
Mikkola, John A	017714	262P
Milhouse, Donna R	036958	114D
Millender, Beatrice Karen Pennie	041467	114D
Miller, Cylenthia LaToye	055928	114D
Miller, Donald G	035064	422C
Miller, Sheila A	044565	431D
Miller, Stephen B	023152	032C
Mills, Joel I	017795	688D
Moiseev, Susan M	027303	584D
Monaghan, John D	057387	516D
Monaghan, John R	017890	516P
Monton, Anthony A	026051	255C
Moore, Eugene Arthur	017924	515P
Moore, Marion A	017933	114D
Moore, Warfield Jr	017938	114C

Name	P Number	Court Code
Morcom, Claudia House	017955	114C
Morris, Donna T	028829	418P
Morris, Melinda	017986	008C
Morrow, Bruce U	032526	114C
Morse, Patricia A	034633	211D
Moskwa, Pamela A	033825	421P
Mulhauser, Frederick R	028895	511P
Mullally, Neil G	022857	428P
Murkowski, David M	035026	218P
Murphy, Dennis F	031907	211C
Murphy, John A	024492	114C
Murray, Christopher M	043849	114C
Myles, William F	033737	620C
Mytnyk, Peter H Jr	023776	550D
Maceroni, James M	061759	422C
Mack, Michael G	031173	010P
Manley, Jennifer J	059603	111D
Marlinga, Carl J	017102	422C
Martin, Christopher P	058765	620P
Matis, Jeffrey S	051284	515P
Matthews, Cheryl A	044761	515C
Mauer, John Douglas	041845	077C
Mazzuchi, Jennifer A	051418	413C
McConnell, Mark A	046434	689D
McDonald, Karen D	059083	515C
McGinnis, Maureen M	066069	625D
McKay, Michael T	075609	510D
McLellen, Donald J	028115	546P
McMillen, Phyllis C	028180	515C
Mead, John D	066469	039D
Meinecke, Derek W	062510	551D
Mertz, George J	064015	221C
Meter, Barbara L	045495	580P
Miedema, Karen Jongekrijg	034879	
Mienk, Roy G	047899	214C
Miner, Jan A	052799	033P
Morris, Patricia T	046036	033F
Mulder, Judith K	042268	264D
Murray, E Patrick	018122	184D
Nebel, Charles C	039695	427P
Neilson, Susan Bieke	031876	114C
Neithercut, Geoffrey L	025466	186C
Neitzel, Donald C	018218	428D
Nelson, Allen J	018224	186P
Nelson, Charles A	018226	320C
Nelson, Ralph H	024437	544D
Nelson, Thomas E	027645	590P
Nettles-Nickerson, Beverley F		382C
Neukom, Albert J	022882	260R
Newblatt, David J	045306	186C

Name	P Number	Court Code
Newcombe, Scott J	018261	033D
Nichols, James K	022831	592C
Nichols, Rudy J	024106	515C
Nicholson, David C	018286	516D
Nicholson, Julie A	040515	544D
Nicita, Anthony	018292	621D
Nimomiya, Christopher S	048885	294D
Noble, Richard E	037857	688D
Noble, Russell E	018317	320C
Noe, Margaret Murray-Scholz	037491	001C
Noecker, James	018319	075C
Nolan, Michael Jeffrey	042298	428D
Nordstrom, Robert PM	018335	010P
North, Thomas B	033880	
Nowicki, James F	018357	
Nye, Michael E	023897	260P
Nykamp, Wesley J	018370	216C
Nykiel, Edward J	042017	691D
Nance, Debra	058238	584D
Nellis, Jeffrey C	041953	389P
Nelson, Larry	024869	385D
Nichols, Ronald C	035639	541C
Nolan, Geoffery Thomas	062957	428C
Norlander, James D	023527	032D
O'Banner-Owens, Jeanette	031958	114D
O'Brien, Daniel Patrick	051394	515C
O'Brien, Francis X	018381	515C
O'BRIEN, DARLENE A	033182	008P
O'Connell, Peter D	025702	426D
O'GRADY, PATRICK W	059550	083C
O'Hair, John D	018432	114C
O'HARA, JEFFREY J	038789	219D
O'NEILL, JULIE A	064544	077D
O'Sullivan, Pamela Gilbert	036188	422P
Oakley, Brian A	040682	548D
Obrien, Colleen A	033095	515C
Odette, Christopher	027387	215D
Officer, Brigette R	047755	259D
Olzark, Roland L	018490	114C
Oppliger, Ernest F	018513	516C
Oster, Joseph Craigen	047294	587D
Osterhaven, Calvin E	028820	077C
Owens, Donald S	018574	382P
Oxholm, Maria L	042619	114C
Osaer, Michael R	030682	651D
Owdziej, Julia Bramlage	042715	008C
Page, Richard A	038555	004D
Pajtas, Richard M	018594	076C
Pannucci, Ronald H	018617	428C
Parker, Linda V	043143	114C

Name	P Number	Court Code
Parker, Marla E	031818	180D
Parrott, David M	038424	549D
Parsons, Charles R	032759	380P
Paruk, Paul J	036663	250D
Paruk, Walter Adam	018676	000R
Pasarela, Richard J	018678	428D
Passenger, Donald H	039384	218D
Pasula, Angela	032275	590D
Pavlich, Scott L	028593	078C
Pearson, Glenn A	028351	150D
Penn, Shelton C	018767	032D
Penzien, Eugene C	018775	033C
Perlos, Alexander C	018797	320C
Perry, Nathaniel C III	037492	186D
Pestka, Steven Mitchell	029517	218C
Pezzetti, Elizabeth M	039605	515P
Phillips, Julie K	046459	517D
Phillips, Thomas J	024771	623D
Phillipson, Herbert E Jr	018881	073P
Pickard, Timothy P	024114	001C
Pierce, Lynne A	030546	228M
Pikkarainen, A John	018912	263D
Pittman, Gregory Christopher	044791	428P
Pitts, Frances	024963	114P
Plackowski, Bruce E	028224	412D
Plakas, James	052722	514D
Platzer, Cynthia S	033811	516D
Plawecki, Mark J	040391	113D
Popke, Lita Masini	035686	114C
Post, Edward R	026800	216C
Post, Kenneth D	019027	264D
Potts, Wendy Lynn	029604	515C
Power, Thomas G	024270	623C
Powers, Dennis N	024757	461D
Preisel, Clayton E	019081	383P
Pugh, Douglas A	019128	007P
Pytell, Robert H	019147	223D
Palmer, Daniel S	043351	252D
Parks, Steven C	034813	150D
Pattison, Robert K	046598	075D
Perkins, David A	038750	114C
Pierangeli, Gerald Scott	057316	351C
Poer, Jonathan L	028028	001D
Pope, Charles J	025389	721D
Pope, Michael K	048635	038C
Prill, Gerard M	054451	030C
Quist, George J	043884	218C
Radzibon, Kenneth A	027713	546P
Randon, Mark A	047136	114D
Ransom, Robert M	019226	186C

Name	P Number	Court Code
Rashid, James J	031248	114C
Ratner, Marvin	023959	032D
Raven, Mark D	033625	389P
Reader, Carol Sue	047976	263D
Reader, David J	027877	263C
Reck, Susan L	031144	263P
Redford, James Robert	038462	218C
Redmond, Norene S	045264	141D
Reed, Gary K	027878	032P
Reid, Clarence A Jr	019312	584D
Reincke, Julie H	031573	256D
Rentfrow, Stacey A	055910	073D
Richards, William J	019417	084D
Rick, Michelle M	045170	589C
Riker, Dale A	019446	186D
Robbins, Kevin F	037632	114D
Roberson, Dalton A	019493	114C
Roberts, Ramona M	035725	186D
Robertson, Marvin E	025876	589P
Robinson, David S Jr	024413	114D
Rodgers, Philip E Jr	029082	623C
Rolfs, Craig A	019586	417P
Root, Kathryn Joan	028092	419P
Root, Lawrence C	025474	040C
Ross, Gregory S	031377	581D
Royster, C Lorene	031002	114D
Ruck, John C	019743	428C
Rumora, Matthew R	024361	224M
Runco, William J	034990	112D
Rush, William R	019767	426D
Ryan, Daniel P	042249	114C
Ryan, Harold M	019797	
Ramsey, Kelly	039321	
Ranchilio, Rachel	064675	
Rappleye, Diane M	048973	
Reeds, Travis	055996	461D
Riffel, David C	058808	419C
Roggenbuck, Amanda L	063764	072P
Rossi, J Joseph	053941	218C
Sabaugh, Matthew P	056208	683D
Salomone, Geno	036342	621D
Sanborn, Kenneth N	019868	422C
Sanders, Brenda K	037845	114D
Sanderson, Donald L	024179	260D
Santia, Marco Angelo	023102	550D
Santoni, Richard A	030598	350D
Sapala, Michael F	019891	114C
Sauer, William R Sawicki, Daniel	024865	037D
Schaefer, Kimberly A	019925 040667	551D
ochaeter, Kimperty A	04000/	218D

Name	P Number	Court Code
Schaefer, Philip D	019949	350C
Schaeffer, Margaret G	019951	551D
Schillinger, Wilbur	019985	590P
Schipper, Michael Lee	042154	256d
Schma, William G	025394	350C
Schmidt, Kenneth W	025211	033C
Schmucker, Chad C	027883	320C
Schnelz, Gene	020038	515C
Schofield, Scott	026499	590D
Schrock, Sterling R	028310	590d
Schwartz, Michael D	020134	422C
Scorsone, Bruce J	020159	580D
Scott, Justus C	029496	383P
Scully, Jack William	023713	591P
Segesta, Benedict	020194	141M
Serra, Rudolph A	035720	114D
Servaas, Steven R	020230	545D
Servitto, Deborah A	034427	422C
Shaw, Richard H	020304	256P
Sheehy, James P	020321	544D
Sheeran, Joseph K	028575	033C
Shelton, Donald E	023920	008C
Shepherd, Douglas P	033044	651D
Sheridan, James E	020352	001D
Sheridan, Stephen E	023398	003D
Shipman, Dean J	020378	000R
Shumaker, Thomas E	020409	075P
Sierawski, Stephen S	048009	593D
Sill, Frederick O	020459	218D
Simmons, Louis F Jr	020491	114C
Simon, Charles W Jr	020494	293C
Simpson, J Cedric	039536	009D
Sindt, Conrad J	026033	032C
Skinner, Edward L	020552	592P
Skinner, Michael F	036261	077P
Skocelas, Joseph S	031714	003D
Slagle, Thomas D	043334	294P
Slavens, Mark T	031672	114C
Small, Kimberly	039062	042D
Smith, Martin J	020689	141M
Smith, Michael R Smith, Thomas G	030865	260C 689D
Smith, Virgil C	020712	
Smolenski, Michael Robert	020714 020728	114C 218C
Smolenski, Sara J	035119	219D
Snow, Roman J	020747	219D 218C
Sobotka, Virginia A	020747	112D
Soet, H David	020769	218C
Solka, Thomas L	024372	413C
Somers, Mark W	035821	112D
Johnstof Halk W	000021	1 1 L L L

Name	P Number	Court Code
Sosnick, Edward	020796	515C
Southern, Noceeba	055229	114D
Spier, Robert E	020840	422P
Stacey, Michael L	020866	114C
Stapleton, William W	020903	411D
Stark, Charles H	020907	412C
Stecco, Larry	020929	425D
Steeh, George C	020933	422C
Steenland, Catherine B	045113	188D
Stelt, James R	020970	515D
Stempien, Jeanne	031381	114C
Stephens, Cynthia Diane	028417	114C
Stewart, Gary A	021014	003D
Stith, Chris E	021035	114D
Stowe, David L	029684	623P
Strome, Fraser T	043804	262P
Strong, Craig S	021103	114C
Stutesman, Paul E	046810	075C
Sullivan, Brian R	035154	114C
Sullivan, Lisa	051265	589P
Supina, Gerald J	021169	293P
Sutherland, William J	021179	621D
Sutton, Daniel L	035210	549D
Svenson, Vesta	021184	114D
Swallow, Joseph P	021187	007C
Swank, Donald L	021189	691D
Swartz, David Scott	022850	008C
Switalski, Mark S	028201	422C
Switalski, Matthew S	051433	422C
Sykes, Robert S Jr	040465	293P
Szlinis, William J	021226	548D
Szymanski, David J	034649	114P
Szymanski, Henry J	021233	114C
Sabree, Aliyah	074756	114D
Salamey, Sam A	038823	112D
Sauter, Jeffrey Schaedler, Laura J	029706 032303	077D 001D
Schaefer, Ronald J	056466	293C
Schwedler, C Joseph	026055	293C 085P
Servitto, Edward A Jr	027600	422C
Servitto, Michael E	066434	422C
Shamo, M John	020263	587D
Simon, Charles W	035855	592P
Skutt, Richard M	020564	114C
Slaven, Joseph D	061705	621D
Smedley, Annette Rose	063987	428C
Sniegowski, Susan Kasley	060266	389C
Snow, Martha M	045204	114C
Snyder, Valerie	054732	076P
Springstead, Robert D	048639	255C
<u>.</u> ,		

Name	P Number	Court Code
Stanton, Melanie D	042969	623P
Stempien, Marvin R	020972	514D
Stepka, Michael S	043940	623C
Stewart, Matthew J	058047	084C
Sullivan, Paul J	024139	218C
Tabbey, Kirk W	033353	722D
Tacoma, Kenneth L	031194	070P
Tahvonen, Randy L	023411	589C
Talbot, Michael J	021245	114C
Talon, Lawrence Stuart	036707	114C
Tarrant, Kyle Higgs	024286	580D
Taylor, Ronald J	021304	590C
Teeple, Donald A	024452	581C
Templin, Robert Lewis Jr	021323	515C
Tennen, Harvey F	021328	114C
Teranes, Paul S	021332	114C
Tertzag, Kaye	021342	114C
Theile, Michael J	028100	186C
Theophelis, James L	021357	077P
Thomas, Deborah A	028734	114C
Thomas, Edward M	021371	114C
Thomas, Preston G	036627	515D
Thomas, Terrence R	021388	690C
Thomassen, Pieter GV	021391	008D
Thompson, M T Jr	028291	580D
Thorburn, James S	021427	515C
Tiem, Thomas A Van Sr	021776	114D
Tighe, Karen	026913	033P
Timmers, Richard H	021463	693D
Timmers, Steven M	041968	693D
Tingstad, Anders B Jr	021468	038D
Titus, Harry M	021477	580D
Tolen, Lynda Alene	027995	590D
Torres, Isidore B	028455	114C
Townsend, James E	021523	216C
Townsend, Leonard	021524	114C
Troester, Edmund M	021577	580P
Tschirhart, Philip S	021599	078D
Turfe, David D	044591	113D
Turkelson, Eugene I	021625	688P
Turner, Robert J	028436	410D
Tyner, Deborah G	033227	515C
Thane, Nancy L	038918	072P
Thomas, Stephan T	021387	516D
Thompson, David A	052090	411C
Toia, Joseph	036763	422C
Tomlinson, David C	028619	075P
Tomlinson, John D	045917	516D
Trice, Manvel III	063072	580D
Trusock, Mark A	038156	218C

Name	P Number	Court Code
Uhle, Alvan F	021666	083P
Ulrich, Lowell R	025958	582P
Unger, John W	021679	035P
Urick, Walter A	021684	255P
Valasco, Glenn C	021691	543D
Vandercook, Susan E	025631	320P
Vanepps, Michael	038491	428D
Venema, Sherwin J	021807	690D
Versluis, Peter P	044104	220D
Vitale, Jack	021847	421D
Viviano, Antonio P	021848	422C
Voet, Raymond P	040823	293D
Vollbach, Richard E Jr	046137	591P
Voss, Douglas JM	024678	214D
Valentine, Victoria A	058546	515C
Valvo, Karen Q	056974	008D
Viviano, David F	056467	422C
Viviano, Kathryn A	060219	422C
Wadel, Peter J	023335	389D
Walker, Cynthia Thomas	035304	515D
Wallace, Ted	033050	114D
Walsh, Francis L	021943	549D
Ward, William B	021981	550D
Warren, Michael D	047372	515C
Waterstone, Mary M	012151	114C
Weber, John R	022070	413C
Weigle, Brent R	038888	083D
Weiss, Robert E	022148	186P
Wells, Richard D	022177	589D
Welty, William D	024493	075D
Westra, Vincent C	035348	350D
Widgeon, Betty	032596	516D
Wiegand, Kimberley	044050	
Wierengo, Andrew	022812	_
Wiewiora, John	042829	
Wilder, Kurtis T	037017	008C
Wiley, Dennis M	028314	455D
Williams, Carolyn J	022335	350P
Willis, Frank D	023918	510P
Wirth, Charlotte L	030727	540D
Wisti, Mark A	039345	262D
Wittenberg, James L Wood, Frederick L	062323 026917	037D
	020917	083P
Wood, James J Wood, Robert A		382D
Wygonik, Richard	022530 022591	454D 112D
Wagner, Michael	044021	112D 114D
Walker, Shannon N	062421	114D 114C
Weber, Karl	055335	297D
Weipert, Michael A	035050	421C
morpore, minimum m	00000	1210

Name	P Number	Court Code
West, Michael L	034472	516C
White, Daniel S	033070	421C
Wickens, Mark S	030845	031P
Williams, Larry D Jr	067838	114D
Wilson, Thomas D	042371	320C
Yates, Christopher P	041017	218C
Yenior, Allen C	043739	620D
Yeotis, Thomas C	022621	186C
Yokich, Tracey A	038377	422C
Young, Joan E	024377	515C
Youngblood, Carole F	039756	114C
Yuille, Richard B	022664	186C
Yost, Tina M	055309	032C
Zaborowski, Henry	022672	548D
Zahra, Brian K	040896	114C
Zelenak, David J	034112	386D
Zeleznik, Joseph D	022706	481P
Zemaitis, Daniel V	032490	218C
Ziolkowski, Robert L	022745	114C


<sup>\* -</sup> Court code of 000D indicates deceased

JUDGE COUNT = 1169

<sup>\* -</sup> Court code of 000R indicates retired

## **Conviction Disposition**

**Summary** 



	CONVI	CTION D	ISPOSI'	TION SU	JMMARY	FOR	2020	O		PAG	E 1
001C ADRIAN		Al	NNA MAI	RIE ANZ	ZALONE						63267
MERIT DISMISS	INTOX	IMPAIR	DEATH	INJUR	ZEROT	CDL	MIP	ID	ENDGR	OWPD	TOTAL
NO PROS DISM											
TRIAL ACQUIT											
CONVICTIONS	2										2
TOTALS	2										2
AVG JAIL											
MOST FREQUENT											
AVG COMM SRV											
MOST FREQUENT											
AVG FINE	1968										
MOST FREQUENT	2168										
TREAT REHAB 0 Conv.	ictions	s reduce	ed to 1	Non-Alo	cohol d	offer	nses				
003C ALLEGA	N	MAR	GARET :	ZUZICK	BAKKEI	3					31035
MERIT DISMISS	INTOX	IMPAIR	DEATH	INJUR	ZEROT	CDL	MIP	ID	ENDGR	OWPD	TOTAL
NO PROS DISM	2										2
TRIAL ACQUIT											
CONVICTIONS	29	2								1	32
TOTALS	31	2								1	34
AVG JAIL	111	47								1	
MOST FREQUENT	30	93								1	
AVG COMM SRV	41	2									
MOST FREQUENT		5									
AVG FINE	997	442								1145	
MOST FREQUENT	50	835								1145	

TREAT REHAB

O Convictions reduced to Non-Alcohol offenses

003C ALLEGAN William A. Baillargeon 38047

INTOX IMPAIR DEATH INJUR ZEROT CDL MIP ID ENDGR OWPD TOTAL

MERIT DISMISS

NO PROS DISM

TRIAL ACQUIT

CONVICTIONS 1 1

TOTALS 1

AVG JAIL

MOST FREQUENT

AVG COMM SRV

MOST FREQUENT

AVG FINE 1458

MOST FREQUENT 1458

TREAT REHAB

O Convictions reduced to Non-Alcohol offenses

003C ALLEGAN ROBERTS A KERGIS 47062

INTOX IMPAIR DEATH INJUR ZEROT CDL MIP ID ENDGR OWPD TOTAL MERIT DISMISS

NO PROS DISM 3

TRIAL ACQUIT

CONVICTIONS 20 6 1 1 28

TOTALS 23 6 1 1 31

AVG JAIL 102 65

MOST FREQUENT 90 2

AVG COMM SRV 22 6

MOST FREQUENT

AVG FINE 843 651

MOST FREQUENT 1578 50

TREAT REHAB

007C ALPENA MICHAEL G. MACK 31173

INTOX IMPAIR DEATH INJUR ZEROT CDL MIP ID ENDGR OWPD TOTAL

MERIT DISMISS

NO PROS DISM 1

TRIAL ACQUIT

CONVICTIONS 2 2

TOTALS 3

AVG JAIL 121

MOST FREQUENT

AVG COMM SRV

MOST FREQUENT

AVG FINE 432

MOST FREQUENT

TREAT REHAB

O Convictions reduced to Non-Alcohol offenses

007C ALPENA THOMAS J LACROSS 36751

INTOX IMPAIR DEATH INJUR ZEROT CDL MIP ID ENDGR OWPD TOTAL

MERIT DISMISS

NO PROS DISM

TRIAL ACQUIT

CONVICTIONS 4

TOTALS 4

AVG JAIL

MOST FREQUENT

AVG COMM SRV

MOST FREQUENT

AVG FINE 200

MOST FREQUENT 500

TREAT REHAB

007C ALPENA BENJAMIN T BOLSER 47932 INTOX IMPAIR DEATH INJUR ZEROT CDL MIP ID ENDGR OWPD TOTAL MERIT DISMISS NO PROS DISM TRIAL ACQUIT CONVICTIONS 4 2 6 TOTALS 4 AVG JAIL 108 MOST FREQUENT AVG COMM SRV 24 45 MOST FREQUENT 90 AVG FINE 716 1198 MOST FREQUENT 1030 1348 TREAT REHAB O Convictions reduced to Non-Alcohol offenses 22850 008C ANN ARBOR David Scott Swartz INTOX IMPAIR DEATH INJUR ZEROT CDL MIP ID ENDGR OWPD TOTAL MERIT DISMISS NO PROS DISM TRIAL ACQUIT CONVICTIONS 7 1 1 9 TOTALS 1 1 9 AVG JAIL MOST FREQUENT AVG COMM SRV MOST FREQUENT AVG FINE

MOST FREQUENT

TREAT REHAB 2

O Convictions reduced to Non-Alcohol offenses

008C ANN ARBOR Archie Cameron Brown 30360

INTOX IMPAIR DEATH INJUR ZEROT CDL MIP ID ENDGR OWPD TOTAL

MERIT DISMISS

NO PROS DISM

TRIAL ACQUIT

CONVICTIONS 4 4

TOTALS

AVG JAIL

MOST FREQUENT

AVG COMM SRV

MOST FREQUENT

AVG FINE

MOST FREQUENT

TREAT REHAB 2

O Convictions reduced to Non-Alcohol offenses

008C ANN ARBOR DARLENE A. O'BRIEN 33182

INTOX IMPAIR DEATH INJUR ZEROT CDL MIP ID ENDGR OWPD TOTAL MERIT DISMISS

NO PROS DISM

TRIAL ACQUIT

CONVICTIONS 10 1 11

TOTALS 10 11

AVG JAIL

MOST FREQUENT

AVG COMM SRV

MOST FREQUENT

AVG FINE

MOST FREQUENT

TREAT REHAB 4

008C ANN ARBOR JULIA BRAMLAGE OWDZIEJ 42715

INTOX IMPAIR DEATH INJUR ZEROT CDL MIP ID ENDGR OWPD TOTAL

MERIT DISMISS

NO PROS DISM 1 1

TRIAL ACQUIT

CONVICTIONS 2 1 4 7

TOTALS 2 1 4 1 8

AVG JAIL

MOST FREQUENT

AVG COMM SRV

MOST FREQUENT

AVG FINE

MOST FREQUENT

TREAT REHAB

O Convictions reduced to Non-Alcohol offenses

008C ANN ARBOR CAROL ANNE KUHNKE 55348

INTOX IMPAIR DEATH INJUR ZEROT CDL MIP ID ENDGR OWPD TOTAL MERIT DISMISS 1  $\ensuremath{\mathsf{1}}$ 

NO PROS DISM

TRIAL ACQUIT

CONVICTIONS 11 11

TOTALS 12 12

AVG JAIL

MOST FREQUENT

AVG COMM SRV

MOST FREQUENT

AVG FINE

MOST FREQUENT

TREAT REHAB

030C BAD AXE 54451 GERALD M PRILL

INTOX IMPAIR DEATH INJUR ZEROT CDL MIP ID ENDGR OWPD TOTAL

MERIT DISMISS

NO PROS DISM

TRIAL ACQUIT

CONVICTIONS 14 2 16

TOTALS 14 2 16

AVG JAIL 258 61

MOST FREQUENT 365 93

AVG COMM SRV

MOST FREQUENT

AVG FINE 669 253

MOST FREQUENT 798 258

TREAT REHAB 1

O Convictions reduced to Non-Alcohol offenses

031C BALDWIN MARK S. WICKENS 30845

INTOX IMPAIR DEATH INJUR ZEROT CDL MIP ID ENDGR OWPD TOTAL MERIT DISMISS

NO PROS DISM

TRIAL ACQUIT

CONVICTIONS 4 4

TOTALS 4

AVG JAIL 259 365

MOST FREQUENT 365 365

AVG COMM SRV

MOST FREQUENT

AVG FINE 1149

MOST FREQUENT 1198

TREAT REHAB

032C BATTLE CREEK John Hallacy 42351

INTOX IMPAIR DEATH INJUR ZEROT CDL MIP ID ENDGR OWPD TOTAL

MERIT DISMISS 1

NO PROS DISM

TRIAL ACQUIT

CONVICTIONS 12 12

TOTALS 13

AVG JAIL

MOST FREQUENT

AVG COMM SRV

MOST FREQUENT

AVG FINE

MOST FREQUENT

TREAT REHAB

O Convictions reduced to Non-Alcohol offenses

032C BATTLE CREEK SARAH SOULES LINCOLN 61907

INTOX IMPAIR DEATH INJUR ZEROT CDL MIP ID ENDGR OWPD TOTAL MERIT DISMISS 2  $\ 2$ 

NO PROS DISM

TRIAL ACQUIT

CONVICTIONS 5

TOTALS 7

AVG JAIL

MOST FREQUENT

AVG COMM SRV

MOST FREQUENT

AVG FINE

MOST FREQUENT

TREAT REHAB

	CONVI	CTION DISPOSI	ITION SUMMARY	FOR 2020	PAG	E 9
033C BAY CI	TY	F	HARRY P GILL			26321
MERIT DISMISS	INTOX	IMPAIR DEATH	H INJUR ZEROT	CDL MIP ID EN	DGR OWPD	TOTAL
NO PROS DISM	2					2
TRIAL ACQUIT						
CONVICTIONS	11	1				12
TOTALS	13	1				14
AVG JAIL	33					
MOST FREQUENT						
AVG COMM SRV						
MOST FREQUENT						
AVG FINE	1020	2	258			
MOST FREQUENT	758	2	258			
TREAT REHAB 0 Conv	2 rictions	s reduced to	Non-Alcohol	offenses		
033C BAY CI	TY	Ċ	Joseph K. She	eran		28575
MERIT DISMISS	INTOX	IMPAIR DEATH	H INJUR ZEROT	CDL MIP ID EN	DGR OWPD	TOTAL
NO PROS DISM	1					1
TRIAL ACQUIT						
CONVICTIONS	18	3			1	22
TOTALS	19	3			1	23
AVG JAIL	71	14				269
MOST FREQUENT		29				269
AVG COMM SRV	22					60
MOST FREQUEN						60
AVG FINE	603	494				758

758

MOST FREQUENT 758 526

TREAT REHAB 10 1
0 Convictions reduced to Non-Alcohol offenses

033C BAY CITY Dawn A. Klida 49753

INTOX IMPAIR DEATH INJUR ZEROT CDL MIP ID ENDGR OWPD TOTAL

MERIT DISMISS

NO PROS DISM

TRIAL ACQUIT

CONVICTIONS

TOTALS

AVG JAIL

MOST FREQUENT

AVG COMM SRV

MOST FREQUENT

AVG FINE 598

MOST FREQUENT 598

TREAT REHAB 1

O Convictions reduced to Non-Alcohol offenses

035C BELLAIRE KEVIN A ELSHENHEIMER 49293

INTOX IMPAIR DEATH INJUR ZEROT CDL MIP ID ENDGR OWPD TOTAL MERIT DISMISS

NO PROS DISM

TRIAL ACQUIT

CONVICTIONS 1 1

TOTALS 1

AVG JAIL 120

MOST FREQUENT 120

AVG COMM SRV

MOST FREQUENT

AVG FINE 698

698 MOST FREQUENT

TREAT REHAB

038C BESSEMER MICHAEL K POPE 48635

INTOX IMPAIR DEATH INJUR ZEROT CDL MIP ID ENDGR OWPD TOTAL

MERIT DISMISS

NO PROS DISM

TRIAL ACQUIT

CONVICTIONS 1

TOTALS 1

AVG JAIL

MOST FREQUENT

AVG COMM SRV

MOST FREQUENT

AVG FINE

MOST FREQUENT

TREAT REHAB

O Convictions reduced to Non-Alcohol offenses

039C BEULAH DAVID A THOMPSON 52090

INTOX IMPAIR DEATH INJUR ZEROT CDL MIP ID ENDGR OWPD TOTAL

MERIT DISMISS

NO PROS DISM

TRIAL ACQUIT

CONVICTIONS 10 10

TOTALS 10 10

AVG JAIL 72

MOST FREQUENT 30

AVG COMM SRV 3

MOST FREQUENT

AVG FINE 2408

MOST FREQUENT 1648

TREAT REHAB

040C BIG RAPIDS RONALD C NICHOLS 35639

INTOX IMPAIR DEATH INJUR ZEROT CDL MIP ID ENDGR OWPD TOTAL

MERIT DISMISS

NO PROS DISM

TRIAL ACQUIT

CONVICTIONS

TOTALS

AVG JAIL 3

MOST FREQUENT 3

AVG COMM SRV 60

MOST FREQUENT 60

AVG FINE 880

MOST FREQUENT 880

TREAT REHAB

O Convictions reduced to Non-Alcohol offenses

040C BIG RAPIDS Scott P. Hill-Kennedy 41542

INTOX IMPAIR DEATH INJUR ZEROT CDL MIP ID ENDGR OWPD TOTAL MERIT DISMISS

NO PROS DISM 1 1

TRIAL ACQUIT

CONVICTIONS 3 1 4

TOTALS 4 1 5

AVG JAIL 97 120

MOST FREQUENT 180 120

AVG COMM SRV 45 45

MOST FREQUENT 45 45

AVG FINE 630 405

MOST FREQUENT 670 405

TREAT REHAB

	CONVI	CTION D	ISPOSI'	TION S	JMMARY	FOR	2020	0		PAG	E 13
040C BIG RA	APIDS		P	ETER J	AKLEVI	С					49075
MERIT DISMISS	INTOX	IMPAIR	DEATH	INJUR	ZEROT	CDL	MIP	ID	ENDGR	OWPD	TOTAL
NO PROS DISM	1	1							1		3
TRIAL ACQUIT											
CONVICTIONS	17										17
TOTALS	18	1							1		20
AVG JAIL	205										
MOST FREQUENT	180										
AVG COMM SRV	54										
MOST FREQUENT	60										
AVG FINE	989										
MOST FREQUENT	1410										
TREAT REHAB											
0 Conv	riction	s reduce	ed to 1	Non-Alo	cohol	offe	nses				
0 Conv				Non-Alo							52670
	APIDS		K	IMBERL	Y L BO	OHER		ID	ENDGR	OWPD	
040C BIG RA	APIDS INTOX		K	IMBERL	Y L BO	OHER		ID	ENDGR	OWPD	
040C BIG RAMERIT DISMISS	APIDS INTOX		K	IMBERL	Y L BO	OHER		ID	ENDGR	OWPD	TOTAL
040C BIG RAMERIT DISMISS NO PROS DISM	APIDS INTOX		K	IMBERL	Y L BO	OHER		ID	ENDGR	OWPD	TOTAL
040C BIG RAMERIT DISMISS NO PROS DISM TRIAL ACQUIT	APIDS INTOX	IMPAIR	K	IMBERL	Y L BO	OHER		ID		OWPD	TOTAL 2
040C BIG RAMERIT DISMISS  NO PROS DISM  TRIAL ACQUIT  CONVICTIONS	APIDS INTOX 2	IMPAIR	K	IMBERL	Y L BO	OHER		ID	1	OWPD	TOTAL 2
040C BIG RAMERIT DISMISS NO PROS DISM TRIAL ACQUIT CONVICTIONS TOTALS	APIDS INTOX 2 2 365	IMPAIR  1 1	K	IMBERL	Y L BO	OHER		ID	1	OWPD	TOTAL 2 2 4
040C BIG RAMERIT DISMISS  NO PROS DISM  TRIAL ACQUIT  CONVICTIONS  TOTALS  AVG JAIL	APIDS INTOX 2 2 365	IMPAIR  1 1 39	K	IMBERL	Y L BO	OHER		ID	1	OWPD	TOTAL 2 2 4 540
MERIT DISMISS  NO PROS DISM  TRIAL ACQUIT  CONVICTIONS  TOTALS  AVG JAIL  MOST FREQUENT	APIDS INTOX 2 2 365	IMPAIR  1     1     39     39	K	IMBERL	Y L BO	OHER		ID	1	OWPD	TOTAL 2 2 4 540
MERIT DISMISS  NO PROS DISM  TRIAL ACQUIT  CONVICTIONS  TOTALS  AVG JAIL  MOST FREQUENT  AVG COMM SRV	APIDS INTOX 2 2 365	1 1 1 39 39 45	K	IMBERL	Y L BO	OHER		ID	1	OWPD	TOTAL 2 2 4 540
MERIT DISMISS  NO PROS DISM  TRIAL ACQUIT  CONVICTIONS  TOTALS  AVG JAIL  MOST FREQUENT  AVG COMM SRV  MOST FREQUENT	APIDS INTOX 2 2 365 365	1 1 1 39 39 45 45	K	IMBERL	Y L BO	OHER		ID	1	OWPD	TOTAL  2  4  540  540

2

CONVICTION DISPOSITION SUMMARY FOR 2020 PAGE 14 070C CADILLAC William M. Fagerman 27271 INTOX IMPAIR DEATH INJUR ZEROT CDL MIP ID ENDGR OWPD TOTAL MERIT DISMISS NO PROS DISM TRIAL ACQUIT CONVICTIONS 9 1 2 1 13 9 1 TOTALS 2 1 13 AVG JAIL 365 MOST FREQUENT 365 AVG COMM SRV MOST FREQUENT AVG FINE MOST FREQUENT TREAT REHAB O Convictions reduced to Non-Alcohol offenses 072C CARO AMY GIERHART 51305 INTOX IMPAIR DEATH INJUR ZEROT CDL MIP ID ENDGR OWPD TOTAL MERIT DISMISS 10 10 NO PROS DISM TRIAL ACQUIT CONVICTIONS 37 2 1 6 1 47 TOTALS 47 2 6 1 57 AVG JAIL 240 30 197 MOST FREQUENT 365 30 365 AVG COMM SRV 10 MOST FREQUENT AVG FINE 636 1000 1000 550 MOST FREQUENT 1000 1000 1000 1000

TREAT REHAB 8 1

073C CASSOPOLIS 34735 MARK A HERMAN INTOX IMPAIR DEATH INJUR ZEROT CDL MIP ID ENDGR OWPD TOTAL MERIT DISMISS NO PROS DISM TRIAL ACQUIT CONVICTIONS 14 2 1 17 TOTALS 14 2 1 17 AVG JAIL 64 13 MOST FREQUENT 90 AVG COMM SRV 31 MOST FREQUENT AVG FINE 1453 1291 1200 MOST FREQUENT 1698 1200 1200 TREAT REHAB O Convictions reduced to Non-Alcohol offenses 075C CENTREVILLE Paul E. Stutesman 46810 INTOX IMPAIR DEATH INJUR ZEROT CDL MIP ID ENDGR OWPD TOTAL MERIT DISMISS NO PROS DISM TRIAL ACQUIT CONVICTIONS 12 1 13 TOTALS 12 13 AVG JAIL 81 MOST FREQUENT 30 AVG COMM SRV 6 MOST FREQUENT AVG FINE 934 MOST FREQUENT 1225

TREAT REHAB

O Convictions reduced to Non-Alcohol offenses

077C CHARLOTTE Thomas S. Eveland 13253

INTOX IMPAIR DEATH INJUR ZEROT CDL MIP ID ENDGR OWPD TOTAL

MERIT DISMISS

NO PROS DISM

TRIAL ACQUIT

CONVICTIONS

TOTALS

AVG JAIL 720

MOST FREQUENT 720

AVG COMM SRV

MOST FREQUENT

AVG FINE

MOST FREQUENT

TREAT REHAB

O Convictions reduced to Non-Alcohol offenses

077C CHARLOTTE JANICE K CUNNINGHAM 38700

INTOX IMPAIR DEATH INJUR ZEROT CDL MIP ID ENDGR OWPD TOTAL

MERIT DISMISS NO PROS DISM

TRIAL ACQUIT

CONVICTIONS 8 9 1

TOTALS 8 1

AVG JAIL

MOST FREQUENT

AVG COMM SRV

MOST FREQUENT

AVG FINE

MOST FREQUENT

TREAT REHAB

41845 077C CHARLOTTE JOHN DOUGLAS MAURER INTOX IMPAIR DEATH INJUR ZEROT CDL MIP ID ENDGR OWPD TOTAL MERIT DISMISS NO PROS DISM TRIAL ACQUIT CONVICTIONS 24 2 2 28 TOTALS 24 2 28 AVG JAIL MOST FREQUENT AVG COMM SRV MOST FREQUENT AVG FINE MOST FREQUENT TREAT REHAB O Convictions reduced to Non-Alcohol offenses 083C COLDWATER PATRICK W O'GRADY 59550 INTOX IMPAIR DEATH INJUR ZEROT CDL MIP ID ENDGR OWPD TOTAL MERIT DISMISS 3 NO PROS DISM TRIAL ACQUIT CONVICTIONS 6 5 1 1 13 1 2 17 TOTALS 9 5 AVG JAIL 185 136 93 MOST FREQUENT 360 180 93 AVG COMM SRV MOST FREQUENT 687 50 AVG FINE 681 527 MOST FREQUENT 760 690 687 50 TREAT REHAB 4 2

084C CORUNNA Terrance P. Dignan 27180

INTOX IMPAIR DEATH INJUR ZEROT CDL MIP ID ENDGR OWPD TOTAL

MERIT DISMISS

NO PROS DISM

TRIAL ACQUIT

CONVICTIONS 3 3

TOTALS 3 3

AVG JAIL 45

MOST FREQUENT 60

AVG COMM SRV

MOST FREQUENT

AVG FINE

MOST FREQUENT

TREAT REHAB

O Convictions reduced to Non-Alcohol offenses

084C CORUNNA Ward L. Clarkson 36073

INTOX IMPAIR DEATH INJUR ZEROT CDL MIP ID ENDGR OWPD TOTAL MERIT DISMISS

NO PROS DISM

TRIAL ACQUIT

CONVICTIONS 3 3

TOTALS 3 3

AVG JAIL 210

MOST FREQUENT 330

AVG COMM SRV

MOST FREQUENT

AVG FINE

MOST FREQUENT

TREAT REHAB

084C CORUNNA MATTHEW J STEWART 58047

INTOX IMPAIR DEATH INJUR ZEROT CDL MIP ID ENDGR OWPD TOTAL

MERIT DISMISS

NO PROS DISM

TRIAL ACQUIT

CONVICTIONS 4 1 5

TOTALS 4 5

AVG JAIL 100

MOST FREQUENT 156

AVG COMM SRV

MOST FREQUENT

AVG FINE

MOST FREQUENT

TREAT REHAB

O Convictions reduced to Non-Alcohol offenses

085C CRYSTAL FALLS Mary Brouillette Barglind 36160

INTOX IMPAIR DEATH INJUR ZEROT CDL MIP ID ENDGR OWPD TOTAL MERIT DISMISS

NO PROS DISM

TRIAL ACQUIT

CONVICTIONS 1 1

TOTALS 1 1

AVG JAIL 334

MOST FREQUENT 334

AVG COMM SRV

MOST FREQUENT

AVG FINE 1931

MOST FREQUENT 1931

TREAT REHAB

114C DETROIT ULYSSES W. BOYKIN 11082

INTOX IMPAIR DEATH INJUR ZEROT CDL MIP ID ENDGR OWPD TOTAL

MERIT DISMISS

NO PROS DISM

TRIAL ACQUIT

CONVICTIONS 3

TOTALS 3

AVG JAIL

MOST FREQUENT

AVG COMM SRV

MOST FREQUENT

AVG FINE

MOST FREQUENT

TREAT REHAB 1

O Convictions reduced to Non-Alcohol offenses

114C DETROIT James R. Chylinski 24293

INTOX MPAIR DEATH INJUR ZEROT CDL MIP ID ENDGR OWPD TOTAL MERIT DISMISS

NO PROS DISM 4

TRIAL ACQUIT

CONVICTIONS 24 1 25

TOTALS 28 1 29

AVG JAIL 11

MOST FREQUENT

AVG COMM SRV

MOST FREQUENT

AVG FINE

MOST FREQUENT

TREAT REHAB

114C DETROIT Deborah A. Thomas 28734

INTOX IMPAIR DEATH INJUR ZEROT CDL MIP ID ENDGR OWPD TOTAL

MERIT DISMISS

NO PROS DISM

TRIAL ACQUIT

CONVICTIONS 8 8

TOTALS 8

AVG JAIL

MOST FREQUENT

AVG COMM SRV

MOST FREQUENT

AVG FINE

MOST FREQUENT

TREAT REHAB

O Convictions reduced to Non-Alcohol offenses

114C DETROIT Mark T. Slavens 31672

INTOX IMPAIR DEATH INJUR ZEROT CDL MIP ID ENDGR OWPD TOTAL MERIT DISMISS

NO PROS DISM

TRIAL ACQUIT

CONVICTIONS 5

TOTALS 5

AVG JAIL

MOST FREQUENT

AVG COMM SRV

MOST FREQUENT

AVG FINE

MOST FREQUENT

TREAT REHAB

114C DETROIT Bruce U. Morrow 32526

INTOX IMPAIR DEATH INJUR ZEROT CDL MIP ID ENDGR OWPD TOTAL

MERIT DISMISS

NO PROS DISM

TRIAL ACQUIT

CONVICTIONS 3 1 4

TOTALS 3

AVG JAIL

MOST FREQUENT

AVG COMM SRV

MOST FREQUENT

AVG FINE

MOST FREQUENT

TREAT REHAB

O Convictions reduced to Non-Alcohol offenses

114C DETROIT Gregory D. Bill 34096

INTOX IMPAIR DEATH INJUR ZEROT CDL MIP ID ENDGR OWPD TOTAL MERIT DISMISS

NO PROS DISM 3 3

TRIAL ACQUIT

CONVICTIONS 40 1 41

TOTALS 43 1 44

AVG JAIL 24

MOST FREQUENT

AVG COMM SRV

MOST FREQUENT

AVG FINE

MOST FREQUENT

TREAT REHAB 30

114C DETROIT Lawrence Stuart Talon 36707

INTOX IMPAIR DEATH INJUR ZEROT CDL MIP ID ENDGR OWPD TOTAL

MERIT DISMISS

NO PROS DISM 2

TRIAL ACQUIT

CONVICTIONS 11 1 12

TOTALS 13 1 14

AVG JAIL 34

MOST FREQUENT

AVG COMM SRV

MOST FREQUENT

AVG FINE

MOST FREQUENT

TREAT REHAB 6

O Convictions reduced to Non-Alcohol offenses

114C DETROIT KEVIN J COX 36925

INTOX IMPAIR DEATH INJUR ZEROT CDL MIP ID ENDGR OWPD TOTAL MERIT DISMISS 1  $\ensuremath{\mathsf{1}}$ 

NO PROS DISM

TRIAL ACQUIT

CONVICTIONS 2

TOTALS 3

AVG JAIL

MOST FREQUENT

AVG COMM SRV

MOST FREQUENT

AVG FINE

MOST FREQUENT

TREAT REHAB

114C DETROIT KELLY RAMSEY 39321

INTOX IMPAIR DEATH INJUR ZEROT CDL MIP ID ENDGR OWPD TOTAL

MERIT DISMISS

NO PROS DISM 1

TRIAL ACQUIT

CONVICTIONS 9 1 1 1 12

TOTALS 10 1 1 13

AVG JAIL 365

MOST FREQUENT 365

AVG COMM SRV

MOST FREQUENT

AVG FINE

MOST FREQUENT

TREAT REHAB 1

O Convictions reduced to Non-Alcohol offenses

114C DETROIT Cynthia Gray Hathaway 40096

INTOX IMPAIR DEATH INJUR ZEROT CDL MIP ID ENDGR OWPD TOTAL

MERIT DISMISS
NO PROS DISM

TRIAL ACQUIT

CONVICTIONS 4

TOTALS 4

AVG JAIL

MOST FREQUENT

AVG COMM SRV

MOST FREQUENT

AVG FINE

MOST FREQUENT

TREAT REHAB

41614 114C DETROIT CATHERINE L HEISE INTOX IMPAIR DEATH INJUR ZEROT CDL MIP ID ENDGR OWPD TOTAL MERIT DISMISS NO PROS DISM 2 1 3 TRIAL ACQUIT CONVICTIONS 2 2 TOTALS 1 5 AVG JAIL MOST FREQUENT AVG COMM SRV MOST FREQUENT AVG FINE MOST FREQUENT TREAT REHAB O Convictions reduced to Non-Alcohol offenses 114C DETROIT MARGARET M VAN HOUTEN 51899 INTOX IMPAIR DEATH INJUR ZEROT CDL MIP ID ENDGR OWPD TOTAL MERIT DISMISS 1 NO PROS DISM TRIAL ACQUIT CONVICTIONS 1 1 3 1 TOTALS 1 2 1 AVG JAIL MOST FREQUENT AVG COMM SRV MOST FREQUENT AVG FINE

TREAT REHAB

MOST FREQUENT

O Convictions reduced to Non-Alcohol offenses

52837 114C DETROIT WANDA A EVANS INTOX IMPAIR DEATH INJUR ZEROT CDL MIP ID ENDGR OWPD TOTAL MERIT DISMISS NO PROS DISM TRIAL ACQUIT 1 1 CONVICTIONS 3 3

1

AVG JAIL

MOST FREQUENT

TOTALS 3

AVG COMM SRV

MOST FREQUENT

AVG FINE

MOST FREQUENT

TREAT REHAB

O Convictions reduced to Non-Alcohol offenses

114C DETROIT SHANNON N WALKER 62421

INTOX IMPAIR DEATH INJUR ZEROT CDL MIP ID ENDGR OWPD TOTAL MERIT DISMISS

NO PROS DISM

TRIAL ACQUIT

CONVICTIONS 4 1 1 6

TOTALS 4 1 1 6

AVG JAIL

MOST FREQUENT

AVG COMM SRV

MOST FREQUENT

AVG FINE

MOST FREQUENT

TREAT REHAB

114C DETROIT QIANA D LILLARD 64230

INTOX IMPAIR DEATH INJUR ZEROT CDL MIP ID ENDGR OWPD TOTAL

MERIT DISMISS

NO PROS DISM

TRIAL ACQUIT 1

CONVICTIONS

TOTALS 1

AVG JAIL

MOST FREQUENT

AVG COMM SRV

MOST FREQUENT

AVG FINE

MOST FREQUENT

TREAT REHAB

O Convictions reduced to Non-Alcohol offenses

114C DETROIT MARIAM S BAZZI 68777

INTOX IMPAIR DEATH INJUR ZEROT CDL MIP ID ENDGR OWPD TOTAL

NO PROS DISM 4

TRIAL ACQUIT

MERIT DISMISS

CONVICTIONS 4 2 6

TOTALS 8 2 10

AVG JAIL

MOST FREQUENT

AVG COMM SRV

MOST FREQUENT

AVG FINE

MOST FREQUENT

TREAT REHAB

114C DETROIT PRENTIS EDWARDS JR 69337

INTOX IMPAIR DEATH INJUR ZEROT CDL MIP ID ENDGR OWPD TOTAL

MERIT DISMISS

NO PROS DISM

TRIAL ACQUIT

CONVICTIONS 1 1

TOTALS

AVG JAIL

MOST FREQUENT

AVG COMM SRV

MOST FREQUENT

AVG FINE

MOST FREQUENT

TREAT REHAB

O Convictions reduced to Non-Alcohol offenses

114C DETROIT PAUL JOHN CUSICK 70895

INTOX IMPAIR DEATH INJUR ZEROT CDL MIP ID ENDGR OWPD TOTAL MERIT DISMISS

NO PROS DISM

TRIAL ACQUIT

CONVICTIONS 4 1 6 1

TOTALS 4 1 1 6

AVG JAIL

MOST FREQUENT

AVG COMM SRV

MOST FREQUENT

AVG FINE

MOST FREQUENT

TREAT REHAB

150C ESCANABA JOHN B ECONOMOPOULOS 58074

INTOX IMPAIR DEATH INJUR ZEROT CDL MIP ID ENDGR OWPD TOTAL

MERIT DISMISS

NO PROS DISM

TRIAL ACQUIT

CONVICTIONS 19 2 2 23

TOTALS 19 2 2 23

AVG JAIL

MOST FREQUENT

AVG COMM SRV

MOST FREQUENT

AVG FINE

MOST FREQUENT

TREAT REHAB

O Convictions reduced to Non-Alcohol offenses

186C FLINT Richard B. Yuille 22664

INTOX IMPAIR DEATH INJUR ZEROT CDL MIP ID ENDGR OWPD TOTAL

MERIT DISMISS

NO PROS DISM

TRIAL ACQUIT

CONVICTIONS 2 2

TOTALS 2 2

AVG JAIL

MOST FREQUENT

AVG COMM SRV

MOST FREQUENT

AVG FINE

MOST FREQUENT

TREAT REHAB

	COIVVI	CIION D.	LSPUSII.	ION SO	JIMMAKI	FOR	2021			PAG.	E 30
186C FLINT			CE1	LESTE	D BEL	L					41453
MERIT DISMISS	INTOX	IMPAIR	DEATH :	INJUR	ZEROT	CDL	MIP	ID	ENDGR	OWPD	TOTAL
NO PROS DISM											
TRIAL ACQUIT											
CONVICTIONS	10	2									12
TOTALS	10	2									12
AVG JAIL	71	9									
MOST FREQUENT	30	16									
AVG COMM SRV	34										
MOST FREQUENT											
AVG FINE	330	75									
MOST FREQUENT	400	150									
TREAT REHAB  0 Conv		1 s reduce	ed to No	on-Alo	cohol	offe:	nses				
186C FLINT					. Newb	latt					45306
186C FLINT MERIT DISMISS	INTOX	IMPAIR	Dav	vid J.	. Newb			ID	ENDGR	OWPD	
	INTOX	IMPAIR	Dav	vid J.	. Newb			ID	ENDGR	OWPD	
MERIT DISMISS	INTOX	IMPAIR	Dav	vid J.	. Newb			ID	ENDGR	OWPD	
MERIT DISMISS		IMPAIR	Dav	vid J.	. Newb			ID	ENDGR	OWPD	
MERIT DISMISS  NO PROS DISM  TRIAL ACQUIT			Dav	vid J.	. Newb			ID	ENDGR	OWPD	TOTAL
MERIT DISMISS  NO PROS DISM  TRIAL ACQUIT  CONVICTIONS	15	1	Dav	vid J. INJUR 1	. Newb			ID	ENDGR	OWPD	TOTAL
MERIT DISMISS  NO PROS DISM  TRIAL ACQUIT  CONVICTIONS  TOTALS	15 15 59	1	Dav	vid J. INJUR 1	. Newb			ID	ENDGR	OWPD	TOTAL
MERIT DISMISS  NO PROS DISM  TRIAL ACQUIT  CONVICTIONS  TOTALS  AVG JAIL	15 15 59	1 1 6	Dav	vid J. INJUR 1	. Newb			ID	ENDGR	OWPD	TOTAL
MERIT DISMISS  NO PROS DISM  TRIAL ACQUIT  CONVICTIONS  TOTALS  AVG JAIL  MOST FREQUENT	15 15 59	1 1 6	Dav	vid J. INJUR 1	. Newb			ID	ENDGR	OWPD	TOTAL
MERIT DISMISS  NO PROS DISM  TRIAL ACQUIT  CONVICTIONS  TOTALS  AVG JAIL  MOST FREQUENT  AVG COMM SRV	15 15 59	1 1 6	Dav	vid J. INJUR 1	. Newb			ID	ENDGR	OWPD	TOTAL
MERIT DISMISS  NO PROS DISM  TRIAL ACQUIT  CONVICTIONS  TOTALS  AVG JAIL  MOST FREQUENT  AVG COMM SRV  MOST FREQUENT	15 15 59 30	1 1 6 6	Dav	vid J. INJUR 1	. Newb			ID	ENDGR	OWPD	TOTAL

51902 186C FLINT F. Kay Behm

INTOX IMPAIR DEATH INJUR ZEROT CDL MIP ID ENDGR OWPD TOTAL

MERIT DISMISS

NO PROS DISM

TRIAL ACQUIT

CONVICTIONS 11 1 12

TOTALS 11 12

AVG JAIL 104

MOST FREQUENT 30

AVG COMM SRV 3

MOST FREQUENT

AVG FINE 1140

MOST FREQUENT 1150

TREAT REHAB 1

O Convictions reduced to Non-Alcohol offenses

186C FLINT MARK W LATCHANA 57002

INTOX IMPAIR DEATH INJUR ZEROT CDL MIP ID ENDGR OWPD TOTAL

MERIT DISMISS

NO PROS DISM 1 1

TRIAL ACQUIT

CONVICTIONS 15 1 16

TOTALS 16 1 17

AVG JAIL 110 30

MOST FREQUENT 30 30

AVG COMM SRV

MOST FREQUENT

AVG FINE 618 850

MOST FREQUENT 450 850

TREAT REHAB

211C GAYLORD Michael K. Cooper 28815

INTOX IMPAIR DEATH INJUR ZEROT CDL MIP ID ENDGR OWPD TOTAL

MERIT DISMISS

NO PROS DISM

TRIAL ACQUIT

CONVICTIONS 6 6

TOTALS 6

AVG JAIL 347

MOST FREQUENT 365

AVG COMM SRV

MOST FREQUENT

AVG FINE 934

MOST FREQUENT 583

TREAT REHAB

O Convictions reduced to Non-Alcohol offenses

211C GAYLORD GEORGE J MERTZ 64015

INTOX IMPAIR DEATH INJUR ZEROT CDL MIP ID ENDGR OWPD TOTAL MERIT DISMISS

NO PROS DISM

TRIAL ACQUIT

CONVICTIONS 7 7

TOTALS 7

AVG JAIL 108

MOST FREQUENT 90

AVG COMM SRV

MOST FREQUENT

AVG FINE 648

MOST FREQUENT

TREAT REHAB 1

71821 211C GAYLORD COLIN G HUNTER INTOX IMPAIR DEATH INJUR ZEROT CDL MIP ID ENDGR OWPD TOTAL MERIT DISMISS NO PROS DISM TRIAL ACQUIT CONVICTIONS 3 1 4 TOTALS 3 1 AVG JAIL 323 304 MOST FREQUENT 728 304 AVG COMM SRV MOST FREQUENT AVG FINE 1133 783 MOST FREQUENT 1683 783 TREAT REHAB O Convictions reduced to Non-Alcohol offenses 214C GLADWIN Thomas R. Evans 38525 INTOX MPAIR DEATH INJUR ZEROT CDL MIP ID ENDGR OWPD TOTAL MERIT DISMISS NO PROS DISM TRIAL ACQUIT CONVICTIONS 3 1 4 TOTALS 3 1 AVG JAIL 265 MOST FREQUENT 420 AVG COMM SRV 180 MOST FREQUENT AVG FINE 990 MOST FREQUENT 1298 TREAT REHAB 3

214C GLADWIN ROY G MIENK 47899

INTOX IMPAIR DEATH INJUR ZEROT CDL MIP ID ENDGR OWPD TOTAL

MERIT DISMISS

NO PROS DISM

TRIAL ACQUIT

CONVICTIONS 3 1 4

TOTALS 3 1

AVG JAIL 177

MOST FREQUENT 297

AVG COMM SRV 480

MOST FREQUENT 480

AVG FINE 1198

MOST FREQUENT 1198

TREAT REHAB 3

O Convictions reduced to Non-Alcohol offenses

214C GLADWIN Joshua M. Farrell 60752

INTOX IMPAIR DEATH INJUR ZEROT CDL MIP ID ENDGR OWPD TOTAL MERIT DISMISS

NO PROS DISM

TRIAL ACQUIT

CONVICTIONS 1 1

TOTALS 1 1

AVG JAIL

MOST FREQUENT

AVG COMM SRV 480

MOST FREQUENT 480

AVG FINE 1198

MOST FREQUENT 1198

TREAT REHAB 1

TREAT REHAB

AVG FINE 1045

MOST FREQUENT 1500

O Convictions reduced to Non-Alcohol offenses

216C GRAND HAVEN JON H. HULSING 44682 INTOX IMPAIR DEATH INJUR ZEROT CDL MIP ID ENDGR OWPD TOTAL MERIT DISMISS NO PROS DISM 1 1 TRIAL ACQUIT CONVICTIONS 33 1 34 TOTALS 34 35 AVG JAIL 35 MOST FREQUENT 30 AVG COMM SRV 28 MOST FREQUENT AVG FINE 1044

TREAT REHAB

MOST FREQUENT 1500

O Convictions reduced to Non-Alcohol offenses

218C GRAND RAPIDS PAUL J. SULLIVAN 24139

INTOX IMPAIR DEATH INJUR ZEROT CDL MIP ID ENDGR OWPD TOTAL MERIT DISMISS 1

NO PROS DISM

TRIAL ACQUIT

CONVICTIONS 19 19

TOTALS 20 20

AVG JAIL 102

MOST FREQUENT 30

AVG COMM SRV 200

MOST FREQUENT

AVG FINE

MOST FREQUENT

TREAT REHAB

O Convictions reduced to Non-Alcohol offenses

218C GRAND RAPIDS Paul J. Denenfeld 36982

INTOX IMPAIR DEATH INJUR ZEROT CDL MIP ID ENDGR OWPD TOTAL

MERIT DISMISS

NO PROS DISM TRIAL ACQUIT

CONVICTIONS 15 1 16

TOTALS 15 1 16

AVG JAIL 52 60

MOST FREQUENT 30 60

AVG COMM SRV

MOST FREQUENT

AVG FINE

MOST FREQUENT

TREAT REHAB

218C GRAND RAPIDS MARK A TRUSOCK 38156

INTOX IMPAIR DEATH INJUR ZEROT CDL MIP ID ENDGR OWPD TOTAL

MERIT DISMISS

NO PROS DISM

TRIAL ACQUIT

CONVICTIONS 18 1 1 1 21

TOTALS 18 1 1 1 21

AVG JAIL 41 60

MOST FREQUENT 60

AVG COMM SRV

MOST FREQUENT

AVG FINE

MOST FREQUENT

TREAT REHAB

O Convictions reduced to Non-Alcohol offenses

218C GRAND RAPIDS GEORGE J QUIST 43884

INTOX IMPAIR DEATH INJUR ZEROT CDL MIP ID ENDGR OWPD TOTAL

MERIT DISMISS

NO PROS DISM

TRIAL ACQUIT

CONVICTIONS 17 17

TOTALS 17 17

AVG JAIL 15

MOST FREQUENT

AVG COMM SRV

MOST FREQUENT

AVG FINE

MOST FREQUENT

TREAT REHAB

218C GRAND RAPIDS J JOSEPH ROSSI 53941

INTOX IMPAIR DEATH INJUR ZEROT CDL MIP ID ENDGR OWPD TOTAL

MERIT DISMISS

NO PROS DISM

TRIAL ACQUIT

CONVICTIONS 12 12

TOTALS 12

AVG JAIL 50

MOST FREQUENT 30

AVG COMM SRV 411

MOST FREQUENT 480

AVG FINE

MOST FREQUENT

TREAT REHAB

O Convictions reduced to Non-Alcohol offenses

221C GRAYLING GEORGE J MERTZ 64015

INTOX IMPAIR DEATH INJUR ZEROT CDL MIP ID ENDGR OWPD TOTAL

MERIT DISMISS

NO PROS DISM

TRIAL ACQUIT

CONVICTIONS 1 2 3

TOTALS 1 2 3

AVG JAIL

MOST FREQUENT

AVG COMM SRV

MOST FREQUENT

AVG FINE

MOST FREQUENT

TREAT REHAB

71821 221C GRAYLING COLIN G HUNTER

INTOX IMPAIR DEATH INJUR ZEROT CDL MIP ID ENDGR OWPD TOTAL

MERIT DISMISS

NO PROS DISM

TRIAL ACQUIT

CONVICTIONS 3 2 5

3 2 TOTALS 5

AVG JAIL

MOST FREQUENT

AVG COMM SRV

MOST FREQUENT

AVG FINE

MOST FREQUENT

TREAT REHAB

O Convictions reduced to Non-Alcohol offenses

253C HARRISON Thomas R. Evans 38525

INTOX IMPAIR DEATH INJUR ZEROT CDL MIP ID ENDGR OWPD TOTAL

NO PROS DISM 1 1

TRIAL ACQUIT

MERIT DISMISS

CONVICTIONS 10 1 1 12

TOTALS 11 1 13

AVG JAIL 252

MOST FREQUENT 365

AVG COMM SRV 240

MOST FREQUENT 480

AVG FINE 1637

MOST FREQUENT 1198

TREAT REHAB

253C HARRISON ROY G MIENK 47899

INTOX IMPAIR DEATH INJUR ZEROT CDL MIP ID ENDGR OWPD TOTAL

MERIT DISMISS

NO PROS DISM 1 1

TRIAL ACQUIT

CONVICTIONS 13 1 1 15

TOTALS 13 1 2 16

AVG JAIL 96

MOST FREQUENT 30

AVG COMM SRV 264

MOST FREQUENT 480

AVG FINE 2126 1788

MOST FREQUENT 2278 1788

TREAT REHAB

O Convictions reduced to Non-Alcohol offenses

253C HARRISON Joshua M. Farrell 60752

INTOX IMPAIR DEATH INJUR ZEROT CDL MIP ID ENDGR OWPD TOTAL MERIT DISMISS

NO PROS DISM

TRIAL ACQUIT

CONVICTIONS 1

TOTALS 1

AVG JAIL 17

MOST FREQUENT 34

AVG COMM SRV

MOST FREQUENT

AVG FINE 599

MOST FREQUENT 1198

TREAT REHAB

254C HARRISVILLE 39644 LAURA A FRAWLEY

INTOX IMPAIR DEATH INJUR ZEROT CDL MIP ID ENDGR OWPD TOTAL

MERIT DISMISS

NO PROS DISM

TRIAL ACQUIT

CONVICTIONS 2 1 3

TOTALS 2 3

AVG JAIL

MOST FREQUENT

AVG COMM SRV

MOST FREQUENT

AVG FINE

MOST FREQUENT

TREAT REHAB

O Convictions reduced to Non-Alcohol offenses

254C HARRISVILLE DAVID C RIFFEL 58808

INTOX IMPAIR DEATH INJUR ZEROT CDL MIP ID ENDGR OWPD TOTAL

MERIT DISMISS

NO PROS DISM

TRIAL ACQUIT

CONVICTIONS

TOTALS

AVG JAIL

MOST FREQUENT

AVG COMM SRV

MOST FREQUENT

AVG FINE

MOST FREQUENT

TREAT REHAB

255C HART BRADLEY G LAMBRIX 37708

INTOX IMPAIR DEATH INJUR ZEROT CDL MIP ID ENDGR OWPD TOTAL

MERIT DISMISS

NO PROS DISM

TRIAL ACQUIT

CONVICTIONS 1 1

TOTALS 1

AVG JAIL 150

MOST FREQUENT 150

AVG COMM SRV

MOST FREQUENT

AVG FINE 490

MOST FREQUENT 490

TREAT REHAB

O Convictions reduced to Non-Alcohol offenses

255C HART ROBERT D SPRINGSTEAD 48639

INTOX IMPAIR DEATH INJUR ZEROT CDL MIP ID ENDGR OWPD TOTAL

MERIT DISMISS

NO PROS DISM

TRIAL ACQUIT

CONVICTIONS 3

TOTALS 3

AVG JAIL 190

MOST FREQUENT 304

AVG COMM SRV

MOST FREQUENT

AVG FINE 882

MOST FREQUENT 970

TREAT REHAB

256C HASTINGS William M. Doherty 41960

INTOX IMPAIR DEATH INJUR ZEROT CDL MIP ID ENDGR OWPD TOTAL

MERIT DISMISS

NO PROS DISM

TRIAL ACQUIT

CONVICTIONS

TOTALS

AVG JAIL 180

MOST FREQUENT 180

AVG COMM SRV

MOST FREQUENT

AVG FINE

MOST FREQUENT

TREAT REHAB

O Convictions reduced to Non-Alcohol offenses

256C HASTINGS Michael Lee Schipper 42154

INTOX IMPAIR DEATH INJUR ZEROT CDL MIP ID ENDGR OWPD TOTAL

MERIT DISMISS

NO PROS DISM 1 1 2

TRIAL ACQUIT

CONVICTIONS 23 5 1 29

TOTALS 23 5 1 1 1 31

AVG JAIL 21 2

MOST FREQUENT 32 2

AVG COMM SRV

MOST FREQUENT

AVG FINE 357 199

MOST FREQUENT 398

TREAT REHAB

260C HILLSDALE Michael R. Smith 30865

INTOX IMPAIR DEATH INJUR ZEROT CDL MIP ID ENDGR OWPD TOTAL

MERIT DISMISS

NO PROS DISM 1 1

TRIAL ACQUIT

CONVICTIONS 3 3

TOTALS

AVG JAIL 218

MOST FREQUENT 540

AVG COMM SRV

MOST FREQUENT

AVG FINE 3506

MOST FREQUENT11059

TREAT REHAB

O Convictions reduced to Non-Alcohol offenses

26443 262C HOUGHTON Charles R. Goodman

INTOX IMPAIR DEATH INJUR ZEROT CDL MIP ID ENDGR OWPD TOTAL

MERIT DISMISS

NO PROS DISM

TRIAL ACQUIT

CONVICTIONS 2 2

TOTALS 2 2

AVG JAIL

MOST FREQUENT

AVG COMM SRV

MOST FREQUENT

AVG FINE

MOST FREQUENT

TREAT REHAB

	CONVIC	TION DI	ISPOSI'	TION S	UMMARY	FOR	2020	)		PAG	E 45
263C HOWELI			M	ICHAEL	P. HA	TTY					30990
MERIT DISMISS		IMPAIR	DEATH	INJUR	ZEROT	CDL	MIP	ID	ENDGR	OWPD	TOTAL 1
NO PROS DISM											
TRIAL ACQUIT											
CONVICTIONS	25	2		1						1	29
TOTALS	26	2		1						1	30
AVG JAIL	83	61		52							93
MOST FREQUENT	30	120		52							93
AVG COMM SRV	83	4									
MOST FREQUENT		7									
AVG FINE	371	400		500							
MOST FREQUENT	500	500		500							
TREAT REHAB 0 Conv	victions	reduce	ed to 1	Non-Al	cohol (	offer	nses				
263C HOWELI			L	. Suza	nne Ge	ddis					35307
MERIT DISMISS	INTOX	IMPAIR	DEATH	INJUR	ZEROT	CDL	MIP	ID	ENDGR	OWPD	TOTAL
NO PROS DISM											
TRIAL ACQUIT											
CONVICTIONS	16	2							1		19
TOTALS	16	2							1		19
AVG JAIL	30	4							365		
MOST FREQUENT		5							365		
AVG COMM SRV	5										

TREAT REHAB

MOST FREQUENT

AVG FINE 233 250

MOST FREQUENT 500

500

500

O Convictions reduced to Non-Alcohol offenses

263C HOWELL 61875 MIRIAM A CAVANAUGH INTOX IMPAIR DEATH INJUR ZEROT CDL MIP ID ENDGR OWPD TOTAL MERIT DISMISS NO PROS DISM TRIAL ACQUIT CONVICTIONS 14 14 TOTALS 14 14 AVG JAIL 22 93 MOST FREQUENT 93 AVG COMM SRV 53 MOST FREQUENT AVG FINE 222 MOST FREQUENT TREAT REHAB O Convictions reduced to Non-Alcohol offenses SUZANNE HOSETH KREEGER 42238 293C IONIA INTOX IMPAIR DEATH INJUR ZEROT CDL MIP ID ENDGR OWPD TOTAL MERIT DISMISS NO PROS DISM TRIAL ACQUIT CONVICTIONS 12 1 1 14 TOTALS 12 1 1 14 AVG JAIL 90 30 MOST FREQUENT 90 30 AVG COMM SRV 480 MOST FREQUENT 480 AVG FINE 2038 50 MOST FREQUENT 2038 50

TREAT REHAB

O Convictions reduced to Non-Alcohol offenses

293C IONIA RONALD J SCHAFER 56466

INTOX IMPAIR DEATH INJUR ZEROT CDL MIP ID ENDGR OWPD TOTAL

MERIT DISMISS

NO PROS DISM

TRIAL ACQUIT

CONVICTIONS 11 1 2 2 16

TOTALS 11 1 2 2 16

AVG JAIL 2

MOST FREQUENT 2

AVG COMM SRV 360

MOST FREQUENT 360

AVG FINE 460

MOST FREQUENT 460

TREAT REHAB

O Convictions reduced to Non-Alcohol offenses

294C IRON MOUNTAIN Mary Brouillette Barglind 36160

INTOX IMPAIR DEATH INJUR ZEROT CDL MIP ID ENDGR OWPD TOTAL

MERIT DISMISS

NO PROS DISM

TRIAL ACQUIT

CONVICTIONS 7

TOTALS 7

AVG JAIL 25

MOST FREQUENT

AVG COMM SRV

MOST FREQUENT

AVG FINE 1804

MOST FREQUENT 2188

TREAT REHAB

294C IRON MOUNTAIN Christopher S. Nimomiya 48885

INTOX IMPAIR DEATH INJUR ZEROT CDL MIP ID ENDGR OWPD TOTAL

MERIT DISMISS

NO PROS DISM

TRIAL ACQUIT

CONVICTIONS 6 6

TOTALS

AVG JAIL

MOST FREQUENT

AVG COMM SRV

MOST FREQUENT

AVG FINE 988

MOST FREQUENT

TREAT REHAB

O Convictions reduced to Non-Alcohol offenses

23411 298C ITHACA Randy L. Tahvonen

INTOX IMPAIR DEATH INJUR ZEROT CDL MIP ID ENDGR OWPD TOTAL MERIT DISMISS

NO PROS DISM

TRIAL ACQUIT

CONVICTIONS 4 4

TOTALS 4

AVG JAIL 180

MOST FREQUENT 180

AVG COMM SRV

MOST FREQUENT

AVG FINE 50

MOST FREQUENT 50

TREAT REHAB

298C ITHACA Stewart D. McDonald 30191

INTOX IMPAIR DEATH INJUR ZEROT CDL MIP ID ENDGR OWPD TOTAL

MERIT DISMISS

NO PROS DISM 1 1

TRIAL ACQUIT

CONVICTIONS 12 2 14

TOTALS 13 2 15

AVG JAIL 74 180

MOST FREQUENT 30 330

AVG COMM SRV 8

MOST FREQUENT

AVG FINE 1159 1278

MOST FREQUENT 1421 1558

TREAT REHAB

O Convictions reduced to Non-Alcohol offenses

298C ITHACA Michelle M. Rick 45170

INTOX IMPAIR DEATH INJUR ZEROT CDL MIP ID ENDGR OWPD TOTAL MERIT DISMISS

NO PROS DISM

TRIAL ACQUIT

CONVICTIONS 4 4

TOTALS

AVG JAIL 30

MOST FREQUENT 30

AVG COMM SRV

MOST FREQUENT

AVG FINE 1401

MOST FREQUENT 1401

TREAT REHAB

320C JACKS	SON		THOMAS D WILSON	4	42371
MERIT DISMIS		IMPAIR	DEATH INJUR ZEROT CDL MIP ID ENDGR	OWPD :	TOTAL 3
	5				3
NO PROS DISM					
TRIAL ACQUIT					
CONVICTIONS	16	2	1		19
TOTALS	19	2	1		22
AVG JAIL	108	93			
MOST FREQUEN	Γ	93			
AVG COMM SRV					
MOST FREQUEN	Γ				
AVG FINE	819	1055	658		
MOST FREQUEN	[	1276	658		
TREAT REHAB  0 Co		s reduce	ed to Non-Alcohol offenses		
320C JACKS	SON		John G. McBain Jr.	4	7476
MERIT DISMIS			DEATH INJUR ZEROT CDL MIP ID ENDGR	OWPD TO	OTAL 4
NO PROS DISM					
TRIAL ACQUIT					
CONVICTIONS	26			1	27
TOTALS	29	1		1	31
AVG JAIL	534				365
MOST FREQUEN	365				365
AVG COMM SRV					
MOST FREQUENT	Γ				
AVG FINE	1585				658
MOST FREQUEN	1508				658
TREAT REHAB					

O Convictions reduced to Non-Alcohol offenses

	CONVICTION DISPOSITION SUMMARY FOR 2020	PAG!	E 51
320C JACKSO	ON Susan E. Beebe		63085
MERIT DISMISS	INTOX IMPAIR DEATH INJUR ZEROT CDL MIP ID ENDGR 2	OWPD	TOTAL 3
NO PROS DISM	1		1
TRIAL ACQUIT			
CONVICTIONS	31 4	4	39
TOTALS	34 4 1	4	43
AVG JAIL	335 365		353
MOST FREQUENT	365 365		365
AVG COMM SRV	400 320		480
MOST FREQUENT	480 480		480
AVG FINE	1096 1148		1094
MOST FREQUENT	1408 1348		1338
TREAT REHAB	victions reduced to Non-Alcohol offenses		
350C KALAMA	AZOO PAUL J. BRIDENSTINE		46410
MERIT DISMISS	INTOX IMPAIR DEATH INJUR ZEROT CDL MIP ID ENDGR 1 1	OWPD	TOTAL 2
NO PROS DISM			
TRIAL ACQUIT			
CONVICTIONS	9		9
TOTALS	10 1		11
AVG JAIL	36		
MOST FREQUENT	30		
AVG COMM SRV	20		
MOST FREQUENT	30		
AVG FINE	690		
MOST FREQUENT	1000		

## TREAT REHAB

O Convictions reduced to Non-Alcohol offenses

CONVICTION DISPOSITION SUMMARY FOR 2020 PAGE 52 350C KALAMAZOO GARY C. GIGUERE JR. 46950 INTOX IMPAIR DEATH INJUR ZEROT CDL MIP ID ENDGR OWPD TOTAL MERIT DISMISS 1 NO PROS DISM TRIAL ACQUIT CONVICTIONS 11 1 1 13 TOTALS 12 1 14 AVG JAIL 31 MOST FREQUENT 30 AVG COMM SRV 6 MOST FREQUENT 8 AVG FINE 150 MOST FREQUENT TREAT REHAB O Convictions reduced to Non-Alcohol offenses 350C KALAMAZOO PAMELA L LIGHTVOET 47677 INTOX IMPAIR DEATH INJUR ZEROT CDL MIP ID ENDGR OWPD TOTAL MERIT DISMISS 1 NO PROS DISM TRIAL ACQUIT CONVICTIONS 16 1 17 TOTALS 17 1 18 AVG JAIL 63 MOST FREQUENT 60

MOST FREQUENT

AVG FINE 400

AVG COMM SRV 7

MOST FREQUENT 500

TREAT REHAB

O Convictions reduced to Non-Alcohol offenses

352C KALKASKA GEORGE J MERTZ 64015

INTOX IMPAIR DEATH INJUR ZEROT CDL MIP ID ENDGR OWPD TOTAL

MERIT DISMISS

NO PROS DISM

TRIAL ACQUIT

CONVICTIONS 3 3

TOTALS 3 3

AVG JAIL

MOST FREQUENT

AVG COMM SRV

MOST FREQUENT

AVG FINE

MOST FREQUENT

TREAT REHAB

O Convictions reduced to Non-Alcohol offenses

352C KALKASKA COLIN G HUNTER 71821

INTOX IMPAIR DEATH INJUR ZEROT CDL MIP ID ENDGR OWPD TOTAL MERIT DISMISS

NO PROS DISM

TRIAL ACQUIT

CONVICTIONS 6 6

TOTALS 6 6

AVG JAIL

MOST FREQUENT

AVG COMM SRV

MOST FREQUENT

AVG FINE

MOST FREQUENT

TREAT REHAB

380C LAKE CITY William M. Fagerman 27271 INTOX IMPAIR DEATH INJUR ZEROT CDL MIP ID ENDGR OWPD TOTAL MERIT DISMISS NO PROS DISM TRIAL ACQUIT CONVICTIONS 20 1 21 TOTALS 20 21 AVG JAIL 175 120 MOST FREQUENT 93 120 AVG COMM SRV MOST FREQUENT AVG FINE 1377 1578 MOST FREQUENT 1258 1578 TREAT REHAB O Convictions reduced to Non-Alcohol offenses 26443 381C LANSE Charles R. Goodman INTOX IMPAIR DEATH INJUR ZEROT CDL MIP ID ENDGR OWPD TOTAL MERIT DISMISS NO PROS DISM TRIAL ACQUIT 1 1 CONVICTIONS 1 1 TOTALS 1 1 2 AVG JAIL MOST FREQUENT AVG COMM SRV MOST FREQUENT

AVG FINE

MOST FREQUENT

TREAT REHAB

O Convictions reduced to Non-Alcohol offenses

7

382C LANSING CLINTON CANADY III 23262

INTOX IMPAIR DEATH INJUR ZEROT CDL MIP ID ENDGR OWPD TOTAL

MERIT DISMISS

NO PROS DISM

TRIAL ACQUIT

CONVICTIONS 5 5

TOTALS 5 5

AVG JAIL 106

MOST FREQUENT 210

AVG COMM SRV

MOST FREQUENT

AVG FINE

MOST FREQUENT

TREAT REHAB

O Convictions reduced to Non-Alcohol offenses

36538 382C LANSING Donald L. Allen Jr.

INTOX IMPAIR DEATH INJUR ZEROT CDL MIP ID ENDGR OWPD TOTAL MERIT DISMISS

NO PROS DISM

TRIAL ACQUIT

CONVICTIONS 7

TOTALS

AVG JAIL

MOST FREQUENT

AVG COMM SRV

MOST FREQUENT

AVG FINE

MOST FREQUENT

TREAT REHAB

382C LANSING JAMES S JAMO 36650

INTOX IMPAIR DEATH INJUR ZEROT CDL MIP ID ENDGR OWPD TOTAL

MERIT DISMISS

NO PROS DISM

TRIAL ACQUIT

CONVICTIONS 2 2

TOTALS

AVG JAIL

MOST FREQUENT

AVG COMM SRV

MOST FREQUENT

AVG FINE

MOST FREQUENT

TREAT REHAB

O Convictions reduced to Non-Alcohol offenses

382C LANSING Rosemarie E. Aquilina 37670

INTOX IMPAIR DEATH INJUR ZEROT CDL MIP ID ENDGR OWPD TOTAL MERIT DISMISS

NO PROS DISM

TRIAL ACQUIT

CONVICTIONS 5 1 6

TOTALS 5 1 6

AVG JAIL 103 365 365

MOST FREQUENT 365 365 365

AVG COMM SRV

MOST FREQUENT

AVG FINE

MOST FREQUENT

TREAT REHAB

382C LANSING Joyce A. Draganchuk 39417

INTOX IMPAIR DEATH INJUR ZEROT CDL MIP ID ENDGR OWPD TOTAL

MERIT DISMISS

NO PROS DISM

TRIAL ACQUIT

CONVICTIONS 2 2

TOTALS 2

AVG JAIL

MOST FREQUENT

AVG COMM SRV

MOST FREQUENT

AVG FINE

MOST FREQUENT

TREAT REHAB

O Convictions reduced to Non-Alcohol offenses

382C LANSING Louise Alderson 40151

INTOX IMPAIR DEATH INJUR ZEROT CDL MIP ID ENDGR OWPD TOTAL MERIT DISMISS

NO PROS DISM

TRIAL ACQUIT

CONVICTIONS 8 1 9

TOTALS 8 1 9

AVG JAIL 60

MOST FREQUENT

AVG COMM SRV

MOST FREQUENT

AVG FINE

MOST FREQUENT

TREAT REHAB

TRIAL ACQUIT

 CONVICTIONS
 30
 3
 1
 1
 2
 38

 TOTALS
 30
 3
 1
 1
 1
 2
 38

 AVG JAIL
 62
 136
 180
 104

 MOST FREQUENT
 273
 180
 209

AVG COMM SRV 31

MOST FREQUENT 45

 AVG FINE
 347
 500
 1000
 500

 MOST FREQUENT
 500
 500
 1000
 500

TREAT REHAB

O Convictions reduced to Non-Alcohol offenses

383C LAPEER Laura Cheger Barnard 30249

INTOX IMPAIR DEATH INJUR ZEROT CDL MIP ID ENDGR OWPD TOTAL MERIT DISMISS

NO PROS DISM

TRIAL ACQUIT

CONVICTIONS 9

TOTALS 9

AVG JAIL

MOST FREQUENT

AVG COMM SRV

MOST FREQUENT

AVG FINE

MOST FREQUENT

TREAT REHAB

389C LUDINGTON SUSAN KASLEY SNIEGOWSKI 60266

INTOX IMPAIR DEATH INJUR ZEROT CDL MIP ID ENDGR OWPD TOTAL

MERIT DISMISS

NO PROS DISM

TRIAL ACQUIT

CONVICTIONS 10 3 13

TOTALS 10 3 13

AVG JAIL 319 93

MOST FREQUENT 365 93

AVG COMM SRV 17

MOST FREQUENT

AVG FINE 999 712

MOST FREQUENT 1108 983

TREAT REHAB

O Convictions reduced to Non-Alcohol offenses

411C MANISTEE DAVID A THOMPSON 52090

INTOX IMPAIR DEATH INJUR ZEROT CDL MIP ID ENDGR OWPD TOTAL MERIT DISMISS

NO PROS DISM 2 2

TRIAL ACQUIT

CONVICTIONS 2 1 3

TOTALS 4 1 5

AVG JAIL 60

MOST FREQUENT 90

AVG COMM SRV 5

MOST FREQUENT 10

AVG FINE 1504

MOST FREQUENT 1508

TREAT REHAB 1

412C MANISTIQUE William W. Carmody 37454 INTOX IMPAIR DEATH INJUR ZEROT CDL MIP ID ENDGR OWPD TOTAL MERIT DISMISS NO PROS DISM TRIAL ACQUIT CONVICTIONS 2 2 TOTALS AVG JAIL 182 MOST FREQUENT 365 AVG COMM SRV MOST FREQUENT AVG FINE 279 MOST FREQUENT 558 TREAT REHAB O Convictions reduced to Non-Alcohol offenses 413C MARQUETTE JENNIFER A MAZZUCHI 51418 INTOX IMPAIR DEATH INJUR ZEROT CDL MIP ID ENDGR OWPD TOTAL MERIT DISMISS NO PROS DISM 1 1 TRIAL ACQUIT CONVICTIONS 4 2 1 9 2 TOTALS 5 2 1 10 2 AVG JAIL 93 79 30 90 MOST FREQUENT 180 158 30 90 AVG COMM SRV MOST FREQUENT AVG FINE 623 298 5177 125 MOST FREQUENT 398 398 5177 125

TREAT REHAB

O Convictions reduced to Non-Alcohol offenses

55335 413C MARQUETTE KARL WEBER

INTOX IMPAIR DEATH INJUR ZEROT CDL MIP ID ENDGR OWPD TOTAL

MERIT DISMISS

NO PROS DISM 1 1

TRIAL ACQUIT

CONVICTIONS 6 2 8

7 2 TOTALS 9

AVG JAIL 164 1

MOST FREQUENT 180 1

AVG COMM SRV

MOST FREQUENT

AVG FINE 133 50

MOST FREQUENT 198 50

TREAT REHAB

O Convictions reduced to Non-Alcohol offenses

417C MENOMINEE Mary Brouillette Barglind 36160

INTOX IMPAIR DEATH INJUR ZEROT CDL MIP ID ENDGR OWPD TOTAL

MERIT DISMISS

NO PROS DISM

TRIAL ACQUIT

CONVICTIONS 5 5

TOTALS 5 5

AVG JAIL 55

MOST FREQUENT

AVG COMM SRV 10

MOST FREQUENT 20

AVG FINE 364

MOST FREQUENT

TREAT REHAB

417C MENOMINEE Christopher S. Nimomiya 48885

INTOX IMPAIR DEATH INJUR ZEROT CDL MIP ID ENDGR OWPD TOTAL

MERIT DISMISS

NO PROS DISM

TRIAL ACQUIT

CONVICTIONS 3 3

TOTALS 3 3

AVG JAIL 527

MOST FREQUENT 690

AVG COMM SRV

MOST FREQUENT

AVG FINE 500

MOST FREQUENT 500

TREAT REHAB

O Convictions reduced to Non-Alcohol offenses

44233 418C MIDLAND MICHAEL J. BEALE

INTOX IMPAIR DEATH INJUR ZEROT CDL MIP ID ENDGR OWPD TOTAL

MERIT DISMISS

NO PROS DISM

TRIAL ACQUIT

CONVICTIONS 7 7

TOTALS 7

AVG JAIL 66 36

MOST FREQUENT 36

AVG COMM SRV

MOST FREQUENT

AVG FINE 1498 3008

MOST FREQUENT 1960 3008

TREAT REHAB 2

418C MIDLAND STEPHEN P. CARRAS 52700 INTOX IMPAIR DEATH INJUR ZEROT CDL MIP ID ENDGR OWPD TOTAL MERIT DISMISS NO PROS DISM TRIAL ACQUIT CONVICTIONS 15 2 17 TOTALS 15 17 AVG JAIL 123 3 MOST FREQUENT 3 AVG COMM SRV 64 MOST FREQUENT 60 AVG FINE 1462 1375 MOST FREQUENT 1448 1375 TREAT REHAB 4 O Convictions reduced to Non-Alcohol offenses 419C MIO DAVID C RIFFEL 58808 INTOX IMPAIR DEATH INJUR ZEROT CDL MIP ID ENDGR OWPD TOTAL MERIT DISMISS NO PROS DISM TRIAL ACQUIT CONVICTIONS TOTALS AVG JAIL MOST FREQUENT AVG COMM SRV MOST FREQUENT AVG FINE MOST FREQUENT

O Convictions reduced to Non-Alcohol offenses

TREAT REHAB

421C MONROE			DANIEL	S WHITE					33070
	INTOX	IMPAIR	DEATH INJUF	R ZEROT	CDL MI	P ID	ENDGR	OWPD	TOTAL
MERIT DISMISS									
NO PROS DISM									
TRIAL ACQUIT									
CONVICTIONS	12	4	1						17
TOTALS	12	4	1						17
AVG JAIL	291		1						
MOST FREQUENT	223		1						
AVG COMM SRV	132								
MOST FREQUENT									
AVG FINE	1178		13	358					
MOST FREQUENT	968		13	358					
TREAT REHAB  0 Conv		s reduce	ed to Non-Al	1 .cohol o	ffense	S			
421C MONROE	1		MICHAEI	A. WEI	PERT				35050
421C MONROE MERIT DISMISS		IMPAIR	MICHAEI			P ID	ENDGR	OWPD	
		IMPAIR				P ID	ENDGR	OWPD	
MERIT DISMISS		IMPAIR				P ID	ENDGR	OWPD	
MERIT DISMISS	INTOX	IMPAIR				P ID	ENDGR	OWPD	
MERIT DISMISS  NO PROS DISM  TRIAL ACQUIT	INTOX	IMPAIR	DEATH INJUF			P ID	ENDGR	OWPD	TOTAL
MERIT DISMISS  NO PROS DISM  TRIAL ACQUIT  CONVICTIONS	INTOX	IMPAIR	DEATH INJUE			P ID	ENDGR	OWPD	TOTAL
MERIT DISMISS  NO PROS DISM  TRIAL ACQUIT  CONVICTIONS  TOTALS	INTOX  6  6	IMPAIR	DEATH INJUE			P ID	ENDGR	OWPD	TOTAL
MERIT DISMISS  NO PROS DISM  TRIAL ACQUIT  CONVICTIONS  TOTALS  AVG JAIL	6 6 102	IMPAIR	DEATH INJUE			P ID	ENDGR	OWPD	TOTAL
MERIT DISMISS  NO PROS DISM  TRIAL ACQUIT  CONVICTIONS  TOTALS  AVG JAIL  MOST FREQUENT	6 6 102 134	IMPAIR	DEATH INJUE			P ID	ENDGR	OWPD	TOTAL
MERIT DISMISS  NO PROS DISM  TRIAL ACQUIT  CONVICTIONS  TOTALS  AVG JAIL  MOST FREQUENT  AVG COMM SRV  MOST FREQUENT	6 6 102 134 60	IMPAIR	DEATH INJUE			P ID	ENDGR	OWPD	TOTAL
MERIT DISMISS  NO PROS DISM  TRIAL ACQUIT  CONVICTIONS  TOTALS  AVG JAIL  MOST FREQUENT  AVG COMM SRV  MOST FREQUENT	INTOX  6 6 102 134 60 60 2128	IMPAIR	DEATH INJUE			P ID	ENDGR	OWPD	TOTAL

422C MT CLEMENS CARL J MARLINGA 17102

INTOX IMPAIR DEATH INJUR ZEROT CDL MIP ID ENDGR OWPD TOTAL MERIT DISMISS 1  $\ensuremath{\mathsf{1}}$ 

NO PROS DISM

TRIAL ACQUIT

CONVICTIONS 15 2 1 18

TOTALS 16 2 1 19

AVG JAIL 63

MOST FREQUENT

AVG COMM SRV 7

MOST FREQUENT

AVG FINE

MOST FREQUENT

TREAT REHAB

O Convictions reduced to Non-Alcohol offenses

422C MT CLEMENS EDWARD A. SERVITTO JR. 27600

INTOX IMPAIR DEATH INJUR ZEROT CDL MIP ID ENDGR OWPD TOTAL MERIT DISMISS 2  $\ 2$ 

NO PROS DISM

TRIAL ACQUIT

CONVICTIONS 11 1 1

TOTALS 13 1 14

AVG JAIL 37

MOST FREQUENT

AVG COMM SRV 5

MOST FREQUENT

AVG FINE

MOST FREQUENT

TREAT REHAB

422C MT CLEMENS Richard L. Caretti 31357

INTOX IMPAIR DEATH INJUR ZEROT CDL MIP ID ENDGR OWPD TOTAL

MERIT DISMISS 4

NO PROS DISM

TRIAL ACQUIT

CONVICTIONS 10 4 14

TOTALS 14 4 18

AVG JAIL 73

MOST FREQUENT

AVG COMM SRV 27

MOST FREQUENT

AVG FINE

MOST FREQUENT

TREAT REHAB

O Convictions reduced to Non-Alcohol offenses

422C MT CLEMENS JOSEPH TOIA 36763

INTOX IMPAIR DEATH INJUR ZEROT CDL MIP ID ENDGR OWPD TOTAL MERIT DISMISS 3

NO PROS DISM

TRIAL ACQUIT

CONVICTIONS 15 3 18

TOTALS 18 3 21

AVG JAIL 44

MOST FREQUENT 30

AVG COMM SRV 25

MOST FREQUENT

AVG FINE

MOST FREQUENT

TREAT REHAB

43816 422C MT CLEMENS JENNIFER M. FAUNCE

INTOX IMPAIR DEATH INJUR ZEROT CDL MIP ID ENDGR OWPD TOTAL

MERIT DISMISS

NO PROS DISM

TRIAL ACQUIT

CONVICTIONS 12 1 13

TOTALS 12 1 13

AVG JAIL 86

MOST FREQUENT 1

AVG COMM SRV 16

MOST FREQUENT

AVG FINE

MOST FREQUENT

TREAT REHAB

O Convictions reduced to Non-Alcohol offenses

422C MT CLEMENS Diane M. Druzinski 48507

INTOX IMPAIR DEATH INJUR ZEROT CDL MIP ID ENDGR OWPD TOTAL MERIT DISMISS 2

NO PROS DISM

TRIAL ACQUIT

CONVICTIONS 10 1 2 13

TOTALS 12 1 2 15

AVG JAIL 389

MOST FREQUENT

AVG COMM SRV 20

MOST FREQUENT

AVG FINE

MOST FREQUENT

TREAT REHAB

JAMES MICHAEL BIERNAT JR. 57419 422C MT CLEMENS

INTOX IMPAIR DEATH INJUR ZEROT CDL MIP ID ENDGR OWPD TOTAL

MERIT DISMISS

NO PROS DISM

TRIAL ACQUIT

CONVICTIONS 8 2 10

TOTALS 8 10

AVG JAIL 7

MOST FREQUENT 1

AVG COMM SRV 6

MOST FREQUENT

AVG FINE

MOST FREQUENT

TREAT REHAB

O Convictions reduced to Non-Alcohol offenses

422C MT CLEMENS KATHRYN A VIVIANO 60219

INTOX IMPAIR DEATH INJUR ZEROT CDL MIP ID ENDGR OWPD TOTAL MERIT DISMISS 3

NO PROS DISM

TRIAL ACQUIT

CONVICTIONS 11 2 1 14

TOTALS 14 2 18

AVG JAIL 74

MOST FREQUENT

AVG COMM SRV 30

MOST FREQUENT 60

AVG FINE

MOST FREQUENT

TREAT REHAB

422C MT CLEMENS 61759 JAMES M MACERONI

INTOX IMPAIR DEATH INJUR ZEROT CDL MIP ID ENDGR OWPD TOTAL MERIT DISMISS 1 1 1

NO PROS DISM

TRIAL ACQUIT

CONVICTIONS 9 2 1 12

TOTALS 10 2 2 1 15

AVG JAIL 37

MOST FREQUENT 1

AVG COMM SRV 13

MOST FREQUENT

AVG FINE

MOST FREQUENT

TREAT REHAB

1 Convictions reduced to Non-Alcohol offenses

422C MT CLEMENS MICHAEL E SERVITTO 66434

INTOX IMPAIR DEATH INJUR ZEROT CDL MIP ID ENDGR OWPD TOTAL MERIT DISMISS 3

NO PROS DISM

TRIAL ACQUIT

CONVICTIONS 9 3 12

TOTALS 12 3 15

AVG JAIL 55

MOST FREQUENT

AVG COMM SRV 5

MOST FREQUENT

AVG FINE

MOST FREQUENT

TREAT REHAB

426C MT PLEASANT MARK H. DUTHIE 33313

INTOX IMPAIR DEATH INJUR ZEROT CDL MIP ID ENDGR OWPD TOTAL

MERIT DISMISS

NO PROS DISM 2 2

TRIAL ACQUIT

CONVICTIONS 17 2 2 21

TOTALS 19 2 23

AVG JAIL 24 2

MOST FREQUENT 30 2

AVG COMM SRV

MOST FREQUENT

AVG FINE

MOST FREQUENT

TREAT REHAB

O Convictions reduced to Non-Alcohol offenses

426C MT PLEASANT ERIC JAMES 42026

INTOX IMPAIR DEATH INJUR ZEROT CDL MIP ID ENDGR OWPD TOTAL MERIT DISMISS

NO PROS DISM

TRIAL ACQUIT

CONVICTIONS 2 1 3

TOTALS 2 1 3

AVG JAIL 30

MOST FREQUENT 30

AVG COMM SRV

MOST FREQUENT

AVG FINE

MOST FREQUENT

TREAT REHAB

427C MUNISING William W. Carmody 37454 INTOX IMPAIR DEATH INJUR ZEROT CDL MIP ID ENDGR OWPD TOTAL MERIT DISMISS NO PROS DISM TRIAL ACQUIT CONVICTIONS 3 1 4 3 1 TOTALS AVG JAIL 93 MOST FREQUENT 93 AVG COMM SRV MOST FREQUENT AVG FINE MOST FREQUENT TREAT REHAB O Convictions reduced to Non-Alcohol offenses William C. Marietti 17085 428C MUSKEGON INTOX IMPAIR DEATH INJUR ZEROT CDL MIP ID ENDGR OWPD TOTAL MERIT DISMISS NO PROS DISM TRIAL ACQUIT CONVICTIONS 17 1 1 2 21 TOTALS 17 1 1 2 21 AVG JAIL 48 2 30 210 MOST FREQUENT 30 2 30 210 AVG COMM SRV 21 60 MOST FREQUENT 60 AVG FINE 277 100 500 500

TREAT REHAB

MOST FREQUENT 100 100

500 500

O Convictions reduced to Non-Alcohol offenses

428C MUSKEGON Timothy G. Hicks 35198

INTOX IMPAIR DEATH INJUR ZEROT CDL MIP ID ENDGR OWPD TOTAL

MERIT DISMISS

NO PROS DISM 1 1

TRIAL ACQUIT

CONVICTIONS 25 1 1 27

TOTALS 26 1 28

AVG JAIL 90 90

MOST FREQUENT 30 90

AVG COMM SRV 49

MOST FREQUENT 60

AVG FINE 445

MOST FREQUENT 500

TREAT REHAB 21 1

O Convictions reduced to Non-Alcohol offenses

RAYMOND J KOSTRZEWA JR 46458 428C MUSKEGON

INTOX IMPAIR DEATH INJUR ZEROT CDL MIP ID ENDGR OWPD TOTAL

MERIT DISMISS

NO PROS DISM

TRIAL ACQUIT

CONVICTIONS

TOTALS

AVG JAIL

MOST FREQUENT

AVG COMM SRV

MOST FREQUENT

AVG FINE

MOST FREQUENT

TREAT REHAB

428C MUSKEGON ANNETTE ROSE SMEDLEY 63987 INTOX IMPAIR DEATH INJUR ZEROT CDL MIP ID ENDGR OWPD TOTAL MERIT DISMISS NO PROS DISM TRIAL ACQUIT CONVICTIONS 15 2 1 18 TOTALS 15 2 1 18 AVG JAIL 58 2 24 MOST FREQUENT 3 2 24 AVG COMM SRV 37 MOST FREQUENT 60 AVG FINE 412 1198 266 MOST FREQUENT 500 1198 266 TREAT REHAB O Convictions reduced to Non-Alcohol offenses 454C NEWBERRY William W. Carmody 37454 INTOX IMPAIR DEATH INJUR ZEROT CDL MIP ID ENDGR OWPD TOTAL MERIT DISMISS 2 NO PROS DISM TRIAL ACQUIT CONVICTIONS 5 2 7 7 2 TOTALS AVG JAIL 18 MOST FREQUENT AVG COMM SRV MOST FREQUENT AVG FINE

TREAT REHAB

MOST FREQUENT

O Convictions reduced to Non-Alcohol offenses

510C PAW PAW KATHLEEN M BRICKLEY 41930 INTOX IMPAIR DEATH INJUR ZEROT CDL MIP ID ENDGR OWPD TOTAL MERIT DISMISS NO PROS DISM 4 4 8 TRIAL ACQUIT 1 1 CONVICTIONS 30 3 1 3 37 TOTALS 35 3 1 46 AVG JAIL 63 2 2 MOST FREQUENT 2 2 AVG COMM SRV 36 MOST FREQUENT AVG FINE 38

MOST FREQUENT

TREAT REHAB

O Convictions reduced to Non-Alcohol offenses

511C PETOSKEY Charles W. Johnson 28926

INTOX IMPAIR DEATH INJUR ZEROT CDL MIP ID ENDGR OWPD TOTAL MERIT DISMISS

NO PROS DISM

TRIAL ACQUIT

CONVICTIONS 18 1 19

TOTALS 18 1 19

AVG JAIL 433

MOST FREQUENT 365

AVG COMM SRV 50

MOST FREQUENT

AVG FINE 737

MOST FREQUENT 548

TREAT REHAB

	CONVI	CIION DI	DI ODI.	LION D	0111111111	1 010	202	,		1110	_ , _
515C PONTIA	vC		JA	AMES M	. ALEX	ANDE:	R				23289
MERIT DISMISS		IMPAIR	DEATH	INJUR	ZEROT	CDL	MIP	ID	ENDGR	OWPD	TOTAL 1
NO PROS DISM											
TRIAL ACQUIT											
CONVICTIONS	26			1					2		29
TOTALS	27			1					2		30
AVG JAIL	66			180					128		
MOST FREQUENT	30			180					255		
AVG COMM SRV											
MOST FREQUENT											
AVG FINE	740								649		
MOST FREQUENT									1298		
TREAT REHAB	20								1		
0 Conv	rictions	s reduce	d to 1	Non-Al	cohol	oiie:	nses				
0 Conv				Non-Alo artha <i>i</i>							27910
	ıC		Mā	artha <i>i</i>	Anders	on			ENDGR	OWPD	
515C PONTIA	ıC		Mā	artha <i>i</i>	Anders	on			ENDGR	OWPD	
515C PONTIA	ıC		Mā	artha <i>i</i>	Anders	on			ENDGR	OWPD	
515C PONTIA MERIT DISMISS NO PROS DISM	C INTOX		Mā	artha <i>i</i>	Anders	on			ENDGR	OWPD	
515C PONTIA MERIT DISMISS NO PROS DISM TRIAL ACQUIT	C INTOX		Ma DEATH	artha <i>i</i>	Anders	on				OWPD	TOTAL
515C PONTIAND MERIT DISMISS NO PROS DISM TRIAL ACQUIT CONVICTIONS	INTOX		Ma DEATH 1	artha <i>i</i>	Anders	on			1	OWPD	TOTAL
515C PONTIAND MERIT DISMISS NO PROS DISM TRIAL ACQUIT CONVICTIONS TOTALS	INTOX  23 23		Ma DEATH 1	artha <i>i</i>	Anders	on			1	OWPD	TOTAL
515C PONTIAND MERIT DISMISS NO PROS DISM TRIAL ACQUIT CONVICTIONS TOTALS AVG JAIL	23 23 73		Ma DEATH 1	artha <i>i</i>	Anders	on			1 1 30	OWPD	TOTAL
515C PONTIAL MERIT DISMISS NO PROS DISM TRIAL ACQUIT CONVICTIONS TOTALS AVG JAIL MOST FREQUENT	23 23 73 30		Ma DEATH 1	artha <i>i</i>	Anders	on			1 1 30	OWPD	TOTAL
515C PONTIAL MERIT DISMISS NO PROS DISM TRIAL ACQUIT CONVICTIONS TOTALS AVG JAIL MOST FREQUENT AVG COMM SRV	23 23 73 30		Ma DEATH 1	artha <i>i</i>	Anders	on			1 1 30	OWPD	TOTAL
MERIT DISMISS  NO PROS DISM  TRIAL ACQUIT  CONVICTIONS  TOTALS  AVG JAIL  MOST FREQUENT  AVG COMM SRV  MOST FREQUENT	23 23 73 30 6		Ma DEATH 1	artha <i>i</i>	Anders	on			1 1 30	OWPD	TOTAL

515C PONTIA	.C		Rae Lee	Chabo	t				28006
MERIT DISMISS		IMPAIR DEA	TH INJUR 1		CDL MIP	ID	ENDGR	OWPD	TOTAL 1
NO PROS DISM									
TRIAL ACQUIT									
CONVICTIONS	28						4		32
TOTALS	28		1				4		33
AVG JAIL	64		1						22
MOST FREQUENT	30		1						30
AVG COMM SRV	31								
MOST FREQUENT									
AVG FINE	662						108	8	
MOST FREQUENT							146	8	
TREAT REHAB		reduced t	_	1	offorcos			4	
0 00111	10010110	reduced t	J NOII-AI	conol (	orrenses				
515C PONTIA					MILLEN				28180
	.C		PHYLLIS	C. MCI	MILLEN		ENDGR	OWPD	
515C PONTIA	.C		PHYLLIS	C. MCI	MILLEN		ENDGR	OWPD	
515C PONTIA	.C		PHYLLIS	C. MCI	MILLEN		ENDGR	OWPD	
515C PONTIA MERIT DISMISS NO PROS DISM	C INTOX	IMPAIR DEA	PHYLLIS IH INJUR	C. MCI	MILLEN		ENDGR	OWPD	
515C PONTIA MERIT DISMISS NO PROS DISM TRIAL ACQUIT	C INTOX	IMPAIR DEA	PHYLLIS IH INJUR	C. MCI	MILLEN			OWPD	TOTAL
515C PONTIAN MERIT DISMISS NO PROS DISM TRIAL ACQUIT CONVICTIONS	INTOX	IMPAIR DEA	PHYLLIS IH INJUR	C. MCI	MILLEN		1	OWPD	TOTAL
515C PONTIAN MERIT DISMISS NO PROS DISM TRIAL ACQUIT CONVICTIONS	INTOX  14  14	IMPAIR DEA	PHYLLIS IH INJUR	C. MCI	MILLEN		1	OWPD	TOTAL
515C PONTIAN MERIT DISMISS NO PROS DISM TRIAL ACQUIT CONVICTIONS TOTALS AVG JAIL	INTOX  14  14  14  42	IMPAIR DEA  1 1 1 1 90	PHYLLIS IH INJUR	C. MCI	MILLEN		1	OWPD	TOTAL
515C PONTIAL MERIT DISMISS NO PROS DISM TRIAL ACQUIT CONVICTIONS TOTALS AVG JAIL MOST FREQUENT	INTOX  14  14  14  42	IMPAIR DEA  1 1 1 1 90	PHYLLIS IH INJUR	C. MCI	MILLEN		1	OWPD	TOTAL
MERIT DISMISS  NO PROS DISM  TRIAL ACQUIT  CONVICTIONS  TOTALS  AVG JAIL  MOST FREQUENT  AVG COMM SRV	14 14 14 42 30	IMPAIR DEA  1 1 1 1 90	PHYLLIS IH INJUR	C. MCI	MILLEN		1	OWPD	TOTAL
515C PONTIAL  MERIT DISMISS  NO PROS DISM  TRIAL ACQUIT  CONVICTIONS  TOTALS  AVG JAIL  MOST FREQUENT  AVG COMM SRV  MOST FREQUENT	14 14 14 42 30	1 1 1 1 90 90	PHYLLIS IH INJUR	C. MCI	MILLEN		1	OWPD	TOTAL

515C PONTIA	AC.		L€	eo Bowr	man						34867
MEDIT DIGMICS		IMPAIR 1	DEATH	INJUR	ZEROT	CDL	MIP	ID	ENDGR	OWPD	
MERIT DISMISS	Τ										1
NO PROS DISM											
TRIAL ACQUIT											
CONVICTIONS	12			1							13
TOTALS	13			1							14
AVG JAIL	132			30							
MOST FREQUENT	30			30							
AVG COMM SRV											
MOST FREQUENT											
AVG FINE	479		1	L552							
MOST FREQUENT			1	L552							
TREAT REHAB	1 victions	s reduced	d to N	Non-Alo	cohol	offe	nses				
515C PONTIA	AC.		D€	enise B	Karen	Lang	ford-	-Moı	rris		34884
515C PONTIA	INTOX	IMPAIR 1									
	INTOX										TOTAL
MERIT DISMISS	INTOX										TOTAL
MERIT DISMISS  NO PROS DISM  TRIAL ACQUIT	INTOX										TOTAL
MERIT DISMISS  NO PROS DISM  TRIAL ACQUIT	INTOX 1			INJUR					ENDGR	OWPD	TOTAL 1
MERIT DISMISS  NO PROS DISM  TRIAL ACQUIT  CONVICTIONS	INTOX 1			INJUR					ENDGR	OWPD	TOTAL 1
MERIT DISMISS  NO PROS DISM  TRIAL ACQUIT  CONVICTIONS  TOTALS	INTOX 1 20 21			INJUR  1 1					ENDGR 2 2	OWPD  2 2	TOTAL 1
MERIT DISMISS  NO PROS DISM  TRIAL ACQUIT  CONVICTIONS  TOTALS  AVG JAIL	INTOX 1 20 21 134			INJUR  1 1 4					ENDGR 2 2 30	OWPD 2 2 2 22	TOTAL 1
MERIT DISMISS  NO PROS DISM  TRIAL ACQUIT  CONVICTIONS  TOTALS  AVG JAIL  MOST FREQUENT	INTOX 1 20 21 134			INJUR  1 1 4					ENDGR 2 2 30	OWPD 2 2 2 22	TOTAL 1
MERIT DISMISS  NO PROS DISM  TRIAL ACQUIT  CONVICTIONS  TOTALS  AVG JAIL  MOST FREQUENT  AVG COMM SRV	INTOX 1 20 21 134			INJUR  1 1 4					ENDGR 2 2 30	OWPD 2 2 2 22	TOTAL 1
MERIT DISMISS  NO PROS DISM  TRIAL ACQUIT  CONVICTIONS  TOTALS  AVG JAIL  MOST FREQUENT  AVG COMM SRV  MOST FREQUENT	INTOX 1 20 21 134			INJUR  1 1 4					ENDGR 2 2 30	OWPD 2 2 2 22	TOTAL 1

THEOV IMPAID DEAGH INTID ZEDOW ON MID ID ENDOD ONDD WORAL

INTOX IMPAIR DEATH INJUR ZEROT CDL MIP ID ENDGR OWPD TOTAL MERIT DISMISS 1  $\ensuremath{\mathsf{1}}$ 

NO PROS DISM

TRIAL ACQUIT

CONVICTIONS 23 23

TOTALS 24 24

AVG JAIL 111

MOST FREQUENT 30

AVG COMM SRV

MOST FREQUENT

AVG FINE

MOST FREQUENT

TREAT REHAB 20

O Convictions reduced to Non-Alcohol offenses

515C PONTIAC CHERYL A. MATTHEWS 44761

INTOX IMPAIR DEATH INJUR ZEROT CDL MIP ID ENDGR OWPD TOTAL MERIT DISMISS

NO PROS DISM

TRIAL ACQUIT

CONVICTIONS 23 3 26

TOTALS 23 3 26

AVG JAIL 99 300 30

MOST FREQUENT 30 300

AVG COMM SRV

MOST FREQUENT

AVG FINE 717 3948

MOST FREQUENT 3948

TREAT REHAB 16 1

515C PONTIAC Michael D. Warren 47372 INTOX IMPAIR DEATH INJUR ZEROT CDL MIP ID ENDGR OWPD TOTAL MERIT DISMISS NO PROS DISM TRIAL ACQUIT CONVICTIONS 19 2 1 22 TOTALS 19 1 22 AVG JAIL 211 288 MOST FREQUENT 30 365 AVG COMM SRV MOST FREQUENT AVG FINE 1369 1895 MOST FREQUENT 1998 TREAT REHAB 13 O Convictions reduced to Non-Alcohol offenses 515C PONTIAC JEFFREY S MATIS 51284 INTOX IMPAIR DEATH INJUR ZEROT CDL MIP ID ENDGR OWPD TOTAL MERIT DISMISS 1 NO PROS DISM TRIAL ACQUIT 23 CONVICTIONS 21 1 1 TOTALS 22 1 24 1 AVG JAIL 199 3 330 MOST FREQUENT 30 3 330 AVG COMM SRV 6 MOST FREQUENT AVG FINE 182 MOST FREQUENT TREAT REHAB 12 1 O Convictions reduced to Non-Alcohol offenses

	CONVICTION DIS	POSITION SUMMARY	FOR 2020	PAG	E 80
515C PONTIA	AC	Daniel Patric	k O'Brien		51394
MERIT DISMISS	INTOX IMPAIR DI	EATH INJUR ZEROT	CDL MIP ID ENDGR	OWPD	TOTAL
NO PROS DISM					
TRIAL ACQUIT					
CONVICTIONS	19	2	2		23
TOTALS	19	2	2		23
AVG JAIL	160	182	82		
MOST FREQUENT	30	182	120		
AVG COMM SRV					
MOST FREQUENT					
AVG FINE	360				
MOST FREQUENT					
TREAT REHAB 0 Conv	15 victions reduced	to Non-Alcohol	offenses 1		
515C PONTIA	AC	HALA Y JARBOU			55039
MERIT DISMISS	INTOX IMPAIR DI	EATH INJUR ZEROT	CDL MIP ID ENDGR	OWPD	TOTAL
NO PROS DISM					
TRIAL ACQUIT					
CONVICTIONS	14		2	1	17
TOTALS	14		2	1	17
AVG JAIL	183		105	123	
MOST FREQUENT	365		180	123	
AVG COMM SRV					
MOST FREQUENT					
AVG FINE	124			4786	
MOST FREQUENT				4786	

O Convictions reduced to Non-Alcohol offenses

1

TREAT REHAB 1

	001.12011			IMMCI ION	2020		1110	_
515C PONTIA	AC.	S	Shalina D	. Kumar				56595
MERIT DISMISS	INTOX IM	IPAIR DEATH	I INJUR Z	EROT CDL	MIP ID	ENDGR	OWPD	TOTAL
NO PROS DISM								
TRIAL ACQUIT								
CONVICTIONS	19		3			2		24
TOTALS	19		3			2		24
AVG JAIL	45		1			21		
MOST FREQUENT	30		2			43		
AVG COMM SRV								
MOST FREQUENT								
AVG FINE	8	3194				3476		
MOST FREQUENT	g	437				6952		
TREAT REHAB	8	1				1		
0 Conv	victions r	educed to	Non-Alco	hol offe	nses			
0 Conv								24338
	IURON		aniel J.	Kelly		) ENDGR	OWPD	
516C PORT F	IURON	Ε	aniel J.	Kelly		) ENDGR	OWPD	
516C PORT F	IURON	Ε	aniel J.	Kelly		ENDGR	OWPD	
516C PORT F MERIT DISMISS NO PROS DISM	IURON INTOX IM	Ε	aniel J.	Kelly		ENDGR	OWPD	
516C PORT F MERIT DISMISS NO PROS DISM TRIAL ACQUIT	IURON INTOX IM	Ε	aniel J.	Kelly		ENDGR	OWPD	TOTAL
516C PORT F MERIT DISMISS NO PROS DISM TRIAL ACQUIT CONVICTIONS	IURON INTOX IM 11	Ε	aniel J.	Kelly		ENDGR	OWPD	TOTAL
516C PORT F MERIT DISMISS NO PROS DISM TRIAL ACQUIT CONVICTIONS TOTALS	INTOX IM  11  11  240	Ε	aniel J.	Kelly		ENDGR	OWPD	TOTAL
516C PORT F MERIT DISMISS NO PROS DISM TRIAL ACQUIT CONVICTIONS TOTALS AVG JAIL	INTOX IM  11  11  240	Ε	aniel J.	Kelly		ENDGR	OWPD	TOTAL
516C PORT F MERIT DISMISS NO PROS DISM TRIAL ACQUIT CONVICTIONS TOTALS AVG JAIL MOST FREQUENT	INTOX IM  11  11  240	Ε	aniel J.	Kelly		ENDGR	OWPD	TOTAL
MERIT DISMISS  NO PROS DISM  TRIAL ACQUIT  CONVICTIONS  TOTALS  AVG JAIL  MOST FREQUENT  AVG COMM SRV	INTOX IM  11  11  240	Ε	aniel J.	Kelly		ENDGR	OWPD	TOTAL
516C PORT F MERIT DISMISS NO PROS DISM TRIAL ACQUIT CONVICTIONS TOTALS AVG JAIL MOST FREQUENT AVG COMM SRV MOST FREQUENT	11 11 240 240	Ε	aniel J.	Kelly		ENDGR	OWPD	TOTAL

O Convictions reduced to Non-Alcohol offenses

516C PORT HURON CYNTHIA A LANE 32136

INTOX IMPAIR DEATH INJUR ZEROT CDL MIP ID ENDGR OWPD TOTAL

MERIT DISMISS

NO PROS DISM 1

TRIAL ACQUIT

CONVICTIONS 14 1 1 16

TOTALS 15 1 1 17

AVG JAIL

MOST FREQUENT

AVG COMM SRV

MOST FREQUENT

AVG FINE

MOST FREQUENT

TREAT REHAB

O Convictions reduced to Non-Alcohol offenses

516C PORT HURON MICHAEL L WEST 34472

INTOX IMPAIR DEATH INJUR ZEROT CDL MIP ID ENDGR OWPD TOTAL

MERIT DISMISS
NO PROS DISM

TRIAL ACQUIT

CONVICTIONS 8 1 9

TOTALS 8 1 9

AVG JAIL 365

MOST FREQUENT 365

AVG COMM SRV

MOST FREQUENT

AVG FINE 798

MOST FREQUENT 798

TREAT REHAB

516C PORT HURON MICHAEL L HULEWICZ 47897

INTOX IMPAIR DEATH INJUR ZEROT CDL MIP ID ENDGR OWPD TOTAL

MERIT DISMISS

NO PROS DISM

TRIAL ACQUIT

CONVICTIONS 10 1 11

TOTALS 10 1 11

AVG JAIL

MOST FREQUENT

AVG COMM SRV

MOST FREQUENT

AVG FINE

MOST FREQUENT

TREAT REHAB

O Convictions reduced to Non-Alcohol offenses

516C PORT HURON John D. Monaghan 57387

INTOX IMPAIR DEATH INJUR ZEROT CDL MIP ID ENDGR OWPD TOTAL MERIT DISMISS

NO PROS DISM

TRIAL ACQUIT

CONVICTIONS 10 2 1 13

TOTALS 10 2 13 1

AVG JAIL

MOST FREQUENT

AVG COMM SRV

MOST FREQUENT

AVG FINE

MOST FREQUENT

TREAT REHAB

541C REED CITY Scott P. Hill-Kennedy 41542 INTOX IMPAIR DEATH INJUR ZEROT CDL MIP ID ENDGR OWPD TOTAL MERIT DISMISS NO PROS DISM TRIAL ACQUIT CONVICTIONS 1 1 2 TOTALS 1 1 AVG JAIL 150 MOST FREQUENT 150 AVG COMM SRV 25 MOST FREQUENT 25 AVG FINE 750 568 MOST FREQUENT 750 568 TREAT REHAB O Convictions reduced to Non-Alcohol offenses 541C REED CITY KIMBERLY L BOOHER 52670 INTOX IMPAIR DEATH INJUR ZEROT CDL MIP ID ENDGR OWPD TOTAL MERIT DISMISS NO PROS DISM TRIAL ACQUIT CONVICTIONS 2 2 TOTALS 2 2 AVG JAIL 342 MOST FREQUENT 365 AVG COMM SRV 480 MOST FREQUENT 480

## TREAT REHAB

AVG FINE 805

MOST FREQUENT 1010

O Convictions reduced to Non-Alcohol offenses

549C ROSCOM	IMON		RO	OBERT V	V BENNI	ETT					44262
MERIT DISMISS	INTOX	IMPAIR	DEATH	INJUR	ZEROT	CDL M	MIP	ID	ENDGR	OWPD	TOTAL
NO PROS DISM											
TRIAL ACQUIT	5	17									22
TOTALS	5	17									22
AVG JAIL		100							60		22
MOST FREQUENT		30							60		
AVG COMM SRV		2									
MOST FREQUENT											
AVG FINE	712	888							50		
MOST FREQUENT	798	798							50		
TREAT REHAB 0 Conv		3 s reduce	ed to 1	Non-Alo	cohol (	offens	ses				
580C SAGINA	.W		Тє	erry L	. Clar	k					32605
MERIT DISMISS	INTOX	IMPAIR	DEATH	INJUR	ZEROT	CDL M	MIP	ID	ENDGR	OWPD	TOTAL
NO PROS DISM											
TRIAL ACQUIT											
CONVICTIONS	4										4
TOTALS	4										4
AVG JAIL	61										
MOST FREQUENT	30										
AVG COMM SRV	3										
MOST FREQUENT											
AVG FINE	1363										
MOST FREQUENT	1198										
TREAT REHAB 0 Conv	riction	s reduce	ed to 1	Non-Alo	cohol (	offens	ses				

580C SAGINAW Janet M. Boes 37714

INTOX IMPAIR DEATH INJUR ZEROT CDL MIP ID ENDGR OWPD TOTAL

MERIT DISMISS

NO PROS DISM 1 1

TRIAL ACQUIT

CONVICTIONS 1 1 2

TOTALS 1 1 1

AVG JAIL

MOST FREQUENT

AVG COMM SRV

MOST FREQUENT

AVG FINE

MOST FREQUENT

TREAT REHAB

O Convictions reduced to Non-Alcohol offenses

42025 580C SAGINAW DAVID D HOFFMAN

INTOX IMPAIR DEATH INJUR ZEROT CDL MIP ID ENDGR OWPD TOTAL MERIT DISMISS

NO PROS DISM

TRIAL ACQUIT

CONVICTIONS 4 4

TOTALS 4

AVG JAIL 24

MOST FREQUENT

AVG COMM SRV 4

MOST FREQUENT

AVG FINE 730

MOST FREQUENT 698

TREAT REHAB

45016 580C SAGINAW Alfred T. Frank

INTOX IMPAIR DEATH INJUR ZEROT CDL MIP ID ENDGR OWPD TOTAL

MERIT DISMISS

NO PROS DISM 1 1

TRIAL ACQUIT

CONVICTIONS 3 1 4

TOTALS

AVG JAIL

MOST FREQUENT

AVG COMM SRV 4

MOST FREQUENT

AVG FINE 931

MOST FREQUENT 1469

TREAT REHAB

O Convictions reduced to Non-Alcohol offenses

580C SAGINAW ANDRE R BORRELLO 48651

INTOX IMPAIR DEATH INJUR ZEROT CDL MIP ID ENDGR OWPD TOTAL

MERIT DISMISS

NO PROS DISM

TRIAL ACQUIT

CONVICTIONS 1 1

TOTALS 1 1

AVG JAIL 201

MOST FREQUENT 201

AVG COMM SRV

MOST FREQUENT

AVG FINE 371

MOST FREQUENT 371

TREAT REHAB

580C SAGINAW MANVEL TRICE III 63072

INTOX IMPAIR DEATH INJUR ZEROT CDL MIP ID ENDGR OWPD TOTAL

MERIT DISMISS

NO PROS DISM

TRIAL ACQUIT

CONVICTIONS 4 4

TOTALS

AVG JAIL 55

MOST FREQUENT 90

AVG COMM SRV

MOST FREQUENT

AVG FINE 182

MOST FREQUENT 298

TREAT REHAB

O Convictions reduced to Non-Alcohol offenses

Donald A. Teeple 24452 581C SANDUSKY

INTOX IMPAIR DEATH INJUR ZEROT CDL MIP ID ENDGR OWPD TOTAL MERIT DISMISS

NO PROS DISM

TRIAL ACQUIT

CONVICTIONS 16 4 20

TOTALS 16 4 20

AVG JAIL 99 74

MOST FREQUENT 93

AVG COMM SRV 15

MOST FREQUENT

AVG FINE 288 179

MOST FREQUENT

TREAT REHAB

582C SAULT STE MARIE Beth A. Gibson 45659

INTOX IMPAIR DEATH INJUR ZEROT CDL MIP ID ENDGR OWPD TOTAL

MERIT DISMISS

NO PROS DISM

TRIAL ACQUIT

CONVICTIONS 1 1

TOTALS 1

AVG JAIL 270

MOST FREQUENT 270

AVG COMM SRV

MOST FREQUENT

AVG FINE 1458

MOST FREQUENT 1458

TREAT REHAB

O Convictions reduced to Non-Alcohol offenses

582C SAULT STE MARIE JAMES P LAMBROS 62099

INTOX IMPAIR DEATH INJUR ZEROT CDL MIP ID ENDGR OWPD TOTAL

MERIT DISMISS

NO PROS DISM

TRIAL ACQUIT

CONVICTIONS 20 1 21

TOTALS 20 1 21

AVG JAIL 202

MOST FREQUENT 180

AVG COMM SRV

MOST FREQUENT

AVG FINE 1632

MOST FREQUENT 2136

TREAT REHAB

588C ST IGNACE William W. Carmody 37454

INTOX IMPAIR DEATH INJUR ZEROT CDL MIP ID ENDGR OWPD TOTAL

MERIT DISMISS

NO PROS DISM 1 1

TRIAL ACQUIT

CONVICTIONS 10 1

TOTALS 1 10 11

AVG JAIL 61

MOST FREQUENT

AVG COMM SRV

MOST FREQUENT

AVG FINE 969

MOST FREQUENT 1008

TREAT REHAB

O Convictions reduced to Non-Alcohol offenses

589C ST JOHNS Randy L. Tahvonen 23411

INTOX IMPAIR DEATH INJUR ZEROT CDL MIP ID ENDGR OWPD TOTAL

MERIT DISMISS

NO PROS DISM

TRIAL ACQUIT

CONVICTIONS 11 1 12

TOTALS 11 1 12

AVG JAIL 116 5

MOST FREQUENT 93 5

AVG COMM SRV 20

MOST FREQUENT

AVG FINE 332 50

MOST FREQUENT 50 50

TREAT REHAB

589C ST JOHNS MICHAEL E CLARIZIO 43749

INTOX IMPAIR DEATH INJUR ZEROT CDL MIP ID ENDGR OWPD TOTAL

MERIT DISMISS

NO PROS DISM

TRIAL ACQUIT

CONVICTIONS 4

TOTALS 4

AVG JAIL 223

MOST FREQUENT 330

AVG COMM SRV 48

MOST FREQUENT 60

AVG FINE 1378

MOST FREQUENT 2548

TREAT REHAB

O Convictions reduced to Non-Alcohol offenses

589C ST JOHNS Michelle M. Rick 45170

INTOX IMPAIR DEATH INJUR ZEROT CDL MIP ID ENDGR OWPD TOTAL

MERIT DISMISS

NO PROS DISM

TRIAL ACQUIT

CONVICTIONS 4

TOTALS 4

AVG JAIL 87

MOST FREQUENT 90

AVG COMM SRV 47

MOST FREQUENT 65

AVG FINE 262

MOST FREQUENT 326

TREAT REHAB

56466 589C ST JOHNS RONALD J SCHAFER

INTOX IMPAIR DEATH INJUR ZEROT CDL MIP ID ENDGR OWPD TOTAL

MERIT DISMISS

NO PROS DISM

TRIAL ACQUIT

CONVICTIONS 1 1

1 TOTALS

AVG JAIL 51

MOST FREQUENT 93

AVG COMM SRV

MOST FREQUENT

AVG FINE 418

MOST FREQUENT 248

TREAT REHAB

O Convictions reduced to Non-Alcohol offenses

590C ST JOSEPH Sterling R. Schrock 28310

INTOX IMPAIR DEATH INJUR ZEROT CDL MIP ID ENDGR OWPD TOTAL MERIT DISMISS

NO PROS DISM TRIAL ACQUIT

CONVICTIONS 3 3

TOTALS 3 3

AVG JAIL 53

MOST FREQUENT 90

AVG COMM SRV

MOST FREQUENT

AVG FINE 318

MOST FREQUENT 125

TREAT REHAB 1

590C ST JOSEPH Gary J. Bruce 31356 INTOX IMPAIR DEATH INJUR ZEROT CDL MIP ID ENDGR OWPD TOTAL MERIT DISMISS NO PROS DISM TRIAL ACQUIT CONVICTIONS 4 2 1 TOTALS 4 1 AVG JAIL 78 720 2 MOST FREQUENT 120 720 AVG COMM SRV 30 60 MOST FREQUENT 60 60 AVG FINE 1536 198 1918 MOST FREQUENT 2238 198 1918 TREAT REHAB 1 O Convictions reduced to Non-Alcohol offenses 590C ST JOSEPH Angela Pasula 32275 INTOX IMPAIR DEATH INJUR ZEROT CDL MIP ID ENDGR OWPD TOTAL MERIT DISMISS NO PROS DISM TRIAL ACQUIT CONVICTIONS 9 1 10 TOTALS 9 10 AVG JAIL 263 MOST FREQUENT 720 AVG COMM SRV 12 MOST FREQUENT AVG FINE 2071 2178 MOST FREQUENT 1298 2178 TREAT REHAB 7

590C ST JOSEPH 38007 ARTHUR COTTER INTOX IMPAIR DEATH INJUR ZEROT CDL MIP ID ENDGR OWPD TOTAL MERIT DISMISS NO PROS DISM TRIAL ACQUIT CONVICTIONS 6 1 7 TOTALS 6 7 AVG JAIL 286 MOST FREQUENT 365 AVG COMM SRV 30 MOST FREQUENT 60 AVG FINE 2173 MOST FREQUENT 1948 TREAT REHAB 3 O Convictions reduced to Non-Alcohol offenses 590C ST JOSEPH Charles T. LaSata 42878 INTOX IMPAIR DEATH INJUR ZEROT CDL MIP ID ENDGR OWPD TOTAL MERIT DISMISS NO PROS DISM TRIAL ACQUIT CONVICTIONS 3 1 1 1 6 TOTALS 3 1 1 1 1 AVG JAIL 60 540 120 MOST FREQUENT 90 540 120 AVG COMM SRV 60 60 MOST FREQUENT 60 60 AVG FINE 2518 198 2238 MOST FREQUENT 2798 198 2238 TREAT REHAB 1

58808 591C STANDISH DAVID C RIFFEL

INTOX IMPAIR DEATH INJUR ZEROT CDL MIP ID ENDGR OWPD TOTAL

MERIT DISMISS

NO PROS DISM

TRIAL ACQUIT

CONVICTIONS 1 2 3

TOTALS 1 2 3

AVG JAIL 330 332

MOST FREQUENT 330 365

AVG COMM SRV 30

MOST FREQUENT 60

AVG FINE 1808 2043

MOST FREQUENT 1808 2218

TREAT REHAB

O Convictions reduced to Non-Alcohol offenses

42238 592C STANTON SUZANNE HOSETH KREEGER

INTOX IMPAIR DEATH INJUR ZEROT CDL MIP ID ENDGR OWPD TOTAL

MERIT DISMISS

NO PROS DISM

TRIAL ACQUIT

CONVICTIONS 4 4

TOTALS 4

AVG JAIL 191

MOST FREQUENT 365

AVG COMM SRV 160

MOST FREQUENT

AVG FINE 3398

MOST FREQUENT 4448

TREAT REHAB

592C STANTON RONALD J SCHAFER 56466

INTOX IMPAIR DEATH INJUR ZEROT CDL MIP ID ENDGR OWPD TOTAL

MERIT DISMISS

NO PROS DISM

TRIAL ACQUIT

CONVICTIONS 4

TOTALS 4

AVG JAIL

MOST FREQUENT

AVG COMM SRV

MOST FREQUENT

AVG FINE 1798

MOST FREQUENT 2948

TREAT REHAB

O Convictions reduced to Non-Alcohol offenses

620C TAWAS CITY LAURA A FRAWLEY 39644

INTOX IMPAIR DEATH INJUR ZEROT CDL MIP ID ENDGR OWPD TOTAL

MERIT DISMISS

NO PROS DISM

TRIAL ACQUIT

CONVICTIONS 1

TOTALS 1

AVG JAIL 243

MOST FREQUENT 243

AVG COMM SRV 11

MOST FREQUENT 11

AVG FINE 3848

MOST FREQUENT 3848

TREAT REHAB

CONVICTION DISPOSITION SUMMARY FOR 2020 PAGE 97 58808 620C TAWAS CITY DAVID C RIFFEL INTOX IMPAIR DEATH INJUR ZEROT CDL MIP ID ENDGR OWPD TOTAL MERIT DISMISS NO PROS DISM TRIAL ACQUIT CONVICTIONS 3 3 TOTALS 3 AVG JAIL 182 MOST FREQUENT 365 AVG COMM SRV 1 MOST FREQUENT AVG FINE 1917 MOST FREQUENT 2108 TREAT REHAB O Convictions reduced to Non-Alcohol offenses 623C TRAVERSE CITY Thomas G. Power 24270 INTOX IMPAIR DEATH INJUR ZEROT CDL MIP ID ENDGR OWPD TOTAL MERIT DISMISS NO PROS DISM TRIAL ACQUIT

CONVICTIONS 4 2 6 TOTALS 4 2 6 AVG JAIL 125 60

MOST FREQUENT 120

AVG COMM SRV

MOST FREQUENT

AVG FINE 773 2400

MOST FREQUENT 1048 4800

TREAT REHAB

O Convictions reduced to Non-Alcohol offenses

623C TRAVERSE CITY KEVIN A ELSHENHEIMER 49293

INTOX IMPAIR DEATH INJUR ZEROT CDL MIP ID ENDGR OWPD TOTAL

MERIT DISMISS

NO PROS DISM

TRIAL ACQUIT

CONVICTIONS 7

TOTALS 7

AVG JAIL 570

MOST FREQUENT

AVG COMM SRV

MOST FREQUENT

AVG FINE 8444

MOST FREQUENT

TREAT REHAB

O Convictions reduced to Non-Alcohol offenses

688C WEST BRANCH ROBERT W BENNETT 44262

INTOX IMPAIR DEATH INJUR ZEROT CDL MIP ID ENDGR OWPD TOTAL

MERIT DISMISS

NO PROS DISM

TRIAL ACQUIT

CONVICTIONS 6 2 8

TOTALS 6 2 8

AVG JAIL 162 45

MOST FREQUENT 283 90

AVG COMM SRV

MOST FREQUENT

AVG FINE 125 150

MOST FREQUENT 200 300

TREAT REHAB

690C WHITE CLOUD H. Kevin Drake 31607

INTOX IMPAIR DEATH INJUR ZEROT CDL MIP ID ENDGR OWPD TOTAL

MERIT DISMISS

NO PROS DISM

TRIAL ACQUIT

CONVICTIONS

TOTALS

AVG JAIL 365

MOST FREQUENT 365

AVG COMM SRV

MOST FREQUENT

AVG FINE 798

MOST FREQUENT 798

TREAT REHAB

O Convictions reduced to Non-Alcohol offenses

690C WHITE CLOUD ROBERT D SPRINGSTEAD 48639

INTOX IMPAIR DEATH INJUR ZEROT CDL MIP ID ENDGR OWPD TOTAL MERIT DISMISS

NO PROS DISM

TRIAL ACQUIT

CONVICTIONS 32 3 1 3 39

TOTALS 32 3 1 3 39

AVG JAIL 243 300 410

MOST FREQUENT 180 300 270

AVG COMM SRV

MOST FREQUENT

AVG FINE 750 548 588

MOST FREQUENT 798 548 1266

TREAT REHAB

CIRCU	IT COUR	rs	А	LL JUDO	GES						
MERIT DISMISS	_	IMPAIR 2	DEATH 1	INJUR 4	ZEROT	CDL	MIP	ID	ENDGR	OWPD 1	TOTAL 66
NO PROS DISM	49	1		1					8	2	61
TRIAL ACQUIT	2			2							4
CONVICTIONS	1859	161	26	47	1	4			61	29	2188
TOTALS	1967	164	27	54	1	4			70	32	2319
AVG JAIL	120	75	11	121					78	137	
MOST FREQUENT										365	
AVG COMM SRV	34	13	5						1	101	
MOST FREQUENT											
AVG FINE	682	500	214	2520					2047	870	
MOST FREQUENT											
TREAT REHAB 2 Con	307 viction:	10 s reduce	1 ed to	9 Non-Alo	cohol (	offer	ıses		14	1	

	001		1010011	IION SUMMAKI	1010 20	020		PAG.	E IOI
001D ADRIAN	1		JO	ONATHAN L PO	ER				28028
MERIT DISMISS		X IMPAIR	DEATH	INJUR ZEROT	CDL M	IP ID	ENDGR	OWPD	TOTAL 5
NO PROS DISM	2								2
TRIAL ACQUIT									
CONVICTIONS	45	68	2		1				116
TOTALS	52	68	2		1				123
AVG JAIL	1								
MOST FREQUENT									
AVG COMM SRV	4	1							
MOST FREQUENT									
AVG FINE	1236	1014	975	14	5				
MOST FREQUENT	1175	1075	975	14	5				
TREAT REHAB		60 ns reduc	2 ed to N	Non-Alcohol	offense	es			
001D ADRIAN	1		L	AURA J SCHAE	DLER				32303
001D ADRIAN	INTO	X IMPAIR 1		AURA J SCHAE INJUR ZEROT		IP ID	ENDGR	OWPD	
	INTO					IP ID	ENDGR	OWPD	TOTAL
MERIT DISMISS	INTO					IP ID	ENDGR	OWPD	TOTAL
MERIT DISMISS	INTO 3	1				IP ID	ENDGR	OWPD	TOTAL
MERIT DISMISS  NO PROS DISM  TRIAL ACQUIT	INTO 3	1	DEATH			IP ID	ENDGR		TOTAL 4
MERIT DISMISS  NO PROS DISM  TRIAL ACQUIT  CONVICTIONS	INTO 3	1 59	DEATH			IP ID	ENDGR	1	TOTAL 4
MERIT DISMISS  NO PROS DISM  TRIAL ACQUIT  CONVICTIONS  TOTALS	INTO 3 58 61	1 59	DEATH			IP ID	ENDGR	1	TOTAL 4
MERIT DISMISS  NO PROS DISM  TRIAL ACQUIT  CONVICTIONS  TOTALS  AVG JAIL	INTO 3 58 61	1 59	DEATH			IP ID	ENDGR	1	TOTAL 4
MERIT DISMISS  NO PROS DISM  TRIAL ACQUIT  CONVICTIONS  TOTALS  AVG JAIL  MOST FREQUENT	INTO 3 58 61 1	1 59 60	DEATH  2 2			IP ID	ENDGR	1	TOTAL 4
MERIT DISMISS  NO PROS DISM  TRIAL ACQUIT  CONVICTIONS  TOTALS  AVG JAIL  MOST FREQUENT  AVG COMM SRV	INTO 3 58 61 1	1 59 60	DEATH  2 2 2			IP ID	ENDGR	1 1	TOTAL 4
MERIT DISMISS  NO PROS DISM  TRIAL ACQUIT  CONVICTIONS  TOTALS  AVG JAIL  MOST FREQUENT  AVG COMM SRV  MOST FREQUENT	INTO 3 58 61 1 7	1 59 60	DEATH  2 2 2 1 1 3			IP ID	ENDGR	1 1 8 8	TOTAL 4

	CONV	ICIION D.	LSPOST.	LION SC	JMMARY	FOR	2020	J		PAG	E 102
003D ALLEGA	AN		Jo	seph S	S. Sko	celas	S				31714
MERIT DISMISS		K IMPAIR	DEATH	INJUR	ZEROT	CDL	MIP	ID	ENDGR	OWPD	TOTAL
NO PROS DISM	11				1				2		14
TRIAL ACQUIT											
CONVICTIONS	75	121	1			2			1		200
TOTALS	86	121	2			2			3		214
AVG JAIL	5								5		
MOST FREQUENT									5		
AVG COMM SRV											
MOST FREQUENT											
AVG FINE	1346	1032	725		3 (	67			1725		
MOST FREQUENT	1325	1025	725		52	25			1725		
TREAT REHAB	74	110	1 1	ء آھ سمت	1 1	1 offor	0505		1		
4 Con	VICTION	is reduce	ea to r	NOII-ATC	conol (	)IIG	11565				
4 Con				illiam				า			38047
	AN INTOX		W	illiam	A. Ba:	illa:	rgeor			OWPD	
003D ALLEG	AN INTOX 1		W	illiam	A. Ba:	illa:	rgeor			OWPD	TOTAL
003D ALLEG	AN INTOX 1		W: DEATH	illiam	A. Ba:	illa:	rgeor				TOTAL 1
003D ALLEGA MERIT DISMISS NO PROS DISM	AN INTOX 1		W: DEATH	illiam	A. Ba:	illa:	rgeor				TOTAL 1
003D ALLEGATION ALLEGATION OF PROS DISM TRIAL ACQUIT	AN INTOX 1 4	<pre>&lt; IMPAIR</pre>	W: DEATH	illiam	A. Ba:	illa: CDL	rgeor		ENDGR	2	TOTAL 1 7
003D ALLEGATION ALLEGA	AN INTOX 1 4	K IMPAIR	WEDEATH	illiam	A. Ba:	illa: CDL	rgeor		ENDGR	2	TOTAL 1 7
MERIT DISMISS NO PROS DISM TRIAL ACQUIT CONVICTIONS TOTALS	AN INTOX 1 4 102 107 2	K IMPAIR	WEDEATH	illiam	A. Ba:	illa: CDL	rgeor		ENDGR	2	TOTAL 1 7
MERIT DISMISS NO PROS DISM TRIAL ACQUIT CONVICTIONS TOTALS AVG JAIL	AN INTOX 1 4 102 107 2	K IMPAIR	WEDEATH	illiam	A. Ba:	illa: CDL	rgeor		ENDGR	2	TOTAL 1 7
MERIT DISMISS NO PROS DISM TRIAL ACQUIT CONVICTIONS TOTALS AVG JAIL MOST FREQUENT	AN INTOX 1 4 102 107 2	K IMPAIR	WEDEATH	illiam	A. Ba:	illa: CDL	rgeor		ENDGR	2	TOTAL 1 7
MERIT DISMISS NO PROS DISM TRIAL ACQUIT CONVICTIONS TOTALS AVG JAIL MOST FREQUENT AVG COMM SRV	AN INTOX 1 4 102 107 2	K IMPAIR	WEDEATH	illiam	A. Ba:	illa: CDL	rgeor		ENDGR	1 3	TOTAL 1 7
MERIT DISMISS NO PROS DISM TRIAL ACQUIT CONVICTIONS TOTALS AVG JAIL MOST FREQUENT AVG COMM SRV MOST FREQUENT	AN INTOX 1 4 102 107 2	119 119	WEDEATH	illiam	A. Bas	illa: CDL 2 2	rgeor		ENDGR	1 3	TOTAL 1 7

		.01101. 2.		ON SUMMARY FOR 2020	) PAG	±E 103
004D ALLEN	PARK		Ric	chard A. Page		38555
MERIT DISMISS		MPAIR	DEATH I	NJUR ZEROT CDL MIP	ID ENDGR OWPD	TOTAL
NO PROS DISM						
TRIAL ACQUIT						
CONVICTIONS	3	38	1	4	1	47
TOTALS	3	38	1	4	1	47
AVG JAIL						
MOST FREQUENT						
AVG COMM SRV		1				
MOST FREQUENT						
AVG FINE	1126	996	940	297	945	
MOST FREQUENT	1040	1100	940	200	945	
TREAT REHAB 0 Con			1 ed to No	on-Alcohol offenses	1	
004D ALLEN	PARK		Joh	nn T. Courtright		40153
MERIT DISMISS		X IMPAIR	DEATH I	NJUR ZEROT CDL MIP	ID ENDGR OWPD	TOTAL
MERIT DISMISS		MPAIR	DEATH I	NJUR ZEROT CDL MIP	ID ENDGR OWPD	TOTAL
NO PROS DISM		( IMPAIR	DEATH I	NJUR ZEROT CDL MIP	ID ENDGR OWPD	TOTAL
			DEATH I	NJUR ZEROT CDL MIP	ID ENDGR OWPD	TOTAL
NO PROS DISM					ID ENDGR OWPD	
NO PROS DISM TRIAL ACQUIT CONVICTIONS	3	27	2	1	ID ENDGR OWPD	33
NO PROS DISM TRIAL ACQUIT CONVICTIONS TOTALS	3	27	2	1	ID ENDGR OWPD	33
NO PROS DISM  TRIAL ACQUIT  CONVICTIONS  TOTALS  AVG JAIL	3	27	2	1	ID ENDGR OWPD	33
NO PROS DISM  TRIAL ACQUIT  CONVICTIONS  TOTALS  AVG JAIL  MOST FREQUENT	3	27 27	2	1	ID ENDGR OWPD	33
NO PROS DISM  TRIAL ACQUIT  CONVICTIONS  TOTALS  AVG JAIL  MOST FREQUENT  AVG COMM SRV	3	27 27	2 2 5	1	ID ENDGR OWPD	33
NO PROS DISM TRIAL ACQUIT CONVICTIONS TOTALS AVG JAIL MOST FREQUENT AVG COMM SRV MOST FREQUENT	3 3 1170	27 27 2	2 2 5 5	1 1	ID ENDGR OWPD	33

	CONV	ICTION D	DISPOSITION SUMMARY FOR 202	0 PAGE 104
007D ALPEN	A		THOMAS J LACROSS	36751
MERIT DISMISS		IMPAIR	DEATH INJUR ZEROT CDL MIP	ID ENDGR OWPD TOTAL
NO PROS DISM	11	1		12
TRIAL ACQUIT				
CONVICTIONS	33	36	2	1 72
TOTALS	45	37	2	1 85
AVG JAIL	12			
MOST FREQUENT				
AVG COMM SRV				
MOST FREQUENT				
AVG FINE	964	780	210	1025
MOST FREQUENT	1065	865	370	1025
TREAT REHAB 0 Con	viction	ns reduc	ed to Non-Alcohol offenses	
008D ANN A	RBOR		Elizabeth Pollard Hin	es 27711
MERIT DISMISS		K IMPAIF	R DEATH INJUR ZEROT CDL MIE	ID ENDGR OWPD TOTAL
NO PROS DISM	2			2
TRIAL ACQUIT				
CONVICTIONS	2	9	2	13
TOTALS	11	21	1	33
AVG JAIL	8			
MOST FREQUENT				
AVG COMM SRV	3	4	6	
MOST FREQUENT	6	6	6	
AVG FINE	1100	1204	510	
MOST FREQUENT	1310	1210	510	
TREAT REHAB				

008D ANN ARBOR JOSEPH F BURKE 33801

INTOX IMPAIR DEATH INJUR ZEROT CDL MIP ID ENDGR OWPD TOTAL

MERIT DISMISS

NO PROS DISM 1 1

TRIAL ACQUIT

CONVICTIONS 4 7 1 12

4 9 TOTALS 13

AVG JAIL 45

MOST FREQUENT

AVG COMM SRV

MOST FREQUENT

AVG FINE 1586 1885

MOST FREQUENT 2195 2145

TREAT REHAB

O Convictions reduced to Non-Alcohol offenses

39536 008D ANN ARBOR J. Cedric Simpson

INTOX IMPAIR DEATH INJUR ZEROT CDL MIP ID ENDGR OWPD TOTAL MERIT DISMISS

NO PROS DISM

TRIAL ACQUIT

CONVICTIONS 4 4

TOTALS

AVG JAIL

MOST FREQUENT

AVG COMM SRV

MOST FREQUENT

AVG FINE

MOST FREQUENT

TREAT REHAB

008D ANN ARBOR KAREN Q VALVO 56974 INTOX IMPAIR DEATH INJUR ZEROT CDL MIP ID ENDGR OWPD TOTAL MERIT DISMISS NO PROS DISM 3 3 TRIAL ACQUIT CONVICTIONS 6 38 6 50 TOTALS 12 45 58 AVG JAIL MOST FREQUENT AVG COMM SRV 3 3 3 MOST FREQUENT 5 6 3 AVG FINE 1493 1183 1175 MOST FREQUENT 1590 1210 1175 TREAT REHAB 1 Convictions reduced to Non-Alcohol offenses 009D ANN ARBOR 14A CHARLES J POPE 25389 INTOX IMPAIR DEATH INJUR ZEROT CDL MIP ID ENDGR OWPD TOTAL MERIT DISMISS NO PROS DISM TRIAL ACQUIT CONVICTIONS 1 1 TOTALS 1 AVG JAIL MOST FREQUENT AVG COMM SRV MOST FREQUENT

AVG FINE

MOST FREQUENT

TREAT REHAB

009D ANN ARBOR 14A JOSEPH F BURKE 33801

INTOX IMPAIR DEATH INJUR ZEROT CDL MIP ID ENDGR OWPD TOTAL

MERIT DISMISS

NO PROS DISM

TRIAL ACQUIT

CONVICTIONS 1 1

TOTALS

AVG JAIL

MOST FREQUENT

AVG COMM SRV

MOST FREQUENT

AVG FINE

MOST FREQUENT

TREAT REHAB

O Convictions reduced to Non-Alcohol offenses

009D ANN ARBOR 14A J. Cedric Simpson 39536

INTOX IMPAIR DEATH INJUR ZEROT CDL MIP ID ENDGR OWPD TOTAL MERIT DISMISS 2

NO PROS DISM 3 3

TRIAL ACQUIT

CONVICTIONS 28 20 48

TOTALS 33 20 53

AVG JAIL 1 11

MOST FREQUENT

AVG COMM SRV

MOST FREQUENT

AVG FINE 1310 967

MOST FREQUENT 1315 1315

TREAT REHAB 3 3

009D ANN ARBOR 14A KAREN Q VALVO 56974

INTOX IMPAIR DEATH INJUR ZEROT CDL MIP ID ENDGR OWPD TOTAL

MERIT DISMISS

NO PROS DISM

TRIAL ACQUIT

CONVICTIONS 1 1

TOTALS 1

AVG JAIL

MOST FREQUENT

AVG COMM SRV

MOST FREQUENT

AVG FINE

MOST FREQUENT

TREAT REHAB

O Convictions reduced to Non-Alcohol offenses

010D ATLANTA BENJAMIN T BOLSER 47932

INTOX IMPAIR DEATH INJUR ZEROT CDL MIP ID ENDGR OWPD TOTAL MERIT DISMISS

NO PROS DISM 6 6

TRIAL ACQUIT

CONVICTIONS 19 8 27

TOTALS 25 8 33

AVG JAIL 29 3

MOST FREQUENT

AVG COMM SRV 1

MOST FREQUENT

AVG FINE 1288 1023

MOST FREQUENT 1863 1150

TREAT REHAB 8

030D BAD AXE David B. Herrington 40360

INTOX IMPAIR DEATH INJUR ZEROT CDL MIP ID ENDGR OWPD TOTAL MERIT DISMISS 2

NO PROS DISM

TRIAL ACQUIT

CONVICTIONS 24 35 59

TOTALS 26 35 61

AVG JAIL 8

MOST FREQUENT

AVG COMM SRV 3 2

MOST FREQUENT

AVG FINE 1187 947

MOST FREQUENT 1180 990

TREAT REHAB 8 14

O Convictions reduced to Non-Alcohol offenses

030D BAD AXE GERALD M PRILL 54451

INTOX IMPAIR DEATH INJUR ZEROT CDL MIP ID ENDGR OWPD TOTAL

MERIT DISMISS

NO PROS DISM

TRIAL ACQUIT

CONVICTIONS 1 1

TOTALS 1

AVG JAIL

MOST FREQUENT

AVG COMM SRV

MOST FREQUENT

AVG FINE 980

MOST FREQUENT 980

TREAT REHAB

031D BALDWIN MARK S. WICKENS 30845

INTOX IMPAIR DEATH INJUR ZEROT CDL MIP ID ENDGR OWPD TOTAL

MERIT DISMISS

NO PROS DISM 3 1

TRIAL ACQUIT

CONVICTIONS 8 18 26

TOTALS 11 19 30

AVG JAIL 62 72

MOST FREQUENT 93 93

AVG COMM SRV

MOST FREQUENT

AVG FINE 782 998

MOST FREQUENT 1300 1200

TREAT REHAB

O Convictions reduced to Non-Alcohol offenses

032D BATTLE CREEK Franklin K. Line Jr. 28725

INTOX IMPAIR DEATH INJUR ZEROT CDL MIP ID ENDGR OWPD TOTAL

MERIT DISMISS

NO PROS DISM

TRIAL ACQUIT

CONVICTIONS 2 2 4

TOTALS 2 2 4

AVG JAIL

MOST FREQUENT

AVG COMM SRV

MOST FREQUENT

AVG FINE 920

MOST FREQUENT 870

TREAT REHAB

032D BATTLE CREEK PAUL K BEARDSLEE 42177

INTOX IMPAIR DEATH INJUR ZEROT CDL MIP ID ENDGR OWPD TOTAL

MERIT DISMISS

NO PROS DISM 35 2 1 2 40

TRIAL ACQUIT

CONVICTIONS 87 102 1 190

TOTALS 122 104 1 1 2 230

AVG JAIL

MOST FREQUENT

AVG COMM SRV

MOST FREQUENT

AVG FINE 1119 989

MOST FREQUENT 1140 820

TREAT REHAB

O Convictions reduced to Non-Alcohol offenses

032D BATTLE CREEK John Hallacy 42351

INTOX IMPAIR DEATH INJUR ZEROT CDL MIP ID ENDGR OWPD TOTAL

MERIT DISMISS

NO PROS DISM

TRIAL ACQUIT

CONVICTIONS 1 1

TOTALS 1

AVG JAIL

MOST FREQUENT

AVG COMM SRV

MOST FREQUENT

AVG FINE 1410

MOST FREQUENT 1410

TREAT REHAB

032D BATTLE CREEK MICHAEL L JACONETTE 47209

INTOX IMPAIR DEATH INJUR ZEROT CDL MIP ID ENDGR OWPD TOTAL

MERIT DISMISS

NO PROS DISM 3

TRIAL ACQUIT

CONVICTIONS

TOTALS 3

AVG JAIL

MOST FREQUENT

AVG COMM SRV

MOST FREQUENT

AVG FINE

MOST FREQUENT

TREAT REHAB

O Convictions reduced to Non-Alcohol offenses

033D BAY CITY HARRY P GILL 26321

INTOX IMPAIR DEATH INJUR ZEROT CDL MIP ID ENDGR OWPD TOTAL

MERIT DISMISS

NO PROS DISM

TRIAL ACQUIT

CONVICTIONS

TOTALS

AVG JAIL 2

MOST FREQUENT 2

AVG COMM SRV

MOST FREQUENT

AVG FINE 1535

MOST FREQUENT 1535

TREAT REHAB

	CONVI	CIION D.	LSPUSI	IION S	TAMMIN	FOR	2020	J		PAG	E IIO
033D BAY CI	TY		M	ARK E	JANER						34342
MERIT DISMISS		IMPAIR	DEATH	INJUR	ZEROT	CDL	MIP	ID	ENDGR	OWPD 1	TOTAL 9
NO PROS DISM											
TRIAL ACQUIT											
CONVICTIONS	43	62				2			1	1	109
TOTALS	51	62				2			1	2	118
AVG JAIL	12	3								1	
MOST FREQUENT	1	1								2	
AVG COMM SRV											
MOST FREQUENT											
AVG FINE	867	1035								507	
MOST FREQUENT		955								1015	
TREAT REHAB 2 Conv	ciction	s reduce	ed to 1	Non-Alo	cohol (	offe	nses				
033D BAY CI	TY		T	imothy	J. Ke	lly					36209
MERIT DISMISS		IMPAIR	DEATH	INJUR	ZEROT	CDL	MIP	ID	ENDGR	OWPD	TOTAL 4
NO PROS DISM											
TRIAL ACQUIT											
CONVICTIONS	37	70								2	109
TOTALS	41	70								2	113
AVG JAIL	13	3								5	
MOST FREQUENT										11	
AVG COMM SRV											
MOST FREQUENT											
AVG FINE	869	716								692	
MOST FREQUENT	955	805								1385	

TREAT REHAB

0 Convictions reduced to Non-Alcohol offenses

033D BAY CITY Dawn A. Klida 49753

INTOX IMPAIR DEATH INJUR ZEROT CDL MIP ID ENDGR OWPD TOTAL MERIT DISMISS 1

NO PROS DISM

TRIAL ACQUIT

CONVICTIONS 2 1 3

TOTALS 3 1

AVG JAIL 1

MOST FREQUENT 1

AVG COMM SRV

MOST FREQUENT

AVG FINE 1432 1385

MOST FREQUENT 2282 1385

TREAT REHAB

O Convictions reduced to Non-Alcohol offenses

035D BELLAIRE Norman R. Hayes 30063

INTOX IMPAIR DEATH INJUR ZEROT CDL MIP ID ENDGR OWPD TOTAL MERIT DISMISS

NO PROS DISM

TRIAL ACQUIT

CONVICTIONS 3 1 4

TOTALS 3 1

AVG JAIL 90

MOST FREQUENT 180

AVG COMM SRV 2 3

MOST FREQUENT 5 3

AVG FINE 100 100

MOST FREQUENT 200 100

TREAT REHAB

43940 035D BELLAIRE MICHAEL S STEPKA INTOX IMPAIR DEATH INJUR ZEROT CDL MIP ID ENDGR OWPD TOTAL MERIT DISMISS 1 NO PROS DISM TRIAL ACQUIT CONVICTIONS 16 5 21 TOTALS 17 5 22 AVG JAIL 30 MOST FREQUENT AVG COMM SRV 1 2 MOST FREQUENT 3 AVG FINE 147 100 MOST FREQUENT 100 100 TREAT REHAB O Convictions reduced to Non-Alcohol offenses 039D BEULAH JOHN D MEAD 66469 INTOX IMPAIR DEATH INJUR ZEROT CDL MIP ID ENDGR OWPD TOTAL MERIT DISMISS NO PROS DISM TRIAL ACQUIT CONVICTIONS 17 55 72 TOTALS 17 55 72 AVG JAIL 1 4 MOST FREQUENT 1 2 AVG COMM SRV 6 7 MOST FREQUENT 12 AVG FINE 699 681 MOST FREQUENT 725 625 TREAT REHAB

040D BI	G RAPIDS		PE	ETER JAK	CLEVIC	C					49075
MERIT DISM		OX IMPAIR	DEATH	INJUR Z	EROT	CDL 6	MIP	ID	ENDGR	OWPD	TOTAL 6
NO PROS DI	SM 5	1									6
TRIAL ACQU	IT 2										2
CONVICTION	S 66	33			1	3					103
TOTALS	73	34			1	9					117
AVG JAIL	37	10									
MOST FREQU	ENT 15	10									
AVG COMM S	RV 7	3			3	2					
MOST FREQU	ENT 6	4			3						
AVG FINE	1367	1044		104	5	508					
MOST FREQU	ENT 1365	1070		104	5	545					
TREAT REHA	B 37 Conviction		ed to N	Ion-Nlac	shol d	offer	nses				
O		2110 20000	ca co i	NOII-AICC	/1101 (		1000				
042D BL							1000				39062
	OOMFIELD		Ki	imberly	Small	l		ID	ENDGR	OWPD	
042D BL	OOMFIELD INTO	HILLS	Ki	imberly	Small	l		ID	ENDGR	OWPD	
042D BL	OOMFIELD INTO ISS SM 1	HILLS	Ki	imberly	Small	l		ID	ENDGR	OWPD	TOTAL
042D BL MERIT DISM NO PROS DI	OOMFIELD INTO	HILLS	Ki	imberly	Small	l		ID	ENDGR		TOTAL
042D BL MERIT DISM NO PROS DI TRIAL ACQU	OOMFIELD INTO	HILLS DX IMPAIR	Ki	imberly	Small	l CDL		ID			TOTAL
042D BL MERIT DISM NO PROS DI TRIAL ACQU CONVICTION	OOMFIELD INTO	HILLS DX IMPAIR 40	Ki	imberly	Small	CDL		ID	1	1	TOTAL  1
042D BL MERIT DISM NO PROS DI TRIAL ACQU CONVICTION TOTALS	OOMFIELD INTO	HILLS DX IMPAIR 40 40	Ki	imberly	Small	CDL		ID	1	1	TOTAL  1
042D BL MERIT DISM NO PROS DI TRIAL ACQU CONVICTION TOTALS AVG JAIL	OOMFIELD INTO ISS SM 1 IT S 26 27 48 ENT	HILLS DX IMPAIR 40 40	Ki	imberly	Small	CDL		ID	1 1 100	1	TOTAL  1
MERIT DISM NO PROS DI TRIAL ACQU CONVICTION TOTALS AVG JAIL MOST FREQU	OOMFIELD INTO ISS SM 1 IT S 26 27 48 ENT RV	HILLS DX IMPAIR 40 40	Ki	imberly	Small	CDL		ID	1 1 100	1	TOTAL  1
MERIT DISM NO PROS DI TRIAL ACQU CONVICTION TOTALS AVG JAIL MOST FREQU AVG COMM S	OOMFIELD INTO ISS SM 1 IT S 26 27 48 ENT RV ENT	HILLS DX IMPAIR 40 40	Ki	imberly INJUR Z	Small	CDL		ID	1 1 100	1	TOTAL  1
MERIT DISM NO PROS DI TRIAL ACQU CONVICTION TOTALS AVG JAIL MOST FREQU AVG COMM S MOST FREQU	OOMFIELD INTO ISS SM 1 IT S 26 27 48 ENT RV ENT 1573	HILLS  OX IMPAIR  40  40  11	Ki	imberly INJUR Z	Small EEROT	CDL		ID	1 1 100 100	1	TOTAL  1

042D BLOOME	TIELD	HILLS	Marc B.	Barron	47112
MERIT DISMISS	INTO	X IMPAIR	DEATH INJUR	ZEROT CDL MIP ID 1	ENDGR OWPD TOTAL
NO PROS DISM	2	1			3
TRIAL ACQUIT					
CONVICTIONS	28	41		2	2 73
TOTALS	30	42		3	2 77
AVG JAIL	7				
MOST FREQUENT					
AVG COMM SRV	3	3			3
MOST FREQUENT		4			6
AVG FINE	1404	1635		100	1077
MOST FREQUENT	1305	1305		100	1305
TREAT REHAB  0 Conv	8 victio	12 ns reduce	ed to Non-Alo	cohol offenses	1

047D BURTON Richard L. Hughes 15242

INTOX IMPAIR DEATH INJUR ZEROT CDL MIP ID ENDGR OWPD TOTAL

MERIT DISMISS

NO PROS DISM

TRIAL ACQUIT

CONVICTIONS

TOTALS

AVG JAIL

MOST FREQUENT

AVG COMM SRV

MOST FREQUENT

AVG FINE

MOST FREQUENT

TREAT REHAB

O Convictions reduced to Non-Alcohol offenses

047D BURTON 27387 Christopher Odette

INTOX IMPAIR DEATH INJUR ZEROT CDL MIP ID ENDGR OWPD TOTAL

MERIT DISMISS

NO PROS DISM 1 1

TRIAL ACQUIT

CONVICTIONS

TOTALS 1 1

AVG JAIL

MOST FREQUENT

AVG COMM SRV

MOST FREQUENT

AVG FINE

MOST FREQUENT

TREAT REHAB

57002 047D BURTON MARK W LATCHANA

INTOX IMPAIR DEATH INJUR ZEROT CDL MIP ID ENDGR OWPD TOTAL

MERIT DISMISS 1

NO PROS DISM

TRIAL ACQUIT

CONVICTIONS 2 6 8

3 6 TOTALS 9

AVG JAIL

MOST FREQUENT

AVG COMM SRV

MOST FREQUENT

AVG FINE 1050 813

MOST FREQUENT 1155 935

TREAT REHAB

O Convictions reduced to Non-Alcohol offenses

070D CADILLAC William M. Fagerman 27271

INTOX IMPAIR DEATH INJUR ZEROT CDL MIP ID ENDGR OWPD TOTAL

MERIT DISMISS

NO PROS DISM

TRIAL ACQUIT

CONVICTIONS

TOTALS

AVG JAIL

MOST FREQUENT

AVG COMM SRV

MOST FREQUENT

AVG FINE 625

MOST FREQUENT 625

TREAT REHAB

070D CADILLAC Marco S. Menezes 43539

INTOX IMPAIR DEATH INJUR ZEROT CDL MIP ID ENDGR OWPD TOTAL

MERIT DISMISS

NO PROS DISM

TRIAL ACQUIT

CONVICTIONS 1 2 3

TOTALS 1 2 3

AVG JAIL 2

MOST FREQUENT 2

AVG COMM SRV

MOST FREQUENT

AVG FINE 1675 750

MOST FREQUENT 1675 925

TREAT REHAB

O Convictions reduced to Non-Alcohol offenses

070D CADILLAC AUDREY D VAN ALST 46531

INTOX IMPAIR DEATH INJUR ZEROT CDL MIP ID ENDGR OWPD TOTAL MERIT DISMISS

NO PROS DISM 2

TRIAL ACQUIT

CONVICTIONS 27 35 2 64

TOTALS 29 35 2 66

AVG JAIL 14 4

MOST FREQUENT

AVG COMM SRV

MOST FREQUENT

AVG FINE 1506 1151 1100

MOST FREQUENT 1775 1225 1325

TREAT REHAB

072D CARO Fred L. Borchard 11003

INTOX IMPAIR DEATH INJUR ZEROT CDL MIP ID ENDGR OWPD TOTAL

MERIT DISMISS

NO PROS DISM

TRIAL ACQUIT

CONVICTIONS

TOTALS

AVG JAIL 18

MOST FREQUENT

AVG COMM SRV

MOST FREQUENT

AVG FINE 1065 1237

MOST FREQUENT 875 1595

TREAT REHAB 4 4

O Convictions reduced to Non-Alcohol offenses

072D CARO Kim David Glaspie 31610

INTOX IMPAIR DEATH INJUR ZEROT CDL MIP ID ENDGR OWPD TOTAL

MERIT DISMISS

NO PROS DISM

TRIAL ACQUIT

CONVICTIONS 1 1

TOTALS 1

AVG JAIL

MOST FREQUENT

AVG COMM SRV

MOST FREQUENT

AVG FINE

MOST FREQUENT

TREAT REHAB

072D CARO AMY GIERHART 51305

INTOX IMPAIR DEATH INJUR ZEROT CDL MIP ID ENDGR OWPD TOTAL

MERIT DISMISS

NO PROS DISM

TRIAL ACQUIT

CONVICTIONS 1 1 2

TOTALS 1 1 2

AVG JAIL

MOST FREQUENT

AVG COMM SRV

MOST FREQUENT

AVG FINE

MOST FREQUENT

TREAT REHAB

O Convictions reduced to Non-Alcohol offenses

073D CASSOPOLIS Stacey A. Rentfrow 55910

INTOX IMPAIR DEATH INJUR ZEROT CDL MIP ID ENDGR OWPD TOTAL MERIT DISMISS

NO PROS DISM 1

TRIAL ACQUIT

CONVICTIONS 47 35 82

TOTALS 48 35 83

AVG JAIL

MOST FREQUENT

AVG COMM SRV

MOST FREQUENT

AVG FINE 1037 941

MOST FREQUENT 1000 1000

TREAT REHAB

074D CENTER LINE John M. Chmura 41733 INTOX IMPAIR DEATH INJUR ZEROT CDL MIP ID ENDGR OWPD TOTAL MERIT DISMISS NO PROS DISM TRIAL ACQUIT CONVICTIONS 1 1 TOTALS 1 AVG JAIL 93 MOST FREQUENT 93 AVG COMM SRV MOST FREQUENT AVG FINE 580 MOST FREQUENT 580 TREAT REHAB O Convictions reduced to Non-Alcohol offenses 074D CENTER LINE MICHAEL C CHUPA 51333 INTOX IMPAIR DEATH INJUR ZEROT CDL MIP ID ENDGR OWPD TOTAL MERIT DISMISS NO PROS DISM TRIAL ACQUIT CONVICTIONS 3 3 TOTALS 3 3 AVG JAIL 46 MOST FREQUENT 93 AVG COMM SRV MOST FREQUENT AVG FINE 295 MOST FREQUENT 590 TREAT REHAB

56208 074D CENTER LINE Matthew P. Sabaugh

INTOX IMPAIR DEATH INJUR ZEROT CDL MIP ID ENDGR OWPD TOTAL

MERIT DISMISS

NO PROS DISM

TRIAL ACQUIT

CONVICTIONS 2 2 4

TOTALS 2 2

AVG JAIL 1

MOST FREQUENT 1

AVG COMM SRV

MOST FREQUENT

AVG FINE 575

MOST FREQUENT 650

TREAT REHAB 1

O Convictions reduced to Non-Alcohol offenses

074D CENTER LINE SUZANNE M FAUNCE 58682

INTOX IMPAIR DEATH INJUR ZEROT CDL MIP ID ENDGR OWPD TOTAL

MERIT DISMISS

NO PROS DISM

TRIAL ACQUIT

CONVICTIONS 1 3 4

TOTALS 1 3

AVG JAIL

MOST FREQUENT

AVG COMM SRV

MOST FREQUENT

AVG FINE 796

MOST FREQUENT 920

TREAT REHAB

075D CENTREVILLE William L. McManus 17519

INTOX IMPAIR DEATH INJUR ZEROT CDL MIP ID ENDGR OWPD TOTAL

MERIT DISMISS

NO PROS DISM

TRIAL ACQUIT

CONVICTIONS

TOTALS

AVG JAIL 47

MOST FREQUENT 47

AVG COMM SRV

MOST FREQUENT

AVG FINE 1110 200

MOST FREQUENT 1110 200

TREAT REHAB

O Convictions reduced to Non-Alcohol offenses

33555 075D CENTREVILLE Jeffrey C. Middleton

INTOX IMPAIR DEATH INJUR ZEROT CDL MIP ID ENDGR OWPD TOTAL MERIT DISMISS 5

NO PROS DISM

TRIAL ACQUIT

CONVICTIONS 27 33 2 66 4

TOTALS 32 33 2 1 72 4

25

30

AVG COMM SRV

AVG JAIL 59 9

MOST FREQUENT 10 4

MOST FREQUENT

AVG FINE 735 646 81 902

MOST FREQUENT 935 950 1155

TREAT REHAB

075D CENTREVILLE ROBERT K PATTISON 46598

INTOX IMPAIR DEATH INJUR ZEROT CDL MIP ID ENDGR OWPD TOTAL MERIT DISMISS 2

NO PROS DISM

TRIAL ACQUIT

CONVICTIONS 10 30 2 1 43

TOTALS 12 30 2 1 45

AVG JAIL 83 12 46

MOST FREQUENT 60 4 1

AVG COMM SRV 1 2

MOST FREQUENT

AVG FINE 1311 1314 1028

MOST FREQUENT 1510 1560 785

TREAT REHAB

O Convictions reduced to Non-Alcohol offenses

076D CHARLEVOIX Fred L. Borchard 11003

INTOX IMPAIR DEATH INJUR ZEROT CDL MIP ID ENDGR OWPD TOTAL MERIT DISMISS

NO PROS DISM

TRIAL ACQUIT

CONVICTIONS 1 3 5 1

1 3 TOTALS 5 1

AVG JAIL

MOST FREQUENT

AVG COMM SRV

MOST FREQUENT

AVG FINE

MOST FREQUENT

TREAT REHAB

076D CHARLEVOIX ROY C HAYES III 50042

INTOX IMPAIR DEATH INJUR ZEROT CDL MIP ID ENDGR OWPD TOTAL

MERIT DISMISS

NO PROS DISM

TRIAL ACQUIT

CONVICTIONS 3

TOTALS 3

AVG JAIL

MOST FREQUENT

AVG COMM SRV

MOST FREQUENT

AVG FINE

MOST FREQUENT

TREAT REHAB

O Convictions reduced to Non-Alcohol offenses

076D CHARLEVOIX VALERIE SNYDER 54732

INTOX IMPAIR DEATH INJUR ZEROT CDL MIP ID ENDGR OWPD TOTAL MERIT DISMISS

NO PROS DISM

TRIAL ACQUIT

CONVICTIONS 2

TOTALS 2

AVG JAIL

MOST FREQUENT

AVG COMM SRV

MOST FREQUENT

AVG FINE

MOST FREQUENT

TREAT REHAB

	CONVI	CTION D	ISPOSITION S	UMMARY FOR	2020	PAG	E 128
077D CHARLO	TTE		Julie H	. Reincke			31573
MERIT DISMISS	-	IMPAIR	DEATH INJUR	ZEROT CDL	MIP ID ENDGR	OWPD	TOTAL 1
NO PROS DISM	4						4
TRIAL ACQUIT							
CONVICTIONS	53	38			1		92
TOTALS	58	38			1		97
AVG JAIL	2						
MOST FREQUENT							
AVG COMM SRV							
MOST FREQUENT							
AVG FINE	1172	932					
MOST FREQUENT	1525	1105					
TREAT REHAB	39	29	ed to Non-Al	cohol offe		. 1	
TREAT REHAB	39 viction	29 s reduce		cohol offe		. 1	64544
TREAT REHAB 3 Conv	39 viction OTTE	29 is reduce	JULIE A	O'NEILL			64544
TREAT REHAB 3 Conv	39 viction OTTE	29 is reduce	JULIE A	O'NEILL	enses		64544 TOTAL
TREAT REHAB 3 Conv 077D CHARLO MERIT DISMISS	39 viction OTTE INTOX 2	29 is reduce	JULIE A	O'NEILL	enses		64544 TOTAL 2
TREAT REHAB 3 Conv 077D CHARLO MERIT DISMISS NO PROS DISM	39 viction OTTE INTOX 2	29 is reduce	JULIE A	O'NEILL	enses		64544 TOTAL 2
TREAT REHAB 3 Conv 077D CHARLO MERIT DISMISS NO PROS DISM TRIAL ACQUIT	39 viction OTTE INTOX 2	29 s reduce	JULIE A	O'NEILL	enses	OWPD	64544 TOTAL 2 4
TREAT REHAB 3 Conv 077D CHARLO MERIT DISMISS NO PROS DISM TRIAL ACQUIT CONVICTIONS	39 viction DTTE INTOX 2 4	29 is reduce  IMPAIR	JULIE A	O'NEILL	enses	OWPD	64544 TOTAL 2 4
TREAT REHAB 3 Conv 077D CHARLO MERIT DISMISS NO PROS DISM TRIAL ACQUIT CONVICTIONS TOTALS	39 viction DTTE INTOX 2 4	29 is reduce  IMPAIR	JULIE A	O'NEILL	enses	OWPD	64544 TOTAL 2 4
TREAT REHAB 3 Conv 077D CHARLO MERIT DISMISS NO PROS DISM TRIAL ACQUIT CONVICTIONS TOTALS AVG JAIL	39 viction DTTE INTOX 2 4	29 is reduce  IMPAIR	JULIE A	O'NEILL	enses	OWPD	64544 TOTAL 2 4

MOST FREQUENT 735 535 625 TREAT REHAB 12 24 1

625

1 Convictions reduced to Non-Alcohol offenses

AVG FINE 633 544

43034 078D CHEBOYGAN Maria I. Barton INTOX IMPAIR DEATH INJUR ZEROT CDL MIP ID ENDGR OWPD TOTAL MERIT DISMISS 1 NO PROS DISM TRIAL ACQUIT CONVICTIONS 39 47 1 1 88 TOTALS 40 47 1 89 AVG JAIL 58 24 MOST FREQUENT 93 2 AVG COMM SRV 1 2 MOST FREQUENT AVG FINE 1557 1229 655 380 MOST FREQUENT 1250 1020 655 380 TREAT REHAB 1 Convictions reduced to Non-Alcohol offenses 079D CHELSEA Richard Edmund Conlin 25354 INTOX IMPAIR DEATH INJUR ZEROT CDL MIP ID ENDGR OWPD TOTAL MERIT DISMISS NO PROS DISM TRIAL ACQUIT CONVICTIONS 4 1 1 6 1 6 TOTALS 4 1 AVG JAIL MOST FREQUENT AVG COMM SRV MOST FREQUENT AVG FINE 125 95 95 MOST FREQUENT 125 TREAT REHAB

079D CHELSEA J. Cedric Simpson 39536

INTOX IMPAIR DEATH INJUR ZEROT CDL MIP ID ENDGR OWPD TOTAL

MERIT DISMISS

NO PROS DISM

TRIAL ACQUIT

CONVICTIONS 6 14

TOTALS 8 8 16

AVG JAIL 2

MOST FREQUENT 5

AVG COMM SRV 1

MOST FREQUENT

AVG FINE 1532 1213

MOST FREQUENT 1725 1225

TREAT REHAB 2

O Convictions reduced to Non-Alcohol offenses

079D CHELSEA KAREN Q VALVO 56974

INTOX IMPAIR DEATH INJUR ZEROT CDL MIP ID ENDGR OWPD TOTAL

MERIT DISMISS

NO PROS DISM

TRIAL ACQUIT

CONVICTIONS

TOTALS

AVG JAIL

MOST FREQUENT

AVG COMM SRV

MOST FREQUENT

AVG FINE 895

MOST FREQUENT 895

TREAT REHAB

081D CLARK	STON		K∈	elley K	Costin						45198
MERIT DISMISS		IMPAIR 1	DEATH	INJUR	ZEROT	CDL	MIP	ID	ENDGR	OWPD	TOTAL 2
NO PROS DISM											2
TRIAL ACQUIT	_	_									
CONVICTIONS	53	22				3			1		79
TOTALS	55	24				3			1		83
AVG JAIL											
MOST FREQUENT											
AVG COMM SRV	4	1				1					
MOST FREQUENT		2									
AVG FINE	1472	956				315					
MOST FREQUENT	1310	1110				170					
TREAT REHAB		10 s reduce	ed to N	Jon-Alc	ohol (	1 offer	nses				
0 0011	V = O C = O 11										
081D CLARK				seph G		rizio	)				60950
	STON INTOX	IMPAIR	Jo	seph G	. Fab			ID	ENDGR	OWPD	
081D CLARK	STON INTOX 1		Jo	seph G	. Fab			ID	ENDGR	OWPD	TOTAL
081D CLARK MERIT DISMISS	STON INTOX 1		Jo	seph G	. Fab			ID	ENDGR	OWPD	TOTAL
081D CLARK MERIT DISMISS NO PROS DISM	STON INTOX 1		Jo	seph G	. Fab			ID	ENDGR	OWPD	TOTAL
081D CLARK MERIT DISMISS NO PROS DISM TRIAL ACQUIT	STON INTOX 1 3	IMPAIR	Jo	seph G	. Fab	CDL		ID		OWPD	TOTAL 1
081D CLARK  MERIT DISMISS  NO PROS DISM  TRIAL ACQUIT  CONVICTIONS	STON INTOX 1 3	IMPAIR	Jo	seph G	ZEROT	CDL		ID	2	OWPD	TOTAL 1 3
081D CLARK  MERIT DISMISS  NO PROS DISM  TRIAL ACQUIT  CONVICTIONS  TOTALS	INTOX 1 3 33 37	IMPAIR	Jo	seph G	ZEROT	CDL		ID	2	OWPD	TOTAL 1 3
081D CLARK  MERIT DISMISS  NO PROS DISM  TRIAL ACQUIT  CONVICTIONS  TOTALS  AVG JAIL	INTOX 1 3 33 37	IMPAIR	Jo	seph G	ZEROT	CDL		ID	2	OWPD	TOTAL 1 3
081D CLARK  MERIT DISMISS  NO PROS DISM  TRIAL ACQUIT  CONVICTIONS  TOTALS  AVG JAIL  MOST FREQUENT	INTOX 1 3 33 37	IMPAIR  36  36	Jo	seph G	ZEROT  2  2	CDL		ID	2	OWPD	TOTAL 1 3
MERIT DISMISS NO PROS DISM TRIAL ACQUIT CONVICTIONS TOTALS AVG JAIL MOST FREQUENT AVG COMM SRV	STON  INTOX  1  3  33  37	IMPAIR  36  36	Jo	oseph G	ZEROT  2  2	CDL		ID	2 2	OWPD	TOTAL 1 3
MERIT DISMISS NO PROS DISM TRIAL ACQUIT CONVICTIONS TOTALS AVG JAIL MOST FREQUENT AVG COMM SRV MOST FREQUENT	INTOX 1 3 3 3 3 3 7 12 3 0 1793	IMPAIR  36 36 31 1189	Jo	oseph G INJUR 14	ZEROT  2  2  2  5	CDL  1 1	MIP	ID	2 2 30 30	OWPD	TOTAL 1 3

083D COLDWATER David T. Coyle 12292

INTOX IMPAIR DEATH INJUR ZEROT CDL MIP ID ENDGR OWPD TOTAL

MERIT DISMISS

NO PROS DISM

TRIAL ACQUIT

CONVICTIONS 5 5 8 18

TOTALS 5 5 18

AVG JAIL 10 31

MOST FREQUENT

AVG COMM SRV

MOST FREQUENT

AVG FINE 1592 1356 147

MOST FREQUENT 1875 1820 210

TREAT REHAB 3 4

O Convictions reduced to Non-Alcohol offenses

083D COLDWATER Brent R. Weigle 38888

INTOX IMPAIR DEATH INJUR ZEROT CDL MIP ID ENDGR OWPD TOTAL MERIT DISMISS 1

NO PROS DISM 2 2

TRIAL ACQUIT

CONVICTIONS 25 36 1 62

TOTALS 27 37 65

AVG JAIL 29 13

MOST FREQUENT

AVG COMM SRV 1

MOST FREQUENT

AVG FINE 1262 1014

MOST FREQUENT 1720 1360

TREAT REHAB 14 16

084D CORUNNA Terrance P. Dignan 27180 INTOX IMPAIR DEATH INJUR ZEROT CDL MIP ID ENDGR OWPD TOTAL MERIT DISMISS NO PROS DISM TRIAL ACQUIT CONVICTIONS 31 29 2 62 TOTALS 31 29 2 62 AVG JAIL 1 MOST FREQUENT AVG COMM SRV 1 2 MOST FREQUENT 3 AVG FINE 1145 992 1270 1270 MOST FREQUENT 1270 1020 TREAT REHAB 25 22 O Convictions reduced to Non-Alcohol offenses 084D CORUNNA Ward L. Clarkson 36073 INTOX IMPAIR DEATH INJUR ZEROT CDL MIP ID ENDGR OWPD TOTAL MERIT DISMISS NO PROS DISM 2 2 TRIAL ACQUIT CONVICTIONS 28 23 1 52 TOTALS 30 23 54 1 AVG JAIL 3 3 MOST FREQUENT AVG COMM SRV 5 3 MOST FREQUENT AVG FINE 1044 944 MOST FREQUENT 1245 1145 TREAT REHAB 24 21 O Convictions reduced to Non-Alcohol offenses

091D CLINTON TWP 41ST Herman C. Campbell 11549

INTOX IMPAIR DEATH INJUR ZEROT CDL MIP ID ENDGR OWPD TOTAL

MERIT DISMISS

NO PROS DISM

TRIAL ACQUIT

CONVICTIONS 1 5 6

TOTALS 1 5

AVG JAIL

MOST FREQUENT

AVG COMM SRV

MOST FREQUENT

AVG FINE 1925

MOST FREQUENT 1925

TREAT REHAB

O Convictions reduced to Non-Alcohol offenses

091D CLINTON TWP 41ST Matthew R. Rumora 24361

INTOX IMPAIR DEATH INJUR ZEROT CDL MIP ID ENDGR OWPD TOTAL MERIT DISMISS

NO PROS DISM

TRIAL ACQUIT

CONVICTIONS 2 2

TOTALS 2

AVG JAIL

MOST FREQUENT

AVG COMM SRV

MOST FREQUENT

AVG FINE 1482 1040

MOST FREQUENT 1725 1040

TREAT REHAB 1

091D CLINTON TWP 41ST Russell F. Ethridge 32931

INTOX IMPAIR DEATH INJUR ZEROT CDL MIP ID ENDGR OWPD TOTAL

MERIT DISMISS

NO PROS DISM

TRIAL ACQUIT

CONVICTIONS 6 6

TOTALS

AVG JAIL

MOST FREQUENT

AVG COMM SRV

MOST FREQUENT

AVG FINE 1863

MOST FREQUENT 1705

TREAT REHAB

O Convictions reduced to Non-Alcohol offenses

091D CLINTON TWP 41ST Sebastian Lucido 54825

INTOX IMPAIR DEATH INJUR ZEROT CDL MIP ID ENDGR OWPD TOTAL MERIT DISMISS

NO PROS DISM 2 2

TRIAL ACQUIT

CONVICTIONS 18 60 79 1

TOTALS 20 60 1 81

AVG JAIL

MOST FREQUENT

AVG COMM SRV

MOST FREQUENT

AVG FINE 2166 1707 1725

MOST FREQUENT 2295 1585 1725

TREAT REHAB 1

091D CLINTON TWP 41ST CARRIE L FUCA 55932

INTOX IMPAIR DEATH INJUR ZEROT CDL MIP ID ENDGR OWPD TOTAL

MERIT DISMISS

NO PROS DISM 7 1 8

TRIAL ACQUIT

CONVICTIONS 12 34 46

TOTALS 19 34 1 54

AVG JAIL

MOST FREQUENT

AVG COMM SRV

MOST FREQUENT

AVG FINE 1951 1633 1905

MOST FREQUENT 1690 1645 1905

TREAT REHAB 1 3

O Convictions reduced to Non-Alcohol offenses

111D DAVISON Christopher Odette 27387

INTOX IMPAIR DEATH INJUR ZEROT CDL MIP ID ENDGR OWPD TOTAL MERIT DISMISS

NO PROS DISM

TRIAL ACQUIT

CONVICTIONS 1 1

TOTALS 1

AVG JAIL 91

MOST FREQUENT 91

AVG COMM SRV

MOST FREQUENT

AVG FINE 745

MOST FREQUENT 745

TREAT REHAB

111D	DAVIS	ON		J:	ENNIFE	R J MAI	NLEY					59603
MERIT D	TSMTSS	INTOX	IMPAIR	DEATH	INJUR	ZEROT	CDL	MIP	ID	ENDGR	OWPD	TOTAL
NO PROS		7									1	8
TRIAL A		,									_	O
CONVICT		2	42									44
TOTALS		9	42								1	52
AVG JAI			5								1	32
MOST FR			J									
AVG COM		۷										
MOST FR AVG FIN		020	742									
MOST FR												
TREAT R			27 s reduce	ed to :	Non-Al	cohol	offer	nses				
Ü	Cont	. 1001011										
112D					ODA EU			JR				38363
	DEARBO	ORN	IMPAIR	L	ODA EU	GENE H	UNT 3		ID	ENDGR	OWPD	
112D	DEARBO	ORN INTOX		L	ODA EU	GENE H	UNT 3		ID	ENDGR	OWPD	
112D MERIT D	DEARBO	ORN INTOX		L	ODA EU	GENE H	UNT 3		ID	ENDGR	OWPD	TOTAL
112D  MERIT D  NO PROS	DEARBO	DRN INTOX 1		L	ODA EU	GENE H	UNT 3		ID	ENDGR	OWPD	TOTAL
112D  MERIT D  NO PROS  TRIAL A	DEARBO ISMISS DISM CQUIT IONS	DRN INTOX 1	IMPAIR	L	ODA EU	GENE H	UNT C		ID	ENDGR	OWPD	TOTAL
112D  MERIT D  NO PROS  TRIAL A  CONVICT	DEARBO ISMISS DISM CQUIT	DRN INTOX 1 40	IMPAIR	L	ODA EU	GENE H	UNT C		ID	ENDGR	OWPD	TOTAL 1 78
112D  MERIT D  NO PROS  TRIAL A  CONVICT  TOTALS	DEARBO ISMISS DISM CQUIT IONS	DRN INTOX 1 40	IMPAIR	L	ODA EU	GENE H	UNT C		ID	ENDGR	OWPD	TOTAL 1 78
MERIT D NO PROS TRIAL A CONVICT TOTALS AVG JAI	DEARBO ISMISS DISM CQUIT IONS L EQUENT	DRN INTOX 1 40	IMPAIR	L	ODA EU	GENE H	UNT C		ID	ENDGR	OWPD	TOTAL 1 78
MERIT D NO PROS TRIAL A CONVICT TOTALS AVG JAI MOST FR	DEARBO	DRN INTOX 1 40	IMPAIR  37  37	L	ODA EU	GENE H	UNT CCDL		ID	ENDGR	OWPD	TOTAL 1 78
MERIT D NO PROS TRIAL A CONVICT TOTALS AVG JAI MOST FR AVG COM	DEARBO	DRN INTOX  1  40  41	IMPAIR  37  37	L	ODA EU	GENE H	UNT CCDL  1 1		ID	ENDGR	OWPD	TOTAL 1 78
MERIT D NO PROS TRIAL A CONVICT TOTALS AVG JAI MOST FR AVG COM MOST FR	DEARBO ISMISS DISM CQUIT IONS L EQUENT M SRV EQUENT E	DRN INTOX  1  40  41	IMPAIR  37  37	L	ODA EU	GENE H	UNT CCDL  1 1 5 5		ID	ENDGR	OWPD	TOTAL 1 78

112D DEARBORN 38823 SAM A SALAMEY

INTOX IMPAIR DEATH INJUR ZEROT CDL MIP ID ENDGR OWPD TOTAL

MERIT DISMISS

NO PROS DISM

TRIAL ACQUIT

CONVICTIONS 36 41 1 78

TOTALS 36 41 78

AVG JAIL

MOST FREQUENT

AVG COMM SRV 1

MOST FREQUENT

AVG FINE 1427 1215 210

MOST FREQUENT 1435 1235 210

TREAT REHAB

3 Convictions reduced to Non-Alcohol offenses

113D DEARBORN HEIGHTS Mark J. Plawecki 40391

INTOX IMPAIR DEATH INJUR ZEROT CDL MIP ID ENDGR OWPD TOTAL MERIT DISMISS

NO PROS DISM 1 1

TRIAL ACQUIT

CONVICTIONS 7 40 47

TOTALS 8 40 48

AVG JAIL 6

MOST FREQUENT

AVG COMM SRV

MOST FREQUENT

AVG FINE 918 892

MOST FREQUENT 1355 1035

TREAT REHAB 6 39

113D DEARBORN HEIGHTS David D. Turfe 44591

INTOX IMPAIR DEATH INJUR ZEROT CDL MIP ID ENDGR OWPD TOTAL

MERIT DISMISS

NO PROS DISM 1 1

TRIAL ACQUIT

CONVICTIONS 9 31 40

TOTALS 10 31 41

AVG JAIL 6

MOST FREQUENT

AVG COMM SRV

MOST FREQUENT

AVG FINE 803 831

MOST FREQUENT 375 885

TREAT REHAB 8 26

O Convictions reduced to Non-Alcohol offenses

Nancy McCaughan Blount 25584 114D DETROIT

INTOX IMPAIR DEATH INJUR ZEROT CDL MIP ID ENDGR OWPD TOTAL

MERIT DISMISS

NO PROS DISM

TRIAL ACQUIT

CONVICTIONS 4 2 6

TOTALS 4 2 6

AVG JAIL

MOST FREQUENT

AVG COMM SRV

MOST FREQUENT

AVG FINE 597 350

MOST FREQUENT 1130 635

TREAT REHAB

114D DETROIT Richard D. Ball 26513

INTOX IMPAIR DEATH INJUR ZEROT CDL MIP ID ENDGR OWPD TOTAL

MERIT DISMISS

NO PROS DISM

TRIAL ACQUIT

CONVICTIONS

TOTALS

AVG JAIL

MOST FREQUENT

AVG COMM SRV

MOST FREQUENT

AVG FINE 635

MOST FREQUENT 635

TREAT REHAB

O Convictions reduced to Non-Alcohol offenses

114D DETROIT Paula G. Humphries 31275

INTOX IMPAIR DEATH INJUR ZEROT CDL MIP ID ENDGR OWPD TOTAL

MERIT DISMISS

NO PROS DISM

TRIAL ACQUIT

CONVICTIONS 2 1 3

TOTALS 2 1 3

AVG JAIL

MOST FREQUENT

AVG COMM SRV

MOST FREQUENT

AVG FINE 65 65

MOST FREQUENT 65 65

TREAT REHAB

114D DETROIT Jeanette O'Banner-Owens 31958

INTOX IMPAIRDEATH INJUR ZEROT CDL MIP ID ENDGR OWPD TOTAL

MERIT DISMISS

NO PROS DISM

TRIAL ACQUIT

CONVICTIONS

TOTALS

AVG JAIL

MOST FREQUENT

AVG COMM SRV 7

MOST FREQUENT 7

AVG FINE 1090

MOST FREQUENT 1090

TREAT REHAB 1

O Convictions reduced to Non-Alcohol offenses

34684 114D DETROIT Miriam B. Martin-Clark

INTOX IMPAIR DEATH INJUR ZEROT CDL MIP ID ENDGR OWPD TOTAL

MERIT DISMISS

NO PROS DISM

TRIAL ACQUIT

CONVICTIONS 2 1 3

TOTALS 2 1 3

AVG JAIL

MOST FREQUENT

AVG COMM SRV

MOST FREQUENT

AVG FINE 112

MOST FREQUENT 160

TREAT REHAB

114D DETROIT Deborah L. Langston 34839

INTOX IMPAIR DEATH INJUR ZEROT CDL MIP ID ENDGR OWPD TOTAL

MERIT DISMISS

NO PROS DISM 1

TRIAL ACQUIT

CONVICTIONS 3 9 12

TOTALS 4 9 13

AVG JAIL

MOST FREQUENT

AVG COMM SRV

MOST FREQUENT

AVG FINE 65 65

MOST FREQUENT 65 65

TREAT REHAB

1 Convictions reduced to Non-Alcohol offenses

114D DETROIT Deborah G. Ford 35273

INTOX IMPAIR DEATH INJUR ZEROT CDL MIP ID ENDGR OWPD TOTAL MERIT DISMISS

NO PROS DISM 1

TRIAL ACQUIT

CONVICTIONS 3 8 11

TOTALS 4 8 12

AVG JAIL

MOST FREQUENT

AVG COMM SRV

MOST FREQUENT

AVG FINE 446 151

MOST FREQUENT 65 65

TREAT REHAB

114D DETROIT Ruth Ann Garrett 37281

INTOX IMPAIR DEATH INJUR ZEROT CDL MIP ID ENDGR OWPD TOTAL MERIT DISMISS 3

NO PROS DISM 1

TRIAL ACQUIT

CONVICTIONS 3 11 14

TOTALS 7 11 18

AVG JAIL

MOST FREQUENT

AVG COMM SRV

MOST FREQUENT

AVG FINE 110 375

MOST FREQUENT 110 685

TREAT REHAB

O Convictions reduced to Non-Alcohol offenses

114D DETROIT Ronald Giles 38107

INTOX IMPAIR DEATH INJUR ZEROT CDL MIP ID ENDGR OWPD TOTAL MERIT DISMISS

NO PROS DISM 2

TRIAL ACQUIT

CONVICTIONS 1

TOTALS 3

AVG JAIL

MOST FREQUENT

AVG COMM SRV

MOST FREQUENT

AVG FINE

MOST FREQUENT

TREAT REHAB

114D DETROIT MICHAEL WAGNER 44021 INTOX IMPAIR DEATH INJUR ZEROT CDL MIP ID ENDGR OWPD TOTAL MERIT DISMISS 1 NO PROS DISM TRIAL ACQUIT CONVICTIONS 1 6 7 2 6 TOTALS AVG JAIL MOST FREQUENT AVG COMM SRV MOST FREQUENT AVG FINE 94 MOST FREQUENT 65 TREAT REHAB O Convictions reduced to Non-Alcohol offenses 114D DETROIT Esther Lynise Bryant-Weekes 45706 INTOX IMPAIR DEATH INJUR ZEROT CDL MIP ID ENDGR OWPD TOTAL MERIT DISMISS 1 NO PROS DISM 1 1 TRIAL ACQUIT CONVICTIONS 3 7 1 11 TOTALS 5 7 1 13 AVG JAIL MOST FREQUENT AVG COMM SRV

MOST FREQUENT

AVG FINE 1198 1270 65

MOST FREQUENT 1260 1410 65

TREAT REHAB

<sup>2</sup> Convictions reduced to Non-Alcohol offenses

114D DETROIT ALICIA A JONES-COLEMAN 46310

INTOX IMPAIR DEATH INJUR ZEROT CDL MIP ID ENDGR OWPD TOTAL MERIT DISMISS 3

MERIT DISMISS 3

NO PROS DISM

TRIAL ACQUIT

CONVICTIONS 7 3 10

TOTALS 10 3 13

AVG JAIL

MOST FREQUENT

AVG COMM SRV

MOST FREQUENT

AVG FINE 141 778

MOST FREQUENT 165 1090

TREAT REHAB

O Convictions reduced to Non-Alcohol offenses

114D DETROIT Kenneth J. King 54983

INTOX IMPAIR DEATH INJUR ZEROT CDL MIP ID ENDGR OWPD TOTAL

MERIT DISMISS

NO PROS DISM 1 1 2

TRIAL ACQUIT 1

CONVICTIONS 8 15 23

TOTALS 10 15 1 26

AVG JAIL

MOST FREQUENT

AVG COMM SRV

MOST FREQUENT

AVG FINE 633 724

MOST FREQUENT 1110 65

TREAT REHAB

114D DETROIT SHANNON ANN HOLMES 58705

INTOX IMPAIR DEATH INJUR ZEROT CDL MIP ID ENDGR OWPD TOTAL

MERIT DISMISS

NO PROS DISM

TRIAL ACQUIT

CONVICTIONS

TOTALS

AVG JAIL

MOST FREQUENT

AVG COMM SRV

MOST FREQUENT

AVG FINE 1146 1146

MOST FREQUENT 1380 1355

TREAT REHAB

O Convictions reduced to Non-Alcohol offenses

114D DETROIT Roberta C. Archer 58996

INTOX IMPAIR DEATH INJUR ZEROT CDL MIP ID ENDGR OWPD TOTAL MERIT DISMISS 1

NO PROS DISM

TRIAL ACQUIT

CONVICTIONS 3 3

TOTALS

AVG JAIL

MOST FREQUENT

AVG COMM SRV

MOST FREQUENT

AVG FINE 65

MOST FREQUENT 65

TREAT REHAB

114D DETROIT William C. McConico 64258

INTOX IMPAIR DEATH INJUR ZEROT CDL MIP ID ENDGR OWPD TOTAL

MERIT DISMISS

NO PROS DISM

TRIAL ACQUIT

CONVICTIONS 1 1

TOTALS 1

AVG JAIL

MOST FREQUENT

AVG COMM SRV

MOST FREQUENT

AVG FINE 65

MOST FREQUENT 65

TREAT REHAB

O Convictions reduced to Non-Alcohol offenses

114D DETROIT LARRY D WILLIAMS JR 67838

INTOX IMPAIR DEATH INJUR ZEROT CDL MIP ID ENDGR OWPD TOTAL

MERIT DISMISS

NO PROS DISM 1

TRIAL ACQUIT

CONVICTIONS 5 6 11

TOTALS 6 6 12

AVG JAIL

MOST FREQUENT

AVG COMM SRV

MOST FREQUENT

AVG FINE 225

MOST FREQUENT

TREAT REHAB

114D DETROIT ADRIENNE HINNANT JOHNSON 68999

INTOX IMPAIR DEATH INJUR ZEROT CDL MIP ID ENDGR OWPD TOTAL

MERIT DISMISS

NO PROS DISM 1

TRIAL ACQUIT

CONVICTIONS 10 9 19

TOTALS 11 9 20

AVG JAIL

MOST FREQUENT

AVG COMM SRV

MOST FREQUENT

AVG FINE 799 678

MOST FREQUENT 1470 710

TREAT REHAB

O Convictions reduced to Non-Alcohol offenses

114D DETROIT CHRISTOPHER MICHAEL BLOUNT 70790

INTOX IMPAIR DEATH INJUR ZEROT CDL MIP ID ENDGR OWPD TOTAL

MERIT DISMISS

NO PROS DISM 2

TRIAL ACQUIT

CONVICTIONS 1 11 11 12

TOTALS 3 11 14

AVG JAIL

MOST FREQUENT

AVG COMM SRV

MOST FREQUENT

AVG FINE 355 536

MOST FREQUENT 645 65

TREAT REHAB

114D DETROIT AUSTIN WILLIAM GARRETT 73372

INTOX IMPAIR DEATH INJUR ZEROT CDL MIP ID ENDGR OWPD TOTAL

MERIT DISMISS

NO PROS DISM

TRIAL ACQUIT

CONVICTIONS 2 2

TOTALS 2

AVG JAIL

MOST FREQUENT

AVG COMM SRV

MOST FREQUENT

AVG FINE 507

MOST FREQUENT 950

TREAT REHAB

O Convictions reduced to Non-Alcohol offenses

114D DETROIT ALIYAH SABREE 74756

INTOX IMPAIR DEATH INJUR ZEROT CDL MIP ID ENDGR OWPD TOTAL

MERIT DISMISS

NO PROS DISM

TRIAL ACQUIT

CONVICTIONS 3 8 11

TOTALS 3 8 11

AVG JAIL

MOST FREQUENT

AVG COMM SRV

MOST FREQUENT

AVG FINE 655 272

MOST FREQUENT 655 65

TREAT REHAB

141D EASTPOINTE CARL F GERDS III 27221

INTOX IMPAIR DEATH INJUR ZEROT CDL MIP ID ENDGR OWPD TOTAL

MERIT DISMISS 1

NO PROS DISM

TRIAL ACQUIT

CONVICTIONS 5 9 14

TOTALS 5 10 15

AVG JAIL 36

MOST FREQUENT

AVG COMM SRV

MOST FREQUENT

AVG FINE 1159 1805

MOST FREQUENT 2278

TREAT REHAB

O Convictions reduced to Non-Alcohol offenses

144D EAST LANSING David L. Jordon 24248

INTOX IMPAIR DEATH INJUR ZEROT CDL MIP ID ENDGR OWPD TOTAL

MERIT DISMISS

NO PROS DISM

TRIAL ACQUIT

CONVICTIONS

TOTALS

AVG JAIL 1

MOST FREQUENT 1

AVG COMM SRV 5

MOST FREQUENT 5

AVG FINE 599

MOST FREQUENT 599

TREAT REHAB

144D EAST	LANSING	j.	Richar	d D. Bai	11			26513
MERIT DISMISS		K IMPAIR	DEATH INJU	R ZEROT	CDL M	IP ID EN	DGR OWPD	TOTAL
NO PROS DISM	6	1					1	8
TRIAL ACQUIT								
CONVICTIONS	7	25		1			1	34
TOTALS	13	26		1			2	42
AVG JAIL								
MOST FREQUENT		1						
AVG COMM SRV								
MOST FREQUENT								
AVG FINE	1944	1305					635	
MOST FREQUENT	1850	1627					635	
TREAT REHAB 8 Con	victior	ns reduce	ed to Non-A	lcohol (	offens	es		
144D EAST	LANSING	5	ANDREA	ANDREW	S LARK	IN		35607
144D EAST :	INTOX		ANDREA				DGR OWPD	
	INTOX						DGR OWPD	
MERIT DISMISS	INTOX						DGR OWPD	TOTAL
MERIT DISMISS	INTOX	( IMPAIR			CDL M		DGR OWPD	TOTAL
MERIT DISMISS  NO PROS DISM  TRIAL ACQUIT	INTOX	( IMPAIR		R ZEROT	CDL M		DGR OWPD	TOTAL
MERIT DISMISS  NO PROS DISM  TRIAL ACQUIT  CONVICTIONS	INTO> 4 11	K IMPAIR		R ZEROT	CDL M		DGR OWPD	TOTAL 4
MERIT DISMISS  NO PROS DISM  TRIAL ACQUIT  CONVICTIONS  TOTALS	INTO> 4 11 15	K IMPAIR		R ZEROT 1 1	CDL M		DGR OWPD	TOTAL 4
MERIT DISMISS  NO PROS DISM  TRIAL ACQUIT  CONVICTIONS  TOTALS  AVG JAIL	INTO> 4 11 15	K IMPAIR		R ZEROT  1  1	CDL M		DGR OWPD	TOTAL 4
MERIT DISMISS  NO PROS DISM  TRIAL ACQUIT  CONVICTIONS  TOTALS  AVG JAIL  MOST FREQUENT	INTO> 4 11 15	K IMPAIR		R ZEROT  1  1	CDL M		DGR OWPD	TOTAL 4
MERIT DISMISS  NO PROS DISM  TRIAL ACQUIT  CONVICTIONS  TOTALS  AVG JAIL  MOST FREQUENT  AVG COMM SRV	INTO> 4 11 15	K IMPAIR		R ZEROT  1  1	CDL M		DGR OWPD	TOTAL 4
MERIT DISMISS NO PROS DISM TRIAL ACQUIT CONVICTIONS TOTALS AVG JAIL MOST FREQUENT AVG COMM SRV MOST FREQUENT	1NTO> 4 11 15 1	Z1 21		zerot  1  1  1	CDL M	IP ID EN	DGR OWPD	TOTAL 4

TREAT REHAB

<sup>5</sup> Convictions reduced to Non-Alcohol offenses

150D ESCANABA Bruce E. Plackowski 28224

INTOX IMPAIR DEATH INJUR ZEROT CDL MIP ID ENDGR OWPD TOTAL

MERIT DISMISS

NO PROS DISM

TRIAL ACQUIT

CONVICTIONS

TOTALS

AVG JAIL 17

MOST FREQUENT 17

AVG COMM SRV

MOST FREQUENT

AVG FINE 1005

MOST FREQUENT 1005

TREAT REHAB 1

O Convictions reduced to Non-Alcohol offenses

150D ESCANABA Glenn A. Pearson 28351

INTOX IMPAIR DEATH INJUR ZEROT CDL MIP ID ENDGR OWPD TOTAL

MERIT DISMISS

NO PROS DISM

TRIAL ACQUIT

CONVICTIONS

TOTALS

AVG JAIL

MOST FREQUENT

AVG COMM SRV

MOST FREQUENT

AVG FINE 853

MOST FREQUENT 853

TREAT REHAB

150D ESCAN	ABA		Sī	reven c	PARKS	S					34813
MERIT DISMISS		IMPAIR	DEATH	INJUR :	ZEROT	CDL	MIP	ID	ENDGR	OWPD	TOTAL 5
NO PROS DISM	1										1
TRIAL ACQUIT											
CONVICTIONS	75	20			2	7					104
TOTALS	81	20			2	7					110
AVG JAIL	10	16									
MOST FREQUENT											
AVG COMM SRV	2	10									
MOST FREQUENT											
AVG FINE	1420	1003	1045			650					
MOST FREQUENT	1050	850	1060			650					
TREAT REHAB		4	1	_		6.6					
0 Con	viction	s reduce	ed to I	Non-Alco	ohol (	offer	nses				
0 Con				Non-Alco ames Bra		offer	ises				30534
	NGTON INTOX		Já	ames Bra	ady			ID	ENDGR	OWPD	
180D FARMI	NGTON INTOX		Já	ames Bra	ady			ID	ENDGR	OWPD	
180D FARMI MERIT DISMISS	NGTON INTOX		Já	ames Bra	ady			ID	ENDGR	OWPD	TOTAL
180D FARMI MERIT DISMISS NO PROS DISM	NGTON INTOX 1		Já	ames Bra	ady			ID	ENDGR	OWPD	TOTAL
180D FARMI MERIT DISMISS NO PROS DISM TRIAL ACQUIT	NGTON INTOX 1	IMPAIR	Já	ames Bra	ady	CDL		ID		OWPD	TOTAL
180D FARMI MERIT DISMISS NO PROS DISM TRIAL ACQUIT CONVICTIONS	NGTON INTOX 1 36 37	IMPAIR	Já	ames Bra	ady	CDL 2		ID	1	OWPD	TOTAL  1  60
180D FARMI MERIT DISMISS NO PROS DISM TRIAL ACQUIT CONVICTIONS TOTALS	NGTON INTOX  1  36  37  1	IMPAIR 21 21	Já	ames Bra	ady	CDL 2		ID	1	OWPD	TOTAL  1  60
180D FARMI MERIT DISMISS NO PROS DISM TRIAL ACQUIT CONVICTIONS TOTALS AVG JAIL	NGTON INTOX  1  36  37  1	IMPAIR 21 21	Já	ames Bra	ady	CDL 2		ID	1	OWPD	TOTAL  1  60
180D FARMI MERIT DISMISS NO PROS DISM TRIAL ACQUIT CONVICTIONS TOTALS AVG JAIL MOST FREQUENT	NGTON INTOX  1  36  37  1	IMPAIR 21 21	Já	ames Bra	ady	CDL 2		ID	1	OWPD	TOTAL  1  60
MERIT DISMISS NO PROS DISM TRIAL ACQUIT CONVICTIONS TOTALS AVG JAIL MOST FREQUENT AVG COMM SRV	NGTON INTOX  1  36  37  1	IMPAIR 21 21	Já	ames Bra	ady	CDL 2	MIP	ID	1	OWPD	TOTAL  1  60
MERIT DISMISS NO PROS DISM TRIAL ACQUIT CONVICTIONS TOTALS AVG JAIL MOST FREQUENT AVG COMM SRV MOST FREQUENT	NGTON INTOX 1 36 37 1	21 21 4	Já	ames Bra	ady	CDL  2 2	MIP	ID	1	OWPD	TOTAL  1  60

31818 180D FARMINGTON Marla E. Parker INTOX IMPAIR DEATH INJUR ZEROT CDL MIP ID ENDGR OWPD TOTAL MERIT DISMISS NO PROS DISM 1 2 3 TRIAL ACQUIT 79 CONVICTIONS 42 34 3 TOTALS 43 36 3 82 AVG JAIL 8 2 MOST FREQUENT AVG COMM SRV 1 1 MOST FREQUENT AVG FINE 2240 1743 2445 MOST FREQUENT 1895 1695 2895 TREAT REHAB O Convictions reduced to Non-Alcohol offenses 183D FENTON Mark C. McCabe 26329 INTOX IMPAIR DEATH INJUR ZEROT CDL MIP ID ENDGR OWPD TOTAL MERIT DISMISS 15 3 NO PROS DISM 10 1 11 TRIAL ACQUIT CONVICTIONS 2 57 1 60 TOTALS 27 60 1 2 91 1 AVG JAIL MOST FREQUENT AVG COMM SRV MOST FREQUENT AVG FINE 2545 1253 170 MOST FREQUENT 2545 1215 170

TREAT REHAB

<sup>3</sup> Convictions reduced to Non-Alcohol offenses

184D FERNDALE 29712 Joseph Longo INTOX IMPAIR DEATH INJUR ZEROT CDL MIP ID ENDGR OWPD TOTAL MERIT DISMISS 4 NO PROS DISM TRIAL ACQUIT 3 65 CONVICTIONS 18 43 1 TOTALS 22 43 1 3 1 70 AVG JAIL 1 MOST FREQUENT AVG COMM SRV MOST FREQUENT AVG FINE 1189 1609 969 MOST FREQUENT 1839 1939 TREAT REHAB 8 20 1 Convictions reduced to Non-Alcohol offenses 186D FLINT William H. Crawford II 34767 INTOX IMPAIR DEATH INJUR ZEROT CDL MIP ID ENDGR OWPD TOTAL MERIT DISMISS NO PROS DISM TRIAL ACQUIT CONVICTIONS 5 10 15 TOTALS 5 10 15 AVG JAIL 1 2 MOST FREQUENT 3 AVG COMM SRV MOST FREQUENT

TREAT REHAB

AVG FINE 568 572

MOST FREQUENT 645 765

O Convictions reduced to Non-Alcohol offenses

186D FLINT Nathaniel C. Perry III 37492

INTOX IMPAIR DEATH INJUR ZEROT CDL MIP ID ENDGR OWPD TOTAL MERIT DISMISS 1

NO PROS DISM 1 1

TRIAL ACQUIT

CONVICTIONS 3 10 13

TOTALS 5 10 15

AVG JAIL

MOST FREQUENT

AVG COMM SRV

MOST FREQUENT

AVG FINE 415

MOST FREQUENT

TREAT REHAB

1 Convictions reduced to Non-Alcohol offenses

186D FLINT G DAVID GUINN 56984

INTOX IMPAIR DEATH INJUR ZEROT CDL MIP ID ENDGR OWPD TOTAL MERIT DISMISS 1

NO PROS DISM

TRIAL ACQUIT

CONVICTIONS 3 2 5

TOTALS 1 3 6

AVG JAIL

MOST FREQUENT

AVG COMM SRV

MOST FREQUENT

AVG FINE 695 12

MOST FREQUENT 695 25

TREAT REHAB

59603 186D FLINT JENNIFER J MANLEY INTOX IMPAIR DEATH INJUR ZEROT CDL MIP ID ENDGR OWPD TOTAL MERIT DISMISS NO PROS DISM TRIAL ACQUIT CONVICTIONS 1 1 TOTALS AVG JAIL MOST FREQUENT 2 AVG COMM SRV MOST FREQUENT AVG FINE 595 MOST FREQUENT 595 TREAT REHAB O Convictions reduced to Non-Alcohol offenses 43842 187D FLUSHING David J. Goggins INTOX IMPAIR DEATH INJUR ZEROT CDL MIP ID ENDGR OWPD TOTAL MERIT DISMISS 1 1 NO PROS DISM 3 1 1 5 TRIAL ACQUIT CONVICTIONS 7 47 1 55 TOTALS 11 49 2 62 AVG JAIL 1 1 MOST FREQUENT 2 2 AVG COMM SRV MOST FREQUENT AVG FINE 1158 1055 MOST FREQUENT 1530 1000

TREAT REHAB 1

<sup>7</sup> Convictions reduced to Non-Alcohol offenses

188D FRASER Herman C. Campbell 11549

INTOX IMPAIR DEATH INJUR ZEROT CDL MIP ID ENDGR OWPD TOTAL

MERIT DISMISS

NO PROS DISM

TRIAL ACQUIT

CONVICTIONS 1 1

TOTALS

AVG JAIL

MOST FREQUENT

AVG COMM SRV

MOST FREQUENT

AVG FINE 825

MOST FREQUENT 825

TREAT REHAB

O Convictions reduced to Non-Alcohol offenses

Joseph F. Boedeker 188D FRASER 33122

INTOX IMPAIR DEATH INJUR ZEROT CDL MIP ID ENDGR OWPD TOTAL MERIT DISMISS

NO PROS DISM

TRIAL ACQUIT

CONVICTIONS 9 9

TOTALS 11

AVG JAIL

MOST FREQUENT

AVG COMM SRV

MOST FREQUENT

AVG FINE 922

MOST FREQUENT 1230

TREAT REHAB

210D GARDEN CITY Raymond A. Charron 11806

INTOX IMPAIR DEATH INJUR ZEROT CDL MIP ID ENDGR OWPD TOTAL

MERIT DISMISS

NO PROS DISM 1 1

TRIAL ACQUIT

CONVICTIONS

TOTALS 1 1

AVG JAIL

MOST FREQUENT

AVG COMM SRV

MOST FREQUENT

AVG FINE 1625 1305

MOST FREQUENT 1625 1305

TREAT REHAB

O Convictions reduced to Non-Alcohol offenses

210D GARDEN CITY Randy L. Kalmbach 15661

INTOX IMPAIR DEATH INJUR ZEROT CDL MIP ID ENDGR OWPD TOTAL

MERIT DISMISS

NO PROS DISM

TRIAL ACQUIT

CONVICTIONS 4 7 11

TOTALS 4 7 11

AVG JAIL 10 18

MOST FREQUENT

AVG COMM SRV

MOST FREQUENT

AVG FINE 1663 1055

MOST FREQUENT 1855 1485

TREAT REHAB

	CONV	ICTION D	ISPOSIT	TION SU	JMMARY	FOR	2020	)		PAG	E 160
210D GARDE	N CITY		Ri	chard	L. Han	mmer	Jr.				25732
MERIT DISMISS		X IMPAIR	DEATH	INJUR	ZEROT	CDL	MIP	ID	ENDGR	OWPD	TOTAL
NO PROS DISM	7										7
TRIAL ACQUIT											
CONVICTIONS	24	76	1			1					102
TOTALS	31	76	1			1					109
AVG JAIL	8	1				30					
MOST FREQUENT						30					
AVG COMM SRV	1										
MOST FREQUENT											
AVG FINE	1894	1367	555			75					
MOST FREQUENT	1685	1305	555			75					
TREAT REHAB 0 Con	viction	ns reduce	ed to N	Non-Alc	cohol	offer	nses				
211D GAYLO	RD		Mi	chael	K. Co	oper					28815
MERIT DISMISS		X IMPAIR	DEATH	INJUR	ZEROT	CDL	MIP	ID	ENDGR	OWPD	TOTAL
NO PROS DISM	77	1				2					80
TRIAL ACQUIT											
CONVICTIONS	41	74				1			1	1	118
TOTALS	118	75				3			1	1	198
AVG JAIL											
MOST FREQUENT											
AVG COMM SRV									1		
MOST FREQUENT									3		
AVG FINE	346	1016				210			500	545	
MOST FREQUENT		1100				420			500	545	
TREAT REHAB											

212D GENESEE COUNTY Larry Stecco 20929

INTOX IMPAIR DEATH INJUR ZEROT CDL MIP ID ENDGR OWPD TOTAL

MERIT DISMISS

NO PROS DISM

TRIAL ACQUIT

CONVICTIONS 1 1

TOTALS

AVG JAIL

MOST FREQUENT

AVG COMM SRV

MOST FREQUENT

AVG FINE 100

MOST FREQUENT 100

TREAT REHAB

O Convictions reduced to Non-Alcohol offenses

212D GENESEE COUNTY Mark C. McCabe 26329

INTOX IMPAIR DEATH INJUR ZEROT CDL MIP ID ENDGR OWPD TOTAL MERIT DISMISS 2

NO PROS DISM 5 1 1 7

TRIAL ACQUIT

CONVICTIONS 4 8 12

TOTALS 11 9 1 21

AVG JAIL 1 7

MOST FREQUENT 2

AVG COMM SRV

MOST FREQUENT

AVG FINE 1943 762

MOST FREQUENT 2845

TREAT REHAB 3 3

212D GENESEE COUNTY Christopher Odette 27387 INTOX IMPAIR DEATH INJUR ZEROT CDL MIP ID ENDGR OWPD TOTAL MERIT DISMISS

NO PROS DISM 2 2 4

TRIAL ACQUIT

CONVICTIONS 3 28 1 32

TOTALS 5 28 2 2 37

AVG JAIL 10 2 13

MOST FREQUENT 10 13

AVG COMM SRV

MOST FREQUENT

AVG FINE 1385 704

MOST FREQUENT 1385

TREAT REHAB 1

1 Convictions reduced to Non-Alcohol offenses

212D GENESEE COUNTY William H. Crawford II 34767

INTOX IMPAIR DEATH INJUR ZEROT CDL MIP ID ENDGR OWPD TOTAL

MERIT DISMISS

NO PROS DISM

TRIAL ACQUIT

CONVICTIONS 1 1

TOTALS 1

AVG JAIL

MOST FREQUENT

AVG COMM SRV

MOST FREQUENT

AVG FINE

MOST FREQUENT

TREAT REHAB

212D GENESEE COUNTY Nathaniel C. Perry III 37492

INTOX IMPAIR DEATH INJUR ZEROT CDL MIP ID ENDGR OWPD TOTAL

MERIT DISMISS

NO PROS DISM

TRIAL ACQUIT

CONVICTIONS 5 1 6

TOTALS 5 1 6

AVG JAIL

MOST FREQUENT

AVG COMM SRV

MOST FREQUENT

AVG FINE 625

MOST FREQUENT 1100

TREAT REHAB

O Convictions reduced to Non-Alcohol offenses

212D GENESEE COUNTY VIKKI BAYEH HALEY 43811

INTOX IMPAIR DEATH INJUR ZEROT CDL MIP ID ENDGR OWPD TOTAL

MERIT DISMISS

NO PROS DISM 4 1 5

TRIAL ACQUIT

CONVICTIONS 5 7 12

TOTALS 9 8 17

AVG JAIL 34 1

MOST FREQUENT 2

AVG COMM SRV

MOST FREQUENT

AVG FINE 792 900

MOST FREQUENT 1565 1045

TREAT REHAB

212D GENESEE COUNTY David J. Goggins 43842

INTOX IMPAIR DEATH INJUR ZEROT CDL MIP ID ENDGR OWPD TOTAL MERIT DISMISS 3

NO PROS DISM 6

TRIAL ACQUIT

CONVICTIONS 1 23 1 25

TOTALS 10 23 1 34

AVG JAIL 75 1

MOST FREQUENT 75 2

AVG COMM SRV

MOST FREQUENT

AVG FINE 1965 1004 1420

MOST FREQUENT 1965 1620 1420

TREAT REHAB 2

O Convictions reduced to Non-Alcohol offenses

212D GENESEE COUNTY G DAVID GUINN 56984

INTOX IMPAIR DEATH INJUR ZEROT CDL MIP ID ENDGR OWPD TOTAL MERIT DISMISS

NO PROS DISM

TRIAL ACQUIT

CONVICTIONS 2 1 3

TOTALS 2 1 3

AVG JAIL

MOST FREQUENT

AVG COMM SRV

MOST FREQUENT

AVG FINE 635

MOST FREQUENT 635

TREAT REHAB

212D GENESEE COUNTY MARK W LATCHANA 57002

INTOX IMPAIR DEATH INJUR ZEROT CDL MIP ID ENDGR OWPD TOTAL

MERIT DISMISS

NO PROS DISM

TRIAL ACQUIT

CONVICTIONS 3 3

TOTALS 3 3

AVG JAIL

MOST FREQUENT

AVG COMM SRV

MOST FREQUENT

AVG FINE 685

MOST FREQUENT 685

TREAT REHAB

O Convictions reduced to Non-Alcohol offenses

212D GENESEE COUNTY JENNIFER J MANLEY 59603

INTOX IMPAIR DEATH INJUR ZEROT CDL MIP ID ENDGR OWPD TOTAL MERIT DISMISS 2

NO PROS DISM 4 3 1 8

TRIAL ACQUIT

CONVICTIONS 8 21 29

TOTALS 14 21 3 1 39

AVG JAIL 1 1

MOST FREQUENT

AVG COMM SRV

MOST FREQUENT

AVG FINE 817 717

MOST FREQUENT 905 595

TREAT REHAB 3 6

214D GLADWIN Gary J. Allen 10112

INTOX IMPAIR DEATH INJUR ZEROT CDL MIP ID ENDGR OWPD TOTAL

MERIT DISMISS

NO PROS DISM

TRIAL ACQUIT

CONVICTIONS

TOTALS

AVG JAIL 10

MOST FREQUENT 10

AVG COMM SRV

MOST FREQUENT

AVG FINE 870

MOST FREQUENT 870

TREAT REHAB

O Convictions reduced to Non-Alcohol offenses

214D GLADWIN Joshua M. Farrell 60752

INTOX IMPAIR DEATH INJUR ZEROT CDL MIP ID ENDGR OWPD TOTAL MERIT DISMISS 6

NO PROS DISM

TRIAL ACQUIT

CONVICTIONS 35 46 2 1 84

1 91 TOTALS 41 46 1 2

AVG JAIL 142 15

MOST FREQUENT

AVG COMM SRV

MOST FREQUENT

AVG FINE 1059 903 255 695

MOST FREQUENT 1381 905 300 695

TREAT REHAB 25 23

	CONVICTION	DISPOSITION	SUMMARY	FOR	2020	PAGE	167
CD V VID	DI ANC	Chriat	-onhor Oc	10++0	_	2.	7207

215D GRAND	BLANC		Cl	nristop	oher O	dette	)				27387
MERIT DISMISS		IMPAIR 1	DEATH	INJUR	ZEROT	CDL	MIP	ID	ENDGR 3	OWPD 4	TOTAL 38
NO PROS DISM	1										1
TRIAL ACQUIT											
CONVICTIONS	4	111				1				3	119
TOTALS	35	112				1			3	7	158
AVG JAIL		1									1
MOST FREQUENT										1	
AVG COMM SRV											
MOST FREQUENT											
AVG FINE	1000	864			-	150				910	
MOST FREQUENT	1115	885			- -	150				935	

TREAT REHAB

13 Convictions reduced to Non-Alcohol offenses

216D GRAND HAVEN Richard J. Kloote 16062

INTOX IMPAIR DEATH INJUR ZEROT CDL MIP ID ENDGR OWPD TOTAL MERIT DISMISS 3

NO PROS DISM

TRIAL ACQUIT

CONVICTIONS

TOTALS 3

AVG JAIL

MOST FREQUENT

AVG COMM SRV

MOST FREQUENT

AVG FINE

MOST FREQUENT

TREAT REHAB

216D GRANI	) HAVEN		CRAIG E	E BUNCE			43747
MERIT DISMISS		K IMPAIR	DEATH INJUR	R ZEROT CDL I	MIP ID ENDGR	OWPD	TOTAL 3
NO PROS DISM							
TRIAL ACQUIT							
CONVICTIONS	100	38	1	4	4	1	148
TOTALS	103	38	1	4	4	1	151
AVG JAIL	38	9				6	93
MOST FREQUENT	1					10	93
AVG COMM SRV							
MOST FREQUENT	1						
AVG FINE	1643	1060	685	320	1415	15	
MOST FREQUENT	1340	875	685	320	1415	15	
TREAT REHAB 0 Cor		19 ns reduce	ed to Non-Al	cohol offen	4 ses		
	viction	ns reduce			=		27432
0 Cor	viction RAPIDS	ns reduce	David 3	J. Buter	=	OWPD	
0 Cor 218D GRANI	RAPIDS INTOS	ns reduce	David 3	J. Buter	ses	OWPD	
0 Cor 218D GRANI MERIT DISMISS	RAPIDS INTOS	ns reduce	David 3	J. Buter	ses	OWPD	TOTAL
0 Cor 218D GRANI MERIT DISMISS NO PROS DISM	PAPIDS INTOS	ns reduce	David 3	J. Buter	ses	OWPD	TOTAL
0 Cor 218D GRANI MERIT DISMISS NO PROS DISM TRIAL ACQUIT	PAPIDS INTOS	ns reduce	David 3	J. Buter	ses		TOTAL
0 Cor 218D GRANI MERIT DISMISS NO PROS DISM TRIAL ACQUIT CONVICTIONS	INTO:	ns reduce  S  K IMPAIR  20	David 3	J. Buter	ses MIP ID ENDGR	1	TOTAL  1  60
0 Cor 218D GRANI MERIT DISMISS NO PROS DISM TRIAL ACQUIT CONVICTIONS TOTALS	INTO:	ns reduce  S  K IMPAIR  20	David 3	J. Buter	ses MIP ID ENDGR	1	TOTAL  1  60
0 Cor 218D GRAND MERIT DISMISS NO PROS DISM TRIAL ACQUIT CONVICTIONS TOTALS AVG JAIL	INTO:	ns reduce  S  K IMPAIR  20	David 3	J. Buter	ses MIP ID ENDGR	1	TOTAL  1  60
0 Cor 218D GRAND MERIT DISMISS NO PROS DISM TRIAL ACQUIT CONVICTIONS TOTALS AVG JAIL MOST FREQUENT	INTO:	ns reduce  S  K IMPAIR  20	David 3	J. Buter	ses MIP ID ENDGR	1	TOTAL  1  60
0 Cor 218D GRAND MERIT DISMISS NO PROS DISM TRIAL ACQUIT CONVICTIONS TOTALS AVG JAIL MOST FREQUENT AVG COMM SRV	INTO:	ns reduce  S  K IMPAIR  20	David 3	J. Buter	ses MIP ID ENDGR	1	TOTAL  1  60

TREAT REHAB

O Convictions reduced to Non-Alcohol offenses

CONVICTION DISPOSITION SUMMARY FOR 2020 PAGE 169 218D GRAND RAPIDS Jeanine Nemesi LaVille 29139 INTOX IMPAIR DEATH INJUR ZEROT CDL MIP ID ENDGR OWPD TOTAL MERIT DISMISS NO PROS DISM 1 1 TRIAL ACQUIT CONVICTIONS 46 23 1 7 77 1 7 78 TOTALS 47 23 AVG JAIL MOST FREQUENT AVG COMM SRV MOST FREQUENT AVG FINE 1476 822 1600 MOST FREQUENT 1725 1875 TREAT REHAB O Convictions reduced to Non-Alcohol offenses 218D GRAND RAPIDS Kimberly A. Schaefer 40667 INTOX IMPAIR DEATH INJUR ZEROT CDL MIP ID ENDGR OWPD TOTAL MERIT DISMISS NO PROS DISM 3 1 1 5 TRIAL ACQUIT 2 1 42 CONVICTIONS 27 12 TOTALS 30 12 3 2 47 AVG JAIL MOST FREQUENT AVG COMM SRV 14 MOST FREQUENT AVG FINE 1295 965 MOST FREQUENT

TREAT REHAB

O Convictions reduced to Non-Alcohol offenses

218D GRAND RAPIDS MICHAEL J DISTEL 43814

INTOX IMPAIR DEATH INJUR ZEROT CDL MIP ID ENDGR OWPD TOTAL

MERIT DISMISS

NO PROS DISM

TRIAL ACQUIT

CONVICTIONS 44 21 1 2 68

TOTALS 44 21 1 2 68

AVG JAIL

MOST FREQUENT

AVG COMM SRV 38 10

MOST FREQUENT

AVG FINE 1234 1192 1025

MOST FREQUENT 1475 1025

TREAT REHAB

O Convictions reduced to Non-Alcohol offenses

218D GRAND RAPIDS JENNIFER FABER 58329

INTOX IMPAIR DEATH INJUR ZEROT CDL MIP ID ENDGR OWPD TOTAL MERIT DISMISS

NO PROS DISM

TRIAL ACQUIT

CONVICTIONS 51 23 3 1 78

TOTALS 51 23 3 1 78

AVG JAIL

MOST FREQUENT

AVG COMM SRV 121 121 20

MOST FREQUENT

AVG FINE 1458 1230 1718

MOST FREQUENT 1525 1675 1765

TREAT REHAB

CONVICTION DISPOSITION SUMMARY FOR 2020 PAGE 171

219D GRAND RAPIDS 63RD Patrick C. Bowler 25420

INTOX IMPAIR DEATH INJUR ZEROT CDL MIP ID ENDGR OWPD TOTAL

MERIT DISMISS

NO PROS DISM 1

TRIAL ACQUIT

CONVICTIONS 7 3 1 11

TOTALS 8 3 1 12

AVG JAIL 3 1

MOST FREQUENT 1 2

AVG COMM SRV

MOST FREQUENT

AVG FINE 1062 918

MOST FREQUENT 1505 1000

TREAT REHAB

O Convictions reduced to Non-Alcohol offenses

219D GRAND RAPIDS 63RD Harold R. Closz III 28260

INTOX IMPAIR DEATH INJUR ZEROT CDL MIP ID ENDGR OWPD TOTAL MERIT DISMISS

NO PROS DISM

TRIAL ACQUIT

CONVICTIONS 1 1

TOTALS 1 1

AVG JAIL

MOST FREQUENT

AVG COMM SRV

MOST FREQUENT

AVG FINE 875

MOST FREQUENT 875

TREAT REHAB

	CONVI	CTION D	SPOSI	TION SU	JMMARY	FOR	2020	)		PAG	E 172
219D GRAND	RAPIDS	63RD	Sá	ara J.	Smoler	nski					35119
MERIT DISMISS		IMPAIR	DEATH	INJUR	ZEROT	CDL	MIP	ID	ENDGR	OWPD	TOTAL
NO PROS DISM	8	2									10
TRIAL ACQUIT											
CONVICTIONS	134	57				2				2	195
TOTALS	142	59				2				2	205
AVG JAIL	2	1								9	
MOST FREQUENT		1								2	
AVG COMM SRV	7	3								3	
MOST FREQUENT	12	E	5								
AVG FINE	1405	1194				200				1262	
MOST FREQUENT	1340	1270				200				1440	
TREAT REHAB 0 Con		1 s reduce	ed to 1	Non-Alo	cohol d	offer	nses				
219D GRAND	RAPIDS	63RD	JI	EFFREY	J О'Н	ARA					38789
MERIT DISMISS		IMPAIR	DEATH	INJUR	ZEROT	CDL	MIP	ID	ENDGR	OWPD	TOTAL
NO PROS DISM	8	1							1		10
TRIAL ACQUIT											
CONVICTIONS	118	45	1			1			3	3	171
TOTALS	127		1			1			4	3	182
AVG JAIL	9	5							12	15	
MOST FREQUENT	1	1							30	15	
AVG COMM SRV	11	5	12						18	12	
MOST FREQUENT	12	5	12						15	12	
AVG FINE	1443	1124	910		2	275			1618	1385	
MOST FREQUENT	1460	1200	910		2	275			1710	1385	
TREAT REHAB											

	CONVICTION DISPOSITION SUMMARY FOR 2020	PAG	E 173
220D GRANDV	VILLE Peter P. Versluis		44104
MERIT DISMISS	INTOX IMPAIR DEATH INJUR ZEROT CDL MIP ID ENDGR	OWPD	TOTAL
NO PROS DISM	1		1
TRIAL ACQUIT			
CONVICTIONS	14 4	3	21
TOTALS	15 4	3	22
AVG JAIL	6		
MOST FREQUENT			
AVG COMM SRV	5 2	5	
MOST FREQUENT		10	
AVG FINE	1290 1082	1415	
MOST FREQUENT	1235 1035	1325	
TREAT REHAB 0 Conv	victions reduced to Non-Alcohol offenses		
221D GRAYLI	ING MONTE J BURMEISTER		48732
MERIT DISMISS	INTOX IMPAIR DEATH INJUR ZEROT CDL MIP ID ENDGR	OWPD	TOTAL
NO PROS DISM	9		9
TRIAL ACQUIT			
CONVICTIONS	7 45	1	53
TOTALS	16 45	1	62
AVG JAIL			
MOST FREQUENT			
AVG COMM SRV			
MOST FREQUENT			

MOST FREQUENT

AVG FINE 92 59

TREAT REHAB

<sup>2</sup> Convictions reduced to Non-Alcohol offenses

CONVICTION DISPOSITION SUMMARY FOR 2020 PAGE 174

250D HAMTRAMCK ALEXIS GRACE KROT 68217

INTOX IMPAIR DEATH INJUR ZEROT CDL MIP ID ENDGR OWPD TOTAL

MERIT DISMISS

NO PROS DISM 3

TRIAL ACQUIT

CONVICTIONS 16 21 37

TOTALS 19 21 40

AVG JAIL

MOST FREQUENT

AVG COMM SRV 1 1

MOST FREQUENT

AVG FINE 1108 1179

MOST FREQUENT 1275 1525

TREAT REHAB

O Convictions reduced to Non-Alcohol offenses

252D HARPER WOODS Russell F. Ethridge 32931

INTOX IMPAIR DEATH INJUR ZEROT CDL MIP ID ENDGR OWPD TOTAL MERIT DISMISS

NO PROS DISM

TRIAL ACQUIT

CONVICTIONS 1 4 5

TOTALS 1 4 5

AVG JAIL

MOST FREQUENT

AVG COMM SRV

MOST FREQUENT

AVG FINE 845 770

MOST FREQUENT 845 770

TREAT REHAB

	CONVI	CTION D	ISPOSIT	ION SU	MMARY	FOR	2020	)		PAG	E 175
252D HARPER	R WOODS		DA	ANIEL S	PALME	ER					43351
MERIT DISMISS	INTOX	IMPAIR	DEATH	INJUR	ZEROT	CDL	MIP	ID	ENDGR	OWPD	TOTAL
NO PROS DISM											
TRIAL ACQUIT											
CONVICTIONS	4	9							1		14
TOTALS	4	9							1		14
AVG JAIL											
MOST FREQUENT											
AVG COMM SRV											
MOST FREQUENT											
AVG FINE	1166	893							730		
MOST FREQUENT	2020	1615							730		
TREAT REHAB		s reduce	ed to N	Ion-Alc	ohol (	offer	nses				
253D HARRIS	SON		Jo	shua M	. Farı	rell					60752
MERIT DISMISS	-	IMPAIR	DEATH	INJUR	ZEROT	CDL	MIP	ID	ENDGR	OWPD	TOTAL
NO PROS DISM	11	2							1		14
TRIAL ACQUIT											
CONVICTIONS	43	27				7			2		79
TOTALS	54	27		2		7			3		93
AVG JAIL	115	77							365		
MOST FREQUENT	93	93							365		
AVG COMM SRV											
MOST FREQUENT											
AVG FINE	920	799			21	LO			920		

TREAT REHAB

MOST FREQUENT 920 810

210 920

O Convictions reduced to Non-Alcohol offenses

39644 254D HARRISVILLE LAURA A FRAWLEY INTOX IMPAIR DEATH INJUR ZEROT CDL MIP ID ENDGR OWPD TOTAL MERIT DISMISS 1 NO PROS DISM 1 1 2 TRIAL ACQUIT 2 CONVICTIONS 4 13 1 18 5 15 TOTALS 2 22 AVG JAIL 3 MOST FREQUENT 1 AVG COMM SRV MOST FREQUENT AVG FINE 897 1334 1480 MOST FREQUENT 1480 1480 1480 TREAT REHAB O Convictions reduced to Non-Alcohol offenses 255D HART H. Kevin Drake 31607 INTOX IMPAIR DEATH INJUR ZEROT CDL MIP ID ENDGR OWPD TOTAL MERIT DISMISS 41 1 NO PROS DISM 13 13 TRIAL ACQUIT CONVICTIONS 35 23 58 TOTALS 89 24 2 1 116 AVG JAIL 3 MOST FREQUENT AVG COMM SRV MOST FREQUENT AVG FINE 1170 1043 MOST FREQUENT 1205 1090 TREAT REHAB 18 16

	CONVI	CTION D	ISPOSITION S	SUMMARY FO	R 2020		PAG	E 177
256D HAST	INGS		Michael	l Lee Schi	pper			42154
MERIT DISMIS		IMPAIR	DEATH INJU	R ZEROT CI	OL MIP	ID ENDGR	OWPD	TOTAL
NO PROS DISM	4					1		5
TRIAL ACQUIT								
CONVICTIONS	56	57	4	2	2			119
TOTALS	60	57	4	2	2	1		124
AVG JAIL	69	24						
MOST FREQUEN	Т							
AVG COMM SRV				2	2			
MOST FREQUEN	Т							
AVG FINE	1107	986	587	17	12			
MOST FREQUEN	T 1400	1200	1000	24	15			
TREAT REHAB		55	2 ed to Non-Al	lcohol off	enses			
257D HAZE	L PARK		Harold	A. Johnso	n Jr			15526
MERIT DISMIS		IMPAIR	DEATH INJU	R ZEROT CI	OL MIP	ID ENDGR	OWPD	TOTAL
NO PROS DISM	Į.							
TRIAL ACQUIT								
CONVICTIONS		5				1		6
TOTALS		5				1		6
AVG JAIL		57				300		
MOST FREQUEN	Т	93				300		
AVG COMM SRV								
MOST FREQUEN	Т							
AVG FINE	2725	1298				1625		
MOST FREQUEN	T 2725					1625		
TREAT REHAB		11 s reduce	ed to Non-Al	lcohol off	enses	1		

257D HAZEL PARK E PATRICK MURRAY 18122

INTOX IMPAIR DEATH INJUR ZEROT CDL MIP ID ENDGR OWPD TOTAL

MERIT DISMISS

NO PROS DISM

TRIAL ACQUIT

CONVICTIONS 2 2

TOTALS

AVG JAIL 93

MOST FREQUENT 93

AVG COMM SRV

MOST FREQUENT

AVG FINE 1250

MOST FREQUENT 1250

TREAT REHAB

O Convictions reduced to Non-Alcohol offenses

39645 257D HAZEL PARK Charles G. Goedert

INTOX IMPAIR DEATH INJUR ZEROT CDL MIP ID ENDGR OWPD TOTAL

MERIT DISMISS

NO PROS DISM

TRIAL ACQUIT

39 CONVICTIONS 3 35 1

39 TOTALS 3 35 1

AVG JAIL 75 46

MOST FREQUENT 75

AVG COMM SRV

MOST FREQUENT

AVG FINE 1366

MOST FREQUENT

TREAT REHAB 11

259D HIGHLAND PARK Paula G. Humphries 31275

INTOX IMPAIR DEATH INJUR ZEROT CDL MIP ID ENDGR OWPD TOTAL

MERIT DISMISS

NO PROS DISM

TRIAL ACQUIT

CONVICTIONS 1 1

TOTALS

AVG JAIL

MOST FREQUENT

AVG COMM SRV

MOST FREQUENT

AVG FINE 665

MOST FREQUENT 665

TREAT REHAB 1

O Convictions reduced to Non-Alcohol offenses

259D HIGHLAND PARK Brigette R. Officer 47755

INTOX IMPAIR DEATH INJUR ZEROT CDL MIP ID ENDGR OWPD TOTAL

MERIT DISMISS

NO PROS DISM

TRIAL ACQUIT

CONVICTIONS 9 24 33

TOTALS 9 24 33

AVG JAIL

MOST FREQUENT

AVG COMM SRV

MOST FREQUENT

AVG FINE 872 726

MOST FREQUENT 985 745

TREAT REHAB 2 4

CONVICTION DISPOSITION SUMMARY FOR 2020 PAGE 180

260D HILLSDALE Donald L. Sanderson 24179

INTOX IMPAIR DEATH INJUR ZEROT CDL MIP ID ENDGR OWPD TOTAL

MERIT DISMISS

NO PROS DISM

TRIAL ACQUIT

CONVICTIONS 1 1 2

TOTALS 1 1 2

AVG JAIL

MOST FREQUENT

AVG COMM SRV

MOST FREQUENT

AVG FINE

MOST FREQUENT

TREAT REHAB

O Convictions reduced to Non-Alcohol offenses

260D HILLSDALE SARA S LISZNYAI 43799

INTOX IMPAIR DEATH INJUR ZEROT CDL MIP ID ENDGR OWPD TOTAL MERIT DISMISS

NO PROS DISM 8 1 9

TRIAL ACQUIT

CONVICTIONS 26 54 80

TOTALS 34 55 89

AVG JAIL 25 12

MOST FREQUENT 48 3

AVG COMM SRV

MOST FREQUENT

AVG FINE 794 816

MOST FREQUENT 885 885

TREAT REHAB

261D HOLLA	ND		Ві	radley S. Kn	oll			28449
MERIT DISMISS		IMPAIR	DEATH	INJUR ZEROT	CDL MIP	ID ENDGR	OWPD	TOTAL
NO PROS DISM	2							2
TRIAL ACQUIT								
CONVICTIONS	81	16	2		1	1		101
TOTALS	83	16	2		1	1		103
AVG JAIL	9	1					1	
MOST FREQUENT	2	2	1				1	
AVG COMM SRV								
MOST FREQUENT								
AVG FINE	1254	677	200		300		1250	
MOST FREQUENT		785	400	,	300		1250	
TREAT REHAB								
0 Con	viction	s reduce	ed to N	Non-Alcohol	offenses			
0 Con 261D HOLLA				Non-Alcohol o				37957
	ND INTOX		Sı		S	ID ENDGR	OWPD	
261D HOLLA	ND INTOX		Sı	ısan A. Jona	S	ID ENDGR	OWPD	
261D HOLLA	ND INTOX		Sı	ısan A. Jona	S	ID ENDGR	OWPD	
261D HOLLA MERIT DISMISS NO PROS DISM	ND INTOX	IMPAIR	Su	ısan A. Jona	S	ID ENDGR	OWPD	TOTAL
261D HOLLA  MERIT DISMISS  NO PROS DISM  TRIAL ACQUIT	ND INTOX	IMPAIR	Su	ısan A. Jona	S			TOTAL
261D HOLLA  MERIT DISMISS  NO PROS DISM  TRIAL ACQUIT  CONVICTIONS	ND INTOX 79	IMPAIR	St DEATH	ısan A. Jona	S	6	1	TOTAL
261D HOLLA MERIT DISMISS NO PROS DISM TRIAL ACQUIT CONVICTIONS TOTALS	ND INTOX 79 79 5	IMPAIR	St DEATH 1 1	ısan A. Jona	S	6	1	TOTAL
261D HOLLA MERIT DISMISS NO PROS DISM TRIAL ACQUIT CONVICTIONS TOTALS AVG JAIL	ND INTOX 79 79 5	IMPAIR	St DEATH 1 1	ısan A. Jona	S CDL MIP	6	1	TOTAL
MERIT DISMISS  NO PROS DISM  TRIAL ACQUIT  CONVICTIONS  TOTALS  AVG JAIL  MOST FREQUENT	ND INTOX 79 79 5	IMPAIR	St DEATH 1 1	ısan A. Jona	S CDL MIP	6	1	TOTAL
MERIT DISMISS  NO PROS DISM  TRIAL ACQUIT  CONVICTIONS  TOTALS  AVG JAIL  MOST FREQUENT  AVG COMM SRV	ND INTOX 79 79 5	IMPAIR	St DEATH 1 1	ısan A. Jona	S CDL MIP	6	1	TOTAL
MERIT DISMISS NO PROS DISM TRIAL ACQUIT CONVICTIONS TOTALS AVG JAIL MOST FREQUENT AVG COMM SRV MOST FREQUENT	ND INTOX 79 79 5	IMPAIR  17 17 17	St DEATH 1 1	ısan A. Jona	S CDL MIP	6 6 2	1 1 1 1 1 1 1 1 1 1 1 1 1 1 1 1 1 1 1 1	TOTAL

262D HOUGHTON Phillip L. Kukkonen 16287

INTOX IMPAIR DEATH INJUR ZEROT CDL MIP ID ENDGR OWPD TOTAL

MERIT DISMISS

NO PROS DISM

TRIAL ACQUIT

CONVICTIONS

TOTALS

AVG JAIL

MOST FREQUENT

AVG COMM SRV

MOST FREQUENT

AVG FINE 585

MOST FREQUENT 585

TREAT REHAB

O Convictions reduced to Non-Alcohol offenses

262D HOUGHTON 41461 Timothy S. Brennan

INTOX IMPAIR DEATH INJUR ZEROT CDL MIP ID ENDGR OWPD TOTAL MERIT DISMISS 8 2 10 NO PROS DISM 1 1 2

TRIAL ACQUIT

CONVICTIONS 2 23 2 27

TOTALS 11 26 2 39

AVG JAIL

MOST FREQUENT

AVG COMM SRV

MOST FREQUENT

AVG FINE 787 1021 515

MOST FREQUENT 950 930 820

TREAT REHAB

262D HOUGHTON Fraser T. Strome 43804

INTOX IMPAIR DEATH INJUR ZEROT CDL MIP ID ENDGR OWPD TOTAL

MERIT DISMISS

NO PROS DISM

TRIAL ACQUIT

CONVICTIONS 1 1

TOTALS 1

AVG JAIL

MOST FREQUENT

AVG COMM SRV

MOST FREQUENT

AVG FINE 1305

MOST FREQUENT 1305

TREAT REHAB

O Convictions reduced to Non-Alcohol offenses

263D HOWELL MICHAEL P. HATTY 30990

INTOX IMPAIR DEATH INJUR ZEROT CDL MIP ID ENDGR OWPD TOTAL

MERIT DISMISS

NO PROS DISM

TRIAL ACQUIT

CONVICTIONS

TOTALS

AVG JAIL 3

MOST FREQUENT 5

AVG COMM SRV 5 5 5

MOST FREQUENT 5 5

AVG FINE 1967 1965 1965

MOST FREQUENT 1965 1965 1965

TREAT REHAB 1 1

264D HUDSONVILLE JUDITH K MULDER 42268 INTOX IMPAIR DEATH INJUR ZEROT CDL MIP ID ENDGR OWPD TOTAL MERIT DISMISS 1 1 1 3 1 1 8 NO PROS DISM 6 TRIAL ACQUIT CONVICTIONS 125 40 6 16 1 1 189 16 TOTALS 132 41 6 2 3 200 AVG JAIL 101 66 7 MOST FREQUENT AVG COMM SRV MOST FREQUENT AVG FINE 1414 999 1008 295 1100 1260 MOST FREQUENT 1250 870 955 320 1100 1260 TREAT REHAB O Convictions reduced to Non-Alcohol offenses 264D HUDSONVILLE CRAIG E BUNCE 43747 INTOX IMPAIR DEATH INJUR ZEROT CDL MIP ID ENDGR OWPD TOTAL MERIT DISMISS NO PROS DISM TRIAL ACQUIT CONVICTIONS 1 1 TOTALS 1 AVG JAIL MOST FREQUENT AVG COMM SRV MOST FREQUENT AVG FINE 1250 MOST FREQUENT 1250

TREAT REHAB

O Convictions reduced to Non-Alcohol offenses

CONVICTION DISPOSITION SUMMARY FOR 2020 PAGE 185

292D INKSTER Thomas W. Brookover 24039

INTOX IMPAIR DEATH INJUR ZEROT CDL MIP ID ENDGR OWPD TOTAL

MERIT DISMISS

NO PROS DISM

TRIAL ACQUIT

CONVICTIONS 1 1

TOTALS

AVG JAIL

MOST FREQUENT

AVG COMM SRV

MOST FREQUENT

AVG FINE

MOST FREQUENT

TREAT REHAB

O Convictions reduced to Non-Alcohol offenses

292D INKSTER 31275 Paula G. Humphries

INTOX IMPAIR DEATH INJUR ZEROT CDL MIP ID ENDGR OWPD TOTAL MERIT DISMISS

NO PROS DISM

TRIAL ACQUIT

CONVICTIONS 1 1

TOTALS 1 1

AVG JAIL

MOST FREQUENT

AVG COMM SRV

MOST FREQUENT

AVG FINE 1365

MOST FREQUENT 1365

TREAT REHAB 1

292D INKSTER David D. Turfe 44591

INTOX IMPAIR DEATH INJUR ZEROT CDL MIP ID ENDGR OWPD TOTAL

MERIT DISMISS

NO PROS DISM

TRIAL ACQUIT

CONVICTIONS 1 1

TOTALS 1

AVG JAIL

MOST FREQUENT

AVG COMM SRV

MOST FREQUENT

AVG FINE

MOST FREQUENT

TREAT REHAB

O Convictions reduced to Non-Alcohol offenses

292D INKSTER SABRINA L JOHNSON 54940

INTOX IMPAIR DEATH INJUR ZEROT CDL MIP ID ENDGR OWPD TOTAL MERIT DISMISS

NO PROS DISM

TRIAL ACQUIT

CONVICTIONS 8 7 15

TOTALS 8 7 15

AVG JAIL

MOST FREQUENT

AVG COMM SRV 7

MOST FREQUENT

AVG FINE 1377 656

MOST FREQUENT 2025 1565

TREAT REHAB 2 1

293D IONIA			Ra	aymond	P. Vo	et					40823
MERIT DISMISS		IMPAIR	DEATH	INJUR	ZEROT	CDL	MIP	ID	ENDGR	OWPD	TOTAL
NO PROS DISM											4
TRIAL ACQUIT											
CONVICTIONS	68	39	1						1	1	110
TOTALS	73	39	1						1	1	115
AVG JAIL	17	5	1						2	1	
MOST FREQUENT	1	1	1						2	1	
AVG COMM SRV	9	10	13						45	12	
MOST FREQUENT	12	12	13						45	12	
AVG FINE	1293	842	743						2043	1075	
MOST FREQUENT	1075	875	743						2043	1075	
TREAT REHAB		13 s reduce		Jon-Alo	cohol	offe	nses				
293D IONIA			SU	JZANNE	HOSET	H KR	EEGEF	}			42238
MERIT DISMISS	INTOX	IMPAIR	DEATH	INJUR	ZEROT	CDL	MIP	ID	ENDGR	OWPD	TOTAL
NO PROS DISM											
TRIAL ACQUIT											
CONVICTIONS	1										1
TOTALS	1										1
AVG JAIL	93										
MOST FREQUENT	93										
AVG COMM SRV											
MOST FREQUENT											
AVG FINE	105										
	125										
MOST FREQUENT											

294D IRON MOUNTAIN JULIE A LACOST 52547

INTOX IMPAIR DEATH INJUR ZEROT CDL MIP ID ENDGR OWPD TOTAL

MERIT DISMISS

NO PROS DISM 4 4

TRIAL ACQUIT

CONVICTIONS 54 51 3 1 109

TOTALS 58 51 3 113

AVG JAIL

MOST FREQUENT

AVG COMM SRV 8 11 16

MOST FREQUENT 12 20

AVG FINE 1119 987 853

MOST FREQUENT 1070 1000 820

TREAT REHAB

O Convictions reduced to Non-Alcohol offenses

297D ISHPEMING Roger W. Kangas 40816

INTOX IMPAIR DEATH INJUR ZEROT CDL MIP ID ENDGR OWPD TOTAL MERIT DISMISS

NO PROS DISM

TRIAL ACQUIT

CONVICTIONS 1 1

1 TOTALS 1

AVG JAIL

MOST FREQUENT

AVG COMM SRV

MOST FREQUENT

AVG FINE 1620

MOST FREQUENT 1620

TREAT REHAB

298D ITHACA Randy L. Tahvonen 23411 INTOX IMPAIR DEATH INJUR ZEROT CDL MIP ID ENDGR OWPD TOTAL MERIT DISMISS NO PROS DISM 1 1 TRIAL ACQUIT CONVICTIONS 4 2 6

5 2 TOTALS 7

AVG JAIL 15 74

MOST FREQUENT 21 88

AVG COMM SRV

MOST FREQUENT

AVG FINE 2518 1364

MOST FREQUENT 2766 1420

TREAT REHAB 2

O Convictions reduced to Non-Alcohol offenses

David L. Jordon 298D ITHACA 24248

INTOX IMPAIR DEATH INJUR ZEROT CDL MIP ID ENDGR OWPD TOTAL MERIT DISMISS

NO PROS DISM

TRIAL ACQUIT

CONVICTIONS 3 10 1 14

TOTALS 3 10 14 1

AVG JAIL 3 3

MOST FREQUENT 2 1

AVG COMM SRV

MOST FREQUENT

AVG FINE 1837 1290

MOST FREQUENT 2109 1421

TREAT REHAB 1

298D ITHACA Stewart D. McDonald 30191 INTOX IMPAIR DEATH INJUR ZEROT CDL MIP ID ENDGR OWPD TOTAL MERIT DISMISS NO PROS DISM 11 2 13 TRIAL ACQUIT CONVICTIONS 28 51 5 3 87 TOTALS 39 51 5 3 2 100 AVG JAIL 9 3 MOST FREQUENT 15 1 AVG COMM SRV MOST FREQUENT AVG FINE 2104 1432 955 538 MOST FREQUENT 2420 1406 1018 880 TREAT REHAB 16 8 O Convictions reduced to Non-Alcohol offenses 43749 298D ITHACA MICHAEL E CLARIZIO INTOX IMPAIR DEATH INJUR ZEROT CDL MIP ID ENDGR OWPD TOTAL MERIT DISMISS NO PROS DISM TRIAL ACQUIT CONVICTIONS 1 1 TOTALS 1 1 AVG JAIL 13 MOST FREQUENT 13 AVG COMM SRV MOST FREQUENT AVG FINE 2580 MOST FREQUENT 2580 TREAT REHAB 1

320D JACKSON Joseph S. Filip 22920 INTOX IMPAIR DEATH INJUR ZEROT CDL MIP ID ENDGR OWPD TOTAL MERIT DISMISS 1 1 2 1 12 NO PROS DISM 11 TRIAL ACQUIT CONVICTIONS 38 71 2 1 112 TOTALS 50 71 2 3 126 AVG JAIL 1 MOST FREQUENT AVG COMM SRV 3 1 MOST FREQUENT AVG FINE 1248 1055 1152 1050 MOST FREQUENT 1350 1100 1350 1050 TREAT REHAB 1 Convictions reduced to Non-Alcohol offenses R. Darryl Mazur 23327 320D JACKSON INTOX IMPAIR DEATH INJUR ZEROT CDL MIP ID ENDGR OWPD TOTAL MERIT DISMISS NO PROS DISM 1 1 2 TRIAL ACQUIT CONVICTIONS 11 15 27 1 TOTALS 12 15 1 1 AVG JAIL 11 12 MOST FREQUENT AVG COMM SRV MOST FREQUENT AVG FINE 773 942

TREAT REHAB

MOST FREQUENT 1160 1180

O Convictions reduced to Non-Alcohol offenses

320D JACKSON Michael J. Klaeren 32163 INTOX IMPAIR DEATH INJUR ZEROT CDL MIP ID ENDGR OWPD TOTAL MERIT DISMISS 3 NO PROS DISM 4 4 TRIAL ACQUIT 1 1 105 CONVICTIONS 30 71 2 TOTALS 37 71 2 1 1 112 AVG JAIL MOST FREQUENT AVG COMM SRV 1 30 MOST FREQUENT 30 AVG FINE 1033 984 205 1162 475 MOST FREQUENT 1030 900 310 1162 475 TREAT REHAB O Convictions reduced to Non-Alcohol offenses 320D JACKSON DANIEL A GOOSTREY 58019 INTOX IMPAIR DEATH INJUR ZEROT CDL MIP ID ENDGR OWPD TOTAL MERIT DISMISS 2 NO PROS DISM 4 5 1 TRIAL ACQUIT CONVICTIONS 34 70 1 105 TOTALS 40 70 2 112 AVG JAIL MOST FREQUENT AVG COMM SRV MOST FREQUENT AVG FINE 1124 884 1175 MOST FREQUENT 1160 800 1175 TREAT REHAB

350D KALAMAZOO Richard A. Santoni 30598

INTOX IMPAIR DEATH INJUR ZEROT CDL MIP ID ENDGR OWPD TOTAL MERIT DISMISS 2

NO PROS DISM 21 2 1 24

TRIAL ACQUIT

CONVICTIONS 51 33 1 85

TOTALS 74 35 2 111

AVG JAIL

MOST FREQUENT

AVG COMM SRV

MOST FREQUENT

AVG FINE 861 703 675

MOST FREQUENT 775 675 675

TREAT REHAB

O Convictions reduced to Non-Alcohol offenses

350D KALAMAZOO Anne E. Blatchford 44377

INTOX IMPAIR DEATH INJUR ZEROT CDL MIP ID ENDGR OWPD TOTAL MERIT DISMISS

NO PROS DISM 9 9

TRIAL ACQUIT

CONVICTIONS 47 45 1 1 95

TOTALS 56 45 1 1 1 104

AVG JAIL

MOST FREQUENT

AVG COMM SRV

MOST FREQUENT

AVG FINE 600 637 600

MOST FREQUENT 525 375 600

TREAT REHAB

350D KALAMAZOO CHRISTOPHER T HAENICKE 47665

INTOX IMPAIR DEATH INJUR ZEROT CDL MIP ID ENDGR OWPD TOTAL

MERIT DISMISS

NO PROS DISM 3

TRIAL ACQUIT

CONVICTIONS 5

TOTALS 8

AVG JAIL

MOST FREQUENT

AVG COMM SRV

MOST FREQUENT

AVG FINE 950

MOST FREQUENT 1700

TREAT REHAB

O Convictions reduced to Non-Alcohol offenses

350D KALAMAZOO TIFFANY A ANKLEY 52047

INTOX IMPAIR DEATH INJUR ZEROT CDL MIP ID ENDGR OWPD TOTAL

MERIT DISMISS

NO PROS DISM 17

TRIAL ACQUIT

CONVICTIONS 35 39 3 1 78

TOTALS 52 39 3 1 95

AVG JAIL

MOST FREQUENT

AVG COMM SRV

MOST FREQUENT

AVG FINE 774 649 203

MOST FREQUENT 775 375 234

TREAT REHAB

70627 350D KALAMAZOO KATHLEEN HEMINGWAY INTOX IMPAIR DEATH INJUR ZEROT CDL MIP ID ENDGR OWPD TOTAL MERIT DISMISS NO PROS DISM 16 16 TRIAL ACQUIT CONVICTIONS 61 33 95 1 TOTALS 77 33 1 111 AVG JAIL MOST FREQUENT AVG COMM SRV MOST FREQUENT AVG FINE 430 316 693 MOST FREQUENT 250 275 693 TREAT REHAB O Convictions reduced to Non-Alcohol offenses 352D KALKASKA Lynne Marie Buday 35771 INTOX IMPAIR DEATH INJUR ZEROT CDL MIP ID ENDGR OWPD TOTAL MERIT DISMISS NO PROS DISM 1 1 TRIAL ACQUIT CONVICTIONS 14 33 1 48 TOTALS 15 33 1 49 AVG JAIL MOST FREQUENT AVG COMM SRV MOST FREQUENT AVG FINE 662 566 450 MOST FREQUENT 750 550 450 TREAT REHAB

353D KENTWOOD William G. Kelly 25380 INTOX IMPAIR DEATH INJUR ZEROT CDL MIP ID ENDGR OWPD TOTAL MERIT DISMISS NO PROS DISM TRIAL ACQUIT 1 CONVICTIONS 61 17 1 3 1 84 1 TOTALS 61 17 1 3 1 84 AVG JAIL 1 26 MOST FREQUENT 26 AVG COMM SRV MOST FREQUENT AVG FINE 1145 1020 475 240 1058 1925 MOST FREQUENT 1195 1085 475 240 1075 1925 TREAT REHAB O Convictions reduced to Non-Alcohol offenses Mark A. Wisti 381D LANSE 39345 INTOX IMPAIR DEATH INJUR ZEROT CDL MIP ID ENDGR OWPD TOTAL MERIT DISMISS NO PROS DISM TRIAL ACQUIT CONVICTIONS 2 2 4 TOTALS 2 2 AVG JAIL MOST FREQUENT AVG COMM SRV 2 3 MOST FREQUENT 3 3 AVG FINE 965 940 MOST FREQUENT 933 940

O Convictions reduced to Non-Alcohol offenses

TREAT REHAB

INTOX IMPAIR DEATH INJUR ZEROT CDL MIP ID ENDGR OWPD TOTAL MERIT DISMISS 1  $\ensuremath{\mathsf{1}}$ 

NO PROS DISM

TRIAL ACQUIT

CONVICTIONS 4 5 1

TOTALS 5 5 1 1

AVG JAIL

MOST FREQUENT

AVG COMM SRV

MOST FREQUENT

AVG FINE 1490 772 487

MOST FREQUENT 1725 970 487

TREAT REHAB

1 Convictions reduced to Non-Alcohol offenses

382D LANSING Louise Alderson 40151

INTOX IMPAIR DEATH INJUR ZEROT CDL MIP ID ENDGR OWPD TOTAL MERIT DISMISS

NO PROS DISM 3 1 4

TRIAL ACQUIT

CONVICTIONS 7 13 1 21

TOTALS 10 14 1 25

AVG JAIL 93 23

MOST FREQUENT 93

AVG COMM SRV

MOST FREQUENT

AVG FINE 1250 1068 1291

MOST FREQUENT 1512 565 1291

TREAT REHAB 6 8 1

200

1530

1

MOST FREQUENT 1245 1075 1365

TREAT REHAB 68 110 2

385D SUTTONS BAY Michael J. Haley 24476

INTOX IMPAIR DEATH INJUR ZEROT CDL MIP ID ENDGR OWPD TOTAL

MERIT DISMISS

NO PROS DISM

TRIAL ACQUIT

CONVICTIONS 1 1

TOTALS

AVG JAIL

MOST FREQUENT 1

AVG COMM SRV 1

MOST FREQUENT 3

AVG FINE 100

MOST FREQUENT 100

TREAT REHAB

O Convictions reduced to Non-Alcohol offenses

385D SUTTONS BAY LARRY NELSON 24869

INTOX IMPAIR DEATH INJUR ZEROT CDL MIP ID ENDGR OWPD TOTAL MERIT DISMISS

NO PROS DISM TRIAL ACQUIT

CONVICTIONS 1 1

TOTALS 1 1

AVG JAIL 1

MOST FREQUENT 1

AVG COMM SRV 3

MOST FREQUENT 3

AVG FINE 100

MOST FREQUENT 100

TREAT REHAB

	CONVIT	CTION D	TQDAQTI	rt∩N Gi	TMM7 DV	₽∩D	2020	0		DA C	F 200
							2021	U		PAG	
385D SUTTON	IS BAY		M	ICHAEL	S STE	PKA					43940
MERIT DISMISS	INTOX	IMPAIR	DEATH	INJUR	ZEROT	CDL	MIP	ID	ENDGR	OWPD	TOTAL
NO PROS DISM	2	1	1								4
TRIAL ACQUIT											
CONVICTIONS	15	12									27
TOTALS	17	13	1								31
AVG JAIL	11	7									
MOST FREQUENT											
AVG COMM SRV	1	1									
MOST FREQUENT		3									
AVG FINE	192	90									
MOST FREQUENT	100	100									
TREAT REHAB	riction	s reduc	ed to 1	Non-Alo	cohol (	offe	nses				
386D LINCOI	N PARK		M	ichael	F. Ci	ungai	n				33601
MERIT DISMISS	INTOX	IMPAIR	DEATH	INJUR	ZEROT	CDL	MIP	ID	ENDGR	OWPD	TOTAL
NO PROS DISM	2										2
TRIAL ACQUIT											
CONVICTIONS		7							1		8
TOTALS	2	7							1		10

AVG JAIL

MOST FREQUENT

AVG COMM SRV

MOST FREQUENT

 AVG FINE
 907
 250

 MOST FREQUENT
 625
 250

TREAT REHAB

<sup>1</sup> Convictions reduced to Non-Alcohol offenses

CONVICTION DISPOSITION SUMMARY FOR 2020 PAGE 201

386D LINCOLN PARK GREGORY A CLIFTON 34052

INTOX IMPAIR DEATH INJUR ZEROT CDL MIP ID ENDGR OWPD TOTAL

MERIT DISMISS

NO PROS DISM 7 1 8

TRIAL ACQUIT

CONVICTIONS 5 54 1 60

TOTALS 12 55 1 68

AVG JAIL

MOST FREQUENT

AVG COMM SRV

MOST FREQUENT

AVG FINE 1275 815 1065

MOST FREQUENT 1385 805 1065

TREAT REHAB

O Convictions reduced to Non-Alcohol offenses

386D LINCOLN PARK David J. Zelenak 34112

INTOX IMPAIR DEATH INJUR ZEROT CDL MIP ID ENDGR OWPD TOTAL MERIT DISMISS

NO PROS DISM 2

TRIAL ACQUIT

CONVICTIONS 5 37 1 43

TOTALS 7 37 1 45

AVG JAIL

MOST FREQUENT

AVG COMM SRV

MOST FREQUENT

AVG FINE 1148 1052 700

MOST FREQUENT 1645 775 700

TREAT REHAB

387D LI	VONIA		Ka	athleen J. M	cCann	l				29828
MERIT DISM		X IMPAIR	DEATH	INJUR ZEROT	CDL	MIP	ID	ENDGR	OWPD	TOTAL
NO PROS DI	SM 6	1								7
TRIAL ACQU	IT									
CONVICTION	IS 19	49	1							69
TOTALS	28	50	1							79
AVG JAIL	6	1								
MOST FREQU	ENT									
AVG COMM S	RV 7	6		8						
MOST FREQU	ENT	6		8						
AVG FINE	2515	1757		1305						
MOST FREQU	ENT 3820	1625		1305						
TREAT REHA			ed to 1	Non-Alcohol	offen	ıses				
387D LI	VONIA		SI	EAN P KAVANA	GH					35676
387D LI	INTO	X IMPAIR 1		EAN P KAVANA INJUR ZEROT		MIP	ID	ENDGR	OWPD	
	INTO					MIP	ID	ENDGR	OWPD	TOTAL
MERIT DISM	INTO					MIP	ID	ENDGR	OWPD	TOTAL 1
MERIT DISM	INTO IISS SM 8					MIP	ID	ENDGR	OWPD	TOTAL 1
MERIT DISM NO PROS DI TRIAL ACQU	INTO IISS SM 8	1				MIP	ID	ENDGR	OWPD	TOTAL 1 8
MERIT DISM NO PROS DI TRIAL ACQU CONVICTION	INTO	1 58				MIP	ID	ENDGR	OWPD	TOTAL 1 8
MERIT DISM NO PROS DI TRIAL ACQU CONVICTION TOTALS	INTO	1 58				MIP	ID	ENDGR	OWPD	TOTAL 1 8
MERIT DISM NO PROS DI TRIAL ACQU CONVICTION TOTALS AVG JAIL	INTO	1 58				MIP	ID	ENDGR	OWPD	TOTAL 1 8
MERIT DISM NO PROS DI TRIAL ACQU CONVICTION TOTALS AVG JAIL MOST FREQU	INTO ISS SM 8 IT IS 27 35 6 IENT RV 6	1 58 59				MIP	ID	ENDGR	OWPD	TOTAL 1 8
MERIT DISM NO PROS DI TRIAL ACQU CONVICTION TOTALS AVG JAIL MOST FREQU AVG COMM S	INTO ISS SM 8 IT IS 27 35 6 IENT RV 6	1 58 59				MIP	ID	ENDGR	OWPD	TOTAL 1 8
MERIT DISM NO PROS DI TRIAL ACQU CONVICTION TOTALS AVG JAIL MOST FREQU AVG COMM S MOST FREQU	INTO	1 58 59				MIP	ID	ENDGR	OWPD	TOTAL 1 8

23335 389D LUDINGTON Peter J. Wadel INTOX IMPAIR DEATH INJUR ZEROT CDL MIP ID ENDGR OWPD TOTAL MERIT DISMISS 1 NO PROS DISM 6 6 TRIAL ACQUIT CONVICTIONS 30 50 1 1 82 TOTALS 37 50 1 89 AVG JAIL 20 3 MOST FREQUENT 2 2 AVG COMM SRV MOST FREQUENT AVG FINE 1146 915 845 MOST FREQUENT 1120 895 845 TREAT REHAB 28 46 1 O Convictions reduced to Non-Alcohol offenses 389D LUDINGTON JEFFREY C NELLIS 41953 INTOX IMPAIR DEATH INJUR ZEROT CDL MIP ID ENDGR OWPD TOTAL MERIT DISMISS NO PROS DISM TRIAL ACQUIT CONVICTIONS 1 1 TOTALS 1 AVG JAIL MOST FREQUENT 2 AVG COMM SRV MOST FREQUENT AVG FINE 895

TREAT REHAB

MOST FREQUENT 895

O Convictions reduced to Non-Alcohol offenses

410D MADISON HEIGHTS Keith P. Hunt 41501 INTOX IMPAIR DEATH INJUR ZEROT CDL MIP ID ENDGR OWPD TOTAL MERIT DISMISS NO PROS DISM TRIAL ACQUIT CONVICTIONS 24 44 70 1 1 TOTALS 24 44 1 1 70 AVG JAIL 9 3 MOST FREQUENT 1 AVG COMM SRV MOST FREQUENT AVG FINE 2552 1711 2125 MOST FREQUENT 3825 1825 2125 TREAT REHAB 18 43 O Convictions reduced to Non-Alcohol offenses 411D MANISTEE THOMAS N BRUNNER 25720 INTOX IMPAIR DEATH INJUR ZEROT CDL MIP ID ENDGR OWPD TOTAL MERIT DISMISS 8 NO PROS DISM TRIAL ACQUIT CONVICTIONS 32 24 2 3 61 TOTALS 40 24 2 3 69 AVG JAIL MOST FREQUENT AVG COMM SRV MOST FREQUENT AVG FINE

TREAT REHAB

MOST FREQUENT

O Convictions reduced to Non-Alcohol offenses

412D MANISTIQUE Mark E. Luoma 31242

INTOX IMPAIR DEATH INJUR ZEROT CDL MIP ID ENDGR OWPD TOTAL MERIT DISMISS 1

NO PROS DISM

TRIAL ACQUIT

CONVICTIONS 12 17 1 30

TOTALS 13 17 31

AVG JAIL 10

MOST FREQUENT

AVG COMM SRV

MOST FREQUENT

AVG FINE 2281 2137 210

MOST FREQUENT 2245 2245 210

TREAT REHAB

O Convictions reduced to Non-Alcohol offenses

413D MARQUETTE Roger W. Kangas 40816

INTOX IMPAIR DEATH INJUR ZEROT CDL MIP ID ENDGR OWPD TOTAL MERIT DISMISS

NO PROS DISM 16 2 1 1 20

TRIAL ACQUIT

CONVICTIONS 85 119 1 206 1

TOTALS 101 121 2 2 226

AVG JAIL 3

MOST FREQUENT

AVG COMM SRV

MOST FREQUENT

AVG FINE 1365 1164

MOST FREQUENT 1285 1065

TREAT REHAB

CONVICTION DISPOSITION SUMMARY FOR 2020 PAGE 206

413D MARQUETTE JENNIFER A MAZZUCHI 51418

INTOX IMPAIR DEATH INJUR ZEROT CDL MIP ID ENDGR OWPD TOTAL

MERIT DISMISS

NO PROS DISM

TRIAL ACQUIT

CONVICTIONS 1 1

TOTALS 1

AVG JAIL

MOST FREQUENT

AVG COMM SRV

MOST FREQUENT

AVG FINE

MOST FREQUENT

TREAT REHAB

O Convictions reduced to Non-Alcohol offenses

413D MARQUETTE KARL WEBER 55335

INTOX IMPAIR DEATH INJUR ZEROT CDL MIP ID ENDGR OWPD TOTAL MERIT DISMISS

NO PROS DISM

TRIAL ACQUIT

CONVICTIONS 6 7 13

TOTALS 6 7 13

AVG JAIL 90

MOST FREQUENT 180

AVG COMM SRV

MOST FREQUENT

AVG FINE 1270 1335

MOST FREQUENT 1375 1405

TREAT REHAB

415D MASON Frank J. DeLuca 12656

INTOX IMPAIR DEATH INJUR ZEROT CDL MIP ID ENDGR OWPD TOTAL

MERIT DISMISS

NO PROS DISM

TRIAL ACQUIT

CONVICTIONS 3

TOTALS 3

AVG JAIL

MOST FREQUENT

AVG COMM SRV

MOST FREQUENT

AVG FINE

MOST FREQUENT

TREAT REHAB

O Convictions reduced to Non-Alcohol offenses

415D MASON Donald L. Allen Jr. 36538

INTOX IMPAIR DEATH INJUR ZEROT CDL MIP ID ENDGR OWPD TOTAL MERIT DISMISS 1  $\ensuremath{\mathsf{1}}$ 

NO PROS DISM 7 1

TRIAL ACQUIT

CONVICTIONS 50 43 2 95

TOTALS 58 43 1 2 104

AVG JAIL 1

MOST FREQUENT

AVG COMM SRV 5 4

MOST FREQUENT 5

AVG FINE 1749 1439 120

MOST FREQUENT 1840 1689 120

TREAT REHAB

415D MASON Thomas P. Boyd 44720

INTOX IMPAIR DEATH INJUR ZEROT CDL MIP ID ENDGR OWPD TOTAL

MERIT DISMISS

NO PROS DISM 4 1 5

TRIAL ACQUIT

CONVICTIONS 5 11 2 18

TOTALS 9 11 1 23

AVG JAIL

MOST FREQUENT

1 AVG COMM SRV

MOST FREQUENT

945 AVG FINE 120

MOST FREQUENT 1162 120

TREAT REHAB

O Convictions reduced to Non-Alcohol offenses

417D MENOMINEE Jeffrey G. Barstow 26527

INTOX IMPAIR DEATH INJUR ZEROT CDL MIP ID ENDGR OWPD TOTAL

MERIT DISMISS

NO PROS DISM

TRIAL ACQUIT

CONVICTIONS

TOTALS

AVG JAIL

MOST FREQUENT

AVG COMM SRV

MOST FREQUENT

AVG FINE 740

MOST FREQUENT 740

TREAT REHAB

418D MIDLAN	ND		MI	CHAEL	D CARI	PENTE	R				49909
MERIT DISMISS	INTOX	IMPAIR	DEATH	INJUR	ZEROT	CDL	MIP	ID	ENDGR	OWPD	TOTAL
NO PROS DISM	2										2
	۷										۷
TRIAL ACQUIT		65				-					4.00
CONVICTIONS		65	2			1			2		130
TOTALS		65	2			1			2		132
AVG JAIL	8	5							365		
MOST FREQUENT									365		
AVG COMM SRV						2					
MOST FREQUENT						5					
AVG FINE	728	678	650			325			645		
MOST FREQUENT	1120	725	675			325			645		
TREAT REHAB 0 Conv	viction	s reduce	ed to N	on-Alo	cohol d	offen	ses				
419D MIO			DA	VID C	RIFFE	С					58808
MERIT DISMISS	INTOX	IMPAIR	DEATH	INJUR	ZEROT	CDL	MIP	ID	ENDGR	OWPD	TOTAL
NO PROS DISM											
TRIAL ACQUIT											
CONVICTIONS		2									2
TOTALS		2									2
AVG JAIL		5									
MOST FREQUENT		10									
AVG COMM SRV											
MOST FREQUENT											
AVG FINE		1435									
MOST FREQUENT		1540									

TREAT REHAB

O Convictions reduced to Non-Alcohol offenses

421D MONROE Jack Vitale 21847 INTOX IMPAIR DEATH INJUR ZEROT CDL MIP ID ENDGR OWPD TOTAL MERIT DISMISS NO PROS DISM 3 3 TRIAL ACQUIT CONVICTIONS 49 70 119 TOTALS 52 70 122 AVG JAIL 8 MOST FREQUENT AVG COMM SRV 20 7 MOST FREQUENT 30 AVG FINE 2145 1104 MOST FREQUENT 3000 800 TREAT REHAB 1 Convictions reduced to Non-Alcohol offenses 425D MT MORRIS VIKKI BAYEH HALEY 43811 INTOX IMPAIR DEATH INJUR ZEROT CDL MIP ID ENDGR OWPD TOTAL MERIT DISMISS 2 NO PROS DISM 2 TRIAL ACQUIT CONVICTIONS 1 12 13 TOTALS 1 14 15 AVG JAIL 2 1 MOST FREQUENT 3 2 AVG COMM SRV MOST FREQUENT

TREAT REHAB

AVG FINE 1405 451

MOST FREQUENT 1665 125

O Convictions reduced to Non-Alcohol offenses

426D MT PLEASANT MARK H. DUTHIE 33313

INTOX IMPAIR DEATH INJUR ZEROT CDL MIP ID ENDGR OWPD TOTAL

MERIT DISMISS

NO PROS DISM 1

TRIAL ACQUIT

CONVICTIONS 9 7 16

TOTALS 10 7 17

AVG JAIL 7

MOST FREQUENT

AVG COMM SRV

MOST FREQUENT

AVG FINE 310 687

MOST FREQUENT 900

TREAT REHAB

O Convictions reduced to Non-Alcohol offenses

426D MT PLEASANT ERIC JAMES 42026

INTOX IMPAIR DEATH INJUR ZEROT CDL MIP ID ENDGR OWPD TOTAL

NO PROS DISM 3

TRIAL ACQUIT

MERIT DISMISS

CONVICTIONS 7 2 9

TOTALS 10 2 12

AVG JAIL 25

MOST FREQUENT

AVG COMM SRV

MOST FREQUENT

AVG FINE 1000 475

MOST FREQUENT 1325 950

TREAT REHAB

427D MUNISING Mark E. Luoma 31242 INTOX IMPAIR DEATH INJUR ZEROT CDL MIP ID ENDGR OWPD TOTAL MERIT DISMISS 1 NO PROS DISM 2 2 TRIAL ACQUIT 1 1 CONVICTIONS 24 17 1 42 TOTALS 28 17 1 46 AVG JAIL MOST FREQUENT AVG COMM SRV 1 2 MOST FREQUENT 2 AVG FINE 1502 1949 1295 MOST FREQUENT 125 1990 1295 TREAT REHAB O Convictions reduced to Non-Alcohol offenses J. Michael Christensen 27411 428D MUSKEGON INTOX IMPAIR DEATH INJUR ZEROT CDL MIP ID ENDGR OWPD TOTAL MERIT DISMISS NO PROS DISM TRIAL ACQUIT CONVICTIONS 2 1 4 1 TOTALS 2 1 1 AVG JAIL MOST FREQUENT AVG COMM SRV MOST FREQUENT AVG FINE MOST FREQUENT

O Convictions reduced to Non-Alcohol offenses

TREAT REHAB

428D MUSKEC	GON		На	arold R. Clo	sz III			28260
MERIT DISMISS		IMPAIR	DEATH	INJUR ZEROT	CDL MIP	ID ENDGR	OWPD	TOTAL 1
NO PROS DISM	5		1					6
TRIAL ACQUIT								
CONVICTIONS	53	22	3		1	2	1	82
TOTALS	59	22	4		1	2	1	89
AVG JAIL	26	5				21		
MOST FREQUENT						21		
AVG COMM SRV								
MOST FREQUENT								
AVG FINE	1250	822	950		345	1400		
MOST FREQUENT	1250	850	1025		345	1400		
TREAT REHAB		5	2					
0 Con	riction:	s reduce	ed to 1	Non-Alcohol	offenses			
0 Conv						₹		46458
	GON		R <i>I</i>		TRZEWA JF		OWPD	
428D MUSKE	GON INTOX		R <i>I</i>	AYMOND J KOS'	TRZEWA JF		OWPD	
428D MUSKEO	GON INTOX		R <i>I</i>	AYMOND J KOS'	TRZEWA JF		OWPD	TOTAL
428D MUSKEO MERIT DISMISS NO PROS DISM	GON INTOX 2	IMPAIR	R <i>I</i>	AYMOND J KOS'	TRZEWA JF		OWPD	TOTAL
428D MUSKEO MERIT DISMISS NO PROS DISM TRIAL ACQUIT	GON INTOX 2	IMPAIR	RA DEATH	AYMOND J KOS'	IRZEWA JF			TOTAL 2
428D MUSKEO MERIT DISMISS NO PROS DISM TRIAL ACQUIT CONVICTIONS	GON INTOX 2 49	IMPAIR	RA DEATH	AYMOND J KOS'	IRZEWA JF CDL MIP		2	TOTAL 2 79
428D MUSKEO MERIT DISMISS NO PROS DISM TRIAL ACQUIT CONVICTIONS TOTALS	GON INTOX 2 49 51	IMPAIR	RA DEATH	AYMOND J KOS'	IRZEWA JF CDL MIP		2	TOTAL 2 79
428D MUSKEO MERIT DISMISS NO PROS DISM TRIAL ACQUIT CONVICTIONS TOTALS AVG JAIL	GON INTOX 2 49 51	IMPAIR	RA DEATH	AYMOND J KOS'	IRZEWA JF CDL MIP		2	TOTAL 2 79
MERIT DISMISS  NO PROS DISM  TRIAL ACQUIT  CONVICTIONS  TOTALS  AVG JAIL  MOST FREQUENT	GON INTOX 2 49 51	IMPAIR	RA DEATH	AYMOND J KOS'	IRZEWA JF CDL MIP		2	TOTAL 2 79
MERIT DISMISS  NO PROS DISM  TRIAL ACQUIT  CONVICTIONS  TOTALS  AVG JAIL  MOST FREQUENT  AVG COMM SRV	GON INTOX 2 49 51	IMPAIR	RA DEATH	AYMOND J KOS' INJUR ZEROT	IRZEWA JF CDL MIP		2	TOTAL 2 79
MERIT DISMISS  NO PROS DISM  TRIAL ACQUIT  CONVICTIONS  TOTALS  AVG JAIL  MOST FREQUENT  AVG COMM SRV  MOST FREQUENT	INTOX  2  49 51 9	IMPAIR  25 25	DEATH  2 2	AYMOND J KOS' INJUR ZEROT	IRZEWA JF CDL MIP 1		2	TOTAL 2 79

428D MUSKEGON Maria Ladas Hoopes 53470 INTOX IMPAIR DEATH INJUR ZEROT CDL MIP ID ENDGR OWPD TOTAL MERIT DISMISS 1 NO PROS DISM 5 1 6 TRIAL ACQUIT CONVICTIONS 58 33 1 92 TOTALS 64 33 1 1 99 AVG JAIL 5 4 MOST FREQUENT AVG COMM SRV MOST FREQUENT AVG FINE 662 577 550 350 MOST FREQUENT 800 700 550 350 TREAT REHAB 29 12 1 O Convictions reduced to Non-Alcohol offenses GEOFFREY THOMAS NOLAN 428D MUSKEGON 62957 INTOX IMPAIR DEATH INJUR ZEROT CDL MIP ID ENDGR OWPD TOTAL MERIT DISMISS 2 NO PROS DISM 13 1 14 TRIAL ACQUIT CONVICTIONS 61 40 3 2 106 TOTALS 76 40 3 2 1 122 AVG JAIL 1 MOST FREQUENT AVG COMM SRV MOST FREQUENT AVG FINE 1028 844 800 MOST FREQUENT 925 775 875 TREAT REHAB 42 19 1 O Convictions reduced to Non-Alcohol offenses

430D MARINE CITY Herman C. Campbell 11549

INTOX IMPAIR DEATH INJUR ZEROT CDL MIP ID ENDGR OWPD TOTAL

MERIT DISMISS

NO PROS DISM

TRIAL ACQUIT

CONVICTIONS 2 2

TOTALS

AVG JAIL

MOST FREQUENT

AVG COMM SRV

MOST FREQUENT

AVG FINE

MOST FREQUENT

TREAT REHAB

O Convictions reduced to Non-Alcohol offenses

430D MARINE CITY William A. Crouchman 12358

INTOX IMPAIR DEATH INJUR ZEROT CDL MIP ID ENDGR OWPD TOTAL MERIT DISMISS

NO PROS DISM

TRIAL ACQUIT

CONVICTIONS 3 1 4

TOTALS 3 1

AVG JAIL

MOST FREQUENT

AVG COMM SRV

MOST FREQUENT

AVG FINE

MOST FREQUENT

TREAT REHAB

430D MARINE CITY Matthew R. Rumora 24361

INTOX IMPAIR DEATH INJUR ZEROT CDL MIP ID ENDGR OWPD TOTAL

MERIT DISMISS

NO PROS DISM

TRIAL ACQUIT

CONVICTIONS

TOTALS

AVG JAIL

MOST FREQUENT

AVG COMM SRV

MOST FREQUENT

AVG FINE 1105 650

MOST FREQUENT 1240 650

TREAT REHAB

O Convictions reduced to Non-Alcohol offenses

430D	MARINE	CITY		M	CHAEL	L HULI	EWIC	Z				47897
MERIT I	DISMISS	INTOX	IMPAIR	DEATH	INJUR	ZEROT	CDL	MIP	ID	ENDGR	OWPD	TOTAL
NO PROS	S DISM	2										2
TRIAL A	ACQUIT											
CONVICT	TIONS	50	60				1			3	1	115
TOTALS		52	60				1			3	1	117
AVG JA	ΙL	69	1							182		
MOST FF	REQUENT									365		
AVG COM	MM SRV											
MOST FF	REQUENT											
AVG FIN	NE	1047	832				690	)		1235		
MOST FF	REQUENT	1340	800				690	)		1340		

TREAT REHAB

<sup>2</sup> Convictions reduced to Non-Alcohol offenses

	CONVI	CTION D	ISPOSIT	rion st	JMMARY	FOR	2020	)	PAG	E 217
451D NEW BA	LTIMOR	E	W	illiam	Н. На	ckell	l III	Ι		39767
MERIT DISMISS	INTOX	IMPAIR	DEATH	INJUR	ZEROT	CDL	MIP	ID ENDGR	OWPD	TOTAL
NO PROS DISM	14	1							2	17
TRIAL ACQUIT										
CONVICTIONS	31	82	3			1			2	119
TOTALS	45	83	3			1			4	136
AVG JAIL	3		10						11	
MOST FREQUENT										
AVG COMM SRV		1							1	
MOST FREQUENT										
AVG FINE	597	509	250			120			120	
MOST FREQUENT	600	600	450			120			350	
TREAT REHAB 0 Conv			3 ed to N	Non-Alo	cohol (	offer	nses		2	
454D NEWBER	.RY		Ве	eth A.	Gibson	n				45659
MERIT DISMISS	INTOX	IMPAIR	DEATH	INJUR	ZEROT	CDL	MIP	ID ENDGR	OWPD	TOTAL
NO PROS DISM	5	1								6
TRIAL ACQUIT										
CONVICTIONS	1	12								13
TOTALS	6	13								19
AVG JAIL										
MOST FREQUENT										
AVG COMM SRV										
MOST FREQUENT										
AVG FINE	1770	1134								
MOST FREQUENT	1770	1250								
TREAT REHAB	iation	a rodua	nd + 0 1	Jon-N1	achol :	>ffo~	200			

	CONVI	CTION D	ISPOSITION SUMMARY	FOR 2020		PAG	E 218
455D NILES			Sterling R. S	chrock			28310
MERIT DISMISS		IMPAIR 1	DEATH INJUR ZEROT	CDL MIP I	D ENDGR	OWPD	TOTAL
NO PROS DISM		1					1
TRIAL ACQUIT							
CONVICTIONS	56	51		1	3	2	113
TOTALS	56	53		1	3	2	115
AVG JAIL	5	1			2	2	
MOST FREQUENT	1				2	2	
AVG COMM SRV							
MOST FREQUENT							
AVG FINE	1072	951		310	812	960	
MOST FREQUENT	960	960		310	1140	960	
TREAT REHAB 3 Con		53 s reduce	ed to Non-Alcohol	offenses	2	2	
455D NILES			Dennis M. Wil	ey			28314
MERIT DISMISS	INTOX	IMPAIR	DEATH INJUR ZEROT	CDL MIP I	D ENDGR	OWPD	TOTAL
NO PROS DISM							
TRIAL ACQUIT							
CONVICTIONS	2	1					3
TOTALS	2	1					3
AVG JAIL		9					
MOST FREQUENT		18					
AVG COMM SRV							
AVG COMM SRV MOST FREQUENT							
	1058	550					

TREAT REHAB 3

455D NILES Gary J. Bruce 31356

INTOX IMPAIR DEATH INJUR ZEROT CDL MIP ID ENDGR OWPD TOTAL

MERIT DISMISS

NO PROS DISM

TRIAL ACQUIT

CONVICTIONS

TOTALS

AVG JAIL 31

MOST FREQUENT 60

AVG COMM SRV

MOST FREQUENT

AVG FINE 1620

MOST FREQUENT 1720

TREAT REHAB 2

O Convictions reduced to Non-Alcohol offenses

455D NILES Angela Pasula 32275

INTOX IMPAIR DEATH INJUR ZEROT CDL MIP ID ENDGR OWPD TOTAL

MERIT DISMISS

NO PROS DISM

TRIAL ACQUIT

CONVICTIONS 1 3 4

TOTALS 1 3

AVG JAIL

MOST FREQUENT 1 2

AVG COMM SRV

MOST FREQUENT

AVG FINE 1080 960

MOST FREQUENT 1200 960

TREAT REHAB 2 2

CONVICTION DISPOSITION SUMMARY FOR 2020 PAGE 220 455D NILES ROBERT J CLARK 40658 INTOX IMPAIR DEATH INJUR ZEROT CDL MIP ID ENDGR OWPD TOTAL MERIT DISMISS NO PROS DISM TRIAL ACQUIT CONVICTIONS 2 2 TOTALS AVG JAIL MOST FREQUENT AVG COMM SRV MOST FREQUENT AVG FINE 293 MOST FREQUENT 310 TREAT REHAB O Convictions reduced to Non-Alcohol offenses 455D NILES Charles T. LaSata 42878 INTOX IMPAIR DEATH INJUR ZEROT CDL MIP ID ENDGR OWPD TOTAL MERIT DISMISS NO PROS DISM TRIAL ACQUIT CONVICTIONS 5 2 1 8 TOTALS 5 2 8 1 AVG JAIL 1 14 MOST FREQUENT 2 14 AVG COMM SRV MOST FREQUENT AVG FINE 1060 665 410 MOST FREQUENT 1160 665 410

TREAT REHAB 3 1

O Convictions reduced to Non-Alcohol offenses

461D NOVI 52-1 Michael Batchik 10534

INTOX IMPAIR DEATH INJUR ZEROT CDL MIP ID ENDGR OWPD TOTAL

MERIT DISMISS

NO PROS DISM

TRIAL ACQUIT

CONVICTIONS

TOTALS

AVG JAIL 3

MOST FREQUENT 3

AVG COMM SRV

MOST FREQUENT

AVG FINE 900

MOST FREQUENT 900

TREAT REHAB

O Convictions reduced to Non-Alcohol offenses

461D NOVI 52-1 Dennis N. Powers 24757

INTOX IMPAIR DEATH INJUR ZEROT CDL MIP ID ENDGR OWPD TOTAL

MERIT DISMISS

NO PROS DISM

TRIAL ACQUIT

CONVICTIONS

TOTALS

AVG JAIL 4

MOST FREQUENT 4

AVG COMM SRV

MOST FREQUENT 7

AVG FINE 990

MOST FREQUENT 990

TREAT REHAB

461D	NOVI	52-1		Ro	obert M.	Bondy					37358
MERIT D	)ISMISS		K IMPAIR	DEATH	INJUR ZE	ROT CI	OL MIP	ID	ENDGR	OWPD	TOTAL
NO PROS	DISM	8		1							9
TRIAL A	CQUIT										
CONVICT	IONS	29	44	2		3	3				78
TOTALS		37	44	3		3	3				87
AVG JAI	L	10	2								
MOST FR	EQUENT										
AVG COM	M SRV	4	5								
MOST FR	EQUENT		5								
AVG FIN	ΙE	1856	1772			21	LO				
MOST FR	EQUENT	2110	1710			21	LO				
TREAT R			33 ns reduce	ed to 1	Non-Alcoh	ol off	enses				
461D	NOVI	52-1		Т	DAVID LA	ZW.					52935
461D MERIT D		INTOX			DAVID LA		OL MIP	ID	ENDGR	OWPD	
	SISMISS	INTO					DL MIP	ID	ENDGR	OWPD	
MERIT D	DISMISS B DISM	INTO	K IMPAIR				OL MIP	ID	ENDGR		TOTAL
MERIT D	DISMISS DISM CQUIT	INTOX	K IMPAIR					ID	ENDGR		TOTAL
MERIT D NO PROS TRIAL A	DISMISS DISM CQUIT PIONS	INTOX	IMPAIR  1  52			ROT CI	2	ID		2	TOTAL 9
MERIT D NO PROS TRIAL A CONVICT	DISMISS B DISM CQUIT CONS	6 32 38	IMPAIR  1  52			ROT CI	2	ID	2	2	TOTAL 9
MERIT D NO PROS TRIAL A CONVICT TOTALS	DISMISS B DISM CQUIT PIONS	6 32 38 24	IMPAIR  1  52			ROT CI	2	ID	2	2	TOTAL 9
MERIT D NO PROS TRIAL A CONVICT TOTALS AVG JAI	DISMISS DISM CQUIT TIONS L REQUENT	6 32 38 24	IMPAIR  1  52			ROT CI	2	ID	2 2 3	2	TOTAL 9
MERIT D NO PROS TRIAL A CONVICT TOTALS AVG JAI MOST FR	DISMISS DISM CQUIT TIONS L REQUENT IM SRV	6 32 38 24	1 1 52 53			ROT CI	2	ID	2 2 3 7	2	TOTAL 9
MERIT D NO PROS TRIAL A CONVICT TOTALS AVG JAI MOST FR AVG COM	DISMISS DISM CQUIT TIONS L REQUENT M SRV REQUENT	1NTO) 6 32 38 24 2 5	1 1 52 53 3 5			ROT CI	2	ID	2 2 3 7 2	2	TOTAL 9
MERIT D NO PROS TRIAL A CONVICT TOTALS AVG JAI MOST FR AVG COM MOST FR	DISMISS DISM CQUIT DIONS L CQUENT M SRV CEQUENT	INTOX 6 32 38 24 2 5 1957	1 1 52 53 5 3 5 1684			ROT CI	2	ID	2 2 3 7 2 5	2	TOTAL 9

	COIVV	ICIION D.		JIMMAKI FOR 202		PAG	E 223
461D NOVI	52-1		TRAVIS I	REEDS			55996
MERIT DISMISS		X IMPAIR	DEATH INJUR	ZEROT CDL MIE	P ID ENDGR	OWPD	TOTAL
NO PROS DISM	11	1					12
TRIAL ACQUIT							
CONVICTIONS	19	55		2	3	1	80
TOTALS	30	55 1		2	3	1	92
AVG JAIL	1						
MOST FREQUENT							
AVG COMM SRV	5	4			6		
MOST FREQUENT					10		
AVG FINE	2123	1659		292	1276	1000	
MOST FREQUENT	2940	1560		375	1960	1000	
TREAT REHAB 0 Con		50 ns reduce	ed to Non-Alo	cohol offenses	3		
480D OAK P.	ARK		David M	. Gubow			24778
MERIT DISMISS		X IMPAIR	DEATH INJUR	ZEROT CDL MIE	P ID ENDGR	OWPD	TOTAL 1
NO PROS DISM	1	-					
TRIAL ACQUIT		1					2
		1					2
CONVICTIONS		31			2		41
					2		
CONVICTIONS	8	31					41
CONVICTIONS	8 10 35	31					41
CONVICTIONS TOTALS AVG JAIL	8 10 35	31					41
CONVICTIONS TOTALS AVG JAIL MOST FREQUENT	8 10 35	31					41
CONVICTIONS TOTALS AVG JAIL MOST FREQUENT AVG COMM SRV	8 10 35	31					41
CONVICTIONS TOTALS AVG JAIL MOST FREQUENT AVG COMM SRV MOST FREQUENT	8 10 35	31 32			2		41

TREAT REHAB

0 Convictions reduced to Non-Alcohol offenses

CONVICTION	DISPOSITION	SUMMARY	FOR	2020	PAGE	224
------------	-------------	---------	-----	------	------	-----

480D OAK PARK Michelle Friedman Appel 32709 INTOX IMPAIR DEATH INJUR ZEROT CDL MIP ID ENDGR OWPD TOTAL MERIT DISMISS 1 NO PROS DISM 2 2 TRIAL ACQUIT CONVICTIONS 10 26 1 37 TOTALS 12 26 2 40 AVG JAIL MOST FREQUENT AVG COMM SRV MOST FREQUENT AVG FINE 1975 1744 2275 MOST FREQUENT 2275 1675 2275 TREAT REHAB O Convictions reduced to Non-Alcohol offenses 481D ONTONAGON Janis M. Burgess 30253 INTOX IMPAIR DEATH INJUR ZEROT CDL MIP ID ENDGR OWPD TOTAL MERIT DISMISS NO PROS DISM TRIAL ACQUIT CONVICTIONS 10 9 19 TOTALS 10 9 19 AVG JAIL 8 1 MOST FREQUENT 2 AVG COMM SRV MOST FREQUENT

MOST FREQUENT 1505 845
TREAT REHAB 7 10

AVG FINE 1270 757

O Convictions reduced to Non-Alcohol offenses

	CONVI	CIION D.	LSPUSIT	rion st	JMMARY	FOR	2020	J		PAG	E 225
510D PAW PA	WA		KA	ATHLEEN	I M BR	ICKLI	ΞΥ				41930
MERIT DISMISS	INTOX	IMPAIR	DEATH	INJUR	ZEROT	CDL	MIP	ID	ENDGR	OWPD	TOTAL
NO PROS DISM											
TRIAL ACQUIT											
CONVICTIONS	1										1
TOTALS	1										1
AVG JAIL	20										
MOST FREQUENT	20										
AVG COMM SRV											
MOST FREQUENT											
AVG FINE	1405										
MOST FREQUENT	1405										
TREAT REHAB 0 Conv		s reduce	ed to 1	Non-Alc	cohol (	offei	nses				
510D PAW PA	WA		M	ICHAEL	T MCK	ΑY					75609
510D PAW PAW PAW MERIT DISMISS		IMPAIR					MIP	ID	ENDGR	OWPD	
MERIT DISMISS							MIP	ID	ENDGR	OWPD	
MERIT DISMISS	INTOX						MIP	ID	ENDGR	OWPD	TOTAL
MERIT DISMISS  NO PROS DISM  TRIAL ACQUIT	INTOX						MIP	ID	ENDGR	OWPD	TOTAL
MERIT DISMISS  NO PROS DISM  TRIAL ACQUIT	INTOX	IMPAIR	DEATH				MIP	ID		OWPD	TOTAL
MERIT DISMISS NO PROS DISM TRIAL ACQUIT CONVICTIONS	INTOX 11 49 60	IMPAIR 72 72	DEATH				MIP	ID	1	OWPD	TOTAL  11  124
MERIT DISMISS  NO PROS DISM  TRIAL ACQUIT  CONVICTIONS  TOTALS	INTOX 11 49 60	IMPAIR 72 72	DEATH  2 2				MIP	ID	1	OWPD	TOTAL  11  124
MERIT DISMISS  NO PROS DISM  TRIAL ACQUIT  CONVICTIONS  TOTALS  AVG JAIL	INTOX 11 49 60	IMPAIR 72 72	2 2 10				MIP	ID	1 1 22	OWPD	TOTAL  11  124
MERIT DISMISS  NO PROS DISM  TRIAL ACQUIT  CONVICTIONS  TOTALS  AVG JAIL  MOST FREQUENT	INTOX 11 49 60	IMPAIR 72 72	2 2 10				MIP	ID	1 1 22	OWPD	TOTAL  11  124
MERIT DISMISS NO PROS DISM TRIAL ACQUIT CONVICTIONS TOTALS AVG JAIL MOST FREQUENT AVG COMM SRV	11 49 60 12	IMPAIR 72 72	2 2 10				MIP	ID	1 1 22	OWPD	TOTAL  11  124
MERIT DISMISS NO PROS DISM TRIAL ACQUIT CONVICTIONS TOTALS AVG JAIL MOST FREQUENT AVG COMM SRV MOST FREQUENT	INTOX  11  49 60 12	72 72 3	DEATH  2 2 10 20				MIP	ID	1 1 22 22	OWPD	TOTAL  11  124

511D PETOSKEY 30026 JAMES N ERHART INTOX IMPAIR DEATH INJUR ZEROT CDL MIP ID ENDGR OWPD TOTAL MERIT DISMISS 3 NO PROS DISM 2 2 TRIAL ACQUIT CONVICTIONS 4 8 12 TOTALS 9 8 1 18 AVG JAIL MOST FREQUENT AVG COMM SRV MOST FREQUENT AVG FINE 1425 MOST FREQUENT 1425 TREAT REHAB O Convictions reduced to Non-Alcohol offenses 511D PETOSKEY 43034 Maria I. Barton INTOX IMPAIR DEATH INJUR ZEROT CDL MIP ID ENDGR OWPD TOTAL MERIT DISMISS NO PROS DISM TRIAL ACQUIT CONVICTIONS 3 1 4 3 TOTALS 1 AVG JAIL 20 MOST FREQUENT 20 AVG COMM SRV 30 MOST FREQUENT 30 AVG FINE 300 300 MOST FREQUENT

TREAT REHAB

O Convictions reduced to Non-Alcohol offenses

CONVICTION DISPOSITION SUMMARY FOR 2020 PAGE 227 514D PLYMOUTH Ronald W. Lowe 33915 INTOX IMPAIR DEATH INJUR ZEROT CDL MIP ID ENDGR OWPD TOTAL MERIT DISMISS NO PROS DISM 3 1 4 TRIAL ACQUIT CONVICTIONS 4 117 2 1 124 7 118 TOTALS 2 1 128 AVG JAIL 3 MOST FREQUENT AVG COMM SRV 5 1 MOST FREQUENT 10 AVG FINE 2125 1107 100 825 MOST FREQUENT 2520 1070 100 825 TREAT REHAB 2 32 O Convictions reduced to Non-Alcohol offenses 514D PLYMOUTH Michael J. Gerou 38777 INTOX IMPAIR DEATH INJUR ZEROT CDL MIP ID ENDGR OWPD TOTAL MERIT DISMISS NO PROS DISM 3 1 4 TRIAL ACQUIT CONVICTIONS 13 114 3 6 136 TOTALS 16 115 3 140 AVG JAIL MOST FREQUENT AVG COMM SRV 14 5 3 MOST FREQUENT 30 AVG FINE 1805 1359 1025 100

TREAT REHAB 10 84 4

MOST FREQUENT 2450 1430 1280

100

O Convictions reduced to Non-Alcohol offenses

514D PLYMO	UTH		Jā	ames Plakas				52722
MERIT DISMISS		IMPAIR	DEATH	INJUR ZEROT	CDL MIP	ID ENDGR	OWPD	TOTAL
NO PROS DISM		3				1		14
TRIAL ACQUIT	10	J				_		± 1
CONVICTIONS	11	109	2		2	1		125
TOTALS		112	2		2	2		139
AVG JAIL			_		_	_		
MOST FREQUENT								
AVG COMM SRV		3				5		
MOST FREQUENT						5		
AVG FINE			765		100			
MOST FREQUENT					100			
TREAT REHAB	7	93	1			1		
0 Con	viction	s reduce	ed to 1	Non-Alcohol o	offenses			
515D PONTI	AC		Sı	ısan M. Moise	eev			27303
515D PONTI	INTOX			usan M. Moise		ID ENDGR	OWPD	
	INTOX					ID ENDGR	OWPD	
MERIT DISMISS	INTOX					ID ENDGR	OWPD	
MERIT DISMISS	INTOX					ID ENDGR	OWPD	
MERIT DISMISS NO PROS DISM TRIAL ACQUIT	INTOX					ID ENDGR	OWPD	TOTAL
MERIT DISMISS NO PROS DISM TRIAL ACQUIT CONVICTIONS	INTOX					ID ENDGR	OWPD	TOTAL
MERIT DISMISS NO PROS DISM TRIAL ACQUIT CONVICTIONS TOTALS	INTOX  1 1					ID ENDGR	OWPD	TOTAL
MERIT DISMISS NO PROS DISM TRIAL ACQUIT CONVICTIONS TOTALS AVG JAIL	INTOX  1 1					ID ENDGR	OWPD	TOTAL
MERIT DISMISS NO PROS DISM TRIAL ACQUIT CONVICTIONS TOTALS AVG JAIL MOST FREQUENT	INTOX  1 1					ID ENDGR	OWPD	TOTAL
MERIT DISMISS NO PROS DISM TRIAL ACQUIT CONVICTIONS TOTALS AVG JAIL MOST FREQUENT AVG COMM SRV	INTOX  1 1					ID ENDGR	OWPD	TOTAL
MERIT DISMISS NO PROS DISM TRIAL ACQUIT CONVICTIONS TOTALS AVG JAIL MOST FREQUENT AVG COMM SRV MOST FREQUENT	INTOX  1 1					ID ENDGR	OWPD	TOTAL

515D PONTIAC Cynthia Thomas Walker 35304

INTOX IMPAIR DEATH INJUR ZEROT CDL MIP ID ENDGR OWPD TOTAL

MERIT DISMISS

NO PROS DISM

TRIAL ACQUIT

CONVICTIONS 15 1 16

TOTALS 15 1 16

AVG JAIL 1

MOST FREQUENT

AVG COMM SRV

MOST FREQUENT

AVG FINE 930

MOST FREQUENT 865

TREAT REHAB

O Convictions reduced to Non-Alcohol offenses

515D PONTIAC Michael C. Martinez 44500

INTOX IMPAIR DEATH INJUR ZEROT CDL MIP ID ENDGR OWPD TOTAL MERIT DISMISS

NO PROS DISM
TRIAL ACQUIT

CONVICTIONS 21 2 23

TOTALS 21 2 23

AVG JAIL

MOST FREQUENT

AVG COMM SRV

MOST FREQUENT

AVG FINE 857

MOST FREQUENT 1935

TREAT REHAB

515D PONTIAC RONDA M FOWIKES 52855 INTOX IMPAIR DEATH INJUR ZEROT CDL MIP ID ENDGR OWPD TOTAL MERIT DISMISS NO PROS DISM TRIAL ACQUIT CONVICTIONS 30 2 1 1 34 TOTALS 30 2 1 1 34 AVG JAIL 12 MOST FREQUENT 12 AVG COMM SRV MOST FREQUENT AVG FINE 748 170 470 MOST FREQUENT 905 170 470 TREAT REHAB O Convictions reduced to Non-Alcohol offenses 516D PORT HURON 12358 William A. Crouchman INTOX IMPAIR DEATH INJUR ZEROT CDL MIP ID ENDGR OWPD TOTAL MERIT DISMISS NO PROS DISM TRIAL ACQUIT CONVICTIONS 1 1 TOTALS 1 1 AVG JAIL MOST FREQUENT AVG COMM SRV MOST FREQUENT AVG FINE

TREAT REHAB

MOST FREQUENT

O Convictions reduced to Non-Alcohol offenses

516D PORT HURON Russell F. Ethridge 32931

INTOX IMPAIR DEATH INJUR ZEROT CDL MIP ID ENDGR OWPD TOTAL

MERIT DISMISS

NO PROS DISM

TRIAL ACQUIT

CONVICTIONS 1 2 3

TOTALS 1 2 3

AVG JAIL

MOST FREQUENT

AVG COMM SRV

MOST FREQUENT

AVG FINE 865

MOST FREQUENT 865

TREAT REHAB

O Convictions reduced to Non-Alcohol offenses

516D PORT HURON Cynthia S. Platzer 33811

INTOX IMPAIR DEATH INJUR ZEROT CDL MIP ID ENDGR OWPD TOTAL

MERIT DISMISS

NO PROS DISM

TRIAL ACQUIT

CONVICTIONS

TOTALS

AVG JAIL

MOST FREQUENT

AVG COMM SRV

MOST FREQUENT

AVG FINE 835

MOST FREQUENT 835

TREAT REHAB

516D PORT HURON MICHAEL L HULEWICZ 47897

INTOX IMPAIR DEATH INJUR ZEROT CDL MIP ID ENDGR OWPD TOTAL

MERIT DISMISS

NO PROS DISM

TRIAL ACQUIT

CONVICTIONS 10 10 20

TOTALS 10 10 20

AVG JAIL 60

MOST FREQUENT

AVG COMM SRV

MOST FREQUENT

AVG FINE 1001 742

MOST FREQUENT 1385 700

TREAT REHAB

O Convictions reduced to Non-Alcohol offenses

516D PORT HURON John D. Monaghan 57387

INTOX IMPAIR DEATH INJUR ZEROT CDL MIP ID ENDGR OWPD TOTAL

MERIT DISMISS

NO PROS DISM

TRIAL ACQUIT

CONVICTIONS 72 37 109

TOTALS 72 37 109

AVG JAIL 2

MOST FREQUENT

AVG COMM SRV

MOST FREQUENT

AVG FINE 707 483

MOST FREQUENT 650 450

TREAT REHAB

540D REDFORD TWP Karen Khalil Bouzas 41981 INTOX IMPAIR DEATH INJUR ZEROT CDL MIP ID ENDGR OWPD TOTAL MERIT DISMISS NO PROS DISM 1 1 TRIAL ACQUIT CONVICTIONS 8 24 32 9 24 TOTALS 33 AVG JAIL 2 2 MOST FREQUENT 5 1 AVG COMM SRV 2 3 MOST FREQUENT 5 AVG FINE 1922 1452 MOST FREQUENT 1845 1505 TREAT REHAB 5 20 O Convictions reduced to Non-Alcohol offenses 541D REED CITY PETER JAKLEVIC 49075 INTOX IMPAIR DEATH INJUR ZEROT CDL MIP ID ENDGR OWPD TOTAL MERIT DISMISS NO PROS DISM 2 2 4 TRIAL ACQUIT CONVICTIONS 12 22 34 TOTALS 14 22 2 38 AVG JAIL 17 8 MOST FREQUENT 30 1 AVG COMM SRV 2 MOST FREQUENT 6 AVG FINE 1191 920 MOST FREQUENT 1655 965 TREAT REHAB 9 21 O Convictions reduced to Non-Alcohol offenses

541D REED CITY KIMBERLY L BOOHER 52670

INTOX IMPAIR DEATH INJUR ZEROT CDL MIP ID ENDGR OWPD TOTAL

MERIT DISMISS

NO PROS DISM

TRIAL ACQUIT

CONVICTIONS 2 2

TOTALS

AVG JAIL 5

MOST FREQUENT 7

AVG COMM SRV 5

MOST FREQUENT 6

AVG FINE 987

MOST FREQUENT 1085

TREAT REHAB

O Convictions reduced to Non-Alcohol offenses

542D RIVER ROUGE Raymond A. Charron 11806

INTOX IMPAIR DEATH INJUR ZEROT CDL MIP ID ENDGR OWPD TOTAL

MERIT DISMISS

NO PROS DISM

TRIAL ACQUIT

CONVICTIONS

TOTALS

AVG JAIL

MOST FREQUENT

AVG COMM SRV

MOST FREQUENT

AVG FINE 350

350 MOST FREQUENT

TREAT REHAB

544D ROCHE	STER		Ná	ancy Tolwin Carniak			37601
MERIT DISMISS		IMPAIR	DEATH	INJUR ZEROT CDL MIP	ID ENDGR	OWPD	TOTAL
NO PROS DISM							
TRIAL ACQUIT							
CONVICTIONS	56	55	2	4	3		120
TOTALS	56	55	2	5	3		121
AVG JAIL	26				63		
MOST FREQ					180		
AVG COMM SRV	5	9	10		3		
MOST FREQUENT		10	10				
AVG FINE	2052	1586	1277	310	1783		
MOST FREQUENT	1980	1540	1290	210	3145		
TREAT REHAB 0 Con			2 ed to 1	Non-Alcohol offenses	2		
544D ROCHE	STER		Jı	ılie A. Nicholson			40515
544D ROCHE	INTOX			ulie A. Nicholson INJUR ZEROT CDL MIP	ID ENDGR	OWPD	
	INTOX				ID ENDGR	OWPD	
MERIT DISMISS	INTOX				ID ENDGR	OWPD	
MERIT DISMISS	INTOX	IMPAIR	DEATH		ID ENDGR	OWPD	TOTAL
MERIT DISMISS NO PROS DISM TRIAL ACQUIT	INTOX	IMPAIR	DEATH	INJUR ZEROT CDL MIP	1		TOTAL
MERIT DISMISS  NO PROS DISM  TRIAL ACQUIT  CONVICTIONS	INTOX	IMPAIR  35  35	DEATH	INJUR ZEROT CDL MIP	1	4	TOTAL
MERIT DISMISS  NO PROS DISM  TRIAL ACQUIT  CONVICTIONS  TOTALS	1NTOX 43 43 12	IMPAIR  35  35	DEATH	INJUR ZEROT CDL MIP	1	4	TOTAL
MERIT DISMISS NO PROS DISM TRIAL ACQUIT CONVICTIONS TOTALS AVG JAIL	43 43 12	35 35 5	DEATH	INJUR ZEROT CDL MIP	1	4	TOTAL
MERIT DISMISS NO PROS DISM TRIAL ACQUIT CONVICTIONS TOTALS AVG JAIL MOST FREQUENT	1NTOX 43 43 12	35 35 5	DEATH  2 2	INJUR ZEROT CDL MIP	1	4 4 121	TOTAL
MERIT DISMISS NO PROS DISM TRIAL ACQUIT CONVICTIONS TOTALS AVG JAIL MOST FREQUENT AVG COMM SRV	1NTOX 43 43 12	35 35 5	DEATH  2 2 2	INJUR ZEROT CDL MIP  4 4	1 1 12	4 4 121 2	TOTAL
MERIT DISMISS NO PROS DISM TRIAL ACQUIT CONVICTIONS TOTALS AVG JAIL MOST FREQUENT AVG COMM SRV MOST FREQUENT	1NTOX 43 43 12 5	35 35 5 7 8	DEATH  2 2 2 3 6 762	INJUR ZEROT CDL MIP  4 4 4	1 1 12 12	4 4 121 2	TOTAL

544D ROCHE	STER		Li	isa L.	Asado	orian	n				42708
MERIT DISMISS		IMPAIR	DEATH	INJUR	ZEROT	CDL	MIP	ID	ENDGR	OWPD	TOTAL
		1									4
NO PROS DISM	3	1									4
TRIAL ACQUIT											
CONVICTIONS	46	48				4			2		100
TOTALS	49	49				4			2		104
AVG JAIL	4	4							5		
MOST FREQUENT									10		
AVG COMM SRV	7	10				2			8		
MOST FREQUENT		10							10		
AVG FINE	2074	1692			:	388			2405		
MOST FREQUENT	1740	1540			:	210			2895		
TREAT REHAB 0 Con			-d +- 1	الا مدا	1 1	1 offer	0000		1		
0 0011	VICCIOI	is reduce	ea to i	NOII-AT	conor	JITEI	1562				
546D ROGER							.1565				43034
	S CITY		Mā	aria I	. Barto	on		ID	ENDGR	OWPD	
546D ROGER	S CITY INTOX	IMPAIR	Mā	aria I	. Barto	on		ID	ENDGR	OWPD	
546D ROGER	S CITY INTOX	IMPAIR	Mā	aria I	. Barto	on		ID	ENDGR	OWPD	TOTAL
546D ROGER MERIT DISMISS NO PROS DISM	S CITY INTOX	IMPAIR 2	Mā	aria I	. Barto	on		ID	ENDGR	OWPD	TOTAL
546D ROGER  MERIT DISMISS  NO PROS DISM  TRIAL ACQUIT	S CITY INTOX	IMPAIR 2	Ma DEATH	aria I	. Barto	on CDL		ID		OWPD	TOTAL
546D ROGER  MERIT DISMISS  NO PROS DISM  TRIAL ACQUIT  CONVICTIONS	S CITY INTOX 3	IMPAIR 2 10	Ma DEATH	aria I	. Barto	on CDL		ID	1	OWPD	TOTAL 5
546D ROGER  MERIT DISMISS  NO PROS DISM  TRIAL ACQUIT  CONVICTIONS  TOTALS	S CITY INTOX  3  15  18  88	Z IMPAIR  2  10  12	Ma DEATH 1	aria I	. Barto	on CDL		ID	1	OWPD	TOTAL 5
546D ROGER  MERIT DISMISS  NO PROS DISM  TRIAL ACQUIT  CONVICTIONS  TOTALS  AVG JAIL	S CITY INTOX  3  15  18  88	2 10 12 17	Ma DEATH  1 1	aria I	. Barto	on CDL		ID	1 1 20	OWPD	TOTAL 5
546D ROGER  MERIT DISMISS  NO PROS DISM  TRIAL ACQUIT  CONVICTIONS  TOTALS  AVG JAIL  MOST FREQUENT	S CITY INTOX 3 15 18 88 93	2 10 12 17 1	Ma DEATH  1 1	aria I	. Barto	on CDL		ID	1 1 20	OWPD	TOTAL 5
546D ROGER  MERIT DISMISS  NO PROS DISM  TRIAL ACQUIT  CONVICTIONS  TOTALS  AVG JAIL  MOST FREQUENT  AVG COMM SRV	S CITY INTOX 3 15 18 88 93	2 10 12 17 1	Ma DEATH  1 1	aria I	. Barto	on CDL	MIP	ID	1 1 20	OWPD	TOTAL 5
MERIT DISMISS  NO PROS DISM  TRIAL ACQUIT  CONVICTIONS  TOTALS  AVG JAIL  MOST FREQUENT  AVG COMM SRV  MOST FREQUENT	S CITY INTOX 3 15 18 88 93	2 10 12 17 1 5 1050	MaDEATH  1 1 1	aria I	. Barto	on CDL 1 1	MIP	ID	1 1 20 20	OWPD	TOTAL 5

TREAT REHAB

0 Convictions reduced to Non-Alcohol offenses

CONVICTION DISPOSITION SUMMARY FOR 2020 PAGE 237 547D ROMEO Denis R. LeDuc 16495 INTOX IMPAIR DEATH INJUR ZEROT CDL MIP ID ENDGR OWPD TOTAL MERIT DISMISS 1 9 NO PROS DISM 8 TRIAL ACQUIT CONVICTIONS 29 60 1 2 92 TOTALS 37 60 1 1 101 AVG JAIL 3 MOST FREQUENT AVG COMM SRV MOST FREQUENT

AVG FINE 1229 1048 100

MOST FREQUENT 1575 1075 200

TREAT REHAB 24 56

O Convictions reduced to Non-Alcohol offenses

26847 548D ROMULUS Terrence P. Bronson

INTOX IMPAIR DEATH INJUR ZEROT CDL MIP ID ENDGR OWPD TOTAL

MERIT DISMISS

NO PROS DISM TRIAL ACQUIT

CONVICTIONS 2 2

TOTALS 2

AVG JAIL

MOST FREQUENT

AVG COMM SRV

MOST FREQUENT

AVG FINE

MOST FREQUENT

TREAT REHAB

548D ROMULUS David M. Parrott 38424

INTOX IMPAIR DEATH INJUR ZEROT CDL MIP ID ENDGR OWPD TOTAL

MERIT DISMISS

NO PROS DISM

TRIAL ACQUIT

CONVICTIONS 3 4 7

TOTALS 3 4 7

AVG JAIL

MOST FREQUENT

AVG COMM SRV 6

MOST FREQUENT 12

AVG FINE 1613 1771

MOST FREQUENT 1645 1875

TREAT REHAB

O Convictions reduced to Non-Alcohol offenses

548D ROMULUS Brian A. Oakley 40682

INTOX IMPAIR DEATH INJUR ZEROT CDL MIP ID ENDGR OWPD TOTAL MERIT DISMISS

NO PROS DISM 2

TRIAL ACQUIT 1

CONVICTIONS 10 38 48

TOTALS 13 38 51

AVG JAIL

MOST FREQUENT

AVG COMM SRV 2 3

MOST FREQUENT

AVG FINE 979 1338

MOST FREQUENT 1525 1525

TREAT REHAB 11

548D ROMULUS Tina Brooks Green 41649 INTOX IMPAIR DEATH INJUR ZEROT CDL MIP ID ENDGR OWPD TOTAL MERIT DISMISS 1 1 NO PROS DISM 2 1 4 1 TRIAL ACQUIT CONVICTIONS 9 54 63 TOTALS 11 55 2 1 69 AVG JAIL MOST FREQUENT AVG COMM SRV 4 6 MOST FREQUENT 8 AVG FINE 1517 1389 MOST FREQUENT 1805 1350 TREAT REHAB 1 23 O Convictions reduced to Non-Alcohol offenses 549D ROSCOMMON Richard E. Noble 37857 INTOX IMPAIR DEATH INJUR ZEROT CDL MIP ID ENDGR OWPD TOTAL MERIT DISMISS NO PROS DISM 6 1 2 9 TRIAL ACQUIT CONVICTIONS 24 52 2 1 79 TOTALS 30 53 2 2 1 88 AVG JAIL 39 41 8 MOST FREQUENT 31 31 17 AVG COMM SRV MOST FREQUENT AVG FINE 1614 1557 1262 MOST FREQUENT 1430 1430 1590 TREAT REHAB 22 50 O Convictions reduced to Non-Alcohol offenses

550D ROSEVILLE Herman C. Campbell 11549

INTOX IMPAIR DEATH INJUR ZEROT CDL MIP ID ENDGR OWPD TOTAL

MERIT DISMISS

NO PROS DISM

TRIAL ACQUIT

CONVICTIONS 1 1

TOTALS 1

AVG JAIL

MOST FREQUENT

AVG COMM SRV

MOST FREQUENT

AVG FINE 625

MOST FREQUENT 625

TREAT REHAB

O Convictions reduced to Non-Alcohol offenses

550D ROSEVILLE Matthew R. Rumora 24361

INTOX IMPAIR DEATH INJUR ZEROT CDL MIP ID ENDGR OWPD TOTAL MERIT DISMISS 1  $\ensuremath{\mathsf{1}}$ 

NO PROS DISM

TRIAL ACQUIT

CONVICTIONS 1 1

TOTALS 1 1 2

AVG JAIL

MOST FREQUENT

AVG COMM SRV

MOST FREQUENT

AVG FINE

MOST FREQUENT

TREAT REHAB

550D ROSEVILLE Joseph F. Boedeker 33122

INTOX IMPAIR DEATH INJUR ZEROT CDL MIP ID ENDGR OWPD TOTAL

MERIT DISMISS 1

NO PROS DISM

TRIAL ACQUIT

CONVICTIONS 9 13 1 23

TOTALS 10 13 1 24

AVG JAIL

MOST FREQUENT

AVG COMM SRV

MOST FREQUENT

AVG FINE 472 681

MOST FREQUENT 750

TREAT REHAB 1 6

O Convictions reduced to Non-Alcohol offenses

551D ROYAL OAK William J. Richards 19417

INTOX IMPAIR DEATH INJUR ZEROT CDL MIP ID ENDGR OWPD TOTAL

MERIT DISMISS

NO PROS DISM

TRIAL ACQUIT

CONVICTIONS 3

TOTALS 3

AVG JAIL

MOST FREQUENT

AVG COMM SRV

MOST FREQUENT

AVG FINE

MOST FREQUENT

TREAT REHAB

551D ROYAL	OAK		Já	ames L. Witt	enberg				62323
MERIT DISMISS		IMPAIR	DEATH	INJUR ZEROT	CDL MI	IP ID	ENDGR	OWPD	TOTAL
NO PROS DISM									1
TRIAL ACQUIT	1								1
CONVICTIONS	47	63	1		2				113
TOTALS			1		2				114
AVG JAIL		1	_		22				
MOST FRE					45				
AVG COMM SRV	9	6			1				
MOST FREQUENT	13	5			3				
AVG FINE					797				
MOST FREQUENT	2275	1235		1	185				
TREAT REHAB 3 Con		43 s reduce	ed to 1	Non-Alcohol	1 offense	es			
551D ROYAL	OAK		DI	EREK W MEINE	CKE				62510
551D ROYAL MERIT DISMISS	INTOX			EREK W MEINE		IP ID	ENDGR	OWPD	
	INTOX					IP ID	ENDGR	OWPD	
MERIT DISMISS	INTOX					IP ID	ENDGR	OWPD	TOTAL
MERIT DISMISS	INTOX	IMPAIR				IP ID	ENDGR	OWPD	TOTAL
MERIT DISMISS  NO PROS DISM  TRIAL ACQUIT	INTOX	IMPAIR	DEATH		CDL MI	IP ID	ENDGR	OWPD	TOTAL
MERIT DISMISS  NO PROS DISM  TRIAL ACQUIT  CONVICTIONS	INTOX 1 33	IMPAIR	DEATH		CDL MI	IP ID	ENDGR	OWPD	TOTAL 1 94
MERIT DISMISS  NO PROS DISM  TRIAL ACQUIT  CONVICTIONS  TOTALS	1 33 34	IMPAIR	DEATH		CDL MI	IP ID	ENDGR	OWPD	TOTAL 1 94
MERIT DISMISS  NO PROS DISM  TRIAL ACQUIT  CONVICTIONS  TOTALS  AVG JAIL	1 33 34	IMPAIR	DEATH		CDL MI	IP ID	ENDGR	OWPD	TOTAL 1 94
MERIT DISMISS  NO PROS DISM  TRIAL ACQUIT  CONVICTIONS  TOTALS  AVG JAIL  MOST FREQUENT	1 33 34 7	IMPAIR 58 58	DEATH		CDL MI	IP ID	ENDGR	OWPD	TOTAL 1 94
MERIT DISMISS  NO PROS DISM  TRIAL ACQUIT  CONVICTIONS  TOTALS  AVG JAIL  MOST FREQUENT  AVG COMM SRV	INTOX  1  33  34  7  9  13	58 58 7	DEATH	INJUR ZEROT	2 2 5	IP ID	ENDGR	OWPD	TOTAL 1 94
MERIT DISMISS NO PROS DISM TRIAL ACQUIT CONVICTIONS TOTALS AVG JAIL MOST FREQUENT AVG COMM SRV MOST FREQUENT	INTOX  1  33  34  7  9  13  1975	58 58 7 10	DEATH	INJUR ZEROT	2 2 5 5 5	IP ID	ENDGR	OWPD	TOTAL 1 94

580D SAGINAW Mark Randall Jurrens 27637 INTOX IMPAIR DEATH INJUR ZEROT CDL MIP ID ENDGR OWPD TOTAL MERIT DISMISS NO PROS DISM 2 2 TRIAL ACQUIT CONVICTIONS 24 37 61 TOTALS 26 37 63 AVG JAIL 87 83 MOST FREQUENT 93 92 AVG COMM SRV MOST FREQUENT AVG FINE 1031 1028 MOST FREQUENT 925 925 TREAT REHAB 2 Convictions reduced to Non-Alcohol offenses Terry L. Clark 580D SAGINAW 32605 INTOX IMPAIR DEATH INJUR ZEROT CDL MIP ID ENDGR OWPD TOTAL MERIT DISMISS NO PROS DISM 4 4 TRIAL ACQUIT CONVICTIONS 23 42 65 TOTALS 27 42 69 AVG JAIL 99 79 MOST FREQUENT 60 60 AVG COMM SRV MOST FREQUENT AVG FINE 978 904 MOST FREQUENT 925 925

TREAT REHAB 12 17

	00.		· DIDIC	7511101	N SUMML		2 010			PAG	Ŀ ∠44
580D SAGIN	AW		DA	AVID D	HOFFM	AN					42025
MERIT DISMISS		IMPAIR	DEATH	INJUR	ZEROT	CDL	MIP	ID	ENDGR	OWPD	TOTAL
NO PROS DISM	2										2
TRIAL ACQUIT											
CONVICTIONS	20	41									61
TOTALS	22	41									63
AVG JAIL	121	91									
MOST FREQUENT	92	92									
AVG COMM SRV											
MOST FREQUENT											
AVG FINE	1038	828									
MOST FREQUENT	1085	775									
TREAT REHAB 3 Con			ed to N	Jon-Ala	cohol (	offei	nses				
				.011 111.	01101						
580D SAGIN	AW				r. Fra						45016
580D SAGIN	INTOX	IMPAIR	Al	lfred '	Γ. Fra:	nk		ID	ENDGR	OWPD	
	INTOX		Al	lfred '	Γ. Fra:	nk		ID	ENDGR	OWPD	
MERIT DISMISS	INTOX		Al	lfred '	Γ. Fra:	nk		ID	ENDGR	OWPD	TOTAL
MERIT DISMISS	INTOX	IMPAIR	Al	lfred '	Γ. Fra:	nk		ID	ENDGR	OWPD	TOTAL
MERIT DISMISS NO PROS DISM TRIAL ACQUIT	INTOX	IMPAIR	A]	lfred '	Γ. Fra:	nk CDL		ID	ENDGR	OWPD	TOTAL 1
MERIT DISMISS NO PROS DISM TRIAL ACQUIT CONVICTIONS	1 23	IMPAIR	Aldeath	lfred '	Γ. Fra:	nk CDL 2		ID	ENDGR	OWPD	TOTAL  1  60
MERIT DISMISS NO PROS DISM TRIAL ACQUIT CONVICTIONS TOTALS	1 23 24 102	IMPAIR  34  34	Aldeath	lfred '	Γ. Fra:	nk CDL 2		ID	ENDGR	OWPD	TOTAL  1  60
MERIT DISMISS NO PROS DISM TRIAL ACQUIT CONVICTIONS TOTALS AVG JAIL	1 23 24 102	IMPAIR  34  34  93	Aldeath	lfred '	Γ. Fra:	nk CDL 2		ID	ENDGR	OWPD	TOTAL  1  60
MERIT DISMISS NO PROS DISM TRIAL ACQUIT CONVICTIONS TOTALS AVG JAIL MOST FREQUENT	1 23 24 102	IMPAIR  34  34  93	Aldeath	lfred '	Γ. Fra:	nk CDL 2		ID	ENDGR	OWPD	TOTAL  1  60
MERIT DISMISS NO PROS DISM TRIAL ACQUIT CONVICTIONS TOTALS AVG JAIL MOST FREQUENT AVG COMM SRV	1 23 24 102 92	IMPAIR  34  34  93	Aldeath	lfred '	Γ. Fra:	nk CDL 2		ID	ENDGR	OWPD	TOTAL  1  60
MERIT DISMISS NO PROS DISM TRIAL ACQUIT CONVICTIONS TOTALS AVG JAIL MOST FREQUENT AVG COMM SRV MOST FREQUENT	1 23 24 102 92 1039	34 34 93 92	Aldeath	lfred '	Γ. Fra:	nk CDL 2 2		ID	ENDGR	OWPD	TOTAL  1  60

581D SANDUSKY Fred L. Borchard 11003 INTOX IMPAIR DEATH INJUR ZEROT CDL MIP ID ENDGR OWPD TOTAL MERIT DISMISS NO PROS DISM 2 2 TRIAL ACQUIT CONVICTIONS 3 4 7 TOTALS 5 4 9 AVG JAIL MOST FREQUENT AVG COMM SRV MOST FREQUENT AVG FINE 1450 1268 MOST FREQUENT 1495 1255 TREAT REHAB 2 7 O Convictions reduced to Non-Alcohol offenses 581D SANDUSKY James A. Marcus 17078 INTOX IMPAIR DEATH INJUR ZEROT CDL MIP ID ENDGR OWPD TOTAL MERIT DISMISS NO PROS DISM 1 1 TRIAL ACQUIT CONVICTIONS 1 4 6 1 TOTALS 1 4 2 AVG JAIL MOST FREQUENT AVG COMM SRV MOST FREQUENT AVG FINE 1405 1255

TREAT REHAB 1 4
0 Convictions reduced to Non-Alcohol offenses

MOST FREQUENT 1405 1255

581D SANDUSKY Donald A. Teeple 24452 INTOX IMPAIR DEATH INJUR ZEROT CDL MIP ID ENDGR OWPD TOTAL MERIT DISMISS NO PROS DISM 1 1 TRIAL ACQUIT CONVICTIONS 2 TOTALS 1 2 3 AVG JAIL MOST FREQUENT AVG COMM SRV MOST FREQUENT AVG FINE 1255 1255 MOST FREQUENT 1255 1255 TREAT REHAB O Convictions reduced to Non-Alcohol offenses 581D SANDUSKY Gregory S. Ross 31377 INTOX IMPAIR DEATH INJUR ZEROT CDL MIP ID ENDGR OWPD TOTAL MERIT DISMISS NO PROS DISM 2 1 3 TRIAL ACQUIT CONVICTIONS 15 38 53 TOTALS 17 39 57 1 AVG JAIL MOST FREQUENT AVG COMM SRV MOST FREQUENT AVG FINE 1343 1280 1165 MOST FREQUENT 1405 1165 1165 TREAT REHAB 8 13 O Convictions reduced to Non-Alcohol offenses

582D SAULT STE MARIE Harold A. Johnson Jr 15526

INTOX IMPAIR DEATH INJUR ZEROT CDL MIP ID ENDGR OWPD TOTAL

MERIT DISMISS

NO PROS DISM 1

TRIAL ACQUIT

CONVICTIONS 2 1 3

TOTALS 1 2 1 4

AVG JAIL

MOST FREQUENT

AVG COMM SRV

MOST FREQUENT

AVG FINE 750 455

MOST FREQUENT 750 455

TREAT REHAB

O Convictions reduced to Non-Alcohol offenses

582D SAULT STE MARIE Beth A. Gibson 45659

INTOX IMPAIR DEATH INJUR ZEROT CDL MIP ID ENDGR OWPD TOTAL

MERIT DISMISS

NO PROS DISM

TRIAL ACQUIT

CONVICTIONS 1 1

TOTALS 1 1

AVG JAIL

MOST FREQUENT

AVG COMM SRV

MOST FREQUENT

AVG FINE 1250

MOST FREQUENT 1250

TREAT REHAB

							000				_
500-		CTION D					2020	)		PAG	E 248
582D SAULT	STE MA	RIE	EI	RIC BLU	JBAUGH						55427
MERIT DISMISS	INTOX	IMPAIR	DEATH	INJUR	ZEROT	CDL	MIP	ID	ENDGR	OWPD	TOTAL
NO PROS DISM	3								1		4
TRIAL ACQUIT											
CONVICTIONS	76	44	1			1					122
TOTALS	79	44	1			1			1		126
AVG JAIL	5	1									
MOST FREQUENT											
AVG COMM SRV	12	10	10			5					
MOST FREQUENT	10	10	10			5					
AVG FINE	934	810	655			355					
MOST FREQUENT	1220	750	655			355					
TREAT REHAB 0 Conv	viction	s reduce	ed to 1	Non-Alo	cohol	offe	nses				
582D SAULT	STE MA	RIE	JA	AMES P	LAMBR	OS					62099
MERIT DISMISS	INTOX	IMPAIR	DEATH	INJUR	ZEROT	CDL	MIP	ID	ENDGR	OWPD	TOTAL
NO PROS DISM											
TRIAL ACQUIT											
CONVICTIONS	1										1
TOTALS	1										1
AVG JAIL											
MOST FREQUENT											
AVG COMM SRV											
MOST FREQUENT											
AVG FINE	128										

TREAT REHAB

MOST FREQUENT 128

O Convictions reduced to Non-Alcohol offenses

	CONVI	CTION D	ISPOSI'	TION SU	JMMARY	FOR	202	0		PAG	E 249
583D SOUTH	HAVEN		A	rthur E	H. Cla	rke,	III				29110
MERIT DISMISS		IMPAIR	DEATH	INJUR	ZEROT	CDL	MIP	ID	ENDGR	OWPD	TOTAL
NO PROS DISM	11										11
TRIAL ACQUIT											
CONVICTIONS	36	47	1						1		85
TOTALS	47	47	1						1		96
AVG JAIL	8	2									
MOST FREQUENT			1								
AVG COMM SRV									4		
MOST FREQUENT									4		
AVG FINE	1042	751	625						850		
MOST FREQUENT	825	725	725						850		
TREAT REHAB 0 Con		20 s reduce	ed to 1	Non-Alo	cohol (	offer	nses				
584D SOUTH	FIELD		W	illiam	J. Rio	char	ds				19417
MERIT DISMISS		IMPAIR 1	DEATH	INJUR	ZEROT	CDL	MIP	ID	ENDGR	OWPD	TOTAL
NO PROS DISM	1										1
TRIAL ACQUIT											
CONVICTIONS		1									1
TOTALS	1	2									3
AVG JAIL											
MOST FREQUENT											
AVG COMM SRV		5									
MOST FREQUENT		5									
AVG FINE	-	1045									
MOST FREQUENT	-	1045									
TREAT REHAB											

584D SOUTHFIELD James Brady 30534

INTOX IMPAIR DEATH INJUR ZEROT CDL MIP ID ENDGR OWPD TOTAL

MERIT DISMISS

NO PROS DISM

TRIAL ACQUIT

CONVICTIONS 1 1

TOTALS 1

AVG JAIL

MOST FREQUENT

AVG COMM SRV

MOST FREQUENT

AVG FINE

MOST FREQUENT

TREAT REHAB

O Convictions reduced to Non-Alcohol offenses

584D SOUTHFIELD Shelia R. Johnson 37145

INTOX IMPAIR DEATH INJUR ZEROT CDL MIP ID ENDGR OWPD TOTAL MERIT DISMISS

NO PROS DISM 3

TRIAL ACQUIT

CONVICTIONS 20 19 1 40

TOTALS 23 19 1 43

AVG JAIL 1 4

MOST FREQUENT

AVG COMM SRV 5 6 5

MOST FREQUENT 10 10 5

AVG FINE 1861 1368 750

MOST FREQUENT 1985 1355 750

TREAT REHAB

584D SOUTHFIELD CYNTHIA MEAGHER ARVANT 53690

INTOX IMPAIR DEATH INJUR ZEROT CDL MIP ID ENDGR OWPD TOTAL

MERIT DISMISS

NO PROS DISM 4

TRIAL ACQUIT

CONVICTIONS 26 10 36

TOTALS 30 10 40

AVG JAIL 1

MOST FREQUENT

AVG COMM SRV 3 3

MOST FREQUENT 3 3

AVG FINE 1226 911

MOST FREQUENT 1195 735

TREAT REHAB

O Convictions reduced to Non-Alcohol offenses

584D SOUTHFIELD DEBRA NANCE 58238

INTOX IMPAIR DEATH INJUR ZEROT CDL MIP ID ENDGR OWPD TOTAL

MERIT DISMISS
NO PROS DISM 2 2

TRIAL ACQUIT

CONVICTIONS 11 9 1 21

TOTALS 13 9 1 23

AVG JAIL 3 16

MOST FREQUENT

AVG COMM SRV 3

MOST FREQUENT

AVG FINE 1260 1080

MOST FREQUENT 1435 1405

TREAT REHAB

585D SOUTHG	SATE		J	ames A.	Kand	revas	5				15674
MERIT DISMISS	INTOX	IMPAIR	DEATH	INJUR	ZEROT	CDL	MIP	ID	ENDGR	OWPD	TOTAL
NO PROS DISM	3									2	5
TRIAL ACQUIT											
CONVICTIONS	10	67	2							2	81
TOTALS	13	67	2							4	86
AVG JAIL		1									
MOST FREQUENT											
AVG COMM SRV	8	13	7							10	
MOST FREQUENT	10	10	10							10	
AVG FINE	1402	1237	1295							1240	
MOST FREQUENT	1290	1240	1300							1240	
TREAT REHAB 1 Conv		49 s reduce	ed to 1	Non-Alc	cohol	offer	nses			1	
587D ST CLA	AIR SHO	RES	М	ark A.	Frata	rcanç	geli				47117
587D ST CLA	INTOX	RES								OWPD	47117 TOTAL 16
	INTOX 16									OWPD	TOTAL
MERIT DISMISS	INTOX 16									OWPD	TOTAL 16
MERIT DISMISS	INTOX 16 16									OWPD	TOTAL 16
MERIT DISMISS  NO PROS DISM  TRIAL ACQUIT	INTOX 16 16	IMPAIR								OWPD	TOTAL 16 16
MERIT DISMISS  NO PROS DISM  TRIAL ACQUIT  CONVICTIONS	INTOX 16 16	IMPAIR 35								OWPD	TOTAL 16 16
MERIT DISMISS  NO PROS DISM  TRIAL ACQUIT  CONVICTIONS  TOTALS	INTOX 16 16	IMPAIR 35								OWPD	TOTAL 16 16
MERIT DISMISS  NO PROS DISM  TRIAL ACQUIT  CONVICTIONS  TOTALS  AVG JAIL	INTOX 16 16	IMPAIR 35								OWPD	TOTAL 16 16
MERIT DISMISS  NO PROS DISM  TRIAL ACQUIT  CONVICTIONS  TOTALS  AVG JAIL  MOST FREQUENT	INTOX 16 16	IMPAIR 35								OWPD	TOTAL 16 16
MERIT DISMISS  NO PROS DISM  TRIAL ACQUIT  CONVICTIONS  TOTALS  AVG JAIL  MOST FREQUENT  AVG COMM SRV	INTOX 16 16	IMPAIR 35								OWPD	TOTAL 16 16
MERIT DISMISS  NO PROS DISM  TRIAL ACQUIT  CONVICTIONS  TOTALS  AVG JAIL  MOST FREQUENT  AVG COMM SRV  MOST FREQUENT	INTOX 16 16 4 36	IMPAIR 35 35								OWPD	TOTAL 16 16

587D ST CLAIR SHORES Joseph Craigen Oster 47294

INTOX IMPAIR DEATH INJUR ZEROT CDL MIP ID ENDGR OWPD TOTAL

MERIT DISMISS 1 1

NO PROS DISM 36 4 1 41

TRIAL ACQUIT

CONVICTIONS 11 45 1 57

TOTALS 48 49 1 1 99

AVG JAIL 9

MOST FREQUENT

AVG COMM SRV

MOST FREQUENT

AVG FINE 829 1311 225

MOST FREQUENT 1105 1205 225

TREAT REHAB 10

O Convictions reduced to Non-Alcohol offenses

587D ST CLAIR SHORES Sebastian Lucido 54825

INTOX IMPAIR DEATH INJUR ZEROT CDL MIP ID ENDGR OWPD TOTAL

MERIT DISMISS

NO PROS DISM

TRIAL ACQUIT

CONVICTIONS 1 1

TOTALS 1 1

AVG JAIL

MOST FREQUENT

AVG COMM SRV

MOST FREQUENT

AVG FINE 2170

MOST FREQUENT 2170

TREAT REHAB

588D ST IGNACE Beth A. Gibson 45659

INTOX IMPAIR DEATH INJUR ZEROT CDL MIP ID ENDGR OWPD TOTAL

MERIT DISMISS

NO PROS DISM 4 4

TRIAL ACQUIT

CONVICTIONS 10 37 47

TOTALS 14 37 51

AVG JAIL 2

MOST FREQUENT

AVG COMM SRV

MOST FREQUENT

AVG FINE 1286 1215

MOST FREQUENT 1250 1250

TREAT REHAB

O Convictions reduced to Non-Alcohol offenses

589D ST JOHNS MICHAEL E CLARIZIO 43749

INTOX IMPAIR DEATH INJUR ZEROT CDL MIP ID ENDGR OWPD TOTAL MERIT DISMISS 1

1 7 NO PROS DISM 6

TRIAL ACQUIT

CONVICTIONS 82 116 1 3 3 206 1

TOTALS 88 116 1 2 3 4 214

AVG JAIL 13 75 2

MOST FREQUENT 120

AVG COMM SRV

MOST FREQUENT

AVG FINE 1694 1041 725 2010 1580 545

MOST FREQUENT 1525 1025 725 545 2040 1765

TREAT REHAB 61 74 2 2

1

CONVICTION DISPOSITION SUMMARY FOR 2020 PAGE 255 590D ST JOSEPH Dennis M. Wiley 28314 INTOX IMPAIR DEATH INJUR ZEROT CDL MIP ID ENDGR OWPD TOTAL MERIT DISMISS NO PROS DISM TRIAL ACQUIT CONVICTIONS 1 1 TOTALS 1 1 AVG JAIL 2 60 MOST FREQUENT 2 60 AVG COMM SRV MOST FREQUENT AVG FINE 1160 MOST FREQUENT 1160 TREAT REHAB 1 O Convictions reduced to Non-Alcohol offenses 590D ST JOSEPH Gary J. Bruce 31356 INTOX IMPAIR DEATH INJUR ZEROT CDL MIP ID ENDGR OWPD TOTAL MERIT DISMISS NO PROS DISM TRIAL ACQUIT CONVICTIONS 28 18 4 50 TOTALS 28 18 4 50 AVG JAIL 2 5 22 MOST FREQUENT 1 1 42 AVG COMM SRV MOST FREQUENT AVG FINE 1057 902 320 MOST FREQUENT 960 960 TREAT REHAB 17 10

	001111	OIION DI		1 101( 202)	,	1110	
590D ST JO:	SEPH		Angela Pasula	a			32275
MERIT DISMISS	INTOX	IMPAIR	DEATH INJUR ZERO	CDL MIP	ID ENDGR	OWPD	TOTAL
NO PROS DISM					1	1	2
TRIAL ACQUIT							
CONVICTIONS	35	22		1		4	62
TOTALS	35	22		1	1	5	64
AVG JAIL	13	1				10	
MOST FREQUENT	1	1				28	
AVG COMM SRV							
MOST FREQUENT							
AVG FINE	1179	965	-	125		950	
MOST FREQUENT	1160	960	-	125		1320	
TREAT REHAB		19				2	
0 Con	victions	s reauce	ed to Non-Alcohol	orrenses			
			arthur COTTE				38007
	SEPH			3	ID ENDGR	OWPD	
590D ST JOS	SEPH INTOX		ARTHUR COTTE	3	ID ENDGR	OWPD	
590D ST JOS MERIT DISMISS	SEPH INTOX		ARTHUR COTTE	3	ID ENDGR	OWPD	TOTAL
590D ST JOS MERIT DISMISS NO PROS DISM	SEPH INTOX 1	IMPAIR	ARTHUR COTTE	3	ID ENDGR	OWPD	TOTAL
590D ST JOS MERIT DISMISS NO PROS DISM TRIAL ACQUIT	SEPH INTOX 1	IMPAIR	ARTHUR COTTE	R F CDL MIP	ID ENDGR		TOTAL
590D ST JOS MERIT DISMISS NO PROS DISM TRIAL ACQUIT CONVICTIONS	SEPH INTOX 1 36	IMPAIR	ARTHUR COTTE	R F CDL MIP 1	ID ENDGR	1	TOTAL 1 71
590D ST JOS  MERIT DISMISS  NO PROS DISM  TRIAL ACQUIT  CONVICTIONS  TOTALS	SEPH INTOX  1  36  37	IMPAIR  33  33	ARTHUR COTTE	R F CDL MIP 1	ID ENDGR	1	TOTAL 1 71
590D ST JOS  MERIT DISMISS  NO PROS DISM  TRIAL ACQUIT  CONVICTIONS  TOTALS  AVG JAIL	INTOX  1  36  37  9	IMPAIR  33  34	ARTHUR COTTE	R F CDL MIP 1	ID ENDGR	1	TOTAL 1 71
MERIT DISMISS  NO PROS DISM  TRIAL ACQUIT  CONVICTIONS  TOTALS  AVG JAIL  MOST FREQUENT	INTOX  1  36  37  9	IMPAIR  33  34	ARTHUR COTTE	R F CDL MIP 1	ID ENDGR	1	TOTAL 1 71
MERIT DISMISS  NO PROS DISM  TRIAL ACQUIT  CONVICTIONS  TOTALS  AVG JAIL  MOST FREQUENT  AVG COMM SRV	INTOX  1  36  37  9	IMPAIR  33  34	ARTHUR COTTE	R F CDL MIP 1	ID ENDGR	1	TOTAL 1 71
MERIT DISMISS  NO PROS DISM  TRIAL ACQUIT  CONVICTIONS  TOTALS  AVG JAIL  MOST FREQUENT  AVG COMM SRV  MOST FREQUENT	SEPH INTOX  1  36  37  9  2	IMPAIR  33  33  4  1	ARTHUR COTTE	CDL MIP  1 1	ID ENDGR	1	TOTAL 1 71

		CONVIC	CTION DI	ISPOSI'	rion su	UMMARY	FOR	2020	)		PAG	E 257	
590D	ST JOS	SEPH		R	OBERT (	J CLARK						40658	
MERIT D	ISMISS	INTOX	IMPAIR	DEATH	INJUR	ZEROT	CDL	MIP	ID :	ENDGR	OWPD	TOTAL	
NO PROS	DISM												
TRIAL A	CQUIT												
CONVICT	IONS						1					1	
TOTALS							1					1	
AVG JAI	L												
MOST FR	EQUENT												
AVG COM	M SRV												
MOST FR	EQUENT												
AVG FIN	E					2	285						
MOST FR	EQUENT					2	285						
TREAT R		victions	s reduce	ed to 1	Non-Alo	cohol c	ffer	nses					
590D	ST JOS	SEPH		Cl	narles	T. LaS	Sata					42878	
590D MERIT D			IMPAIR			T. LaS		MIP	ID :	ENDGR	OWPD		
	ISMISS		IMPAIR			T. LaS		MIP	ID :	ENDGR	OWPD		
MERIT D	ISMISS DISM		IMPAIR			T. LaS		MIP	ID :	ENDGR	OWPD		
MERIT D	ISMISS DISM CQUIT	INTOX				T. LaS		MIP	ID :	ENDGR	OWPD		
MERIT D NO PROS TRIAL A	ISMISS DISM CQUIT	INTOX				T. LaS		MIP	ID:	ENDGR		TOTAL	
MERIT D NO PROS TRIAL A CONVICT	ISMISS  DISM  CQUIT  IONS	INTOX 35 35	23			T. LaS		MIP	ID :	ENDGR	2	TOTAL	
MERIT D NO PROS TRIAL A CONVICT TOTALS	ISMISS  DISM  CQUIT  IONS	35 35 11	23			T. LaS		MIP	ID :	ENDGR	2	TOTAL	
MERIT D NO PROS TRIAL A CONVICT TOTALS AVG JAI	ISMISS DISM CQUIT IONS L EQUENT	35 35 11	23 23 2			T. LaS		MIP	ID:	ENDGR	2 2 31	TOTAL	
MERIT D NO PROS TRIAL A CONVICT TOTALS AVG JAI MOST FR	ISMISS DISM CQUIT IONS L EQUENT M SRV	35 35 11	23 23 2			T. LaS		MIP	ID:	ENDGR	2 2 31	TOTAL	
MERIT D NO PROS TRIAL A CONVICT TOTALS AVG JAI MOST FR AVG COM	ISMISS DISM CQUIT IONS L EQUENT M SRV EQUENT	35 35 11	23 23 2			T. LaS		MIP	ID:	ENDGR	2 2 31	TOTAL	
MERIT D NO PROS TRIAL A CONVICT TOTALS AVG JAI MOST FR AVG COM MOST FR	ISMISS DISM CQUIT IONS L EQUENT M SRV EQUENT E	35 35 11 2	23 23 2 1			T. LaS		MIP	ID:	ENDGR	2 2 31 31	TOTAL	

591D STANDISH Allen C. Yenior 43739

INTOX IMPAIR DEATH INJUR ZEROT CDL MIP ID ENDGR OWPD TOTAL

MERIT DISMISS

NO PROS DISM

TRIAL ACQUIT

CONVICTIONS

TOTALS

AVG JAIL

MOST FREQUENT

AVG COMM SRV

MOST FREQUENT

AVG FINE

MOST FREQUENT

TREAT REHAB

O Convictions reduced to Non-Alcohol offenses

STANDISH Richard E. Vollbach Jr. 46137

INTOX IMPAIR DEATH INJUR ZEROT CDL MIP ID ENDGR OWPD TOTAL MERIT DISMISS

NO PROS DISM 2

TRIAL ACQUIT

CONVICTIONS 10 34 1 45

TOTALS 12 34 1 47

AVG JAIL 18 5

9

AVG COMM SRV

MOST FREQUENT

MOST FREQUENT

AVG FINE 1080 1288 1515 MOST FREQUENT 1435 1155 1515

TREAT REHAB

<sup>1</sup> Convictions reduced to Non-Alcohol offenses

Donald R. Hemingsen 28528

INTOX IMPAIR DEATH INJUR ZEROT CDL MIP ID ENDGR OWPD TOTAL

MERIT DISMISS

592D STANTON

NO PROS DISM 1 1

TRIAL ACQUIT

CONVICTIONS 39 41 4 1 85

TOTALS 40 41 4 1 86

AVG JAIL 2

MOST FREQUENT

AVG COMM SRV

MOST FREQUENT

AVG FINE 1137 1003 981

MOST FREQUENT 1135 1085 955

TREAT REHAB

O Convictions reduced to Non-Alcohol offenses

592D STANTON RONALD J SCHAFER 56466

INTOX IMPAIR DEATH INJUR ZEROT CDL MIP ID ENDGR OWPD TOTAL

MERIT DISMISS

NO PROS DISM

TRIAL ACQUIT

CONVICTIONS 1 1

1 TOTALS 1

AVG JAIL

MOST FREQUENT

AVG COMM SRV

MOST FREQUENT

AVG FINE

MOST FREQUENT

TREAT REHAB

593D STERLING HEIGHTS Matthew R. Rumora 24361

INTOX IMPAIR DEATH INJUR ZEROT CDL MIP ID ENDGR OWPD TOTAL

MERIT DISMISS

NO PROS DISM

TRIAL ACQUIT

CONVICTIONS 1 1

TOTALS 1

AVG JAIL

MOST FREQUENT

AVG COMM SRV

MOST FREQUENT

AVG FINE

MOST FREQUENT

TREAT REHAB

O Convictions reduced to Non-Alcohol offenses

593D STERLING HEIGHTS Michael S. Maceroni 30042

INTOX IMPAIR DEATH INJUR ZEROT CDL MIP ID ENDGR OWPD TOTAL

MERIT DISMISS

NO PROS DISM

TRIAL ACQUIT

CONVICTIONS 1 3

TOTALS 1 3 4

AVG JAIL

MOST FREQUENT

AVG COMM SRV

MOST FREQUENT

AVG FINE

MOST FREQUENT

TREAT REHAB

	CONVI	CTION D	ISPOSIT	ION SU	JMMARY	FOR	2020		PAG	E 261
593D STERLI										44050
							MIP	ID ENDGR	OWPD	TOTAL
MERIT DISMISS										
NO PROS DISM										
TRIAL ACQUIT										
CONVICTIONS	4	10						1		15
TOTALS	4	10						1		15
AVG JAIL										
MOST FREQUENT										
AVG COMM SRV										
MOST FREQUENT										
AVG FINE	625	555						625		
MOST FREQUENT	725	575						625		
TREAT REHAB 0 Conv		5 s reduce	ed to N	on-Alc	cohol d	offen	ses			
593D STERLI	NG HEI	GHTS	St	ephen		eraws	ki			48009
593D STERLI MERIT DISMISS				_	S. Sie			ID ENDGR	OWPD	
	INTOX			_	S. Sie			ID ENDGR	OWPD	
MERIT DISMISS	INTOX			_	S. Sie			ID ENDGR		TOTAL
MERIT DISMISS	INTOX			_	S. Sie			ID ENDGR		TOTAL
MERIT DISMISS  NO PROS DISM  TRIAL ACQUIT	INTOX 2	IMPAIR		_	S. Sie	CDL			1	TOTAL
MERIT DISMISS  NO PROS DISM  TRIAL ACQUIT  CONVICTIONS	INTOX 2 7	IMPAIR		_	S. Sie	CDL		1	1	TOTAL 3
MERIT DISMISS  NO PROS DISM  TRIAL ACQUIT  CONVICTIONS  TOTALS	INTOX 2 7	IMPAIR		_	S. Sie	CDL		1	1	TOTAL 3
MERIT DISMISS  NO PROS DISM  TRIAL ACQUIT  CONVICTIONS  TOTALS  AVG JAIL	INTOX 2 7	IMPAIR		_	S. Sie	CDL		1	1	TOTAL 3
MERIT DISMISS  NO PROS DISM  TRIAL ACQUIT  CONVICTIONS  TOTALS  AVG JAIL  MOST FREQUENT	INTOX 2 7	IMPAIR		_	S. Sie	CDL		1	1	TOTAL 3
MERIT DISMISS  NO PROS DISM  TRIAL ACQUIT  CONVICTIONS  TOTALS  AVG JAIL  MOST FREQUENT  AVG COMM SRV	INTOX 2 7	IMPAIR		_	S. Sie	CDL		1	1	TOTAL 3

TREAT REHAB 3 9

1 Convictions reduced to Non-Alcohol offenses

	CONVI	CTION D	ISPOSI'	TION SU	JMMARY	FOR	2020	О		PAG	E 262
620D TAWAS	CITY		CI	HRISTO	PHER P	MAR'	TIN				58765
MERIT DISMISS		IMPAIR	DEATH	INJUR	ZEROT	CDL	MIP	ID	ENDGR	OWPD	TOTAL
NO PROS DISM	1										1
TRIAL ACQUIT											
CONVICTIONS	34	74							1	1	110
TOTALS	35	74							1	1	111
AVG JAIL	19	4									15
MOST FREQUENT		1								30	
AVG COMM SRV											
MOST FREQUENT											
AVG FINE	1272	1540								805	
MOST FREQUENT	1480	1480								1610	
TREAT REHAB 1 Con		48 s reduce	ed to 1	Non-Alo	cohol (	offe	nses			1	
621D TAYLO	R		Ra	aymond	A. Cha	arro	n				11806
MERIT DISMISS		IMPAIR	DEATH	INJUR	ZEROT	CDL	MIP	ID	ENDGR	OWPD	TOTAL
NO PROS DISM											
TRIAL ACQUIT											
CONVICTIONS	1	5									6
TOTALS	1	5									6
AVG JAIL											
MOST FREQUENT											
AVG COMM SRV											
MOST FREQUENT											
AVG FINE											
MOST FREQUENT											

O Convictions reduced to Non-Alcohol offenses

TREAT REHAB

621D TAYLOR Michael F. Ciungan 33601

INTOX IMPAIR DEATH INJUR ZEROT CDL MIP ID ENDGR OWPD TOTAL

MERIT DISMISS

NO PROS DISM

TRIAL ACQUIT

CONVICTIONS 2 2

TOTALS

AVG JAIL

MOST FREQUENT

AVG COMM SRV

MOST FREQUENT

AVG FINE

MOST FREQUENT

TREAT REHAB

O Convictions reduced to Non-Alcohol offenses

621D TAYLOR Geno Salomone 36342

INTOX IMPAIR DEATH INJUR ZEROT CDL MIP ID ENDGR OWPD TOTAL

MERIT DISMISS

NO PROS DISM

TRIAL ACQUIT

CONVICTIONS 3 20 23

TOTALS 3 20 23

AVG JAIL 20

MOST FREQUENT

AVG COMM SRV 10 6

MOST FREQUENT 20

AVG FINE 1498 1504

MOST FREQUENT 1075 1600

TREAT REHAB 2 10

621D TAYLOR JOSEPH D SLAVEN 61705

INTOX IMPAIR DEATH INJUR ZEROT CDL MIP ID ENDGR OWPD TOTAL

MERIT DISMISS

NO PROS DISM

TRIAL ACQUIT

CONVICTIONS 4 21 1 26

TOTALS 4 21 1 26

AVG JAIL

MOST FREQUENT

AVG COMM SRV 2

MOST FREQUENT

AVG FINE 50 1025

MOST FREQUENT 50 1000

TREAT REHAB

1 Convictions reduced to Non-Alcohol offenses

623D TRAVERSE CITY Michael J. Haley 24476

INTOX IMPAIR DEATH INJUR ZEROT CDL MIP ID ENDGR OWPD TOTAL MERIT DISMISS

NO PROS DISM

TRIAL ACQUIT

CONVICTIONS 9 5 14

TOTALS 9 5 14

AVG JAIL 2

MOST FREQUENT

AVG COMM SRV

MOST FREQUENT

AVG FINE 1183 966

MOST FREQUENT 1250 1150

TREAT REHAB

623D TRAVERSE CITY Thomas J. Phillips

24771

INTOX IMPAIR DEATH INJUR ZEROT CDL MIP ID ENDGR OWPD TOTAL

MERIT DISMISS

NO PROS DISM

TRIAL ACQUIT

CONVICTIONS

TOTALS

AVG JAIL

MOST FREQUENT

AVG COMM SRV

MOST FREQUENT

AVG FINE 1400

MOST FREQUENT 1400

TREAT REHAB

O Convictions reduced to Non-Alcohol offenses

623D TRAVERSE CITY LARRY NELSON

24869

INTOX IMPAIR DEATH INJUR ZEROT CDL MIP ID ENDGR OWPD TOTAL MERIT DISMISS

NO PROS DISM

TRIAL ACQUIT

CONVICTIONS 4 2 6

TOTALS 4 2 6

AVG JAIL 30

MOST FREQUENT

AVG COMM SRV

MOST FREQUENT

AVG FINE 1100 1161

MOST FREQUENT 1275 1172

TREAT REHAB

623D TRAVERSE CITY MICHAEL S STEPKA 43940

INTOX IMPAIR DEATH INJUR ZEROT CDL MIP ID ENDGR OWPD TOTAL

MERIT DISMISS

NO PROS DISM

TRIAL ACQUIT

140 CONVICTIONS 103 34 1 2

TOTALS 103 34 1 2 140

AVG JAIL 8 1 15

MOST FREQUENT 30

AVG COMM SRV

MOST FREQUENT

AVG FINE 990 1018 625 825

MOST FREQUENT 1150 625 1650

TREAT REHAB

O Convictions reduced to Non-Alcohol offenses

625D TROY Michael A. Martone 36550

INTOX IMPAIR DEATH INJUR ZEROT CDL MIP ID ENDGR OWPD TOTAL

MERIT DISMISS

NO PROS DISM

TRIAL ACQUIT

CONVICTIONS

TOTALS

AVG JAIL

MOST FREQUENT

AVG COMM SRV 6 7

MOST FREQUENT 6 7

AVG FINE 1770 1260

MOST FREQUENT 1770 1260

TREAT REHAB 1 1

	CONVI	CTION D	ISPOSIT	rion st	JMMARY	FOR	2020	)		PAG	E 267
625D TROY			KI	RISTEN	NIELS	EN H	ARTI	3			45155
MERIT DISMISS		IMPAIR	DEATH	INJUR	ZEROT	CDL	MIP	ID	ENDGR	OWPD	TOTAL
NO PROS DISM	4	1				1					6
TRIAL ACQUIT											
CONVICTIONS	39	34	1						1		75
TOTALS	43	35	1			1			1		81
AVG JAIL	2										
MOST FREQUENT											
AVG COMM SRV											
MOST FREQUENT											
AVG FINE	1435	1208	890		10	0			1330		
MOST FREQUENT	1230	1340	890		10	0			1330		
TREAT REHAB 0 Con		29 s reduce	1 ed to N	Non-Alo	cohol (	offe	nses		1		
625D TROY			MA	AUREEN	M MCG	INNI	S				66069
MERIT DISMISS		IMPAIR	DEATH	INJUR	ZEROT	CDL	MIP	ID	ENDGR	OWPD	TOTAL
NO PROS DISM	5					3					8
TRIAL ACQUIT											
CONVICTIONS	31	40	1								72
TOTALS	36	40	1			3					80
AVG JAIL	3		1								
MOST FREQUENT			1								
AVG COMM SRV											
MOST FREQUENT											
AVG FINE	1675	1413	935								
MOST FREQUENT	1740	1540	935								
TREAT REHAB 0 Con		33 s reduce	1 ed to N	Non-Alo	cohol (	offe	nses				

651D UTICA-SHELBY TWP Matthew R. Rumora 24361

INTOX IMPAIR DEATH INJUR ZEROT CDL MIP ID ENDGR OWPD TOTAL

MERIT DISMISS 2 2

NO PROS DISM 2 1 1 4

TRIAL ACQUIT

CONVICTIONS 8 38 46

TOTALS 12 39 1 52

AVG JAIL

MOST FREQUENT

AVG COMM SRV

MOST FREQUENT

AVG FINE 1205 1121

MOST FREQUENT 1325 1060

TREAT REHAB

O Convictions reduced to Non-Alcohol offenses

651D UTICA-SHELBY TWP Russell F. Ethridge 32931

INTOX IMPAIR DEATH INJUR ZEROT CDL MIP ID ENDGR OWPD TOTAL

MERIT DISMISS

NO PROS DISM

TRIAL ACQUIT

CONVICTIONS 1 1

TOTALS 1 1

AVG JAIL

MOST FREQUENT

AVG COMM SRV

MOST FREQUENT

AVG FINE

MOST FREQUENT

TREAT REHAB

CONVICTION DISPOSITION SUMMARY FOR 2020 PAGE 26	CONVICTION	DISPOSITION	SUMMARY	FOR	2020		PAGE	269
---	------------	-------------	---------	-----	------	--	------	-----

651D UTICA-SHELBY TWP Douglas P. Shepherd 33044 INTOX IMPAIR DEATH INJUR ZEROT CDL MIP ID ENDGR OWPD TOTAL MERIT DISMISS 5 1 NO PROS DISM 14 3 1 4 22 TRIAL ACQUIT CONVICTIONS 44 118 1 163 TOTALS 63 122 1 1 6 193 AVG JAIL 10 MOST FREQUENT AVG COMM SRV MOST FREQUENT AVG FINE 979 992 355 MOST FREQUENT 1125 1010 355 TREAT REHAB 4 8 2 Convictions reduced to Non-Alcohol offenses 651D UTICA-SHELBY TWP Theodore A. Metry 47087 INTOX IMPAIR DEATH INJUR ZEROT CDL MIP ID ENDGR OWPD TOTAL MERIT DISMISS 1 NO PROS DISM TRIAL ACQUIT CONVICTIONS 3 3 TOTALS 1 3 AVG JAIL

MOST FREQUENT

AVG COMM SRV

MOST FREQUENT

AVG FINE 825 500

MOST FREQUENT 825 500

TREAT REHAB

CONVICTION DI	SPOSITION SUMM	ARY FOR 2020	PAGE	270
---------------	----------------	--------------	------	-----

44104 681D WALKER Peter P. Versluis INTOX IMPAIR DEATH INJUR ZEROT CDL MIP ID ENDGR OWPD TOTAL MERIT DISMISS NO PROS DISM 1 1 TRIAL ACQUIT CONVICTIONS 44 12 56 TOTALS 45 12 57 AVG JAIL 7 4 MOST FREQUENT AVG COMM SRV 3 2 MOST FREQUENT AVG FINE 1245 927 MOST FREQUENT 1325 1035 TREAT REHAB O Convictions reduced to Non-Alcohol offenses 683D WARREN John M. Chmura 41733 INTOX IMPAIR DEATH INJUR ZEROT CDL MIP ID ENDGR OWPD TOTAL MERIT DISMISS NO PROS DISM TRIAL ACQUIT CONVICTIONS 9 17 1 27 TOTALS 9 17 27 1 AVG JAIL 13 6 MOST FREQUENT AVG COMM SRV 3 1 6 MOST FREQUENT 6 6 AVG FINE 792 715 1460 MOST FREQUENT 960 760 1460 TREAT REHAB 9 14

	CONVI	CTION D	ISPOSI:	rion st	JMMARY	FOR	2020	)		PAG	E 271
683D WARR	EN		M	ICHAEL	С СНИ	PA					51333
MERIT DISMIS		IMPAIR	DEATH	INJUR	ZEROT	CDL	MIP	ID	ENDGR	OWPD	TOTAL
NO PROS DISM		1									1
TRIAL ACQUIT											
CONVICTIONS	2	11									13
TOTALS	2	12									14
AVG JAIL											
MOST FREQUEN	Т										
AVG COMM SRV											
MOST FREQUEN	Т										
AVG FINE	1210	612									
MOST FREQUEN	т 1210	570									
TREAT REHAB 0 Co	1 nviction	13 s reduce	ed to 1	Non-Alo	cohol (	offer	ises				
683D WARR	EN		Ma	atthew	P. Sal	baugh	ì				56208
MERIT DISMIS		IMPAIR	DEATH	INJUR	ZEROT	CDL	MIP	ID	ENDGR	OWPD	TOTAL
NO PROS DISM	3										3
TRIAL ACQUIT											
CONVICTIONS	12	13							1		26
TOTALS	15	13							1		29
AVG JAIL	2	1							17		
MOST FREQUEN	т 1	1							17		
AVG COMM SRV		1									
MOST FREQUEN	Т										
AVG FINE	202	416							230		
MOST FREQUEN	Т								230		
TREAT REHAB 0 Co	10 nviction	12 s reduce	ed to 1	Non-Alo	cohol (	offer	nses		1		

	CONVI	CIION D.	LSPUSI	IION S	UMMAKI	FOR	2020	J		PAG	E 2/2
683D WARREN			S	UZANNE	M FAU	NCE					58682
MERIT DISMISS	INTOX	IMPAIR	DEATH	INJUR	ZEROT	CDL	MIP	ID	ENDGR	OWPD	TOTAL
NO PROS DISM	1										1
TRIAL ACQUIT											
CONVICTIONS	11	10									21
TOTALS	12	10									22
AVG JAIL	4	6									
MOST FREQUENT											
AVG COMM SRV											
MOST FREQUENT											
AVG FINE	777	824									
MOST FREQUENT	1090	1010									
TREAT REHAB	11	10									
0 Conv			ed to	Non-Al	cohol	offe	nses				
	iction	ns reduce		Non-Al							42390
0 Conv	iction ORD	ns reduce	R	ichard	D. Ku	hn,	Jr.	ID	ENDGR	OWPD	
0 Conv	iction ORD	ns reduce	R	ichard	D. Ku	hn,	Jr.	ID	ENDGR	OWPD	
0 Conv 684D WATERF MERIT DISMISS	iction ORD	ns reduce	R	ichard	D. Ku	hn,	Jr.	ID	ENDGR	OWPD	
0 Conv 684D WATERF MERIT DISMISS NO PROS DISM	iction ORD INTOX	s reduce	R	ichard	D. Ku	hn,	Jr.	ID	ENDGR	OWPD	
0 Conv 684D WATERF MERIT DISMISS NO PROS DISM TRIAL ACQUIT	iction ORD INTOX	s reduce	R	ichard	D. Ku	hn,	Jr.	ID		OWPD	TOTAL
0 Conv 684D WATERF MERIT DISMISS NO PROS DISM TRIAL ACQUIT CONVICTIONS	iction ORD INTOX 43	reduce IMPAIR	R	ichard	D. Ku	hn,	Jr.	ID	1	OWPD	TOTAL
0 Conv 684D WATERF MERIT DISMISS NO PROS DISM TRIAL ACQUIT CONVICTIONS TOTALS	iction ORD INTOX 43 43	reduce IMPAIR  17	R	ichard	D. Ku	hn,	Jr.	ID	1	OWPD	TOTAL
0 Conv 684D WATERF MERIT DISMISS NO PROS DISM TRIAL ACQUIT CONVICTIONS TOTALS AVG JAIL	iction ORD INTOX 43 43 7	reduce IMPAIR  17	R	ichard	D. Ku	hn,	Jr.	ID	1	OWPD	TOTAL
0 Conv 684D WATERF MERIT DISMISS NO PROS DISM TRIAL ACQUIT CONVICTIONS TOTALS AVG JAIL MOST FREQUENT	iction ORD INTOX 43 43 7	IS reduce  IMPAIR  17  17  5	R	ichard	D. Ku	hn,	Jr.	ID	1	OWPD	TOTAL
0 Conv 684D WATERF MERIT DISMISS NO PROS DISM TRIAL ACQUIT CONVICTIONS TOTALS AVG JAIL MOST FREQUENT AVG COMM SRV MOST FREQUENT	ORD INTOX  43  43  7  13  10	reduce X IMPAIR  17  17  5	R	ichard	D. Ku	hn,	Jr.	ID	1 1 5	OWPD	TOTAL
0 Conv 684D WATERF MERIT DISMISS NO PROS DISM TRIAL ACQUIT CONVICTIONS TOTALS AVG JAIL MOST FREQUENT AVG COMM SRV MOST FREQUENT	iction ORD INTOX 43 43 7 13 10 2103	17 17 5 5 1345	R	ichard	D. Ku	hn,	Jr.	ID	1 1 5	OWPD	TOTAL

684D WATERFORD Kelley Kostin 45198

INTOX IMPAIR DEATH INJUR ZEROT CDL MIP ID ENDGR OWPD TOTAL

MERIT DISMISS

NO PROS DISM

TRIAL ACQUIT

CONVICTIONS 1 1

TOTALS 1

AVG JAIL

MOST FREQUENT

AVG COMM SRV

MOST FREQUENT

AVG FINE

MOST FREQUENT

TREAT REHAB

O Convictions reduced to Non-Alcohol offenses

684D WATERFORD TODD A FOX 48963

INTOX IMPAIR DEATH INJUR ZEROT CDL MIP ID ENDGR OWPD TOTAL MERIT DISMISS

NO PROS DISM

TRIAL ACQUIT

CONVICTIONS 31 16 1 48

TOTALS 31 16 1 48

AVG JAIL

MOST FREQUENT

AVG COMM SRV 11 5

MOST FREQUENT 10 5

AVG FINE 2261 1460

MOST FREQUENT 1885 1460

TREAT REHAB

CONVICTION DISPOSITION SUMMARY	FOR 2020 PA	AGE 274
--------------------------------	-------------	---------

	CONVI	CTION D	ISPOSI	TION S	UMMARY	FOR	2020	J		PAGI	± 2/4
687D WAYNE			I	aura R	edmond	Mac:	k				47612
MERIT DISMISS	INTOX	IMPAIR	DEATH	INJUR	ZEROT	CDL	MIP	ID	ENDGR	OWPD	TOTAL
NO PROS DISM	1										1
TRIAL ACQUIT											
CONVICTIONS		14				1					15
TOTALS	1	14				1					16
AVG JAIL		1									
MOST FREQUENT		2									
AVG COMM SRV		6									
MOST FREQUENT		5									
AVG FINE		1111				240					
MOST FREQUENT		1360				240					
TREAT REHAB		1									
0 Conv	riction	s reduc	ed to	Non-Al	cohol	offe	nses				
0 Conv											37857
0 Conv	BRANCH		R	ichard	E. No	ble		ID	ENDGR	OWPD	37857 TOTAL
	BRANCH		R	ichard	E. No	ble		ID	ENDGR	OWPD	
688D WEST E	BRANCH		R	ichard	E. No	ble		ID	ENDGR	OWPD	
688D WEST E	BRANCH		R	ichard	E. No	ble		ID	ENDGR	OWPD	
688D WEST E	BRANCH INTOX	IMPAIR	R	ichard	E. No	ble		ID	ENDGR	OWPD	
688D WEST E MERIT DISMISS NO PROS DISM TRIAL ACQUIT	BRANCH INTOX	IMPAIR	R	ichard	E. No	ble CDL		ID	ENDGR	OWPD	TOTAL
688D WEST E MERIT DISMISS NO PROS DISM TRIAL ACQUIT CONVICTIONS	BRANCH INTOX 15	IMPAIR	R	ichard	E. No	ble CDL		ID	ENDGR	OWPD	TOTAL
MERIT DISMISS  NO PROS DISM  TRIAL ACQUIT  CONVICTIONS  TOTALS	INTOX 15 15	IMPAIR	R	ichard	E. No	ble CDL		ID	ENDGR	OWPD	TOTAL
MERIT DISMISS  NO PROS DISM  TRIAL ACQUIT  CONVICTIONS  TOTALS  AVG JAIL	INTOX 15 15	IMPAIR	R	ichard	E. No	ble CDL		ID	ENDGR	OWPD	TOTAL
MERIT DISMISS  NO PROS DISM  TRIAL ACQUIT  CONVICTIONS  TOTALS  AVG JAIL  MOST FREQUENT	INTOX 15 15	IMPAIR	R	ichard	E. No	ble CDL		ID	ENDGR	OWPD	TOTAL
MERIT DISMISS  NO PROS DISM  TRIAL ACQUIT  CONVICTIONS  TOTALS  AVG JAIL  MOST FREQUENT  AVG COMM SRV	INTOX 15 15	IMPAIR	R	ichard	E. No	ble CDL		ID	ENDGR	OWPD	TOTAL
MERIT DISMISS  NO PROS DISM  TRIAL ACQUIT  CONVICTIONS  TOTALS  AVG JAIL  MOST FREQUENT  AVG COMM SRV  MOST FREQUENT	INTOX 15 15 10	IMPAIR  17  17	R	ichard	E. No	ble CDL		ID	ENDGR	OWPD	TOTAL

689D WESTLAND Raymond A. Charron 11806

INTOX IMPAIR DEATH INJUR ZEROT CDL MIP ID ENDGR OWPD TOTAL

MERIT DISMISS

NO PROS DISM

TRIAL ACQUIT

CONVICTIONS 4

TOTALS 4

AVG JAIL

MOST FREQUENT

AVG COMM SRV

MOST FREQUENT

AVG FINE

MOST FREQUENT

TREAT REHAB

O Convictions reduced to Non-Alcohol offenses

689D WESTLAND Randy L. Kalmbach 15661

INTOX IMPAIR DEATH INJUR ZEROT CDL MIP ID ENDGR OWPD TOTAL

MERIT DISMISS

NO PROS DISM

TRIAL ACQUIT

CONVICTIONS 2 5 7

TOTALS 2 5 7

AVG JAIL

MOST FREQUENT

AVG COMM SRV 1

MOST FREQUENT

AVG FINE 2005 1533

MOST FREQUENT 2005 1655

TREAT REHAB 1 8

689D WESTLAND 35676 SEAN P KAVANAGH

INTOX IMPAIR DEATH INJUR ZEROT CDL MIP ID ENDGR OWPD TOTAL

MERIT DISMISS

NO PROS DISM

TRIAL ACQUIT

CONVICTIONS

TOTALS

AVG JAIL

MOST FREQUENT

AVG COMM SRV

MOST FREQUENT

AVG FINE

MOST FREQUENT

TREAT REHAB

1 Convictions reduced to Non-Alcohol offenses

Sandra A. Ference Cicirelli 37975 689D WESTLAND

INTOX IMPAIR DEATH INJUR ZEROT CDL MIP ID ENDGR OWPD TOTAL MERIT DISMISS 3 NO PROS DISM 4 5 1

TRIAL ACQUIT

CONVICTIONS 10 71 81

TOTALS 17 71 1 90 1

AVG JAIL

MOST FREQUENT

AVG COMM SRV 6 4

MOST FREQUENT

AVG FINE 1850 1804

MOST FREQUENT 2645 1955

TREAT REHAB 8 64

TRIAL ACQUIT

CONVICTIONS 11 82 1 94

TOTALS 16 82 3 101

AVG JAIL

MOST FREQUENT

AVG COMM SRV 8 6

MOST FREQUENT 10

AVG FINE 2372 1951

MOST FREQUENT 2795 1835

TREAT REHAB 11 76

O Convictions reduced to Non-Alcohol offenses

690D WHITE CLOUD H. Kevin Drake 31607 INTOX IMPAIR DEATH INJUR ZEROT CDL MIP ID ENDGR OWPD TOTAL MERIT DISMISS NO PROS DISM 3 1 4 TRIAL ACQUIT CONVICTIONS 65 101 2 1 1 1 2 173 TOTALS 68 101 2 1 1 1 3 177 AVG JAIL 1 3 1 2 1 MOST FREQUENT 1 1 2 2 AVG COMM SRV MOST FREQUENT AVG FINE 968 953 608 250 1290 250

250 1290 500

TREAT REHAB

MOST FREQUENT 1190 1090 608

<sup>1</sup> Convictions reduced to Non-Alcohol offenses

690D WHITE CLOUD MELISSA K DYKMAN 60988

INTOX IMPAIR DEATH INJUR ZEROT CDL MIP ID ENDGR OWPD TOTAL

MERIT DISMISS

NO PROS DISM

TRIAL ACQUIT

CONVICTIONS 12 17 29

TOTALS 12 17 29

AVG JAIL 13 1

MOST FREQUENT 1

AVG COMM SRV

MOST FREQUENT

AVG FINE 843 883

MOST FREQUENT 1190 1040

TREAT REHAB

O Convictions reduced to Non-Alcohol offenses

691D WOODHAVEN James Kurt Kersten 32550

INTOX IMPAIR DEATH INJUR ZEROT CDL MIP ID ENDGR OWPD TOTAL MERIT DISMISS

NO PROS DISM 1 1 2

TRIAL ACQUIT

CONVICTIONS 8 51 59

TOTALS 9 52 61

AVG JAIL

MOST FREQUENT

AVG COMM SRV 1

MOST FREQUENT 2

AVG FINE 1192 1222

MOST FREQUENT 1310 1325

TREAT REHAB

691D WOODHAVEN GREGORY A CLIFTON 34052

INTOX IMPAIR DEATH INJUR ZEROT CDL MIP ID ENDGR OWPD TOTAL

MERIT DISMISS

NO PROS DISM 1

TRIAL ACQUIT

CONVICTIONS

TOTALS 1

AVG JAIL

MOST FREQUENT

AVG COMM SRV

MOST FREQUENT

AVG FINE

MOST FREQUENT

TREAT REHAB

O Convictions reduced to Non-Alcohol offenses

691D WOODHAVEN Michael K. McNally 35803

INTOX IMPAIR DEATH INJUR ZEROT CDL MIP ID ENDGR OWPD TOTAL MERIT DISMISS

NO PROS DISM 7

TRIAL ACQUIT 1

CONVICTIONS 7 46 53

TOTALS 15 46 61

AVG JAIL 6 1

MOST FREQUENT

AVG COMM SRV 8 4

MOST FREQUENT 6 3

AVG FINE 1377 1175

MOST FREQUENT 1245 1180

TREAT REHAB 1

691D WOODHAVEN JENNIFER COLEMAN HESSON 54946 INTOX IMPAIR DEATH INJUR ZEROT CDL MIP ID ENDGR OWPD TOTAL MERIT DISMISS 1 NO PROS DISM 3 3 TRIAL ACQUIT CONVICTIONS 10 57 1 1 69 TOTALS 14 57 1 73 AVG JAIL MOST FREQUENT AVG COMM SRV 5 3 MOST FREQUENT 6 4 AVG FINE 1374 1095 605 645 MOST FREQUENT 1275 1015 605 645 TREAT REHAB 1 4 O Convictions reduced to Non-Alcohol offenses 692D WYANDOTTE James A. Kandrevas 15674 INTOX IMPAIR DEATH INJUR ZEROT CDL MIP ID ENDGR OWPD TOTAL MERIT DISMISS 1 NO PROS DISM 1 TRIAL ACQUIT CONVICTIONS TOTALS 1 1 AVG JAIL MOST FREQUENT AVG COMM SRV MOST FREQUENT AVG FINE MOST FREQUENT

O Convictions reduced to Non-Alcohol offenses

TREAT REHAB

692D WYANDOTTE GREGORY A CLIFTON 34052

INTOX IMPAIR DEATH INJUR ZEROT CDL MIP ID ENDGR OWPD TOTAL

MERIT DISMISS

NO PROS DISM 1

TRIAL ACQUIT

CONVICTIONS

TOTALS 1

AVG JAIL

MOST FREQUENT

AVG COMM SRV

MOST FREQUENT

AVG FINE

MOST FREQUENT

TREAT REHAB

O Convictions reduced to Non-Alcohol offenses

693D WYOMING J. Michael Christensen 27411

INTOX IMPAIR DEATH INJUR ZEROT CDL MIP ID ENDGR OWPD TOTAL MERIT DISMISS

NO PROS DISM

TRIAL ACQUIT

CONVICTIONS 3 1 4

TOTALS 3 1 4

AVG JAIL

MOST FREQUENT

AVG COMM SRV

MOST FREQUENT

AVG FINE

MOST FREQUENT

TREAT REHAB

	CONV	ICTION	DISPOSIT	TION SU	MMARY	FOR	2020	)		PAG	E 282
693D WYOMI	NG		St	even M	. Timr	mers					41968
MERIT DISMISS		X IMPAI	R DEATH	INJUR	ZEROT	CDL	MIP	ID	ENDGR	OWPD	TOTAL
NO PROS DISM	1										1
TRIAL ACQUIT											
CONVICTIONS	40	24	2						2		68
TOTALS	41	24	2						2		69
AVG JAIL											
MOST FREQUENT											
AVG COMM SRV	2	1							2		
MOST FREQUENT									5		
AVG FINE	1605	1233	842						1685		
MOST FREQUENT	1685	1385	1285						1685		
TREAT REHAB			1 ced to N	Jon-Alc	ohol (	offer	nses		2		
0 0011	110010		-	VOII IIIC	OHOL	J C					
693D WYOMI				ablo Co		JII (1					53757
	NG INTO			ablo Co	rtes			ID	ENDGR	OWPD	
693D WYOMI	NG INTO		Pā	ablo Co	rtes			ID	ENDGR	OWPD	
693D WYOMI MERIT DISMISS	NG INTO		Pā	ablo Co	rtes			ID	ENDGR	OWPD	TOTAL
693D WYOMI MERIT DISMISS NO PROS DISM	NG INTO 1	X IMPAI	Pā	ablo Co	rtes			ID	ENDGR	OWPD	TOTAL
693D WYOMI MERIT DISMISS NO PROS DISM TRIAL ACQUIT	NG INTO 1	X IMPAI	Pā	ablo Co	rtes			ID		OWPD	TOTAL
693D WYOMI MERIT DISMISS NO PROS DISM TRIAL ACQUIT CONVICTIONS	NG INTO 1 28	X IMPAI	Pā	ablo Co	rtes			ID	1	OWPD	TOTAL 1 49
693D WYOMI MERIT DISMISS NO PROS DISM TRIAL ACQUIT CONVICTIONS TOTALS	NG INTO 1 28 29	X IMPAI	Pā	ablo Co	rtes			ID	1	OWPD	TOTAL 1 49
693D WYOMI MERIT DISMISS NO PROS DISM TRIAL ACQUIT CONVICTIONS TOTALS AVG JAIL	NG INTO 1 28 29	X IMPAI	Pā	ablo Co	rtes			ID	1	OWPD	TOTAL 1 49
MERIT DISMISS  NO PROS DISM  TRIAL ACQUIT  CONVICTIONS  TOTALS  AVG JAIL  MOST FREQUENT	NG INTO 1 28 29	X IMPAI 20 20	Pā	ablo Co	rtes			ID	1	OWPD	TOTAL 1 49
MERIT DISMISS  NO PROS DISM  TRIAL ACQUIT  CONVICTIONS  TOTALS  AVG JAIL  MOST FREQUENT  AVG COMM SRV	NG INTO 1 28 29	X IMPAI 20 20	Pā	ablo Co	rtes			ID	1 1 5	OWPD	TOTAL 1 49
MERIT DISMISS NO PROS DISM TRIAL ACQUIT CONVICTIONS TOTALS AVG JAIL MOST FREQUENT AVG COMM SRV MOST FREQUENT	NG INTO  1 28 29 3 3 1396	20 20 20 11	Pa R DEATH	ablo Co	rtes			ID	1 1 5	OWPD	TOTAL 1 49

721D YPSILANTI TWP 14B CHARLES J POPE 25389

INTOX IMPAIR DEATH INJUR ZEROT CDL MIP ID ENDGR OWPD TOTAL MERIT DISMISS 2

NO PROS DISM

TRIAL ACQUIT 1

CONVICTIONS 52 47 1 1 101

TOTALS 55 47 1 104

AVG JAIL 17 7

MOST FREQUENT

AVG COMM SRV

MOST FREQUENT

AVG FINE 1205 1100 1435

MOST FREQUENT 1435 1245 1435

TREAT REHAB 22 11

O Convictions reduced to Non-Alcohol offenses

721D YPSILANTI TWP 14B Kirk W. Tabbey 33353

INTOX IMPAIR DEATH INJUR ZEROT CDL MIP ID ENDGR OWPD TOTAL

MERIT DISMISS

NO PROS DISM 1

TRIAL ACQUIT

CONVICTIONS

TOTALS 1

AVG JAIL

MOST FREQUENT

AVG COMM SRV

MOST FREQUENT

AVG FINE

MOST FREQUENT

TREAT REHAB

721D YPSILANTI TWP 14B JOSEPH F BURKE

33801

INTOX IMPAIR DEATH INJUR ZEROT CDL MIP ID ENDGR OWPD TOTAL

MERIT DISMISS

NO PROS DISM

TRIAL ACQUIT

CONVICTIONS

TOTALS

AVG JAIL

MOST FREQUENT

AVG COMM SRV

MOST FREQUENT

AVG FINE 775

MOST FREQUENT 775

TREAT REHAB

O Convictions reduced to Non-Alcohol offenses

721D YPSILANTI TWP 14B J. Cedric Simpson 39536

INTOX IMPAIR DEATH INJUR ZEROT CDL MIP ID ENDGR OWPD TOTAL MERIT DISMISS

NO PROS DISM

TRIAL ACQUIT

CONVICTIONS 2 1 3

TOTALS 1 3

AVG JAIL

MOST FREQUENT

AVG COMM SRV

MOST FREQUENT

AVG FINE

MOST FREQUENT

TREAT REHAB

722D YPSILANTI 14A David Scott Swartz 22850

INTOX IMPAIR DEATH INJUR ZEROT CDL MIP ID ENDGR OWPD TOTAL

MERIT DISMISS

NO PROS DISM

TRIAL ACQUIT

CONVICTIONS

TOTALS

AVG JAIL

MOST FREQUENT

AVG COMM SRV 8

MOST FREQUENT 8

AVG FINE 1980

MOST FREQUENT 1980

TREAT REHAB

O Convictions reduced to Non-Alcohol offenses

722D YPSILANTI 14A Kirk W. Tabbey 33353

INTOX IMPAIR DEATH INJUR ZEROT CDL MIP ID ENDGR OWPD..TOTAL MERIT DISMISS

NO PROS DISM

TRIAL ACQUIT

CONVICTIONS 44 31 3 78

TOTALS 44 31 3 78

AVG JAIL

MOST FREQUENT

AVG COMM SRV 1 2

MOST FREQUENT 5

AVG FINE 1220 1043 1515

MOST FREQUENT 1515 1155 1515

TREAT REHAB 7 8 2

722D YPSILANTI 14A J. Cedric Simpson

39536

INTOX IMPAIR DEATH INJUR ZEROT CDL MIP ID ENDGR OWPD TOTAL

MERIT DISMISS

NO PROS DISM

TRIAL ACQUIT

CONVICTIONS 1 1

TOTALS 1 1

AVG JAIL

MOST FREQUENT

AVG COMM SRV

MOST FREQUENT

AVG FINE

MOST FREQUENT

TREAT REHAB

DISTRICT	COURTS	ALL JUDGES

MERIT DISMISS	INTOX 282	X IMPAIR 24	DEATH 4	INJUR	ZEROT	CDL MIP	ID	ENDGR 8	OWPD 18	TOTAL 353
NO PROS DISM	998	63	1	3	12	1	15	27	49	1169
TRIAL ACQUIT	7	3							10	
CONVICTIONS	7393	9494	3	2	133	2066	1	142	121	19355
TOTALS	8680	9584	4	5	149	1 2098	1	177	188	20887
AVG JAIL	17	5	15	2				18	18	
MOST FREQUENT		30								
AVG COMM SRV	4	2		2				3	1	
MOST FREQUENT										
AVG FINE	1221	1079		900	814	197	25	50 1367	830	
MOST FREQUENT				1800			21	10 250	1460	
TREAT REHAB	2168	3154		39	11		4	14 22		

<sup>160</sup> Convictions reduced to Non-Alcohol offenses

CONVICTION	DISPOSITION	SUMMARY	FOR	2020	PAGE	287

DISTRICT COURTS UNKNOWN 00000

MERIT DISMISS	_	IMPAIR 6	DEATH 1	INJUR	ZEROT	CDL MIP	ID	ENDGR	OWPD 1	TOTAL 48
NO PROS DISM	158	7	1	1		4		7	11	189
TRIAL ACQUIT		1								1
CONVICTIONS	1068	1264	3	2		1877		19	25	4276
TOTALS	1260	1278	3	2	20	1	188	6 27	37	4514

AVG JAIL

MOST FREQUENT

AVG COMM SRV

MOST FREQUENT

AVG FINE

MOST FREQUENT

TREAT REHAB 219 325 3 5 8 1

<sup>32</sup> Convictions reduced to Non-Alcohol offenses

$M \cap T \oplus T \cap M$	NOTTEPOSTE	CLIMMYDA	$F \cap P$	2020

CONVICTION DISPOSITION SUMMARY FOR 2020 PAGE 289 223M GROSSE PTE 32931 Russell F. Ethridge INTOX IMPAIR DEATH INJUR ZEROT CDL MIP ID ENDGR OWPD TOTAL MERIT DISMISS 1 NO PROS DISM 1 1 TRIAL ACQUIT CONVICTIONS 3 8 11 TOTALS 5 8 13 AVG JAIL MOST FREQUENT AVG COMM SRV MOST FREQUENT AVG FINE 1300 1225 MOST FREQUENT 1375 1935 TREAT REHAB O Convictions reduced to Non-Alcohol offenses 224M GROSSE PTE FARMS Matthew R. Rumora 24361 INTOX IMPAIR DEATH INJUR ZEROT CDL MIP ID ENDGR OWPD TOTAL MERIT DISMISS 1 2 NO PROS DISM TRIAL ACQUIT CONVICTIONS 13 42 1 1 57 1 TOTALS 14 44 60 1 AVG JAIL MOST FREQUENT AVG COMM SRV MOST FREQUENT AVG FINE 2225 1661 210 1850 MOST FREQUENT 2035 1850 210 1850 TREAT REHAB 2 4

225M GROSSE PTE PARK Carl F. Jarboe 33059

INTOX IMPAIR DEATH INJUR ZEROT CDL MIP ID ENDGR OWPD TOTAL

MERIT DISMISS

NO PROS DISM 3 1 4

TRIAL ACQUIT

29 CONVICTIONS 29

TOTALS 3 29 1 33

AVG JAIL

MOST FREQUENT

AVG COMM SRV

MOST FREQUENT

AVG FINE 1147

MOST FREQUENT 1265

TREAT REHAB

O Convictions reduced to Non-Alcohol offenses

226M GROSSE PTE SHORES Matthew R. Rumora 24361

INTOX IMPAIR DEATH INJUR ZEROT CDL MIP ID ENDGR OWPD TOTAL

MERIT DISMISS

NO PROS DISM

TRIAL ACQUIT

CONVICTIONS 2 25 27

TOTALS 2 25 27

AVG JAIL

MOST FREQUENT

AVG COMM SRV

MOST FREQUENT

AVG FINE 1890 1770

MOST FREQUENT 2080 1850

TREAT REHAB 8

291
228M GROSSE PTE WOODS Theodore A. Metry 47087

INTOX IMPAIR DEATH INJUR ZEROT CDL MIP ID ENDGR OWPD TOTAL
MERIT DISMISS

NO PROS DISM 2 2 2

TRIAL ACQUIT

CONVICTIONS 3 9 12

TOTALS 5 9 114

AVG JAIL

AVG COMM SRV 15

MOST FREQUENT 30

AVG FINE 1137 1467

MOST FREQUENT 1399 2306

TREAT REHAB

1 Convictions reduced to Non-Alcohol offenses

MUNICIPAL COURTS ALL JUDGES

MERIT DISMISS	INTOX 2	IMPAIR 2	DEATH	INJUR	ZEROT	CDL	MIP	ID	ENDGR	OWPD	TOTAL 4
NO PROS DISM	6									1	7
TRIAL ACQUIT											
CONVICTIONS	21	113				1			1		136
TOTALS	29	115				1			1	1	147
AVG JAIL											
MOST FREQUENT											
AVG COMM SRV	1										
MOST FREQUENT											
AVG FINE	1978	1502				210			1850		
MOST FREQUENT	2035	1850				210			1850		

TREAT REHAB 2 12

<sup>1</sup> Convictions reduced to Non-Alcohol offenses

003P ALLEGAN Michael L. Buck 27674

INTOX IMPAIR DEATH INJUR ZEROT CDL MIP ID ENDGR OWPD TOTAL

MERIT DISMISS

NO PROS DISM

TRIAL ACQUIT

CONVICTIONS 1 1

TOTALS 1

AVG JAIL

MOST FREQUENT

AVG COMM SRV

MOST FREQUENT

AVG FINE 25

MOST FREQUENT 25

TREAT REHAB

O Convictions reduced to Non-Alcohol offenses

032P BATTLE CREEK MICHAEL L JACONETTE 47209

INTOX IMPAIR DEATH INJUR ZEROT CDL MIP ID ENDGR OWPD TOTAL MERIT DISMISS

NO PROS DISM

TRIAL ACQUIT

CONVICTIONS 1 2 3

TOTALS 1 2 3

AVG JAIL

MOST FREQUENT

AVG COMM SRV

MOST FREQUENT

AVG FINE

MOST FREQUENT

TREAT REHAB

039P BEULAH DAVID A THOMPSON 52090 INTOX IMPAIR DEATH INJUR ZEROT CDL MIP ID ENDGR OWPD TOTAL MERIT DISMISS NO PROS DISM TRIAL ACQUIT CONVICTIONS 2 2 TOTALS AVG JAIL MOST FREQUENT AVG COMM SRV MOST FREQUENT AVG FINE 66 MOST FREQUENT 100 TREAT REHAB O Convictions reduced to Non-Alcohol offenses 60702 070P CADILLAC EDWARD DENNIS VAN ALST INTOX IMPAIR DEATH INJUR ZEROT CDL MIP ID ENDGR OWPD TOTAL MERIT DISMISS NO PROS DISM TRIAL ACQUIT CONVICTIONS 1 1 TOTALS 1 1 AVG JAIL MOST FREQUENT AVG COMM SRV MOST FREQUENT AVG FINE 75

TREAT REHAB

MOST FREQUENT

75

O Convictions reduced to Non-Alcohol offenses

083P COLDWATER KIRK A KASHIAN 40499

INTOX IMPAIR DEATH INJUR ZEROT CDL MIP ID ENDGR OWPD TOTAL

MERIT DISMISS

NO PROS DISM

TRIAL ACQUIT

CONVICTIONS 1 1

TOTALS 1 1

AVG JAIL

MOST FREQUENT

AVG COMM SRV

MOST FREQUENT

200 AVG FINE

MOST FREQUENT 200

TREAT REHAB

O Convictions reduced to Non-Alcohol offenses

114P DETROIT 52722 James Plakas

INTOX IMPAIR DEATH INJUR ZEROT CDL MIP ID ENDGR OWPD TOTAL MERIT DISMISS

NO PROS DISM

TRIAL ACQUIT

CONVICTIONS 1 1

TOTALS 1 1

AVG JAIL

MOST FREQUENT

AVG COMM SRV

MOST FREQUENT

AVG FINE

MOST FREQUENT

TREAT REHAB

141P EASTPOINTE Mary Beth Kelly 40646

INTOX IMPAIR DEATH INJUR ZEROT CDL MIP ID ENDGR OWPD TOTAL

MERIT DISMISS 1 1

NO PROS DISM

TRIAL ACQUIT

CONVICTIONS

TOTALS 1

AVG JAIL

MOST FREQUENT

AVG COMM SRV

MOST FREQUENT

AVG FINE

MOST FREQUENT

TREAT REHAB

O Convictions reduced to Non-Alcohol offenses

218P GRAND RAPIDS CHRISTINA M ELMORE 68216

INTOX IMPAIR DEATH INJUR ZEROT CDL MIP ID ENDGR OWPD TOTAL MERIT DISMISS  $1 \hspace{1.5cm} 1$ 

NO PROS DISM

TRIAL ACQUIT

CONVICTIONS

TOTALS 1

AVG JAIL

MOST FREQUENT

AVG COMM SRV

MOST FREQUENT

AVG FINE

MOST FREQUENT

TREAT REHAB

CONVICTION DISPOSITION SUMMARY	FOR 2020	PAGE 297
--------------------------------	----------	----------

255P HART	BRADLEY G LAMBRIX		37708
MERIT DISMISS	INTOX IMPAIR DEATH INJUR ZEROT CDL MIP ID ENDGR	OWPD	TOTAL
NO PROS DISM			
TRIAL ACQUIT			
CONVICTIONS	1	1	2
TOTALS	1	1	2
AVG JAIL			
MOST FREQUENT			
AVG COMM SRV	4		
MOST FREQUENT	4		
AVG FINE	75	75	
MOST FREQUENT	75	75	
	2	1	
TREAT REHAB 0 Conv	rictions reduced to Non-Alcohol offenses	1	
	rictions reduced to Non-Alcohol offenses	1	22882
0 Conv	rictions reduced to Non-Alcohol offenses		
0 Conv	Pictions reduced to Non-Alcohol offenses  OALE Albert J. Neukom		
0 Conv	Pictions reduced to Non-Alcohol offenses  OALE Albert J. Neukom		
0 Conv 260P HILLSD MERIT DISMISS NO PROS DISM	Pictions reduced to Non-Alcohol offenses  OALE Albert J. Neukom		
0 Conv 260P HILLSD MERIT DISMISS NO PROS DISM TRIAL ACQUIT	Pictions reduced to Non-Alcohol offenses  OALE Albert J. Neukom		
0 Conv 260P HILLSD MERIT DISMISS NO PROS DISM TRIAL ACQUIT CONVICTIONS	Pictions reduced to Non-Alcohol offenses  OALE Albert J. Neukom		
0 Conv 260P HILLSD MERIT DISMISS NO PROS DISM TRIAL ACQUIT CONVICTIONS TOTALS	Pictions reduced to Non-Alcohol offenses  OALE Albert J. Neukom		
0 Conv 260P HILLSE MERIT DISMISS NO PROS DISM TRIAL ACQUIT CONVICTIONS TOTALS AVG JAIL	Pictions reduced to Non-Alcohol offenses  OALE Albert J. Neukom		
0 Conv 260P HILLSE MERIT DISMISS NO PROS DISM TRIAL ACQUIT CONVICTIONS TOTALS AVG JAIL MOST FREQUENT	Pictions reduced to Non-Alcohol offenses  OALE Albert J. Neukom		
0 Converge of Conv	Pictions reduced to Non-Alcohol offenses  OALE Albert J. Neukom		

TREAT REHAB

O Convictions reduced to Non-Alcohol offenses

262P HOUGHTON Fraser T. Strome 43804

INTOX IMPAIR DEATH INJUR ZEROT CDL MIP ID ENDGR OWPD TOTAL

MERIT DISMISS

NO PROS DISM

TRIAL ACQUIT

CONVICTIONS 1 1

TOTALS

AVG JAIL

MOST FREQUENT

AVG COMM SRV

MOST FREQUENT

AVG FINE

MOST FREQUENT

TREAT REHAB

O Convictions reduced to Non-Alcohol offenses

263P HOWELL MIRIAM A CAVANAUGH 61875

INTOX IMPAIR DEATH INJUR ZEROT CDL MIP ID ENDGR OWPD TOTAL MERIT DISMISS

NO PROS DISM

TRIAL ACQUIT

CONVICTIONS

TOTALS 1 1

AVG JAIL

MOST FREQUENT

AVG COMM SRV

MOST FREQUENT

AVG FINE

MOST FREQUENT

TREAT REHAB

293P IONIA Robert S. Sykes Jr. 40465

INTOX IMPAIR DEATH INJUR ZEROT CDL MIP ID ENDGR OWPD TOTAL

MERIT DISMISS

NO PROS DISM

TRIAL ACQUIT

CONVICTIONS 2 2

TOTALS 2

AVG JAIL

MOST FREQUENT

AVG COMM SRV

MOST FREQUENT

AVG FINE

MOST FREQUENT

TREAT REHAB

O Convictions reduced to Non-Alcohol offenses

298P ITHACA KRISTIN M BAKKER 49056

INTOX IMPAIR DEATH INJUR ZEROT CDL MIP ID ENDGR OWPD TOTAL

MERIT DISMISS

NO PROS DISM

TRIAL ACQUIT

CONVICTIONS 1 1

TOTALS 1 1

AVG JAIL

MOST FREQUENT

AVG COMM SRV

MOST FREQUENT

AVG FINE 250

MOST FREQUENT 250

TREAT REHAB

320P JACKSON 48973 DIANE M RAPPLEYE

INTOX IMPAIR DEATH INJUR ZEROT CDL MIP ID ENDGR OWPD TOTAL

MERIT DISMISS

NO PROS DISM

TRIAL ACQUIT

CONVICTIONS 1 1

TOTALS

AVG JAIL

MOST FREQUENT

AVG COMM SRV

MOST FREQUENT

50 AVG FINE

MOST FREQUENT 50

TREAT REHAB

O Convictions reduced to Non-Alcohol offenses

Janelle A. Lawless 33152 382P LANSING

INTOX IMPAIR DEATH INJUR ZEROT CDL MIP ID ENDGR OWPD TOTAL MERIT DISMISS

NO PROS DISM

TRIAL ACQUIT

CONVICTIONS 1 1

TOTALS 1 1

AVG JAIL

MOST FREQUENT

AVG COMM SRV

MOST FREQUENT

AVG FINE

MOST FREQUENT

TREAT REHAB

382P LANSING Richard Joseph Garcia 38996

INTOX IMPAIR DEATH INJUR ZEROT CDL MIP ID ENDGR OWPD TOTAL

MERIT DISMISS

NO PROS DISM

TRIAL ACQUIT

CONVICTIONS 1 1

TOTALS 1

AVG JAIL

MOST FREQUENT

AVG COMM SRV

MOST FREQUENT

AVG FINE

MOST FREQUENT

TREAT REHAB

O Convictions reduced to Non-Alcohol offenses

383P LAPEER BYRON KONSCHUH 38504

INTOX IMPAIR DEATH INJUR ZEROT CDL MIP ID ENDGR OWPD TOTAL

MERIT DISMISS

NO PROS DISM

TRIAL ACQUIT

CONVICTIONS 1 1

TOTALS 1 1

AVG JAIL

MOST FREQUENT

AVG COMM SRV

MOST FREQUENT

AVG FINE

MOST FREQUENT

TREAT REHAB

389P LUDINGTON Mark D. Raven 33625

INTOX IMPAIR DEATH INJUR ZEROT CDL MIP ID ENDGR OWPD TOTAL

MERIT DISMISS

NO PROS DISM

TRIAL ACQUIT

CONVICTIONS

TOTALS

AVG JAIL

MOST FREQUENT

AVG COMM SRV 1

MOST FREQUENT 1

AVG FINE

MOST FREQUENT

TREAT REHAB

O Convictions reduced to Non-Alcohol offenses

389P LUDINGTON JEFFREY C NELLIS 41953

INTOX IMPAIR DEATH INJUR ZEROT CDL MIP ID ENDGR OWPD TOTAL MERIT DISMISS

NO PROS DISM

TRIAL ACQUIT

CONVICTIONS 1 2 3

TOTALS 1 2 3

AVG JAIL

MOST FREQUENT

AVG COMM SRV 5 10

MOST FREQUENT 5 20

AVG FINE 150 50

100 MOST FREQUENT 150

TREAT REHAB 1

O Convictions reduced to Non-Alcohol offenses

411P MANISTEE THOMAS N BRUNNER 25720

INTOX IMPAIR DEATH INJUR ZEROT CDL MIP ID ENDGR OWPD TOTAL

MERIT DISMISS

NO PROS DISM

TRIAL ACQUIT

CONVICTIONS 1 1 2

1 TOTALS

AVG JAIL

MOST FREQUENT

AVG COMM SRV

MOST FREQUENT

AVG FINE 75

MOST FREQUENT 75

TREAT REHAB

O Convictions reduced to Non-Alcohol offenses

411P MANISTEE DAVID A THOMPSON 52090

INTOX IMPAIR DEATH INJUR ZEROT CDL MIP ID ENDGR OWPD TOTAL

MERIT DISMISS

NO PROS DISM

TRIAL ACQUIT

CONVICTIONS 10 10

TOTALS 10 10

AVG JAIL

MOST FREQUENT

AVG COMM SRV

MOST FREQUENT

AVG FINE 39

MOST FREQUENT

TREAT REHAB

421P MONROE CHERYL E LOHMEYER 55710

INTOX IMPAIR DEATH INJUR ZEROT CDL MIP ID ENDGR OWPD TOTAL

MERIT DISMISS

NO PROS DISM

TRIAL ACQUIT

CONVICTIONS

TOTALS

AVG JAIL

MOST FREQUENT

AVG COMM SRV

MOST FREQUENT

AVG FINE

MOST FREQUENT

TREAT REHAB

O Convictions reduced to Non-Alcohol offenses

422P MT CLEMENS Mark S. Switalski 28201

INTOX IMPAIR DEATH INJUR ZEROT CDL MIP ID ENDGR OWPD TOTAL MERIT DISMISS  $1 \hspace{1.5cm} 1 \hspace{1.5cm} 1$ 

NO PROS DISM

TRIAL ACQUIT

CONVICTIONS 1 1

TOTALS 1 1 2

AVG JAIL

MOST FREQUENT

AVG COMM SRV

MOST FREQUENT

AVG FINE

MOST FREQUENT

TREAT REHAB

515P PONTIAC LISA ORTLIEB GORCYCA 47882

INTOX IMPAIR DEATH INJUR ZEROT CDL MIP ID ENDGR OWPD TOTAL

MERIT DISMISS

NO PROS DISM

TRIAL ACQUIT

CONVICTIONS 1 1

TOTALS

AVG JAIL

MOST FREQUENT

AVG COMM SRV

MOST FREQUENT

AVG FINE

MOST FREQUENT

TREAT REHAB

O Convictions reduced to Non-Alcohol offenses

516P PORT HURON Elwood L. Brown 30069

INTOX IMPAIR DEATH INJUR ZEROT CDL MIP ID ENDGR OWPD TOTAL MERIT DISMISS

NO PROS DISM

TRIAL ACQUIT

CONVICTIONS 1 1

TOTALS 1 1

AVG JAIL

MOST FREQUENT

AVG COMM SRV

MOST FREQUENT

AVG FINE

MOST FREQUENT

TREAT REHAB

582P SAULT STE MARIE JAMES P LAMBROS 62099

INTOX IMPAIR DEATH INJUR ZEROT CDL MIP ID ENDGR OWPD TOTAL

MERIT DISMISS

NO PROS DISM

TRIAL ACQUIT

CONVICTIONS 1 3 4

TOTALS 3

AVG JAIL

MOST FREQUENT

AVG COMM SRV

MOST FREQUENT

AVG FINE

MOST FREQUENT

TREAT REHAB

O Convictions reduced to Non-Alcohol offenses

58765 620P TAWAS CITY CHRISTOPHER P MARTIN

INTOX IMPAIR DEATH INJUR ZEROT CDL MIP ID ENDGR OWPD TOTAL

MERIT DISMISS

NO PROS DISM

TRIAL ACQUIT

CONVICTIONS 1 1

TOTALS 1 1

AVG JAIL

MOST FREQUENT

AVG COMM SRV 25

MOST FREQUENT 25

AVG FINE

MOST FREQUENT

TREAT REHAB

623P TRAVERSE CITY MELANIE D STANTON 42969

INTOX IMPAIR DEATH INJUR ZEROT CDL MIP ID ENDGR OWPD TOTAL

MERIT DISMISS

NO PROS DISM

TRIAL ACQUIT

CONVICTIONS 10 10

TOTALS 10 10

AVG JAIL

MOST FREQUENT

AVG COMM SRV

MOST FREQUENT

AVG FINE

MOST FREQUENT

TREAT REHAB

O Convictions reduced to Non-Alcohol offenses

698P WEST OLIVE KENT D ENGLE 30288

INTOX IMPAIR DEATH INJUR ZEROT CDL MIP ID ENDGR OWPD TOTAL MERIT DISMISS

NO PROS DISM

TRIAL ACQUIT

CONVICTIONS 1 1

TOTALS 1

AVG JAIL

MOST FREQUENT

AVG COMM SRV

MOST FREQUENT

AVG FINE

MOST FREQUENT

TREAT REHAB

CONVICTION	DISPOSITION	SUMMARY	FOR	2020	PAGE	308

698P WEST OLIVE Mark A. Feyen 32369

INTOX IMPAIR DEATH INJUR ZEROT CDL MIP ID ENDGR OWPD TOTAL

MERIT DISMISS

NO PROS DISM

TRIAL ACQUIT

CONVICTIONS 1 1

TOTALS 1

AVG JAIL

MOST FREQUENT

AVG COMM SRV

MOST FREQUENT

AVG FINE

MOST FREQUENT

TREAT REHAB

PROBATE COURTS ALL JUDGES

MERIT DISMISS	INTOX	IMPAIR	DEATH 1	INJUR	ZEROT	CDL 3	MIP	ID	ENDGR	OWPD	TOTAL 4
NO PROS DISM											
TRIAL ACQUIT											
CONVICTIONS	3	8	2			40				1	54
TOTALS	3	8	3			43				1	58
AVG JAIL											
MOST FREQUENT											
AVG COMM SRV	2					1					
MOST FREQUENT	5										
AVG FINE	355	53				37				75	
MOST FREQUENT	560									75	
TREAT REHAB 0 Conv	1 ictions	reduce	ed to 1	Non-Alc	ohol	7 offei	nses			1	

ALL COURTS

MOST FREQUENT

210


250

ALL JUDGES


INTOX IMPAIR DEATH INJUR ZEROT CDL MIP ID ENDGR OWPD TOTAL MERIT DISMISS 341 28 1 4 5 20 9 19 427 NO PROS DISM 1053 64 1 4 12 1 15 35 52 1237 TRIAL ACQUIT 9 3 2 14 CONVICTIONS 9276 9776 29 49 136 2111 1 204 151 21733 TOTALS 10679 9871 31 59 153 1 2146 1 248 222 23411 AVG JAIL 35 6 11 116 2 33 35 MOST FREQUENT AVG COMM SRV 9 2 5 2 3 15 MOST FREQUENT

TREAT REHAB 2478 3176 1 9 39 18 58 24 163 Convictions reduced to Non-Alcohol offenses

AVG FINE 1129 1076 204 2450 795 194 250 1548 829



## Appendices For Section II



## **IMPLIED CONSENT SUSPENSIONS**

## FOR THE YEAR OF 2020

	LILD CONSENT	OCOI ENGIONO		TOR THE TEAR O	TEAR OF 2020		
	COUNTY	TOTAL I.C. SUSPENSIONS		COUNTY	TOTAL I.C. SUSPENSIONS		
1	ALCONA	3	43	LAKE	7		
2	ALGER	6	44	LAPEER	30		
3	ALLEGAN	48	45	LEELANAU	11		
4	ALPENA	18	46	LENAWEE	19		
5	ANTRIM	7	47	LIVINGSTON	61		
6	ARENAC	3	48	LUCE	2		
7	BARAGA	4	49	MACKINAC	3		
8	BARRY	24	50	MACOMB	277		
9	BAY	60	51	MANISTEE	9		
10	BENZIE	6	52	MARQUETTE	43		
11	BERRIEN	59	53	MASON	18		
12	BRANCH	14	54	MECOSTA	14		
13	CALHOUN	100	55	MENOMINEE	8		
14	CASS	14	56	MIDLAND	23		
15	CHARLEVOIX	13	57	MISSAUKEE	4		
16	CHEBOYGAN	9	58	MONROE	66		
17	CHIPPEWA	21	59	MONTCALM	21		
18	CLARE	18	60	MONTMORENCY	3		
19	CLINTON	16	61	MUSKEGON	87		
20	CRAWFORD	9	62	NEWAYGO	19		
21	DELTA	29	63	OAKLAND	407		
22	DICKINSON	10	64	OCEANA	4		
23	EATON	31	65	OGEMAW	7		
24	EMMET	10	66	ONTONAGON	2		
25	GENESEE	152	67	OSCEOLA	4		
26	GLADWIN	12	68	OSCODA	4		
27	GOGEBIC	7	69	OTSEGO	18		
28	<b>GRAND TRAVERSE</b>	51	70	OTTAWA	77		
29	GRATIOT	16	71	PRESQUE ISLE	2		
30	HILLSDALE	11	72	ROSCOMMON	6		
31	HOUGHTON	15	73	SAGINAW	121		
32	HURON	12	74	ST. CLAIR	65		
33	INGHAM	108	75	ST. JOSEPH	22		
34	IONIA	15	76	SANILAC	16		
35	IOSCO	13	77	SCHOOLCRAFT	5		
36	IRON	6	78	SHIAWASSEE	26		
37	ISABELLA	27	79	TUSCOLA	28		
38	JACKSON	102	80	VAN BUREN	24		
39	KALAMAZOO	119	81	WASHTENAW	150		
40	KALKASKA	18	82	WAYNE	808		
41	KENT	315	83	WEXFORD	16		
42	KEWEENAW	0	84	FOREIGN	183		

	OUIL	OWI	DEATH	INJURY	ZERO	CDL.04	MIP	ID	ENDGR	OWPD
ALCONA	6	13	0	0	0	0	2	0	0	1
ALGER	21	14	0	0	1	0	13	0	0	0
ALLEGAN	177	124	0	0	2	0	21	0	10	1
ALPENA	53	29	2	0	0	0	18	0	2	1
ANTRIM	42	23	0	0	0	0	6	0	2	0
ARENAC	22	24	0	0	0	0	6	0	0	0
BARAGA	17	12	1	0	0	0	20	0	0	0
BARRY	79	68	1	1	3	0	31	0	3	0
BAY	119	139	1	0	1	0	17	0	1	3
BENZIE	19	32	0	0	0	0	7	0	0	0
BERRIEN	210	139	1	2	0	0	19	0	3	20
BRANCH	31	43	0	0	1	0	12	0	2	1
CALHOUN	183	141	0	1	1	0	16	0	4	3
CASS	60	37	0	0	0	0	6	0	2	2
CHARLEVOIX	46	44	0	0	3	0	15	0	0	2
CHEBOYGAN	49	42	0	0	1	0	6	0	0	2
CHIPPEWA	93	42	0	0	0	0	18	0	1	1
CLARE	79	32	0	1	0	0	12	0	2	2
CLINTON	64	68	0	0	0	0	14	0	0	0
CRAWFORD	18	33	0	0	0	0	4	0	0	2
DELTA	84	30	0	0	2	0	51	0	0	2
DICKINSON	59	38	0	0	2	0	17	0	0	0
EATON	106	96	0	1	1	0	13	0	2	2
EMMET	66	68	0	0	0	0	13	0	2	2

	OUIL	OWI	DEATH	INJURY	ZERO	CDL.04	MIP	ID	ENDGR	OWPD
GENESEE	335	461	0	2	2	0	59	0	17	15
GLADWIN	32	50	0	0	0	0	10	0	0	0
GOGEBIC	29	19	0	0	0	0	10	0	0	1
GD.TRAVERS	E 161	89	0	0	1	0	42	0	2	0
GRATIOT	42	47	0	0	2	0	32	0	0	0
HILLSDALE	34	51	0	0	0	0	3	0	0	0
HOUGHTON	37	81	0	0	1	0	19	0	0	0
HURON	42	29	0	0	1	0	3	0	0	0
INGHAM	258	208	1	1	4	0	52	0	6	6
IONIA	72	42	1	0	1	0	23	0	2	3
IOSCO	34	63	0	0	0	0	8	0	1	1
IRON	20	16	0	0	0	0	1	0	0	0
ISABELLA	89	43	0	2	1	0	24	0	2	5
JACKSON	218	224	0	1	2	0	28	0	5	7
KALAMAZOO	321	199	0	2	1	0	29	0	5	5
KALKASKA	32	25	0	0	1	0	5	0	0	0
KENT	915	430	3	3	12	0	131	1	18	28
KEWEENAW	2	3	0	0	0	0	0	0	0	0
LAKE	16	15	0	1	1	0	5	0	0	0
LAPEER	96	92	1	1	1	0	9	0	1	3
LEELANAU	30	17	0	0	2	0	12	0	0	0
LENAWEE	90	99	0	0	0	0	30	0	0	2
LIVINGSTON	157	126	0	1	4	0	54	0	3	2
LUCE	14	9	0	0	0	0	4	0	0	0

	OUIL	OWI	DEATH	INJURY	ZERO	CDL.04	MIP	ID	ENDGR	OWPD
MACKINAC	10	18	0	0	0	0	16	0	0	0
MACOMB	644	778	2	8	4	0	100	0	9	11
MANISTEE	41	27	0	0	2	0	31	0	1	0
MARQUETTE	107	111	0	0	2	0	61	0	3	0
MASON	44	44	0	0	1	0	13	0	0	0
MECOSTA	60	24	0	0	1	0	8	0	1	2
MENOMINEE	39	30	0	0	1	0	20	0	0	1
MIDLAND	96	63	0	1	3	0	19	0	4	1
MISSAUKEE	28	22	0	1	2	0	13	0	0	0
MONROE	152	173	1	2	5	0	18	0	0	1
MONTCALM	91	53	0	0	2	0	30	0	1	3
MONTMORENC	Y 22	9	0	0	0	0	0	0	1	0
MUSKEGON	360	163	0	2	12	0	47	0	5	4
NEWAYGO	85	69	1	2	3	0	9	0	1	1
OAKLAND	971	900	3	7	10	0	174	0	34	14
OCEANA	76	27	0	0	1	0	10	0	1	1
OGEMAW	14	25	0	0	0	0	3	0	0	0
ONTONAGON	13	11	0	0	0	0	4	0	0	0
OSCEOLA	16	19	1	0	1	0	4	0	1	0
OSCODA	17	11	0	0	0	0	1	0	0	1
OTSEGO	92	54	0	1	0	0	11	0	1	0
OTTAWA	379	120	2	2	6	0	124	0	12	4
PRESQUE IS	SLE15	12	1	0	0	0	5	0	1	0
ROSCOMMON	28	34	0	0	1	0	5	0	2	0

	OUIL	OWI	DEATH	INJURY	ZERO	CDL.04	MIP	ID	ENDGR	OWPD
SAGINAW	196	224	0	0	2	0	48	0	5	2
ST. CLAIR	229	164	0	0	2	0	40	0	5	4
ST. JOSEPH	H 62	56	0	0	1	0	8	0	1	3
SANILAC	44	50	0	0	0	0	7	0	0	1
SCHOOLCRAE	FT 8	10	0	0	0	0	2	0	0	0
SHIAWASSEE	77	59	0	1	0	0	14	0	3	2
TUSCOLA	79	61	0	1	1	0	12	0	6	1
VAN BUREN	119	105	1	0	4	0	10	0	4	2
WASHTENAW	227	265	1	0	4	0	56	0	8	9
WAYNE	1100	1962	5	9	19	0	128	0	36	23
WEXFORD	37	39	0	1	1	0	22	0	0	0
FOREIGN	322	311	1	1	7	1	116	0	4	6

COURT			JUDGE	IMMOBILIZATIONS
007C	ALPENA	47932	BENJAMIN T BOLSER	1
008C	ANN ARBOR	22850	DAVID SCOTT SWARTZ	4
008C	ANN ARBOR	30360	ARCHIE CAMERON BROWN	2
008C	ANN ARBOR	33182	DARLENE A. O'BRIEN	3
008C	ANN ARBOR	55348	CAROL ANNE KUHNKE	1
033C	BAY CITY	28575	JOSEPH K. SHEERAN	1
040C	BIG RAPIDS	41542	SCOTT P. HILL-KENNEDY	2
040C	BIG RAPIDS	49075	PETER JAKLEVIC	1
084C	CORUNNA	36073	WARD L. CLARKSON	1
114C	DETROIT	11082	ULYSSES W. BOYKIN	1
211C	GAYLORD	28815	MICHAEL K. COOPER	1
211C	GAYLORD	64015	GEORGE J MERTZ	2
216C	GRAND HAVEN	34879	KAREN JONGEKRIJG MIED	EMA 15
216C	GRAND HAVEN	44682	JON H. HULSING	8
253C	HARRISON	47899	ROY G MIENK	1
263C	HOWELL	30990	MICHAEL P. HATTY	3
263C	HOWELL	35307	L. SUZANNE GEDDIS	5
294C	IRON MOUNTAIN	36160	MARY BROUILLETTE BARG	LIND 2
294C	IRON MOUNTAIN	48885	CHRISTOPHER S. NIMOMI	YA 2
350C	KALAMAZOO	46950	GARY C. GIGUERE JR.	3
380C	LAKE CITY	27271	WILLIAM M. FAGERMAN	1
383C	LAPEER	26095	NICK O. HOLOWKA	15
418C	MIDLAND	44233	MICHAEL J. BEALE	2
418C	MIDLAND	52700	STEPHEN P. CARRAS	1

COURT			JUDGE	IMMOBILIZATIONS		
421C	MONROE	33070	DANIEL S WHITE	3		
421C	MONROE	35050	MICHAEL A. WEIPERT	2		
422C	MT CLEMENS	36763	JOSEPH TOIA	2		
422C	MT CLEMENS	43816	JENNIFER M. FAUNCE	2		
422C	MT CLEMENS	48507	DIANE M. DRUZINSKI	1		
422C	MT CLEMENS	61759	JAMES M MACERONI	1		
426C	MT PLEASANT	33313	MARK H. DUTHIE	1		
515C	PONTIAC	23289	JAMES M. ALEXANDER	20		
515C	PONTIAC	27910	MARTHA ANDERSON	13		
515C	PONTIAC	28006	RAE LEE CHABOT	18		
515C	PONTIAC	28180	PHYLLIS C. MCMILLEN	5		
515C	PONTIAC	34867	LEO BOWMAN	7		
515C	PONTIAC	34884	DENISE KAREN LANGFORD	-MORRIS 12		
515C	PONTIAC	42865	NANCI J. GRANT	17		
515C	PONTIAC	44761	CHERYL A. MATTHEWS	16		
515C	PONTIAC	47372	MICHAEL D. WARREN	9		
515C	PONTIAC	51284	JEFFREY S MATIS	11		
515C	PONTIAC	51394	DANIEL PATRICK O'BRIE	N 15		
515C	PONTIAC	55039	HALA Y JARBOU	7		
515C	PONTIAC	56595	SHALINA D. KUMAR	10		
541C	REED CITY	52670	KIMBERLY L BOOHER	1		
580C	SAGINAW	32605	TERRY L. CLARK	4		
580C	SAGINAW	42025	DAVID D HOFFMAN	4		
580C	SAGINAW	45016	ALFRED T. FRANK	1		

COURT			JUDGE	IMMOBILIZATIONS		
580C	SAGINAW	48651	ANDRE R BORRELLO	1		
590C	ST JOSEPH	32275	ANGELA PASULA	4		
001D	ADRIAN	28028	JONATHAN L POER	3		
003D	ALLEGAN	31714	JOSEPH S. SKOCELAS	1		
004D	ALLEN PARK	38555	RICHARD A. PAGE	1		
010D	ATLANTA	47932	BENJAMIN T BOLSER	4		
030D	BAD AXE	40360	DAVID B. HERRINGTON	3		
032D	BATTLE CREEK	42177	PAUL K BEARDSLEE	5		
033D	BAY CITY	34342	MARK E JANER	2		
033D	BAY CITY	36209	TIMOTHY J. KELLY	1		
040D	BIG RAPIDS	49075	PETER JAKLEVIC	8		
042D	BLOOMFIELD HI	LLS 44512	DIANE D'AGOSTINI	6		
042D	BLOOMFIELD HI	LLS 47112	MARC B. BARRON	1		
070D	CADILLAC	46531	AUDREY D VAN ALST	2		
072D	CARO	11003	FRED L. BORCHARD	3		
079D	CHELSEA	39536	J. CEDRIC SIMPSON	1		
084D	CORUNNA	36073	WARD L. CLARKSON	3		
180D	FARMINGTON	30534	JAMES BRADY	6		
180D	FARMINGTON	31818	MARLA E. PARKER	8		
183D	FENTON	26329	MARK C. MCCABE	2		
210D	GARDEN CITY	25732	RICHARD L. HAMMER JR.	1		
218D	GRAND RAPIDS	29139	JEANINE NEMESI LAVILL	Ξ 16		
218D	GRAND RAPIDS	40667	KIMBERLY A. SCHAEFER	2		
218D	GRAND RAPIDS	43814	MICHAEL J DISTEL	1		

COURT			JUDGE	IMMOBILIZATIONS
218D	GRAND RAPIDS	58329	JENNIFER FABER	3
261D	HOLLAND	37957	SUSAN A. JONAS	1
298D	ITHACA	30191	STEWART D. MCDONAL	D 1
320D	JACKSON	58019	DANIEL A GOOSTREY	1
382D	LANSING	61500	STACIA J BUCHANAN	1
383D	LAPEER	30249	LAURA CHEGER BARNA	RD 14
387D	LIVONIA	35676	SEAN P KAVANAGH	2
389D	LUDINGTON	23335	PETER J. WADEL	2
413D	MARQUETTE	40816	ROGER W. KANGAS	8
413D	MARQUETTE	55335	KARL WEBER	1
418D	MIDLAND	49909	MICHAEL D CARPENTE	R 7
421D	MONROE	21847	JACK VITALE	6
426D	MT PLEASANT	33313	MARK H. DUTHIE	1
428D	MUSKEGON	46458	RAYMOND J KOSTRZEW	A JR 1
430D	MARINE CITY	24361	MATTHEW R. RUMORA	1
430D	MARINE CITY	47897	MICHAEL L HULEWICZ	11
514D	PLYMOUTH	38777	MICHAEL J. GEROU	2
516D	PORT HURON	57387	JOHN D. MONAGHAN	1
544D	ROCHESTER	37601	NANCY TOLWIN CARNI	AK 9
544D	ROCHESTER	40515	JULIE A. NICHOLSON	4
544D	ROCHESTER	42708	LISA L. ASADOORIAN	4
549D	ROSCOMMON	37857	RICHARD E. NOBLE	2
580D	SAGINAW	27637	MARK RANDALL JURRE	NS 4
580D	SAGINAW	32605	TERRY L. CLARK	4

COURT		JU	DGE	IMMOBILIZATIONS
580D	SAGINAW	42025	DAVID D HOFFMAN	8
580D	SAGINAW			7
585D	SOUTHGATE	15674	JAMES A. KANDREVAS	9
590D	ST JOSEPH	32275	ANGELA PASULA	4
590D	ST JOSEPH	42878	CHARLES T. LASATA	2
591D	STANDISH	43739	ALLEN C. YENIOR	1
591D	STANDISH	46137	RICHARD E. VOLLBACH	JR. 5
620D	TAWAS CITY	58765	CHRISTOPHER P MARTIN	9
684D	WATERFORD	42390	Richard D. KUHN, JR.	7
689D	WESTLAND	37975	SANDRA A. FERENCE CI	CIRELLI 2
689D	WESTLAND	46434	MARK A. MCCONNELL	2
690D	WHITE CLOUD	31607	H. KEVIN DRAKE	10
690D	WHITE CLOUD	60988	MELISSA K DYKMAN	1
691D	WOODHAVEN	32550	JAMES KURT KERSTEN	1
691D	WOODHAVEN	35803	MICHAEL K. MCNALLY	3
691D	WOODHAVEN	54946	JENNIFER COLEMAN HES	SON 6
721D	YPSILANTI TWP	14B 25389	CHARLES J POPE	1
UNKNOW	N			78
TOTAL				592

		2020 VEHI	CLE FOR	RFEITURE REP	ORT	PAGE	1
COURT			JU	JDGE		FORFE	EITS
216C	GRAND HAVEN	3	4879	KAREN JONGE	KRIJG MIEDEMA		1
216C	GRAND HAVEN	4	4682	JON H. HULS	ING		1
515C	PONTIAC	3	4884	DENISE KARE	N LANGFORD-MO	RRIS	1
413D	MARQUETTE	4	0816	ROGER W. KA	NGAS		2
				TOTAL			5

COURT			JUDGE	IMMOBILIZATIONS
216C	GRAND HAVEN	34879	KAREN JONGEKRIJG MIEDEM	A 1
263C	HOWELL	35307	L. SUZANNE GEDDIS	1
515C	PONTIAC	23289	JAMES M. ALEXANDER	11
515C	PONTIAC	27910	MARTHA ANDERSON	7
515C	PONTIAC	28006	RAE LEE CHABOT	13
515C	PONTIAC	28180	PHYLLIS C. MCMILLEN	3
515C	PONTIAC	34867	LEO BOWMAN	4
515C	PONTIAC	34884	DENISE KAREN LANGFORD-MO	ORRIS 7
515C	PONTIAC	42865	NANCI J. GRANT	9
515C	PONTIAC	44761	CHERYL A. MATTHEWS	7
515C	PONTIAC	47372	MICHAEL D. WARREN	4
515C	PONTIAC	51284	JEFFREY S MATIS	8
515C	PONTIAC	51394	DANIEL PATRICK O'BRIEN	6
515C	PONTIAC	55039	HALA Y JARBOU	2
515C	PONTIAC	56595	SHALINA D. KUMAR	4
216D	GRAND HAVEN	43747	CRAIG E BUNCE	3
218D	GRAND RAPIDS	58329	JENNIFER FABER	1
254D	HARRISVILLE	39644	LAURA A FRAWLEY	1
261D	HOLLAND	37957	SUSAN A. JONAS	2
264D	HUDSONVILLE	43747	CRAIG E BUNCE	1
387D	LIVONIA	29828	KATHLEEN J. MCCANN	40
387D	LIVONIA	35676	SEAN P KAVANAGH	26
418D	MIDLAND	49909	MICHAEL D CARPENTER	8
516D	PORT HURON	57387	JOHN D. MONAGHAN	1
541D	REED CITY	52670	KIMBERLY L BOOHER	1

(PRG/D	R/8410)	2020	IMMOBILIZ	ATION REPORT FOR 904 SUSPENSIONS PA	AGE 2
544D	ROCHESTER		37601	NANCY TOLWIN CARNIAK	8
580D	SAGINAW		32605	TERRY L. CLARK	8
585D	SOUTHGATE		15674	JAMES A. KANDREVAS	6
590D	ST JOSEPH		31356	GARY J. BRUCE	2
590D	ST JOSEPH		32275	ANGELA PASULA	6
590D	ST JOSEPH		38007	ARTHUR COTTER	5

(PRG/DI	R/8410)	2020	IMMOBILI	ZATION	REPORT	FOR	904	SUSPENSION	NS P	AGE	3
COURT				JUDGE				IMMOBI]	LIZATI	ONS	
592D	STANTON	:	28528	DONALI	OR. HE	MING	SEN			6	
620D	TAWAS CITY		58765	CHRIST	TOPHER	P MAI	RTIN			4	
691D	WOODHAVEN		54946	JENNI	FER COL	EMAN	HES	SON		2	
UNKNOWI	N									4	
TOTAL										222	

2020 SANCTIONS TAKEN BY THE SECRETARY OF STATE							PAGE 1			
SANCTION	OUIL	OWI	DEATH	INJURY	ZERO T	CDL.04	MIP	ID	ENDGR	TOTALS
REVOCATIO	N/DENI 2982		29	49	7				56	3800
REVOCATION										
SUSPENSIO	N	1								
SUSPENSION FOLLOWED BY RESTRICTIONS 5033						179			145	5473
RESTRICTI	-	8837			126					8963