

# Michigan Flu Focus

Weekly Influenza Surveillance Report



**Editor: Sue Kim, MPH** 

Editor Email: KimS2@michigan.gov

May 17, 2019

Vol. 16; No.32

Week Ending May 11, 2019 | WEEK 19

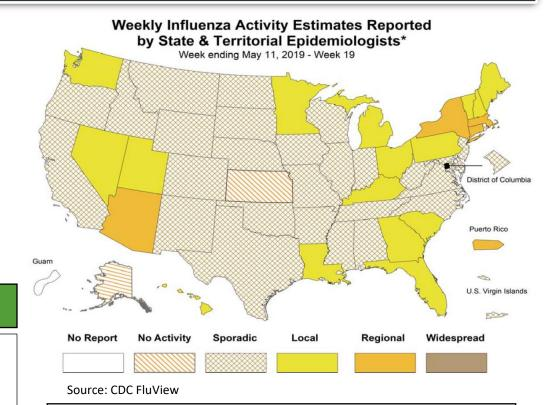
Michigan Influenza Activity						
No Activity						
Sporadic						
<u>Local</u>						
Regional						
Widespread						

<sup>\*</sup>Clicking on the current activity level will direct you to the CDC webpage defining each activity level for the geographic spread of influenza

### **Updates of Interest**

The Michigan Department of Health and Human Services (MDHHS) has updated the Swine Variant Influenza Toolkit and Swine Variant Influenza Toolkit Templates for Michigan Local Health Departments for 2019. The Swine Variant Influenza Toolkit Templates contain editable templates to help local health departments in planning for and responding to suspected influenza outbreaks associated with swine at agricultural fairs and exhibits.

These resources can be accessed at the Communicable Disease Information and Resources website at <a href="www.michigan.gov/cdinfo/">www.michigan.gov/cdinfo/</a> under the Influenza topic; Swine Variant Influenza.

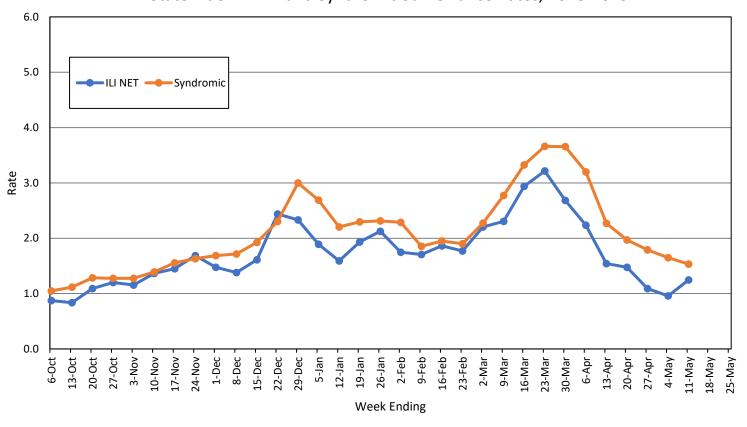


### **Influenza-associated Pediatric Mortality**

One (1) pediatric influenza (A/H1N1-09) death has been confirmed by MDHHS for the 2018-2019 flu season. Nationally, 109 influenza-associated pediatric deaths have been reported thus far for the 2018-2019 flu season.

- Number of reports by region: 28 total [C(9), N(3), SE(11), SW(5)]
- Proportion of visits due to ILI: ↑ 1.2% (regional baseline\*: 1.8%)
- A total of 128 patient visits due to ILI were reported out of 10,274 office visits

#### MI Statewide ILI NET and Syndromic Surveillance Rates, 2018-2019



# National Surveillance

In the United States, 1.5% of outpatient visits were due to influenza-like illness (ILI), which is below the national baseline of 2.2%.

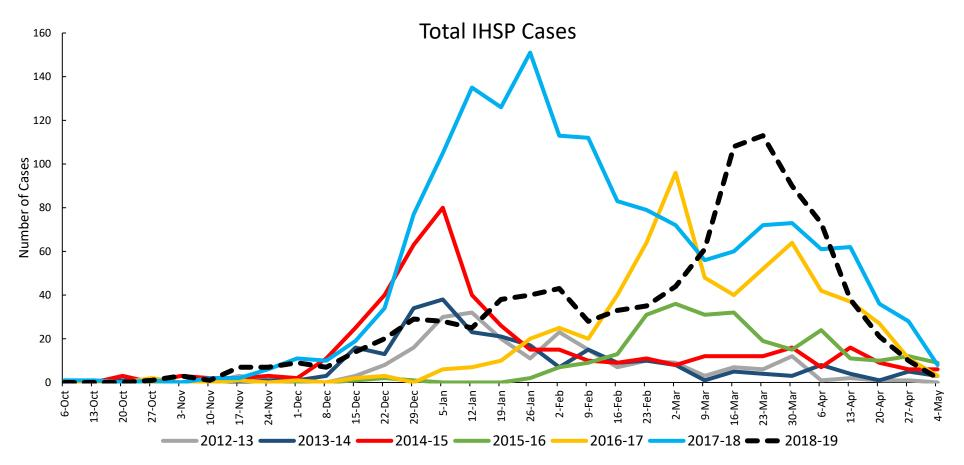
Become a sentinel provider!

Contact Shelly Doebler at DoeblerM@michigan.gov

<sup>\*</sup>Regional baseline is developed by calculating the mean percentage of patient visits for ILI during non-influenza weeks for the previous three seasons and adding two standard deviations.

### **Influenza Hospitalization Surveillance Project**

The CDC Influenza Hospitalization Surveillance Project (IHSP) provides population-based rates of hospitalization due to severe influenza-related illness through active surveillance and chart review of lab-confirmed cases from Oct. 1, 2018 until Apr. 30, 2019, for Clinton, Eaton, Ingham, Genesee, and Washtenaw counties. Since Oct. 1, there have been **932 (120 pediatric, 812 adult)** influenza-related hospitalizations reported in the catchment area for the 2018-2019 season.



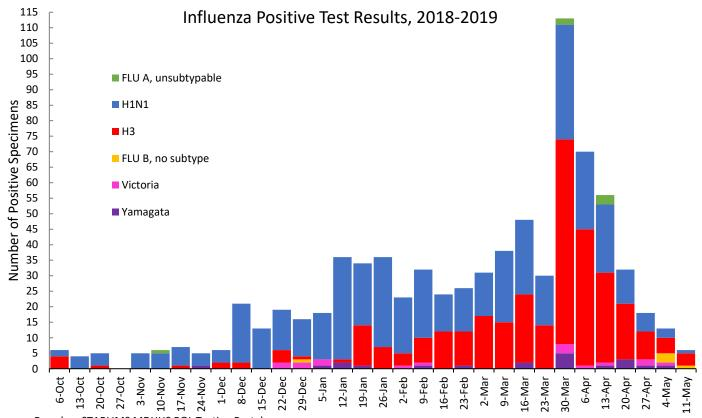
Washtenaw County was added in 2017-2018

# **Laboratory Surveillance**

### **Week Ending May 11**

MDHHS Bureau of Laboratories reported 12 new positive influenza results (5C, 1N, 1SE, 5SW)

Respiratory Virus	# Pos	sitive Resp	Overall	2017-18		
	С	N	SE	sw	Total	Total
2009 A/H1N1pdm	210	24	57	150	441	80
Influenza A/H3	156	12	25	121	314	579
Influenza B	4	11	12	14	41	220
Total	370	47	94	285	796	879



Based on STARLIMS MDHHS BOL Testing Portal

Note: Flu B subtyping will be reported based on MDHHS BOL testing runs (roughly each month) and will be backtracked into this graph Most recent MDHHS BOL Flu B subtyping run: May 2, 2019

### Michigan Sentinel Clinical Lab Respiratory Virus Data

Ten (10) sentinel clinical labs (2SE, 1SW, 7C, 0N) reported during this week

#### **SE Region**

- Influenza A: low-slightly elevated; decreasing
- Influenza B: moderate; steady
- · Parainfluenza: moderate; increasing
- RSV: low
- Adenovirus: low
- hMPV: moderate; increasing

#### **Central Region**

- Influenza A: low-slightly elevated; decreasing
- Influenza B: low-slightly elevated; variable
- Parainfluenza: low-slightly elevated
- RSV: sporadic-low
- Adenovirus: low
- hMPV: sporadic-slightly elevated

#### **SW Region**

- Influenza A: low
- Influenza B: low
- Parainfluenza: slightly elevated
- RSV: low
- Adenovirus: sporadic-low
- hMPV: low

#### **North Region**

- Influenza A: no data available
- Influenza B: no data available
- Parainfluenza: no data available
- RSV: no data available
- Adenovirus: no data available
- hMPV: no data available

There were 2 new respiratory viral outbreaks (OC, 1N, 1SE, OSW) reported to MDHHS during this time period.

Respiratory outbreaks for the 2018-2019 season are listed in the table below.

Facility Type		N	SE	sw	Total	2016-2017 Total	2017-2018 Total
Schools: K-12 & College		2	3	1	9	25	14
Long-term Care / Assisted Living Facility		6	22	13	59	138	238
Healthcare Facility		0	0	0	1	23	4
Daycare		0	0	0	0	3	4
Homeless Shelter		0	1	0	1	1	0
Correctional Facility		5	0	1	8	2	10
Other		0	0	0	0	3	0
Total		13	26	15	78	195	270

### Did you know?

Congregate setting outbreaks of viral respiratory illnesses are required to be reported to your local health department? See:

- Influenza Guidance for Healthcare Providers
- <u>Guideline for influenza and</u>
  <u>Respiratory Virus Outbreaks in</u>
  <u>Long-Term Care Facilities</u>

## **FluBytes**

- Influenza Surveillance Updates
- High-tech Fix Hopes to Tackle H3N2 Vaccine Problems
- <u>First Human Infection with Avian Influenza A(H5N1) Virus Since Sept. 2017</u> <u>Reported in Nepal</u>
- New Study: First Influenza Infection Affecting Later Illness
- Increasing Influenza Vaccination in Health Care Workers
- Flu Vaccine Tied to Lower Mortality in Heart Failure Patients

# **MDHHS Contributors**

Bureau of Epidemiology and Population Health -

S. Bidol, MPH, S. Kim, MPH

**Bureau of Family Health Services –** 

M. Doebler, MPH

Bureau of Labs – B. Robeson, MT, V. Vavricka, MS

For questions or to be added to the distribution list, please contact Sue Kim at KimS2@michigan.gov