

Michigan Flu Focus

Weekly Influenza Surveillance Report

Editor Email: <a>EckelS1@michigan.gov

May 25, 2018

RICK SNYDER, GOVERNOR I NICK LYON, DIRECTOR

Michigan Department of He

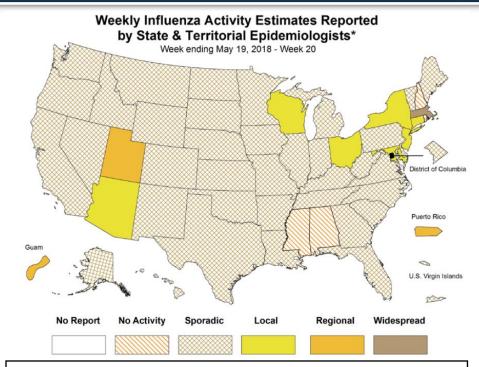
Week Ending May 19, 2018 | WEEK 20

*Clicking on the current activity level will direct you to the CDC webpage defining each activity level for the geographic spread of influenza

Updates of Interest

The Michigan flu code has officially been decreased from **Local** activity to **Sporadic** activity for the first week (Week 20).

See Michigan Influenza Activity, above, for an overview of flu activity definitions.



Influenza-associated Pediatric Mortality

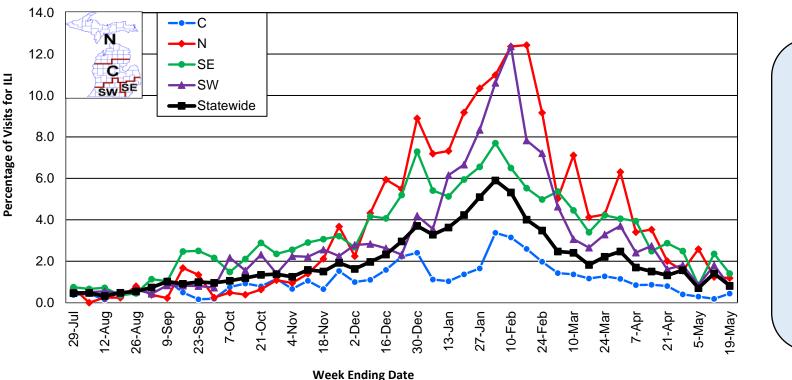
To date, two (2) pediatric influenza deaths (A/H3) have been confirmed by MDHHS for the 2017-2018 flu season. Nationally, 169 influenzaassociated pediatric deaths have been reported thus far for the 2017-2018 flu season.

Sentinel Provider Surveillance

- Number of reports by region: 31 total [C(8), N(3), SE(14), SW(6)]
- Proportion of visits due to ILI: ↓ 0.8% (regional baseline*: 1.8%)
- A total of 90 patient visits due to ILI were reported out of 10,959 office visits

*Regional baseline is developed by calculating the mean percentage of patient visits for ILI during non-influenza weeks for the previous three seasons and adding two standard deviations.





Become a Sentinel Provider! Contact: EckelS1@michigan.gov

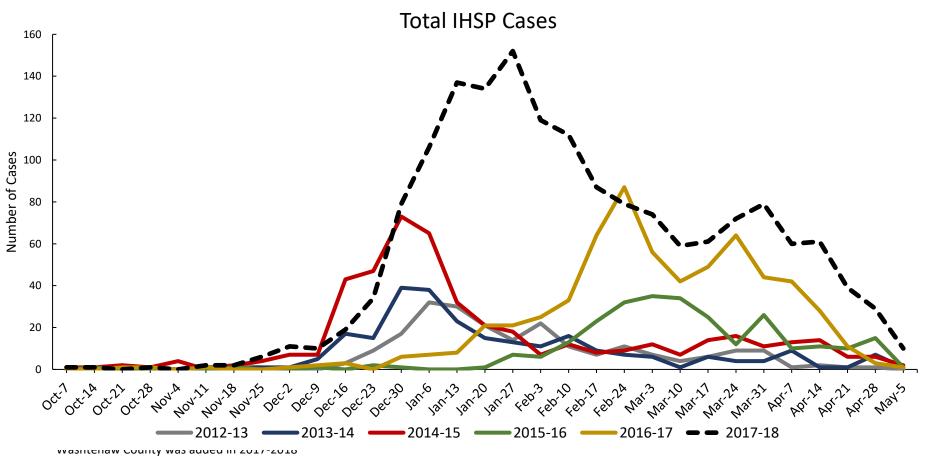
National Surveillance

In the United States, 1.2% of outpatient visits were due to influenza-like illness, which is below the national baseline of 2.2%.

Week Ending May 19

Influenza Hospitalization Surveillance Project

The CDC Influenza Hospitalization Surveillance Project (IHSP) provides population-based rates of hospitalization due to severe influenza-related illness through active surveillance and chart review of lab-confirmed cases from Oct. 1, 2017 until Apr. 30, 2018, for Clinton, Eaton, Ingham, Genesee, and Washtenaw counties. Since Oct. 1, there have been a total of **1,636 (149 pediatric, 1,487 adult)** influenza-related hospitalizations reported in the catchment area for the 2017-2018 season.

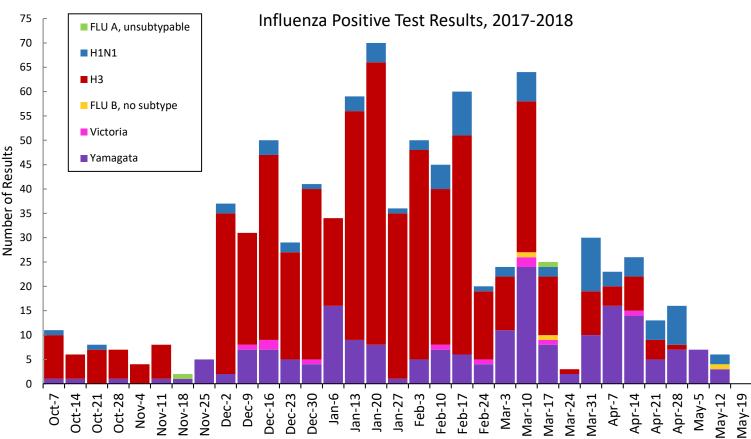


*Surveillance period has ended as of April 30th, 2018 and will resume October 1st, 2018

Week Ending May 19

MDHHS Bureau of Laboratories reported no new positive influenza results (OC, ON, OSE, OSW).

Respiratory Virus	# Pos	Quarall			
	С	N	SE	SW	Overall Total
2009 A/H1N1pdm	28	4	22	26	80
Influenza A/H3	214	41	105	219	579
Influenza B	68	15	49	88	220
Total	310	60	176	333	879



Michigan Sentinel Clinical Lab Respiratory Virus Data

Seven (7) sentinel clinical labs (1SE, 2SW, 4C, 0N) reported during this week

SE Region

- Influenza A: low/sporadic
- Influenza B: low/sporadic
- Parainfluenza: no data available
- RSV: low/sporadic
- Adenovirus: no data available
- hMPV: no data available

Central Region

- Influenza A: low/sporadic
- Influenza B: low/sporadic
- Parainfluenza: low
- RSV: low
- Adenovirus: sporadic
- hMPV: low/sporadic

SW Region

- Influenza A: low/sporadic
- Influenza B: low/sporadic
- Parainfluenza: low
- RSV: low
- Adenovirus: sporadic
- hMPV: low; decreasing

North Region

• No data available

Based on STARLIMS MDHHS BOL Testing Portal

Note: Flu B subtyping will be reported based on MDHHS BOL testing runs (roughly each month) and will be backtracked into this graph Latest MDHHS BOL Flu B subtyping run: May 11, 2018.

Week Ending May 19

There were no (ON, OC, OSE, OSW) new respiratory viral outbreak reported to MDHHS during this time period.

Respiratory outbreaks for the 2017-2018 season are listed in the table below.

Facility Type	С	N	SE	SW	Total	2015-2016 Total	2016-2017 Total
Schools: K-12 & College	9		2	3	14	10	25
Long-term Care / Assisted Living Facility	93	10	66	69	238	60	138
Healthcare Facility			2		4	11	23
Daycare				2	4	2	3
Homeless Shelter						0	1
Correctional Facility		4	1	4	10	2	2
Other						2	3
Total		14	71	78	270	87	195

Did you know?

Congregate setting outbreaks of viral respiratory illnesses are required to be reported to your local health department? See:

- Influenza Guidance for Healthcare Providers
- Guideline for influenza and Respiratory Virus Outbreaks in Long-Term Care Facilities

FluBytes

<u>Seasonal Flu Economic Burden: Updated</u>
<u>Estimate Puts Annual US Flu Price Tag at</u>
<u>\$11.2 Billion</u>

MDHHS Contributors

Bureau of Family Health Services -

Bureau of Epidemiology and Population Health –

S. Bidol, MPH, S. Eckel, MPH, S. Kim, MPH, M. Ladisky

Bureau of Labs – B. Robeson, MT, V. Vavricka, MS

For questions or to be added to the distribution list, please contact Seth Eckel at <u>EckelS1@michigan.gov</u>