

Michigan Flu Focus

Weekly Influenza Surveillance Report



Editor: Sue Kim, MPH

Editor Email: KimS2@michigan.gov

February 8, 2019

Vol. 16; No.18

Week Ending February 2, 2019 | WEEK 5

| Michigan Influenza Activity | | | | | |
|-----------------------------|--|--|--|--|--|
| No Activity | | | | | |
| Sporadic | | | | | |
| Local | | | | | |
| Regional | | | | | |
| <u>Widespread</u> | | | | | |

^{*}Clicking on the current activity level will direct you to the CDC webpage defining each activity level for the geographic spread of influenza

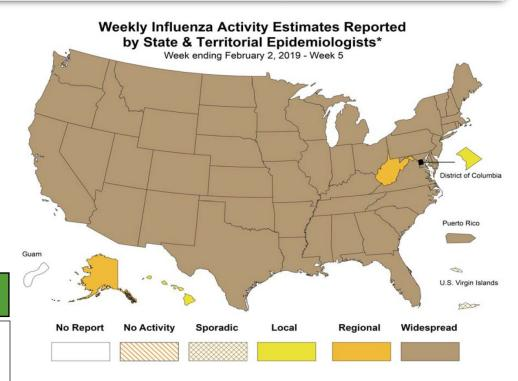
Updates of Interest

The Michigan Department of Health & Human Services Bureau of Laboratories (MDHHS BOL) has updated their virology/microbiology test requisition form (**DCH-0583**) to collect patient status information. This is located below where you select influenza (PCR/culture) testing. Please update to the newest version (see link below) and include patient status at the time of specimen collection (inpatient, outpatient, or unknown) if available.

Please contact MDHHS for any questions at 517-335-8165.

Link: https://www.michigan.gov/documents/DCH-

0583TEST REQUEST 7587 7.pdf



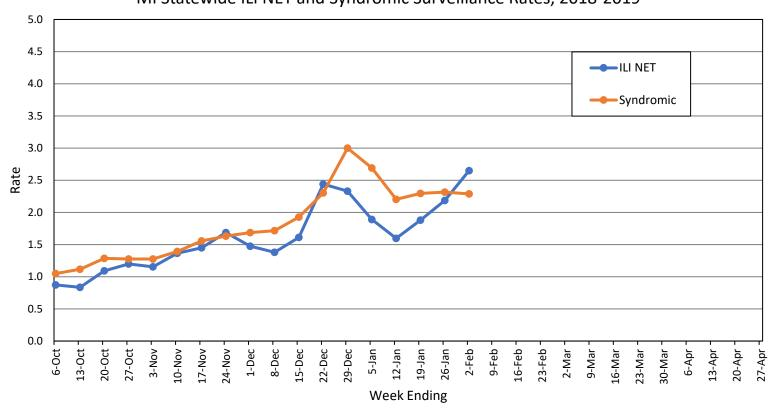
Source: CDC FluView

Influenza-associated Pediatric Mortality

One (1) pediatric influenza (A/H1N1-09) death has been confirmed by MDHHS for the 2018-2019 flu season. Nationally, 28 influenza-associated pediatric deaths have been reported thus far for the 2018-2019 flu season.

- Number of reports by region: 34 total [C(10), N(3), SE(14), SW(7)]
- Proportion of visits due to ILI: ↑ 2.6% (regional baseline*: 1.8%)
- A total of 224 patient visits due to ILI were reported out of 8,454 office visits

MI Statewide ILI NET and Syndromic Surveillance Rates, 2018-2019



National Surveillance

In the United States, 4.3% of outpatient visits were due to influenza-like illness (ILI), which is above the national baseline of 2.2%.

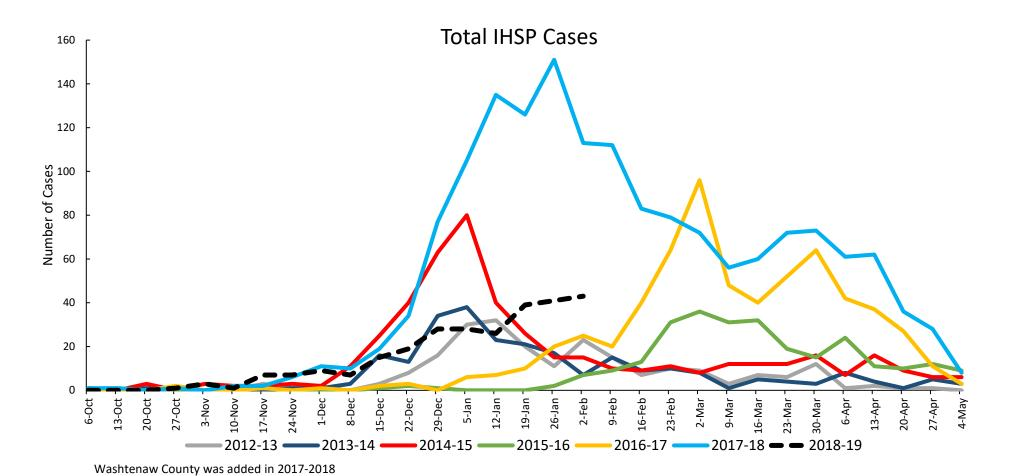
Become a sentinel provider!

Contact Shelly Doebler at DoeblerM@michigan.gov

^{*}Regional baseline is developed by calculating the mean percentage of patient visits for ILI during non-influenza weeks for the previous three seasons and adding two standard deviations.

Influenza Hospitalization Surveillance Project

The CDC Influenza Hospitalization Surveillance Project (IHSP) provides population-based rates of hospitalization due to severe influenza-related illness through active surveillance and chart review of lab-confirmed cases from Oct. 1, 2018 until Apr. 30, 2019, for Clinton, Eaton, Ingham, Genesee, and Washtenaw counties. Since Oct. 1, there have been **274 (44 pediatric, 230 adult)** influenza-related hospitalizations reported in the catchment area for the 2018-2019 season.

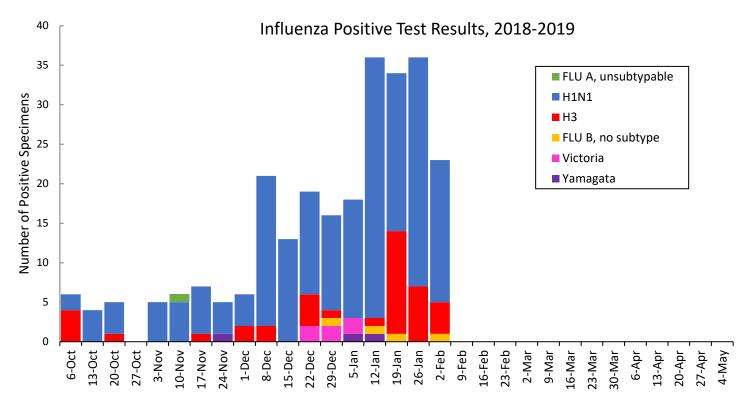


Laboratory Surveillance

Week Ending February 2

MDHHS Bureau of Laboratories reported 8 new positive influenza results (6C, 1N, 0SE, 1SW)

| Despirator / Virus | # Pos | sitive Resp | Overall | 2017-18 | | |
|--------------------|-------|-------------|---------|---------|-------|-------|
| Respiratory Virus | С | N | SE | sw | Total | Total |
| 2009 A/H1N1pdm | 86 | 14 | 33 | 65 | 198 | 80 |
| Influenza A/H3 | 21 | 3 | 5 | 8 | 37 | 579 |
| Influenza B | 1 | 0 | 8 | 1 | 10 | 220 |
| Total | 108 | 17 | 46 | 74 | 245 | 879 |



Based on STARLIMS MDHHS BOL Testing Portal

Note: Flu B subtyping will be reported based on MDHHS BOL testing runs (roughly each month) and will be backtracked into this graph Most recent MDHHS BOL Flu B subtyping run: January 11, 2019

Michigan Sentinel Clinical Lab Respiratory Virus Data

Eleven (11) sentinel clinical labs (3SE, 2SW, 5C, 1N) reported during this week

SE Region

- Influenza A: moderate; steady or slight decrease
- Influenza B: low
- Parainfluenza: low; slight decrease
- RSV: moderate; steady or slight decrease
- Adenovirus: low
- hMPV: low-moderate

Central Region

- Influenza A: low-moderate
- Influenza B: sporadic
- Parainfluenza: low
- RSV: low; some decreases
- Adenovirus: low
- hMPV: sporadic-very low

SW Region

- Influenza A: moderate; slight decrease
- Influenza B: sporadic
- Parainfluenza: very low
- RSV: moderate; steady
- Adenovirus: sporadic-low
- hMPV: sporadic-very low

North Region

- Influenza A: increased; steady
- Influenza B: sporadic-low
- Parainfluenza: no data available
- RSV: low
- Adenovirus: no data available
- hMPV: no data available

There were two (1N, 0C, 1SE, 0SW) new respiratory viral outbreaks reported to MDHHS during this time period.

Respiratory outbreaks for the 2018-2019 season are listed in the table below.

| Facility Type | С | N | SE | sw | Total | 2016-2017 Total | 2017-2018 Total |
|---|---|---|----|----|-------|--------------------|--------------------|
| Schools: K-12 & College | 2 | 1 | 0 | 1 | 4 | 25 | 14 |
| Long-term Care / Assisted Living Facility | 5 | 1 | 3 | 2 | 11 | 138 | 238 |
| Healthcare Facility | 1 | 0 | 0 | 0 | 1 | 23 | 4 |
| Daycare | | 0 | 0 | 0 | 0 | 3 | 4 |
| Homeless Shelter | | 0 | 1 | 0 | 1 | 1 | 0 |
| Correctional Facility | | 1 | 0 | 0 | 1 | 2 | 10 |
| Other | | 0 | 0 | 0 | 0 | 3 | 0 |
| Total | | 3 | 4 | 3 | 18 | 195 | 270 |

Did you know?

Congregate setting outbreaks of viral respiratory illnesses are required to be reported to your local health department? See:

- <u>Influenza Guidance for</u> <u>Healthcare Providers</u>
- <u>Guideline for influenza and</u>
 <u>Respiratory Virus Outbreaks in</u>
 <u>Long-Term Care Facilities</u>

FluBytes

- 2017-18 Estimated Vaccine Effectiveness and Influenza Burden Averted by Vaccination
- Flu Activity Still High in Much of US
- Meta-Analysis Indicates Good Accuracy for Rapid Flu Testing
- Expanded Indication for Fluzone Quadrivalent Vaccine

MDHHS Contributors

Bureau of Epidemiology and Population Health – S. Bidol, MPH, S. Eckel, MPH, S. Kim, MPH

Bureau of Family Health Services – M. Doebler, MPH

Bureau of Labs – B. Robeson, MT, V. Vavricka, MS

For questions or to be added to the distribution list, please contact Sue Kim at KimS2@michigan.gov