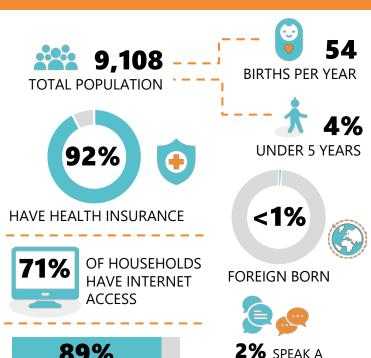
2020 HOME VISITING NEEDS ASSESSMENT

ALGER COUNTY



KEY DEMOGRAPHICS & CULTURAL CHARACTERISTICS



RACE/ETHNICI	TY
WHITE	85%
BLACK OR AFRICAN- AMERICAN	7%
MULTIRACIAL	3%
NATIVE HAWAIIAN	0%
AMERICAN INDIAN AND ALASKA NATIVE	4%
ASIAN	<1%
HISPANIC OR LATINO	2%
WHITE, NOT HISPANIC OR LATINO	84%

OUTCOMES IMPACTED BY HOME VISITING

PRETERM DELIVERY



% of live births at less than 37 weeks

OF ADULTS 25+ ARE

HIGH SCHOOL GRADS

CHILD MALTREATMENT

LANGUAGE OTHER

THAN ENGLISH IN

THFIR HOME



rate of victims ages 1-17 per 1,000 child residents

3RD GRADE **READING**



% of students who did not meet standards on the **ELA M-STEP**



DOMESTIC



number of domestic violence victims per 1,000 residents

ALGER

COUNTY

46,007

MEDIAN

HOUSEHOLD

INCOME

COUNTY —	 9.4%
----------	------------------



COUNTY -22.6

COUNTY 69.3%

COUNTY - 1.3

10.0%

16.7

55.0%

The county rate for preterm delivery is **lower** than Michigan's rate.



The county rate for child maltreatment is **higher** than Michigan's rate.



The county rate for 3rd grade reading incompetency is higher than the state.



The county rate for domestic violence is **lower** than Michigan's rate.

COMMUNITY CONDITIONS IMPACTING FAMILIES

HOMELESSNESS AMONG CHILDREN



% of children ages 0-4 who experienced homelessness during the school year



4.6%

The county rate for homelessness is higher than Michigan's rate.

HOUSEHOLDS RECEIVING **PUBLIC ASSISTANCE**



% of households receiving supplemental security income or other public assistance

20.2%

28.6%

The county rate for receiving public assistance is lower than the rate in Michigan.

NO HIGH SCHOOL **DIPLOMA**



% of persons 16-19 years of age not enrolled in school with no high school diploma

13.0% **COUNTY** -

3.2%

The county rate of persons without a high school diploma is **higher** than Michigan.

NO HEALTH INSURANCE



% of persons without health insurance, under age 65 vears

7.6%

MI -6.4%

The county rate for no health insurance is **higher** than the rate in Michigan.

UNEMPLOYMENT



% of unemployed persons 16 years of age or older within the civilian labor force

8.4% COUNTY

4.6%

The county rate for unemployment is higher than the rate in Michigan.

INCOME INEQUALITY



A measurement of how far the wealth or income distribution differs from being equal (Gini Coefficient).

0.42 COUNTY -

> MI -0.50

perfect perfect equality inequality

The county measure of income inequality is lower than in Michigan.

FAMILIES LIVING IN POVERTY



% population living below 100% of the federal poverty

13.0% COUNTY

The county rate for poverty is **lower** than the poverty rate in Michigan.

CHILDREN EXPERIENCING POVERTY



14.4%

% of children ages 0-17 who live below the poverty threshold

18.5% COUNTY

> MΙ 19.3%

The county rate for children experiencing poverty is **lower** than Michigan's rate.

CHILDHOOD FOOD INSECURITY



% of children experiencing food insecurity (lack of access, at times, to enough food)

17.8%

15.9%

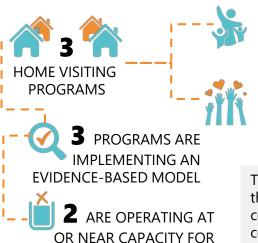
The county rate for childhood food insecurity is higher than Michigan's rate.



MI

EXISTING HOME VISITING PROGRAMS

Home visiting programs sit at the intersection of families and communities. They provide critical linkages between families and community service systems. Alger County identified the reach and quality of services for families that partner with home visiting and identified strengths and gaps in the service network. Some patterns of reach and quality for home visiting clients and the service delivery network were noted during the assessment, and ideas for strengthening the service delivery network are described below.



11 families are **enrolled in** HOME VISITING PROGRAMS IN ALGER COUNTY

FAMILIES ARE IN NEED¹ OF HOME VISITING SERVICES IN ALGER COUNTY

OF FAMILIES IN NEED
OF HOME VISITING
SERVICES IN ALGER
COUNTY ARE

RECEIVING HOME VISITING SERVICES

The number of home visiting programs and families enrolled were gathered through a home visiting program survey. The estimate of need was a highly conservative estimate calculated at the federal level. Also, while every county in the Upper Peninsula has access to at least one home visitor, some home visitors cover multiple counties, which means fewer families are served due to driving time.

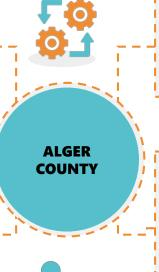
CONNECTED SERVICES

MOST OF THE YEAR

The programs for families in Alger County work well with each other and support one another's programs.

MEETING NEEDS OF CLIENTS

The COVID-19 pandemic has created greater isolation for families, as well as a much greater need for concrete supports.



GAPS IN THE SERVICE NETWORK

Every program has different eligibility guidelines, which can make the referral process challenging.

QUALITY OF SERVICES PROVIDED

Based on the findings of the home visiting program survey, home visiting programs refer families to at least 5 other programs, all of which provide high quality services, according to respondents.

STRENGTHENING THE SERVICE DELIVERY NETWORK



Service delivery could be strengthened by hiring additional home visitors. Each home visitor could cover a smaller geographic area, allowing for building stronger communication connections with families and being able to serve more families by spending less time driving between counties.

FAMILY PERSPECTIVES ON HOME VISITING

The Upper Peninsula engaged parents across the region who had participated in a Home Visiting program to take part in a focus group to share their experiences with home visiting and other community services. Focus group participants were asked to describe the risks and opportunities families face in their communities; the outcomes they're concerned about and what facilitates wellbeing; strengths and opportunities to improve home visiting programs; and strengths and opportunities to improve the service delivery system. These results are not specific to this county but represent the experiences of 7 parents from across the Upper Peninsula.



STRENGTHS

Parents who participated in the focus group expressed that they enjoyed home visiting as a service and their home visitor. They described their home visitors as accessible, responsive, accepting, supportive, and understanding. They noted the value of the educational materials provided, as well as the linkages to services. They also described how much they appreciated having someone to connect with openly and honestly about needs and challenges who could provide both a listening ear and helpful guidance. For example, one parent noted that, as a first-time mom, her home visitor helped her learn how to care for her baby, as well as what to expect as a parent. Another parent described how the activities she learned through home visits have helped her find ways to interact more with her children.



OPPORTUNITIES TO IMPROVE

Parents who participated in the focus group highlighted the need to improve awareness of home visiting. They suggested stronger connections with health care providers and school systems as sources of referrals into home visiting, as well as having a greater presence at community events such as resource fairs. Parents also noted the need to address sigma and misperceptions of home visiting. In addition, parents noted that home visiting programs could facilitate more social interactions by occasionally meeting in locations where children gather and play, like a playground or library.



OUTCOMES OF HOME VISITING

Focus group participants noted that home visiting has had a variety of important outcomes for themselves and their families. They indicated that home visiting has helped them build coping strategies and learn to ask for help. They also described how, as a whole family service, home visiting has strengthened family bonds and improved sibling relationships. Parents also noted positive outcomes in the area of school readiness for their children. One parent described how a referral from her home visitor helped her get a good job, supporting her economic self sufficiency.

FAMILY PERSPECTIVES ON HOME VISITING (CONTINUED)



OTHER KEY TAKEAWAYS

Virtual visits during the COVID-19 pandemic worked well for some parents who participated in the focus group; however, internet issues and access to technology made this option very difficult for other families. Also, some families were not offered virtual visits, and wished that option had been available.

When asked about other services needed by families in the UP, focus group participants highlighted needs related to transportation and childcare. They also spoke to the social isolation experienced by families in rural areas and noted that this has been exacerbated by the COVID-19 pandemic.

NEED & CAPACITY TO EXPAND HOME VISITING

Alger County has the need to expand evidence-based home visiting. The community is committed to evidence-based home visiting but needs additional staff and supervision capacity in order to serve more families.

This process engaged families to participate as partners and leaders by providing barrier reduction (mileage, lodging, meal reimbursement, childcare, etc.) and stipends for participating in events/meetings. LMAS District Health Department/UPHVN currently has a policy in place supporting authentic family involvement through the Local Leadership Group.

Thank you to the parents and community partners who engaged in the assessment process.

Data collected by LMAS District Health Department with assistance from MPHI-CHC. For more information about this assessment, contact LMAS District Health Department. This program is supported by the Health Resources and Services Administration (HRSA) of the U.S. Department of Health and Human Services (HHS) as part of an award totaling \$7,799,696 with 0% financed with non-governmental sources. The contents are those of the author(s) and do not necessarily represent the official views of, nor an endorsement, by HRSA, HHS, or the U.S. Government. For more information, please visit HRSA.gov.