

# Report on the Implementation and Cost-Effectiveness of the P.A. 295 Renewable Energy Standard

February 15, 2022

Dan Scripps, Chair Tremaine Phillips, Commissioner Katherine Peretick, Commissioner



## Contents

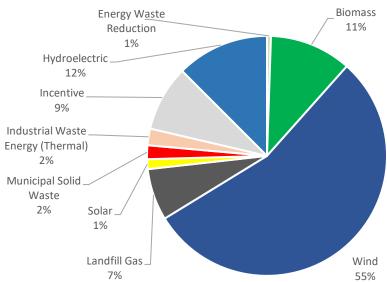
Executive Summary	i
Introduction	1
Renewable Energy Plans and Commission Approval	1
Renewable Energy Cost Reconciliation Cases	2
Summary of Renewable Energy Data Collected	2
Renewable Energy Credit Requirements – 2019 Compliance	2
Status of Renewable Energy	5
Renewable Energy Growth in Addition to the Renewable Energy Standard	9
Voluntary Green Pricing Programs	9
Utility Integrated Resource Plans	11
PURPA Purchases	13
Progress Toward the 35% by 2025 Goal	13
Impact of Percentage Limits on the Use of Energy Waste Reduction Credits	14
Michigan Renewable Energy Certification System (MIRECS)	14
Competition in Areas Served by Multiple Providers	17
Impact of the Renewable Energy Standard on Employment	17
The Cost of Renewable Energy Compared to the Cost of New Coal Energy	19
Cost-Effectiveness of the Renewable Energy Standard	20
Effect of the Renewable Energy Subpart on Electricity Prices	24
Conclusion	25
Appendices	26

#### **Executive Summary**

Pursuant to Public Act 295 of 2008, as amended by Public Act 342 of 2016 (Act), the Michigan Public Service Commission (MPSC or Commission) is directed to prepare a report summarizing both the Commission's activities related to the Act and electric provider's annual reports.

For 2020, electric providers were required to retire<sup>1</sup> the number of renewable energy credits (RECs)<sup>2</sup> needed to meet a 12.5% renewable energy standard. This quantity of RECs represents an increase from 2015 through 2018 requirements which were equal to approximately 10% of 2014 retail sales. Act 295 has an interim requirement of at least 12.5% for 2019 and 2020 and increases to at least 15% by the end of 2021 which is the final year of statutory renewable energy standard requirements. All<sup>3</sup> of Michigan's electric providers subject to the renewable energy standard in 2020 met the standard and retired a total of 12,491,756 RECs. **Figure ES-1** shows the different renewable energy technology types used to generate the RECs retired for compliance by all electric providers in 2020.

Figure ES-1: Compliance REC Breakdown
All Electric Providers – 2020 Compliance RECs
12,491,756 Total RECs



i

<sup>&</sup>lt;sup>1</sup> Renewable energy credits are "retired" when used for compliance.

<sup>&</sup>lt;sup>2</sup> The term "renewable energy credit" includes renewable energy credits, Michigan incentive renewable energy credits, and energy waste reduction credits when substituted for renewable energy credits.

<sup>&</sup>lt;sup>3</sup> There are currently 65 electric providers subject to the renewable energy standard including: 7 rate-regulated utilities, 10 cooperative utilities, 40 municipal utilities, and 8 alternative electric suppliers.

While electric providers retired enough RECs to achieve the 12.5% renewable energy standard using RECs generated from 2017 to 2020, it is useful to note that based on the number of RECs generated during 2020, Michigan's 2020 renewable energy percentage is equal to 11.9% of retail sales.

By the end of 2022, Michigan is expected to have 3,554 MW of operational renewable energy in response to the renewable energy standard. The weighted average price of renewable energy contracts approved since 2009 continued to decline to \$64.01 per MWh and for 2020 contract approvals is \$47.93 per MWh.

-

<sup>&</sup>lt;sup>4</sup> MIRECS vintage 2020 RECs and 2019 retail sales data were used to calculate the percentage.

#### Introduction

Public Act 342 of 2016 (PA 342) became effective on April 20, 2017 and amends Public Act 295 of 2008 (PA 295 or the Act), increasing the renewable energy standard from 10% in 2015 to at least 12.5% in both 2019 and 2020 with a final requirement of at least 15% in 2021. The Act includes a goal of meeting not less than 35% of the state's electric needs through a combination of energy waste reduction and renewable energy by 2025.

The Michigan Public Service Commission (MPSC or Commission) prepares this report annually, by February 15 each year, according to the reporting criteria described in Section 51 (5) of the Act<sup>5</sup>. This report is submitted to the standing committees of the Michigan Senate and House of Representatives with primary responsibility for energy and environmental issues. Section 51 is repealed in its entirety, effective January 1, 2023.

This twelfth and final annual report provides information on the Commission's renewable energy activities related to the Act through calendar year 2021 and summarizes data from electric provider 2020 annual reports.

#### Renewable Energy Plans and Commission Approval

The renewable energy standard is applicable to Michigan's rate-regulated electric utilities, cooperative electric utilities, municipal electric utilities, and alternative electric suppliers (AESs). Electric providers filed initial renewable energy plans (REPs) in 2009.<sup>6</sup> The 74 initial REPs described how each electric provider intended to meet the renewable energy standard requirements. Until the passage of PA 342, the Act also directed electric providers to file REPs biennially for Commission review. PA 342 directed the Commission to review each electric provider's REP within one year of the Act's effective date and no longer requires biennial REP filings. On August 23, 2017, the Commission established filing requirements for REPs consistent with the new Act.<sup>7</sup>

All of the REPs filed by Michigan's seven rate-regulated electric providers show the continued achievement of a 15% renewable energy credit<sup>8</sup> (REC) portfolio from 2021 through the end of the 20-year plan period in 2029.

<sup>&</sup>lt;sup>5</sup> Michigan Legislature - Section 460.1051

<sup>&</sup>lt;sup>6</sup> There are currently 65 electric providers subject to the renewable energy standard including: 7 rate-regulated utilities, 10 cooperative utilities, 40 municipal utilities, and 8 AESs. Fifteen licensed AESs not currently serving customers are not included in this total.

<sup>&</sup>lt;sup>7</sup> http://www.michigan.gov/documents/mpsc/U-18409 8-23-17 598908 7.pdf

<sup>&</sup>lt;sup>8</sup> The term "renewable energy credit" includes renewable energy credits, Michigan incentive renewable energy credits, and energy waste reduction credits when substituted for renewable energy credits.

A listing of renewable energy case numbers and electric provider names can be found in **Appendix A**. Renewable energy credit requirements and renewable energy plan summaries are shown in **Appendix B** and **Appendix C**, respectively.

#### **Renewable Energy Cost Reconciliation Cases**

Per Section 49(1) of the Act, seven rate-regulated electric providers filed annual renewable energy cost reconciliation cases for 2020. Commission staff examined the pertinent revenues and expenses, determined the electric provider's compliance with its filed REP and assessed whether the provider met its compliance targets. MPSC case numbers for each renewable energy cost reconciliation case for the reporting period can be found in **Appendix A**.<sup>9</sup>

#### Summary of Renewable Energy Data Collected

Electric providers are directed by Section 51(1) of PA 295 to file annual reports for each plan year beginning with 2009. The last electric provider annual reports pursuant to the Act will be filed in 2022 for the 2021 compliance year due to the PA 342 repeal of Section 51, effective January 1, 2023. However, it is expected that rate-regulated electric providers will continue to file annual reports as part of their renewable energy cost reconciliation case filings which are required through the end of the 20-year plan period in 2029. Michigan electric provider annual reports for 2009 through 2020 are available on the Commission's website. <sup>10</sup> A summary of selected data from annual reports is shown in **Appendix C**.

#### Renewable Energy Credit Requirements – 2020 Compliance

For 2020, electric providers were required to meet an interim compliance standard of 12.5%. The number of RECs required for 2020 compliance is calculated by multiplying the applicable electric provider retail sales figure by the 12.5% compliance percentage. All of Michigan's electric providers subject to the standard in 2020 met the standard and retired 11 a total of 12,491,756 RECs. **Figure 1** shows the different renewable energy technology types used to generate the RECs for compliance by all electric providers in 2019 and 2020 as well as separately for both Consumers Energy's and DTE Electric's 2020 compliance.

<sup>&</sup>lt;sup>9</sup>Link to 2020 electric provider reconciliation filings: <a href="https://www.michigan.gov/mpsc/0,9535,7-395-93308">https://www.michigan.gov/mpsc/0,9535,7-395-93308</a> 93325 93423 93502 94989-506587--,00.html

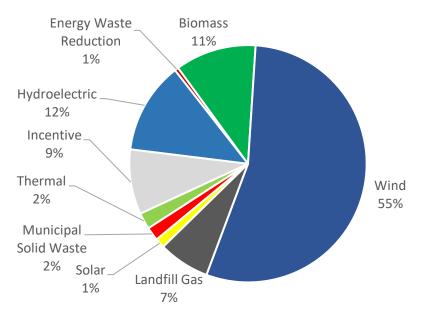
<sup>&</sup>lt;sup>10</sup> Link to 2020 electric provider annual reports:

https://www.michigan.gov/mpsc/regulatory/electricity/renewable-energy/renewable-energy-filings/2020-renewable-energy-annual-reports

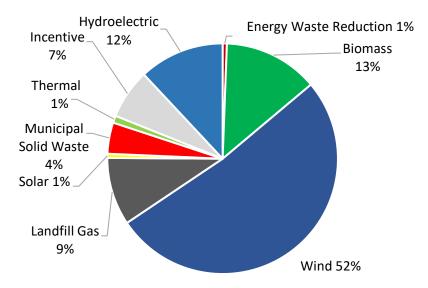
<sup>&</sup>lt;sup>11</sup> RECs are "retired" when used for compliance.

Figure 1: Compliance REC Breakdown
All Electric Providers- 2020 Compliance RECs

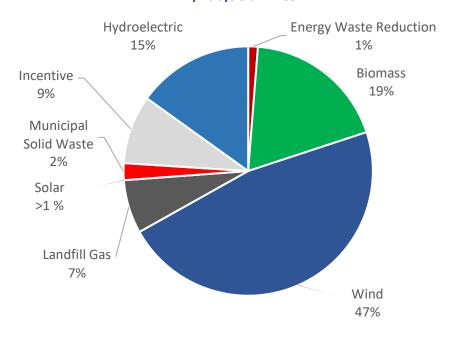
12,491,756 Total RECs



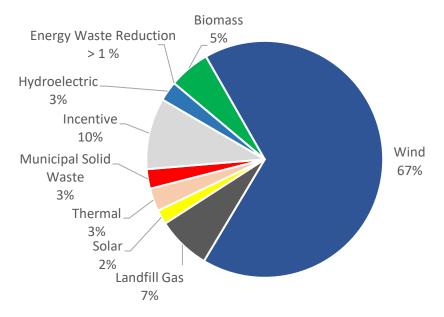
All Electric Providers – 2019 Compliance RECs 12,812,152 Total RECs



# Consumers Energy - 2020 Compliance 4,168,550 RECs



DTE Electric – 2020 Compliance 5,211,845 Total RECs



Section 29 of the Act includes provisions for determining whether the location of a renewable energy system is eligible for Michigan's renewable energy standard. Nearly 96% of the RECs used for 2020 compliance were from renewable energy generated in Michigan. Indiana was the source for 2.6%, Wisconsin nearly 1.13% and a small number of RECs came from renewable energy

generated in Iowa and Minnesota. Michigan's multi-state utilities and electric providers with outof-state wholesale suppliers are most likely to use RECs from states other than Michigan.

PA 342 extended the life of a REC representing energy generated during April 2017 and after to five years from the previously effective three-year REC "banking" allowance. **Figure 2** shows a breakdown of RECs retired for compliance by vintage year of generation. RECs used to comply in 2020 were primarily from renewable energy generated in 2018 or 2019.

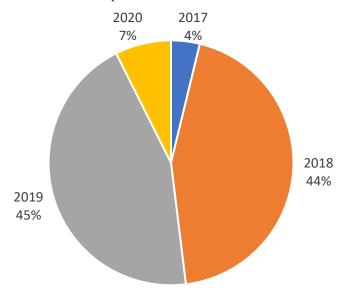


Figure 2: 2020 Compliance RECs – Year of Generation

#### **Status of Renewable Energy**

MIRECS data for 2020 shows a total of 11,901,044 vintage 2020 RECs. Dividing the number of 2020 vintage RECs by the 2019 compliance retail sales figure of 99,708,065 MWh as calculated in **Appendix B,** yields an estimate of Michigan's 2020 renewable energy percentage of 11.9%. Michigan's renewable energy standard requires electric providers to achieve a renewable energy percentage of 12.5%. All providers achieved the standard by using a combination of 2020 RECs, banked RECs from previous years, and in the case of Consumers Energy and DTE Electric, substituting a limited quantity of energy waste reduction credits for RECs.

A projection of Michigan's RECs for 2021 is shown in **Figure 3** along with the annual REC compliance requirement and accumulated RECs. In order to reflect only RECs created each year, accumulated RECs from previous years are not included in the yearly renewable energy totals but are shown separately by the yellow line labeled "Accumulated REC Inventory." The projected renewable energy includes: i) baseline renewable energy (renewable energy that was operational prior to the passage of PA 295); ii) a projection of other RECs from non-rate regulated providers and contracts that do not require Commission approval under PA 295; iii) an estimate of RECs

from PA 295 approved contracts for company-owned renewable energy projects; and iv) power purchase agreements (PPA) and REC-only contracts.

**Figure 3** shows the number of RECs created in MIRECs each year through 2020 and projects the number of RECs expected to be generated during 2021. The black line represents the level of RECs needed to achieve the renewable energy standard in each year. All providers are expected to achieve the renewable energy standard in 2021 by retiring a mix of 2017 through 2021 vintage RECs. For example, in 2020, the number of vintage 2020 RECs created in MIRECs is 11,901,044, but only 7% or 874,423 of the 12,491,756 compliance RECs retired in 2020 were vintage 2020 RECs. This leaves over 11 million banked 2020 vintage RECs available to supplement the RECs created in 2021 and will enable electric providers to fully achieve the 15% renewable energy standard.

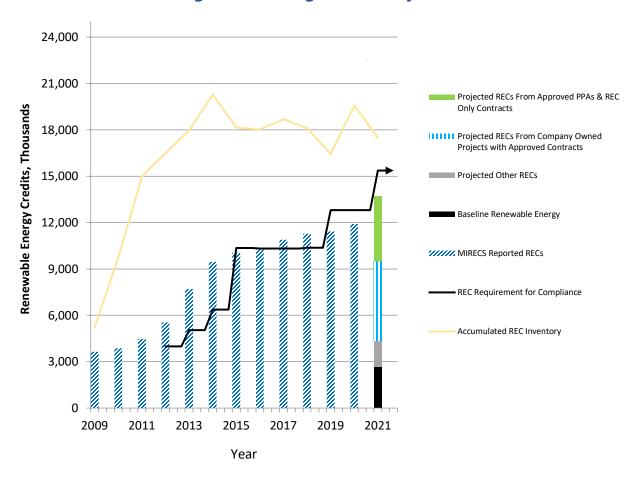


Figure 3: Michigan REC Projection

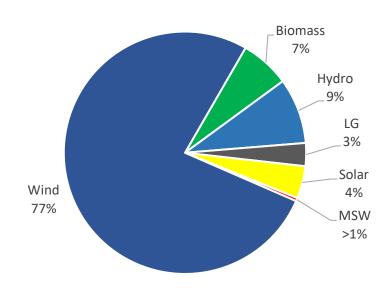
Source: Electric provider annual reports, PA 295 contracts, MIRECS and Commission staff.

**Figure 4** provides a breakdown of the technology type and total nameplate capacity for the approximately 4,200 MW of renewable energy generators in Michigan registered in MIRECS as of the date of this report. This is an increase of 900 MW over last year's total, which includes some projects from previous years due to the timing of project registrations in MIRECs. Renewable energy generators also exist within Michigan that are not used to meet the REC requirements of the renewable energy standard. These renewable generators may be used for compliance with another state's renewable energy standard. There are also renewable energy generators currently under development and/or contracted for, which are not yet operational, that are not included within this figure.

While Michigan's rate-regulated electric providers have renewable energy plans designed to achieve a 15% REC portfolio in 2021 and through the end of the 20-year plan period in 2029, Michigan may experience a REC market with significant quantities of RECs available from renewable energy projects constructed to meet the 15% by 2021 renewable energy standard for the 40 municipal utilities, 10 cooperative utilities, and 8 AESs.

Figure 4: Renewable Energy Generators in Michigan, by Technology Type

Approximately 4,200 MW Nameplate Capacity

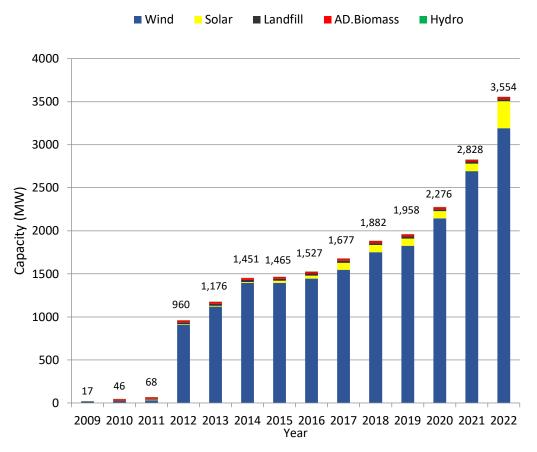


Source: MIRECS Project Registrations

As of January 2022, 94 renewable contracts and amendments have been approved by the Commission pursuant to PA 295. **Figure 5** shows the expected commercial operation dates for renewable energy projects through 2022 based on PA 295 contracts approved by the Commission. DTE shifted the commercial operation dates of the following three projects from 2021 to 2022: Fairbanks Wind Park, Meridian Wind Farm, and Assembly Solar.. This shift caused 376 MW to shift from 2021 to 2022 in **Figure 5**. Renewable projects developed by non-rate-regulated electric

providers, where contracts are not filed for approval with the MPSC, are not reflected in **Figure 5.**<sup>12</sup>

Figure 5: Cumulative Commission-Approved PA 295 Renewable Energy Capacity by Commercial Operation Date



During 2020 and 2021, consistent with utility renewable energy plans, five utility-scale wind farms became operational in Michigan:

- Gratiot Farms Wind 150 MW, Gratiot County, 2020
- Polaris Wind Farm 168 MW, Gratiot County, 2020
- Crescent Wind 166 MW, Hillsdale County, 2021
- Isabella I Wind 197 MW, Isabella County, 2021
- Isabella II Wind 186 MW, Isabella County, 2021

<sup>12</sup> Nearly all AESs are purchasing unbundled renewable energy credits to meet the renewable energy credit portfolio requirements. The terms and conditions of these purchases are unknown.

8

Over the next year, three utility-scale wind farms and three utility-scale solar farms are expected to become commercially operational in Michigan:

- Fairbanks Wind Park 72.45 MW, Delta County (2022)
- Meridian Wind Farm 224.9 MW, Midland and Saginaw Counties (2022)
- Heartland Farms Wind Farm 200 MW, Gratiot County (2022)
- Assembly Solar 79 MW, Shiawassee County (2022)
- River Fork Solar (DTE Electric) 49 MW, Calhoun County (2022)
- River Fork Solar (Consumers Energy) 100 MW, Calhoun County (amended to 2022)

These projects will result in 725 MW of new, utility-scale renewable generation for 2022.

#### Renewable Energy Growth in Addition to the Renewable Energy Standard

Since its enactment as part of PA 295 of 2008, the renewable energy standard has been the primary driver for renewable energy development in Michigan. However, the interest in clean energy, declines in project costs, and the establishment of a renewable energy infrastructure in the state resulting from the renewable energy standard have contributed to plans for significant quantities of renewable energy in addition to the amount needed to satisfy the renewable energy standard. Additional renewable energy growth is increasingly fueled by voluntary green pricing programs, selection of renewable energy as a key generation source in utility integrated resource plan preferred courses of action, and the Public Utility Regulatory Policies Act of 1978 (PURPA).

#### **Voluntary Green Pricing (VGP) Programs**

Renewable energy supply needed for compliance with the renewable energy standard has largely been constructed with the final projects expected to achieve commercial operation in 2022. A growing number of customers want to go above and beyond the renewable energy standard and turn to their electric provider to provide an opportunity to purchase more renewable energy. Voluntary green pricing programs are becoming a major driver of new renewable energy growth in Michigan. Section 61 of PA 342 requires each electric provider to "...offer its customers the opportunity to participate in a voluntary green pricing program..." These programs provide customers the option to match up to 100% of their electric usage with renewable energy. Electric providers whose rates are regulated by the Commission must receive approval for the programs and the rates paid by participating customers for renewable energy. Subsequent to initial utility voluntary green pricing case filings conducted in 2017 and 2018, the Commission has established a biennial review timeframe for these cases. MPSC case numbers for each electric provider's voluntary green pricing program filings are included in **Appendix A**.

Both Consumers Energy and DTE Electric have requested and received Commission approval to utilize the PA 295 renewable energy plan cost recovery mechanism for voluntary green pricing program renewable energy supply. This cost recovery mechanism has several advantages over traditional utility cost recovery for voluntary green pricing programs.

- Under the renewable energy plan cost recovery mechanism, utility cost recovery begins when the project achieves commercial operation.
- The cost recovery mechanism allows the utility to recover costs according to traditional utility revenue requirement and depreciation accounting methods while the participating customer pays for renewable energy on a levelized cost basis for the life of the project. Under a traditional generation asset cost recovery methodology, the utility revenue requirement is higher than the project's levelized cost in the first half of the project life and lower in the last half.
- Any unsubscribed energy and RECs may be utilized by the renewable energy plan program for compliance with the renewable energy standard.

Any RECs associated with a customer's participation in a voluntary green pricing program may not also be used for the electric provider's renewable energy standard compliance.

Consumers Energy and DTE Electric are experiencing strong customer responses to voluntary renewable energy programs, particularly from commercial and industrial customers. At this time, both electric providers have exhausted the currently available renewable energy supply for their commercial and industrial programs.

The demand for voluntary green pricing program supply is significantly contributing to renewable energy growth for Consumers Energy and DTE Electric. **Table 1** describes the renewable energy supply used by the two electric providers for voluntary green pricing programs.

Table 1: Voluntary Green Pricing Program Renewable Energy Supply

Consumers Energy	DTE Electric
Solar Gardens	MIGreenPower <sup>13</sup>
Western Michigan University and Grand	Lapeer Solar and O'Shea Solar – 50 MW
Valley State University - 4 MW	Pinnebog Wind - 50 MW
City of Cadillac - 0.5 MW	Isabella I – 197 MW
	Isabella II – 186 MW
Large Customer Renewable Energy	Fairbanks Wind – 72.45 MW
Program (LC-REP)	Freshwater Solar - 200 MW (2022)
Crosswinds II - 44 MW	Whitetail Solar – 120 MW (2022)
Crosswinds III - 76 MW	Calhoun County Solar – 100 MW (2022)

2022.

<sup>&</sup>lt;sup>13</sup> The settlement agreement approved by the Commission in MPSC Case No. U-20713/U-20851 provides for the Rider 17 and Rider 19 voluntary green pricing programs to be combined in a single MIGreenPower tariff with shared renewable energy supply in 2022. The resource mix serving this program will change in

#### **Utility Integrated Resource Plans**

As shown in **Figure 11**, Michigan's experience with its renewable energy standard has been that renewable energy costs have declined significantly since the first PA 295 renewable energy supply contracts were approved in 2009. This cost decrease and environmental characteristics are key factors contributing to the selection of renewable energy projects as a supply resource outside of the renewable energy standard.

Public Act 341 of 2016 added a new provision in Section 6t, requiring utilities to file integrated resource plans every five years that look at anticipated customer electricity needs over the next 5, 10, and 15 years, as well as the appropriate mix of resources to serve those needs, including power plants, renewable energy, energy waste reduction, demand response, and customer-owned resources. The first round of integrated resource plans has concluded and renewable energy, particularly solar, was determined to be a key resource in the future supply mix to meet customer electricity needs.

During 2019 and 2020, Consumers Energy issued four requests for proposals for a total of 800 MW of solar energy resulting from its integrated resource plan approved in MPSC Case No. U-20165. **Table 2** summarizes the planned renewable energy additions included in integrated resource plan preferred courses of action for each utility.

Table 2: Integrated Resource Plans – Preferred Course of Action Renewable Energy Additions

Utility	MPSC Case Number	Renewable Energy Approved for the Initial 3-Years	3-Year Post IRP Filing Period	Renewable Energy in Current Preferred Course of Action throughout IRP Planning Horizon
Alpena Power	U-20300		07/2019- 07/2022	
Consumers Energy	U-21090 Case in Progress	250 MW	6/2022 – 6/2025	4,500 MW of solar by 2030 and 6,000 MW by 2040
DTE Electric	U-20471	839.4 MW wind, 190 MW solar	04/2020- 04/2023	1,667 MW (205 MW solar, 1,462 MW wind) [DTE also includes the following for VGP: 1,391 MW total: 935 MW solar, 456 MW wind]
Indiana Michigan*	U-20591	750 MW wind, 450 MW solar	09/2020- 09/2023	3,600 MW wind and solar <sup>14</sup>
Northern States Power Wisconsin Xcel*	U-20599		02/2020- 02/2023	5,200 MW (4,000 MW solar, 1,200 MW wind)
Upper Michigan Energy Resource Corporation	U-21081 Case in Progress		10/2022 – 10/2025	100 MW solar
Upper Peninsula Power Company	U-20350	20 MW solar	02/2020- 02/2023	UPPCO is currently pursuing a 22.5 MW PPA and 62.5 MW of companyowned solar through competitive solicitation.

<sup>\*</sup>Data provided for Indiana Michigan Power Company and Northern States Power Wisconsin (Xcel) is representative of the Company's entire multi-state service territory.

Renewable energy quantities are subject to change according to actual contracting results and adjustments to the preferred course of action in future IRP cases.

\_

<sup>&</sup>lt;sup>14</sup> The Company's Michigan filing was withdrawn in conjunction with a settlement agreement in Case No. U-20591 on September 10, 2020.

Consumers Energy has issued RFPs in 2019 and 2020 that will result in six utility-scale solar installations with commercial operation dates in 2022 and 2023. These projects will result in 695 MW of new solar generation for Michigan based on IRP supply plans. The projects, as approved by the Commission, are:

- Calhoun Solar Energy 140 MW, Calhoun County, 2022
- Mustang Mile Solar 150 MW, Lenawee County, 2022
- Heathlands Solar 30 MW, Manistee County, 2022
- Jackson County Solar 125 MW, Jackson County, 2023
- Cereal City Solar 100 MW, Calhoun County, 2023
- Washtenaw Solar 150 MW, Washtenaw County, 2023

#### **PURPA Purchases**

In 1978, Congress passed, and President Carter signed, the Public Utility Regulatory Policies Act, commonly referred to as PURPA. PURPA requires that electric utilities interconnect with qualifying facilities (QF), purchase energy and capacity at the utility's avoided cost, and sell supplemental, backup, maintenance, and interruptible power to the QF on a non-discriminatory basis. Michigan has seen considerable growth in the number of QFs that have projects, or are planning projects, with investor-owned utilities.

#### Progress Toward the 35% by 2025 Goal

Section 1 of PA 295 establishes a goal of not less than 35% of the state's electric needs should be met through a combination of energy waste reduction and renewable energy by 2025. However, the goal should only be met "...if the investments in energy waste reduction and renewable energy are the most reasonable means of meeting an electric utility's energy and capacity needs relative to other resource options." Renewable energy capacity additions beyond the 15% renewable energy standard and future energy waste reduction levels will be examined in each utility's integrated resource plan filed pursuant to 2016 PA 341.

Progress toward the goal is demonstrated through the following means:

(a) All renewable energy, including renewable energy credits purchased or otherwise acquired with or without the associated renewable energy, and any banked renewable energy credits, that counted toward the renewable energy standard on the effective date of the 2016 amendatory act that added this subsection, as well as renewable energy credits granted as a result of any investments made in renewable energy by the utility or a utility customer after that effective date.

(b) The sum of the annual electricity savings since October 6, 2008, as recognized by the commission through annual reconciliation proceedings, resulting from energy waste reduction measures implemented under an energy optimization plan or energy waste reduction plan.

Michigan has reached 23% and is continuing to progress toward the goal of 35% combined renewable energy and energy waste reduction by 2025.<sup>15</sup>

#### Impact of Percentage Limits on the Use of Energy Waste Reduction Credits

As allowed by the Act, electric providers included banked energy credits and excess energy waste reduction credits within their renewable energy credit portfolio to achieve the 2020 compliance requirement. As provided under Section 28 of the Act, energy waste reduction credits may be substituted for renewable energy credits on a one-to-one ratio and shall not be used to meet more than 10% of the renewable energy credit standard. For the 2020 compliance requirement, only two electric providers included energy waste reduction credits in their compliance portfolios. Consumers Energy substituted energy waste reduction credits that totaled approximately 1.25% of its renewable energy credit requirement. DTE Electric substituted energy waste reduction credits that totaled less than 1% of its renewable energy credit requirement. The amount of energy waste reduction credits substituted is shown in **Appendix B**.

#### Michigan Renewable Energy Certification System (MIRECS)

Compliance with the renewable energy standard is demonstrated through the use of RECs. One REC is created for each megawatt-hour (MWh) of renewable energy generated. Additionally, the Act provides for incentive RECs and the substitution of energy waste reduction credits <sup>16</sup> for RECs. RECs may be sold separately from energy as shown in **Figure 6**.

1 Megawatt-hour of Renewable Electricity

1 MWh of Electricity

(if applicable)

**Figure 6: Renewable Energy Credits** 

In 2018, the functionality to track energy waste reduction credits was added to MIRECS which allowed energy waste reduction standard compliance to be managed through MIRECS beginning

<sup>&</sup>lt;sup>15</sup> See Figure 3 in the MPSC's <u>Annual Report on the Implementation of PA 295 2019 Utility Energy Waste</u> <u>Reduction Programs, February 15, 2022</u>

<sup>&</sup>lt;sup>16</sup> At this time, energy waste reduction credits are not transferable from one electric provider to another, meaning that they cannot be sold or otherwise traded.

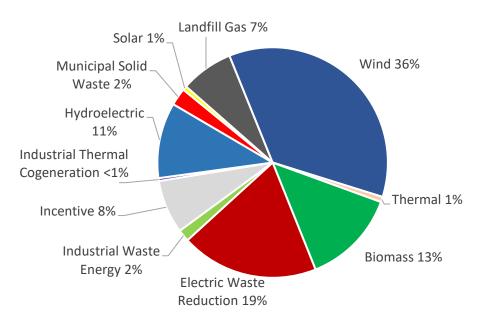
with the 2017 compliance year. One energy waste reduction credit is created for each MWh of energy saved.<sup>17</sup>

As of January 28, 2022, a total of 145,110,248 energy credits have been created in MIRECS from 2009 through 2021. **Figure 7** shows the categorization of Michigan's energy credits by technology type with and without energy waste reduction credits. Annual breakouts of energy credits are available in **Appendix D**.

-

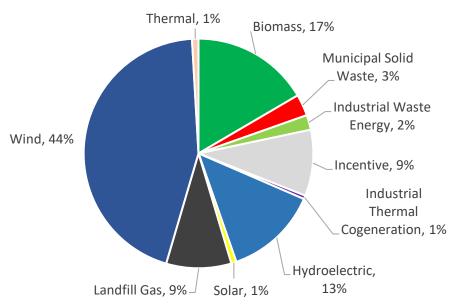
<sup>&</sup>lt;sup>17</sup> <u>Annual Report on the Implementation of PA 295 2019 Energy Waste Reduction Report to the Legislature</u>

Figure 7: MIRECS 2009-2021 Vintage Energy Credits
(With Energy Waste Reduction Credits\*)
145,110,248 Total Credits



<sup>\*</sup>Energy waste reduction credits prior to 2017 are not included in this number.

## MIRECS 2009-2021 Vintage Energy Credits (Without Energy Waste Reduction Credits) 117,118,546 Total Credits



The number of generating units within MIRECS decreased slightly throughout 2021. As of January 2022, there were 306 registered projects (generators) in MIRECS. MIRECS has 152 account holders which include electric service providers, generator owners, and others.

MIRECS is able to fully integrate with other tracking systems such as the Midwest Renewable Energy Tracking System (M-RETS), North American Renewables Registry (NAR) and, to a lesser extent, the North Carolina Renewable Energy Tracking System (NC-RETS) and PJM-Generation Attribute Tracking System (PJM-GATS). Generators registered with other tracking systems have, as of January 2022, registered 64 projects for the purpose of importing energy credits into MIRECS.

#### Competition in Areas Served by Multiple Providers

AESs are also required to meet the REC requirement contained in the Act, but not the separate capacity requirement that was applicable to Consumers Energy and DTE Electric as part of the former Section 27. Almost all AESs have indicated in their renewable energy plans and annual reports that they will purchase RECs to meet the renewable energy standard. Customer choice participation levels are at the maximum amount allowed by law and Consumers Energy and DTE Electric currently have customers waiting in the customer choice queue. Although there are no indications that the Act is creating an unfair competitive advantage between utilities and AESs, the two largest utilities and the all-requirements supplier for many of the cooperative utilities in Michigan have driven the expansion of renewable energy associated with complying with the statute.

#### Impact of the Renewable Energy Standard on Employment

One purpose of PA 295 is to "provide improved air quality and other benefits to energy consumers and citizens of this state." The clean and renewable energy sector continues to contribute to employment opportunities in Michigan.

Section 39 of PA 295 provides for Michigan Incentive RECs for renewable energy systems meeting certain criteria. For renewable energy systems constructed using a threshold level of Michigan labor, the amount of the incentive is one-tenth of a REC for each MWh generated during the first three years of commercial operation. The incentive for Michigan equipment is calculated in a similar manner. The Michigan specific incentive credits are shown in **Figures 8** and **9** below. The Michigan Equipment Incentive Credits usage has been increasing since 2018.

Figure 8: Michigan Labor Incentive Credits 2009-2021

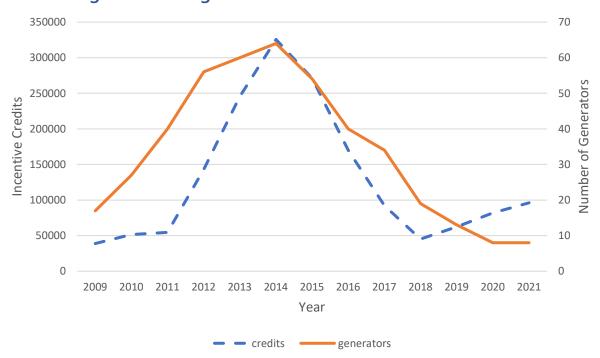
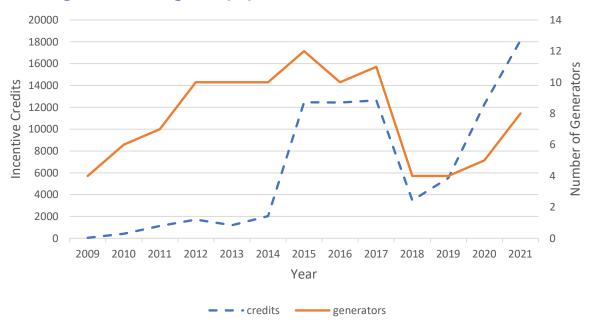


Figure 9: Michigan Equipment Incentive Credits 2009-2021



Statewide, there has been significant investment in the renewable energy sector since the passage of PA 295 in 2008. Assuming an installed cost of \$2,000 per kW<sup>18</sup> for renewable energy projects with commercial operation dates through 2018, and \$1,500/kW<sup>19</sup> for projects with commercial operation dates in 2019 through 2021, over \$5.1 billion has been invested to bring approximately 2,828 MW<sup>20</sup> of new renewable energy projects on-line in Michigan.

The *Michigan Energy Cluster Workforce Analysis*, produced by the Michigan Bureau of Labor Market Information and Strategic Initiatives, tracked eight detailed industry sectors as a proxy for employment trends in the *Alternative and Renewable Energy* cluster.<sup>21</sup> The report's authors provided updated data which shows that this set of renewable energy related industries displayed job gains in Michigan from 6,775 jobs in 2005 to 9,380 jobs in the first quarter of 2021.<sup>22</sup> In 2019, the Bureau of Labor Market Information and Strategic Initiatives published a new report on the Michigan Energy Cluster.<sup>23</sup> The Commission will continue to monitor data on the impact of the renewable energy standard on employment in Michigan.

# The Cost of Renewable Energy Compared to the Cost of New Coal Energy

The Commission staff filed a letter in MPSC Case No. U-15800 to provide the required life cycle cost of electricity generated by a new conventional coal plant:

The Commission's temporary order implementing 2008 PA 295, MPSC Case Number U-15800, directed the staff to work with the providers to develop the required life cycle cost of electricity generated by a new conventional coal-fired facility in terms of a guidepost consisting of a levelized busbar rate, in \$/MWh, of an advanced-supercritical pulverized coal plant with a life cycle of 40 years. The Commission directed the staff to submit the number to the Commission by January 30, 2009. The staff worked diligently with the providers to develop the guidepost rate and found that the number is \$133 per MWh.<sup>24</sup>

This guidepost rate was derived from data provided to Consumers Energy as a result of the Company's inquiry into building a new 830 MW coal fired power facility and was adopted by all

<sup>&</sup>lt;sup>18</sup> DTE Electric reported an installed cost of \$2,225 to \$2,438 per kW for its Echo Wind Park contract approval application filed on August 10, 2012.

<sup>&</sup>lt;sup>19</sup>Recently approved renewable projects have installed costs in the range of \$1,500/kW. https://www.michigan.gov/documents/mpsc/Appendix E- Act 295 Contract Summary 680113 7.pdf

<sup>&</sup>lt;sup>20</sup> Reflects the projects developed under Act 295 by MPSC rate-regulated electric providers. This number does not include 67.5 MW of wind generation attributable to contracts filed by Indiana Michigan Power Company as these projects are outside of Michigan or 1.05 MW of hydro and anaerobic digester projects that were commercially operational prior to PA 295.

<sup>&</sup>lt;sup>21</sup> See 2014 Cluster Workforce Updates – Energy: <a href="http://milmi.org/Research/cluster-workforce-updates-2014">http://milmi.org/Research/cluster-workforce-updates-2014</a>

<sup>&</sup>lt;sup>22</sup> The report's author provided additional information to MPSC staff showing job data for the first quarter of 2021.

https://milmi.org/Research/michigan-industry-cluster-workforce-analysis-reports

<sup>&</sup>lt;sup>24</sup> Excerpt from Commission staff January 30, 2009 Guidepost Rate Letter, <a href="https://mi-psc.force.com/sfc/servlet.shepherd/version/download/068t0000000wNU3AAM">https://mi-psc.force.com/sfc/servlet.shepherd/version/download/068t0000000wNU3AAM</a>

electric providers. The Commission continues to find that the \$133 per MWh guidepost is reasonable.<sup>25</sup>

The costs of approved PA 295 renewable energy contracts are less than the levelized cost of \$133 per MWh guidepost rate with the exception of 14 MW of total capacity purchased at the beginning of the plan period.

The weighted average of levelized prices in **Table 3** reflect pricing and generation based on one year of each renewable energy project. The weighted average cost of solar for DTE Electric again decreased significantly from \$70.84 per MWh to \$55.90 per MWh. The combined weighted average of all Act 295 and IRP contracts approved since 2009 has decreased to \$64.01 per MWh.

Table 3: Weighted Average Levelized Renewable Energy Contract Prices

Contracts Approved 2009 – Present (\$ per MWh)

,	contracts	Approved	2005 - 116	sent (# pei	141 4411)							
Technology	Wind	Digester	Biomass	Landfill	Hydro	Solar						
Consumers Energy												
Weighted Average	\$65.99	\$134.51	NA	\$107.24	\$121.31	\$55.23						
			OTE Electric									
Weighted Average	\$64.01	NA	\$98.94	\$98.97	NA	\$55.90						
Combined Weighted Avg.	\$64.84	\$134.51	\$98.94	\$99.90	\$121.31	\$55.52						
Total Combined	Weighted Aver	age: \$64.01										

### Cost-Effectiveness of the Renewable Energy Standard

Section 51(5)(e) of PA 295 requires an evaluation of the cost-effectiveness of the renewable energy standard. The actual cost of renewable energy contracts submitted to the Commission to date continues to show a downward pricing trend. Including both REP and VGP contracts, Consumers Energy has filed contracts with the Commission totaling approximately 1,372 MW, and DTE Electric totaling approximately 2,549 MW, as shown in **Appendix E.** 

\_

<sup>&</sup>lt;sup>25</sup> See MCL 460.1051(5)

Consumers Energy and DTE Electric have conducted 54 requests for proposals (RFPs) in total. During 2021, Consumers Energy conducted two RFPs and DTE Electric conducted one RFP. In total, Consumers Energy has conducted 26 RFPs and four requests for qualifications and DTE Electric has conducted 28 RFPs, two pre-qualification events, one solar solicitation of interest, a request for information, and an auction for 2009 and 2010 vintage RECs. Commission staff has reviewed competitive bidding activities through process audits. The purpose and design of the audits was to ensure that the companies followed the processes and procedures outlined in the Commission's December 4, 2008 Temporary Order in MPSC Case No. U-15800, Attachment D<sup>26</sup> and pursuant to the former Section 33 of PA 295. Details about each company's competitive bidding activities are shown in **Appendix F**.

Pursuant to the former Section 37 of the Act and now Section 28, renewable energy power purchase and REC-only agreements entered into by any electric provider whose rates are regulated by the Commission must be submitted to the Commission for approval. **Appendix E** has been expanded to include PURPA and utility IRP contracts in addition to Act 295 renewable energy REP and VGP contracts that have been approved by the MPSC under PA 295 to date.

There has been significant renewable energy development as a result of PA 295. **Figure 10** shows the location of PA 295 renewable energy projects. Since 2009, wind energy has been the primary source of new renewable energy in Michigan, however, the number of PA 295 solar contracts is starting to grow and recent integrated resource plan filings for Consumers Energy and DTE Electric resulted in preferred courses of action with large quantities of solar. As of January 2022, including wind projects developed shortly before PA 295, wind projects developed by non-rate regulated electric providers, and wind projects developed under the PA 295 contract approval and cost recovery mechanisms, there were 3,102 MW (total includes 127 MW of utility scale projects that began operating prior to the Act) of utility-scale wind projects in operation in Michigan as shown on **Appendix G**. Two wind farms totaling 425 MW and eight solar projects totaling 868 MW are expected to begin operating in 2022. This is the first year solar additions are planned to outpace new wind projects.

-

<sup>&</sup>lt;sup>26</sup> https://mi-psc.force.com/s/filing/a00t0000005pa5hAAA/u158000001

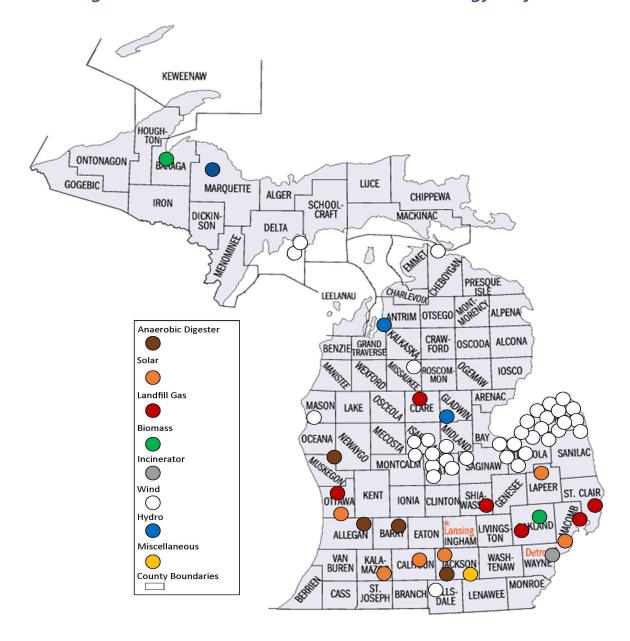
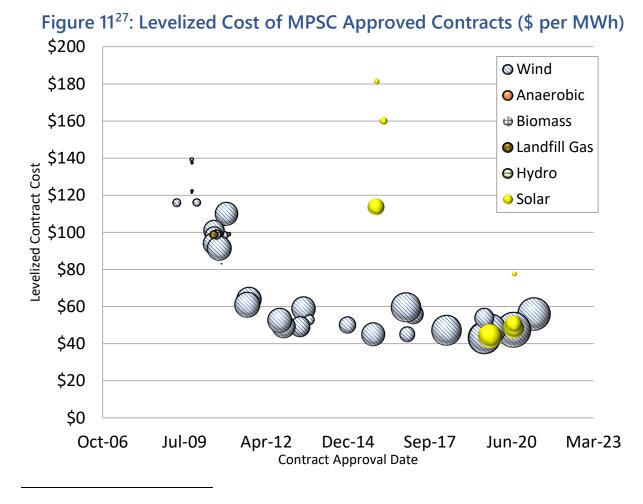


Figure 10: Locations of PA 295 Renewable Energy Projects

Multiple Anaerobic Digester projects participating in Consumers Energy's Experimental Advanced Renewable Program are represented by a brown symbol at Jackson. Multiple Solar projects participating in Consumers Energy's Experimental Advanced Renewable Program are represented by a solar symbol placed at Jackson. Multiple Solar projects participating in DTE's SolarCurrents Program are represented by a solar symbol placed at Detroit. Alpena Power Company purchasing "bulk of RECs" from Consumers Energy represented by a yellow symbol placed at Jackson. DTE purchasing misc. RECs from UPPCo represented by a blue symbol placed at UPPCo's headquarters. Map shows renewable energy projects based on PA 295 contracts filed at the Michigan Public Service Commission.

The most recent wind contracts approved by the Commission have levelized costs in the \$43 - \$56 per MWh range, approximately half of the levelized cost of the first renewable energy contracts approved in 2009 and 2010. The weighted average of levelized costs for all Consumers Energy and DTE Electric contracts from 2009 to the present results in an average cost of \$64.01 per MWh and for 2020 contract approvals is \$47.93 per MWh. **Figure 11** shows the trend in declining levelized costs over time. The average cost of renewable energy under the standard for Consumers Energy and DTE Electric is substantially lower than the cost of a new coal-fired plant and demonstrates that the renewable energy standard has been cost effective. The MWh contract prices used in the weighted average cost of renewable energy calculation are shown in **Appendix E**.

Of the 94 Act 295 contracts and amendments from the five electric providers approved by the Commission to date, all but six have been from Consumers Energy or DTE Electric and 20 have been unsolicited. With the exception of several early contracts for small renewable energy projects and several of Michigan's first utility scale solar projects, the contract prices have been much lower than expected and have generally continued to decline.



<sup>27</sup> Circle size denotes project capacity size ranging from 0.35 MW to 225 MW.

#### Effect of the Renewable Energy Subpart on Electricity Prices

PA 295 provides for the recovery of costs associated with complying with the renewable energy standard. As described in the 2013 report<sup>28</sup> on renewable energy released as part of the *Readying Michigan to Make Good Energy Decisions* information gathering process:

Act 295 renewable energy costs are recovered in two ways: the energy and capacity portion of the renewable energy is recovered pursuant to Sections 47 and 49 of the Act through the Power Supply Cost Recovery (PSCR) mechanism utilizing a transfer price schedule while the remaining or incremental portion of the renewable generation costs is recovered through a surcharge. The incremental cost of compliance represents the cost of renewable energy above and beyond the costs defined by transfer price schedules and recovered through the PSCR process. PSCR recovery is generally reserved for power purchase agreement recovery, fuel purchases and some Environmental Protection Agency regulation compliance costs. Sections 47 and 49 of the Act expanded the use of the PSCR mechanism to include the projected capacity, energy, and maintenance and operation costs, which is now called the transfer price. Transfer price schedules are representative of what a Michigan electric provider would pay had it obtained the energy and capacity (the non-renewable market price component) through a new long term power purchase agreement for traditional fossil fuel electric generation. To best determine the value of the non-renewable component of Act 295 compliant generation, Commission staff determined, for purposes of developing a uniform Transfer Price Schedule, that the levelized cost of a new natural gas combined cycle (NGCC) plant would likely be analogous to the market price mentioned above.<sup>29</sup>

For 2020, the average annual transfer price for DTE Electric was \$64.38 per MWh and the average annual transfer price for Consumers Energy was \$81.19 per MWh. The Act allows providers to recover the incremental costs of compliance with the renewable energy standard requirements through a renewable energy surcharge on customer bills. Commission approval of the renewable energy surcharge is only required for rate-regulated electric providers. Section 45 of the Act limits the retail rate impact (surcharge amount) of the renewable energy standard to the following:

- (a) \$3.00 per month per residential customer meter.
- (b) \$16.58 per month per commercial secondary customer meter.
- (c) \$187.50 per month per commercial primary or industrial customer meter.

-

<sup>&</sup>lt;sup>28</sup> https://www.michigan.gov/documents/energy/renewable final 438952 7.pdf

<sup>&</sup>lt;sup>29</sup> Refer to <u>Case No. U-15800</u> for more detailed information on the staff Transfer Price Schedule.

At the end of 2020, the only rate-regulated electric provider collecting a renewable energy surcharge on bills was Indiana Michigan Power Company. Additionally, there are three non-rate-regulated electric providers collecting renewable energy surcharges. Surcharge details can be found in **Appendix B**.

#### Conclusion

This is the final report pursuant to Act 295. The Commission is pleased to note that all electric providers were able to achieve the renewable energy standard for 2020. The combined efforts of the electric providers, renewable energy project developers, communities hosting renewable energy projects, renewable energy advocates and many others have contributed to the effective implementation of Michigan's renewable energy standard. The renewable energy standard can be credited with the development of over 3,554 MW of new renewable energy projects. The weighted average price of renewable energy contracts approved by the Commission over the 2009 through 2021 time-period is \$64.01 per MWh, which is considerably less than forecasted in the initial 2009 renewable energy plans. Considering only 2020 contract approvals, the weighted average is \$47.93 per MWh.

Act 295 statutory REC requirements end with the 2021 compliance year. However, it is expected that the seven rate-regulated electric providers will continue to maintain at least a 15% REC portfolio. These electric providers are statutorily required to continue filing annual renewable energy cost reconciliation case filings through the end of the 20-year plan period in 2029. Due to the repeal of Section 51 effective January 1, 2023, the Commission will no longer receive renewable energy annual reports from the 40 municipal utilities, 10 cooperative utilities, and 11 AESs.

The Commission will continue tracking progress toward the combined goal of meeting Michigan's electric needs through a combination of 35% energy waste reduction and renewable energy by 2025 based on data filed in annual reports by rate-regulated electric providers.

Appendix A - Renewable Energy Case Numbers and Electric Providers

	endix A - Renewable Energy Case Numbers and	Initial RE	Most Recent	2019	2020
	COMPANY	Plan Case #	Plan Case #	Reconciliation	Reconciliation
		1 Ian Case #	Tian Case #	Case #	Case #
1	Rate Regulated Utilities	TX 15004	IX 10220	11.00701	H 21000
1	Alpena Power Company	U-15804	U-18230	U-20721	U-21008
2	Consumers Energy Company	U-15805	U-18231	U-20722	U-21009
3	DTE Electric Company	U-15806	U-18232	U-20723	U-21010
5	Indiana Michigan Power Company Northern States Power Company-Wisconsin	U-15808 U-15809	U-18233 U-18234	U-20724 U-20725	U-21011 U-21012
6	Upper Peninsula Power Company  Upper Peninsula Power Company	U-15810	U-18234 U-18235	U-20726	U-21013
7	Upper Michigan Energy Resources Corporation	0-13810	U-18236	U-20727	U-21014
	Wisconsin Public Service Corporation	U-15811	0-18230	0-20727	0-21014
	Wisconsin Fusite Service Corporation  Wisconsin Electric Power Company	U-15812	U-18237	LI-20489 (15 mo i	l period thru 3/2019
	Member Regulated Cooperatives	0 13012	C 10257		equired
8	Alger Delta Cooperative Electric Association	U-15813	U-16589	1,0012	.4
9	Bayfield Electric Cooperative	U-15814	U-16590		
10	Cherryland Electric Cooperative	U-15815	U-16591		
11	Cloverland Electric Cooperative/Edison Sault	U-15816	U-17799		
12	Great Lakes Energy Cooperative (2012)	U-15817	U-16593		
13	Midwest Energy Cooperative	U-15818	U-16594		
14	Ontonagon Co. Rural Electricification Assoc. (2012)	U-15819	U-16595		
15	Presque Isle Electric and Gas Co-op (2012)	U-15820	U-16596		
16	Thumb Electric Cooperative	U-15821	U-16598		
17	Tri-County Electric Cooperative	U-15822	U-17801		
	Municipal Utilities			Not Ro	equired
18	Village of Baraga	U-15848	U-16599		
19	City of Bay City	U-15849	U-16600		
20	City of Charlevoix	U-15850	U-16601		
21	Chelsea Department of Electric and Water	U-15851	U-16602		
22	Village of Clinton	U-15852	U-16603		
23	Coldwater Board of Public Utilities	U-15853	U-16604		
24	Croswell Municipal Light & Power Department	U-15854	U-16605		
25	City of Crystal Falls	U-15855	U-16606		
26	Daggett Electric Department	U-15856	U-16607		
27	City of Dowagiac	U-15858	U-16609		
28	City of Eaton Rapids	U-15859	U-16610		
29	City of Escanaba	U-15860	U-16611		
30	City of Gladstone Grand Haven Board of Light and Power	U-15861 U-15862	U-16612 U-16613		
32	City of Harbor Springs	U-15863	U-16614		
33	City of Hart Hydro	U-15864	U-16615		
34	Hillsdale Board of Public Utilities	U-15865	U-16616		
35	Holland Board of Public Works	U-15866	U-16617		
36	Village of L'Anse	U-15867	U-16618		
37	Lansing Board of Water & Light	U-15868	U-16619		
38	Lowell Light and Power	U-15869	U-16620		
39	Marquette Board of Light and Power	U-15870	U-16621		
40	Marshall Electric Department	U-15871	U-16622		
41	Negaunee Department of Public Works	U-15872	U-16623		
42	Newberry Water and Light Board	U-15873	U-16624		
43	Niles Utility Department	U-15874	U-16625		
44	City of Norway	U-15875	U-16626		
45	City of Paw Paw	U-15876	U-16627		
46	City of Petoskey	U-15877	U-16628		
47	City of Portland	U-15878	U-16629		
48	City of Sebewaing	U-15879	U-16630		
49	City of South Haven	U-15880	U-16631		
50	City of St. Louis	U-15881	U-16632		
51	City of Stephenson	U-15882	U-16633		
52	City of Sturgis	U-15883	U-16634		
53	Traverse City Light & Power	U-15884	U-16635		
54	Union City Electric Department	U-15885	U-16636		
55	City of Wakefield	U-15886	U-16637		
56	Wyandotte Department of Municipal Service	U-15887	U-16638		
57	Zeeland Board of Public Works	U-15888	U-16639		

#### Appendix A - Renewable Energy Case Numbers and Electric Providers

	COMPANY	Initial RE Plan Case #	Most Recent Plan Case #	2019 Reconciliation Case #	2020 Reconciliation Case #
	Alternative Electric Suppliers (AES) Serving Customers			Not Ro	equired
58	Calpine Energy Solutions f/k/a Noble Americas Energy Solutions LLC	U-15843	U-16650		
59	CMS ERM Michigan LLC	U-15826	U-16640		
60	Constellation NewEnergy Inc	U-15829	U-16642		
61	Direct Energy Business LLC	U-15845	U-16643		
62	Energy Harbor, LLC f/k/a FirstEnergy Solutions Corp	U-15832	U-16644		
63	Just Energy Inc f/k/a Commerce Energy	U-15828	U-16641		
64	Spartan Renewable Energy Inc	U-15844	U-16651		
65	Wolverine Power Marketing Cooperative Inc	U-15847	U-16653		
	Alternative Electric Suppliers (AES) Not Serving Custo			Not Ro	equired
67	AEP Energy, Inc	U-15825	U-15825		
68	Dillon Power, LLC	U-17769	U-17769		
69	Direct Energy Services LLC	U-15830	U-15830		
70	EDF Energy Services	U-18037	U-18037		
71	Eligo Energy MI, LLC	U-17885	U-17885		
72	Energy Int'l Power Marketing d/b/a PowerOne	U-15831	U-15831		
73	Energy Services Providers, Inc. d/b/a Michigan Gas & Electric	U-17010	U-17010		
74	Interstate Gas Supply, Inc d/b/a IGS Energy	U-17338	U-17338		
75	Liberty Power Delaware	U-15834	U-15834		
76	Libery Power Holdings LLC	U-15835	U-15835		
77	MidAmerican Energy Services	U-17934	U-17934		
78	Nordic Energy Services, LLC	U-18066	U-18066		
79	Plymouth Rock Energy LLC	U-17549	U-17549		
80	Texas Retail Energy, LLC	U-17168	U-17168		
81	U.P. Power Marketing LLC	U-16586	U-16652		
	Alternative Electric Suppliers (AES) Licenses Rescine	ded		Not Ro	equired
	Constellation Energy Services, Inc. (Formally Integrys)	License Surrer	der 11/1/2018		
	Dynegy Energy Services (East), LLC (Formally Duke Energy	License Rescii	nded 05/2016		
	Energy.me Midwest, LLC d/b/a energy.me	License Rescii	nded 04/2016		
	Glacial Energy of Illinois	License Rescii	nded 02/2016		
	Lakeshore Energy Services, LLC d/b/a CenterPoint Energy Service Retail	License Resci	nded 05/2016		
	MidAmerican Energy Company	License Rescii	nded 08/2016		
	Premier Energy Marketing LLC	License Rescii	nded 2/26/2018		
	Santanna	License Resci	nded 03/2016		
	Term Power & Gas, LLC d/b/a ENCOA	License Rescii	nded 11/2014		
	Rate Regulated Renewable Energy Voluntary Green Pricing C			2021 2022	
	COMPANY	2017-2018 Cycle	2019-2020 Cycle	2021-2022 Cycle	
	1 Alpena Power Company	U-18350	U-18350	U-18350	
	2 Consumers Energy Company	U-18351	U-20649		
	3 DTE Electric Company	U-18352	U-20713	U-21172	
	4 Indiana Michigan Power Company	U-18353	U-18353	U-18353	
	5 Northern States Power Company-Wisconsin	U-18354	U-20638	U-21173	
	6 Upper Peninsula Power Company	U-18355	U-20652	U-21173	
	7 Upper Michigan Energy Resources Corporation	U-18356	U-18356	U-18356	

# Appendix B - Renewable Energy Credit Requirements and Renewable Energy Plan Summary

Company Rate Regulated Utilities	2019 Compliance Year Sales*	Retail Sales Method**	2020 REC Requirement	2020 Excess RECs Retired	2020 EWR Credit Substitutions	Met the 2020 Standard	Current Residential Surcharge \$/Month
Alpena Power	333,474	3Y	43,426	0	0	Yes	
Consumers Energy DTE Electric	32,707,947 42,072,635	3Y W	4,168,550 5,211,845		52,168 14,222	Yes Yes	
Indiana Michigan	2,523,075	W	315,384	0	0	Yes	3.00
NSP-Wisc (Xcel)	139,243	3y	17,375	0	0	Yes	
Upper Michigan Energy Resource Corporation							
UMERC - WPSC Rate Zone	272,513	3Y	33,155	0	0	Yes	
UMERC - WEPCO Rate Zone	344,990	3Y	44,447	0	0	Yes	
Upper Peninsula Power	767,093	3Y	92,754	0	0	Yes	

Member Regulated Cooperatives							
Alger Delta Coop Elec	75,981	3Y	9,851	0	0	Yes	
Bayfield Elec. Coop	174	3Y	22	0	0	Yes	
Cherryland Elec Coop	397,436	3Y	49,620	0	0	Yes	
Cloverland Electric Coop	716,233	3Y	89,419	0	0	Yes	
Great Lakes Energy Coop	1,539,061	3Y	185,465	0	0	Yes	
Midwest Energy Coop	590,526	3Y	75,317	0	0	Yes	
Ontonagon Co. Rural Elec.	24,437	3Y	3,044	0	0	Yes	
Presque Isle Elec & Coop	245,784	3Y	30,423	0	0	Yes	
Tri-County Elec. Coop	348,706	3Y	43,485	0	0	Yes	
Thumb Elec. Coop	172,849	3Y	21,358	0	0	Yes	

# Appendix B - Renewable Energy Credit Requirements and Renewable Energy Plan Summary

Company	2019 Compliance Year Sales*	Retail Sales Method**	2020 REC Requirement	2020 Excess RECs Retired	2020 EWR Credit Substitutions	Met the 2020 Standard	Current Residential Surcharge \$/Month
Municipal Utilities							
Village of Baraga	19,508	3Y	2,429	0	0	Yes	
City of Bay City	306,720	3Y	38,812	0	0	Yes	
City of Charlevoix	56,658	3Y	7,166	0	0	Yes	
Chelsea Dept. of Electric & Water	105,122	3Y	12,406	0	0	Yes	
Village of Clinton	21,932	3Y	2,906	0	0	Yes	
Coldwater Board of Public Utilities	509,840	3Y	60,237	0	0	Yes	
Croswell Municipal Light & Power Dept.	38,710	3Y	4,497	153	0	Yes	0.11
City of Crystal Falls	16,531	3Y	2,028	0	0	Yes	
Daggett Electric Department	1,451	3Y	190	0	0	Yes	
City of Dowagiac	58,640	3Y	7,729	0	0	Yes	
City of Eaton Rapids	92,752	3Y	12,052	0	0	Yes	
City of Escanaba	132,545	3Y	16,804	0	0	Yes	
City of Gladstone	31,411	3Y	3,901	0	0	Yes	
Grand Haven Board of Light & Power	294,782	3Y	37,135	0	0	Yes	
City of Harbor Springs	39,746	3Y	4,990	0	0	Yes	
City of Hart	46,692	3Y	5,865	0	0	Yes	
Hillsdale Board of Public Utilities	120,973	3Y	15,264	0	0	Yes	
Holland Board of Public Works	1,100,492	3Y	137,530	0	0	Yes	
Village of L'anse	12,077	3Y	1,492	0	0	Yes	
Lansing Board of Water & Light	2,017,490	3Y	259,768	0	0	Yes	
Lowell Light & Power	77,008	3Y	9,637	0	0	Yes	3.00
Marquette Board of Light & Power	277,643	3Y	35,345	0	0	Yes	
Marshall Electric Department	104,080	3Y	13,094	0	0	Yes	
Negaunee Dept. of Public Works	21,138	3Y	2,653	0	0	Yes	
Newberry Water and Light Board	17,170	3Y	2,044	0	0	Yes	
Niles Utilities Department	123,404	3Y	15,257	0	0	Yes	
City of Norway	23,181	3y	2,931	0	0	Yes	
Village of Paw Paw	39,048	3Y	4,984	0	0	Yes	
City of Petoskey	97,689	3Y	12,559	0	0	Yes	
City of Portland	34,062	3Y	4,290	0	0	Yes	
City of Sebewaing	41,323	3Y	5,275	0	0	Yes	0.87
City of South Haven	145,572	3Y	17,283	0	0	Yes	
City of St. Louis	39,521	3Y	5,205	0	0	Yes	
City of Stephenson	6,280	3Y	776	0	0	Yes	
City of Sturgis	211,577	3Y	27,126	0	0	Yes	
Traverse City Light & Power	311,489	3Y	40,462	0	0	Yes	
Union City Electric Department	15,463	3Y	1,943	0	0	Yes	
City of Wakefield	12,440	3Y	1,557	0	0	Yes	
Wyandotte Dept. of Muncipal Service	292,720	3Y	37,111	0	0	Yes	

# Appendix B - Renewable Energy Credit Requirements and Renewable Energy Plan Summary

Company	2019 Compliance Year Sales*	Retail Sales Method**	2020 REC Requirement	2020 Excess RECs Retired	2020 EWR Credit Substitutions	Met the 2020 Standard	Current Residential Surcharge \$/Month
Zeeland Board of Public Works	408,957	3Y	50,043	0	0	Yes	

Alternative Electric Suppliers						
Calpine Energy Solutions, LLC f/k/a Noble						
Americas Energy Solutions		W			Yes	
CMS ERM Michigan		3Y			Yes	
Constellation NewEnergy		W			Yes	
Direct Energy Business		W			Yes	
Energy Harbor LLC f/k/a First Energy Solutions		W			Yes	
Just Energy Inc f/k/a Commerce Energy		W			Yes	
Spartan Renewable Energy		3Y			Yes	
Wolverine Power Marketing Cooperative		3Y			Yes	
Aggregated Totals	9,112,071		1,130,975	2,912		

Totals	99,708,065	12,488,691	3,065	66,390	

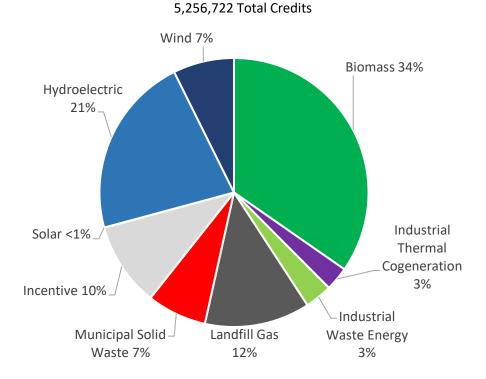
Renewable % Based on Credits retired for			
2020	12.6%	12,491,756	RECS Retired

#### Appendix C - ELECTRIC PROVIDER RENEWABLE ENERGY ANNUAL REPORT SUMMARY

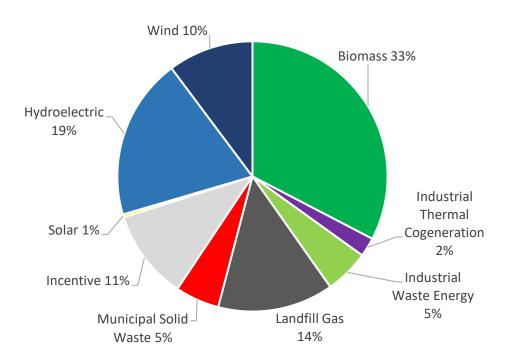
2020 Reporting Year

2020 Reporting Year								
Company Name	2020 Generated or Aquired (RECs)	Energy Credits Sold in 2020 (RECs)	2009-2019 Reported Incremental Cost of Compliance (\$)	2020 Reported Incremental Cost of Compliance (\$)	Remaining Anticipated Incremental Cost of Compliance (\$)	Total Plan Period Anticipated Incremental Cost of Compliance (Prior Years plus Anticipated) (\$)		
Rate Regulated Utilities:	(3.2.2)	(ITEOS)	(+)	(♥)	(♥)	(Ψ)		
Alpena Power Company	10,300	0	3,074,085	53,324	0	3,127,409		
Consumers Energy Company	3,232,861	10,300	202,768,171	14,200,000	18,570,000	235,538,171		
DTE Electric Company	4,697,877	0	416,592,042	33,158,865	8,243,640	457,994,547		
Indiana Michigan Power Company	339,818	34,032	15,170,541	5,379,970	25,074,210	45,624,721		
Northern States Power Company	42,158	0	0	0	0	0		
Upper Peninsula Power Company	233,641	26,970	0	0	0	0		
Upper Michigan Energy Resource Corporation								
UMERC - WPSC Rate Zone UMERC - WEPCO Rate Zone	0	0	0 1,480,779	0	0	0 1,480,779		
UMERC - WEPCO Rate Zone	8,556,655	71,302	639,085,618	52,792,159	51,887,850	743,765,627		
	0,550,655	7 1,302	039,003,010	32,732,133	31,007,030	143,163,621		
Member Regulated Cooperatives:		1						
Alger Delta Cooperative Electric Association	10,180	0	0	0	0	0		
Bayfield Electric Cooperative	0	22	255	0	0	255		
Cherryland Electric Cooperative	53,232	0	0	0	0	0		
Cloverland Electric Cooperative	420,031	79510	0	0	0	0		
Great Lakes Energy Cooperative	206,253	0	0	0	0	0		
Homeworks Tri-County Electric Cooperative	47,839	0	0	0	0	0		
Midwest Energy Cooperative	75,804	0	0	0	0	0		
Ontonagon County Rural Electricification Association	0	0	0	0	0	0		
Presque Isle Electric and Gas Co-op	32,512	0	0	0	0	0		
Thumb Electric Cooperative	0	0	0	0	0	0		
	845,851	79,532	255	0	0	255		
Municipal Hilitiaa		1						
Municipal Utilities:	43,496	0	4,336,711	0	0	4,336,711		
City of Bay City City of Charlevoix	43,496 5,942	0	4,336,711 748,040	0	0	4,336,711 748,040		
City of Crystal Falls	8,345	0	0	0	0	0		
City of Dowagiac	8,059	0	7,146	0	0	7,146		
City of Eaton Rapids	4,783	0	1,125,456	0	0	1,125,456		
City of Escanaba	1,568	0	64,771	48,211	688,838	801,820		
City of Gladstone	3,879	0	0	0	0	0		
City of Harbor Springs	5,943	0	21,190	0	0	21,190		
City of Hart Hydro	4,884	0	10,595	0	0	10,595		
City of Norway	35,756	42,499	0	0	0	0		
City of Petoskey	11,888	0	1,020,225	0	0	1,020,225		
City of Portland	4,128	0	211,576	0	0	211,576		
City of Sebewaing	0	0	37,098	14,591	195,368	247,057		
City of South Haven	17,097	0	7,719	0	0	7,719		
City of St. Louis	2,602	0	256,381	0	0	256,381		
City of Stephenson	462	0	0	0	0	0		
City of Sturgis	34,503	0	12,051	0	0	12,051		
City of Wakefield	1,815	0	0	0	0	0		
Chelsea Dept of Electric & Water Coldwater Board of Public Utilties*	3,564 58,817	0	716,820 3,411	0	0	716,820 3,411		
Croswell Municipal Light & Power Dept	8,254	0	23,803	10,619	126,334	160,756		
Daggett Electric Dept	87	0	1,905	0	0	1,905		
Grand Haven Board of Light & Power	30,320	0	3,051,951	0	0	3,051,951		
Hillsdale Board of Public Utilities*	58,817	0	1,473	0	0	1,473		
Holland Board of Public Works	89,213	0	6,352,628	0	0	6,352,628		
Lansing Board of Water & Light	360,220	1,224	24,855,521	1,883,881	3,063,005	29,802,407		
Lowell Light & Power	8,315	0	2,339,792	264,570	1,835,976	4,440,338		
Marquette Board of Light & Power	20,051	0	42,175	0	0	42,175		
Marshall Electric Dept*	58,817	0	7,186	0	0	7,186		
Negaunee Dept of Public Works	2,674	0	0	0	0	0		
Newberry Water & Light Board	4,510	0	2,173,289	0	0	2,173,289		
Niles Utility Dept	15,557	0	7,529	0	0	7,529		
Traverse City Light & Power	26,420	0	0	0	0	0		
Union City Electric Dept*	58,817	0	506	0	0	506		
Village of Baraga Village of Clinton*	2,359 58,817	0	0 269	0	0	0 269		
Village of L'Anse	1,493	0	0	0	0	0		
Village of Paw Paw	5,066	0	2,505	0	0	2,505		
Wyandotte Dept of Municipal Service	25,528	0	1,694,896	0	0	1,694,896		
Zeeland Board of Public Works	20,020	†	1,747,046	Ť	0	1,747,046		
	1,092,866	43,723	50,881,664	2,221,872	5,909,521	59,013,057		
Combined Annual Report*	, ,	-,	, , , , , ,	, , _	-,,	,,		
Alternative Electric Suppliers:								
Calpine Energy Solutions, LLC f/k/a Noble Americas Energy								
Solutions LLC	36,971	0	196,823	0	0	0		
CMS ERM Michigan LLC	26,411	0	93,000	0	400,000	493,000		
Constellation NewEnergy Inc	535,559	0	1,654,780	0	0	1,654,780		
Direct Energy Business LLC	51,372	0	454,407	109,723	93,672	657,802		
Energy Harbor (Formally FirstEnergy Solutions Corp)	445,904	0	303,789	0	0	303,789		
Just Energy Solutions Inc. (Foramlly Commerce)	0	7.001	3,401	Ü	15,158	18,559		
Spartan Renewable Energy Inc Wolverine Power Marketing Cooperative Inc	91,384	7,904	0	U	0	0		
vvoiveime rower ivialiteting cooperative inc	1,360,442	7,904	2,706,200	109,723	508,830	3,127,930		
*Totals:	11,855,814	202,461	692,673,737	55,123,754	58,306,201	805,906,869		
Totals.	11,000,014	202,701	002,010,101	00,120,104	00,000,201	000,000,000		

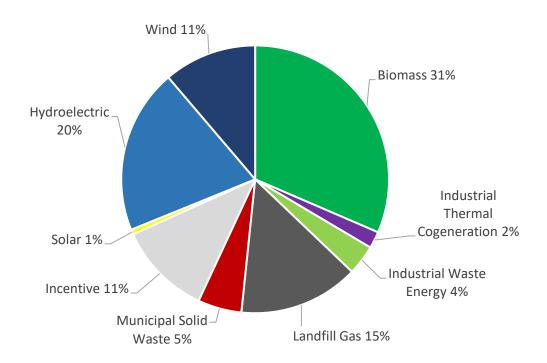
MIRECS 2009 Vintage Energy Credits



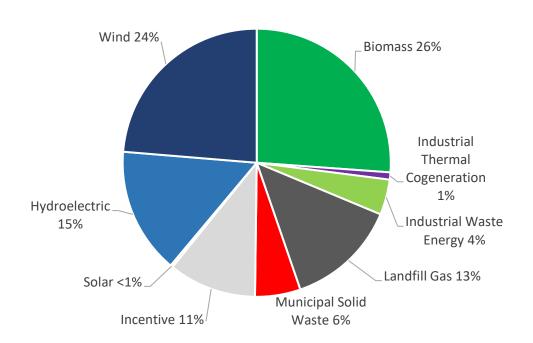
MIRECS 2010 Vintage Energy Credits
5,109,511 Total Credits



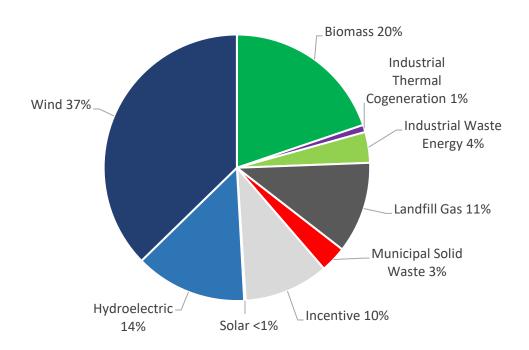
MIRECS 2011 Vintage Energy Credits
5,404,910 Total Credits



MIRECS 2012 Vintage Energy Credits
6,642,728 Total Credits

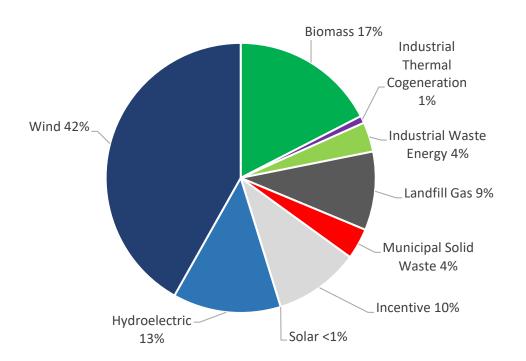


MIRECS 2013 Vintage Energy Credits
8,671,357 Total Credits



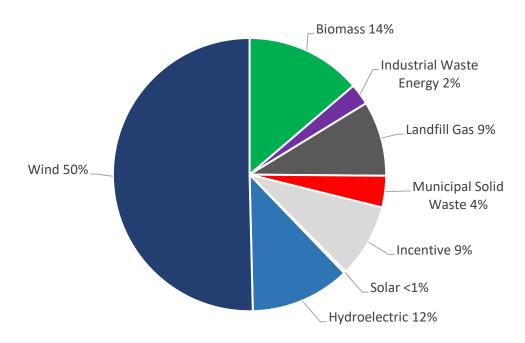
MIRECS 2014 Vintage Energy Credits

10,133,663 Total Credits



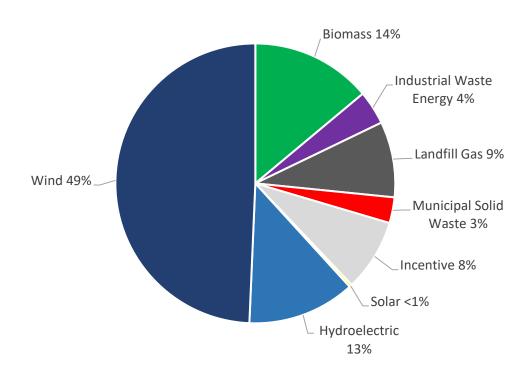
MIRECS 2015 Vintage Energy Credits

10,556,262 Total Credits



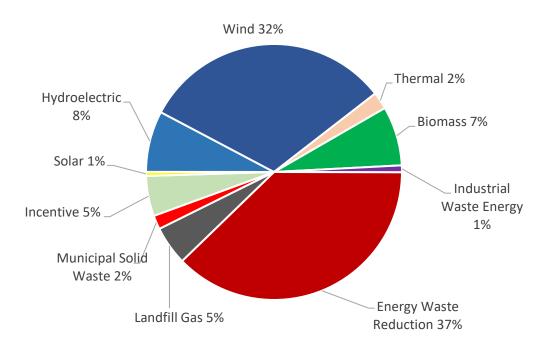
MIRECS 2016 Vintage Energy Credits

10,570,431 Total Credits



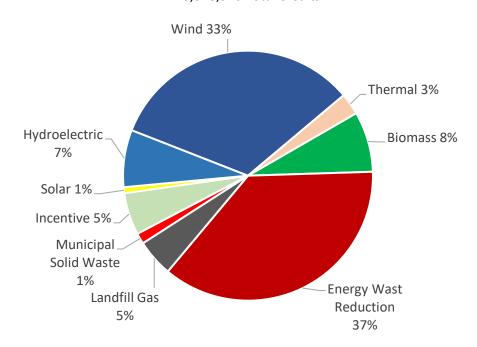
MIRECS 2017 Vintage Energy Credits

18,670,646 Total Credits

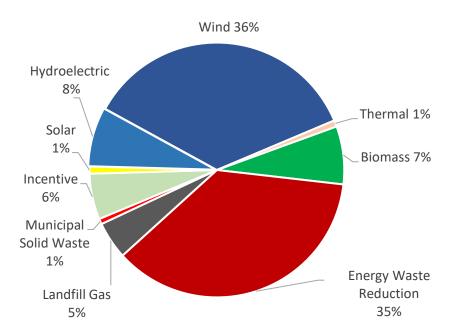


MIRECS 2018 Vintage Energy Credits

18,378,516 Total Credits

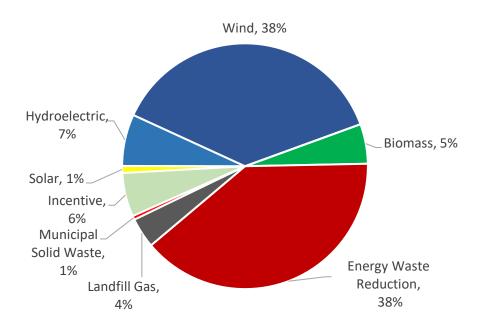


MIRECS 2019 Vintage Energy Credits 17,986,916 Total Credits



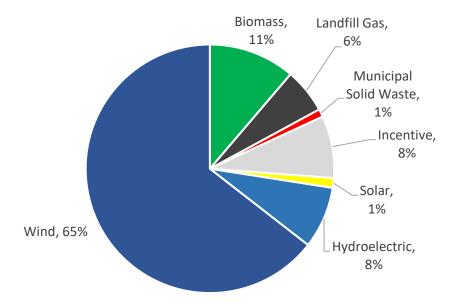
MIRECS 2020 Vintage Energy Credits

19,568,990 Total Credits



MIRECS 2021 Vintage Energy Credits

8,115,004 Total Credits\*



<sup>\*</sup>Not all data, including EWR credits, has been reported for 2021

Tower Hydro Plant

Cheboygan

0.56

PURPA

see contract

IRP - Integrated Resource Plan, PURPA - Public Utility Regulatory Policies Act, REP - Act 295 Renewable Energy Plan/15% Renewable Portfolio Standard, VGP-Voluntary Green Pricing **Program** Seller Commission Commercial (Link goes to application Quantity Contract Renewable Request for **Approval** County **Price** Price Description **Term** Operation MW **Proposal** (Date links to requesting contract approval Type Energy Type **Date** Order) and includes the contract.) **Consumers Energy** LMP energy rates, PRA MAP Plant **PURPA** 1/20/2022 Kent 0.375 see contract 10 vears Solar 12/16/2019 150 2020 RFP Washtenaw Solar Washtenaw IRP \$54.46/MWh Company Owned Solar 11/18/202 12/31/202 Average Cost IRP 11/18/202 Cereal City Solar 100 \$51.38/MWh Solar 2020 RFP 5/31/202 Calhoun Average Cost 25 years 2020 RFF Jackson County Solar Jackson 125 **IRP** \$50.81/MWh Average Cost 20 years Solar 11/18/2021 12/31/2023 LMP energy rates, PRA **SCHS Solar** Kent 0.55 **PURPA** see contract 10 vears Solar 11/18/202 10/1/202 capacity rates DSC Corp Center Solar Plant 0.0313 PURPA 11/4/202 9/4/202 Bay see contract Full avoided cost 10 years Solar IRP Manistee 30 \$41.72/MWh Average Cost 20 years Solar 2020 RFP 9/9/202 12/31/202 Heathlands Solar Mustang Mile Lenawee 150 **IRP** \$66.51/MWh Average Cost Company Owned Solar 2019 RFF 4/8/202 12/31/2022 \$57.73/MWh Calhoun Solar Energy Calhoun 140 IRP Average Cost 25 vears Solar 2019 RFF 4/8/202 5/31/2022 200 **REP** 2018 RFP 3/19/202 12/31/202 Heartland Farms Wind Project Gratiot \$56/MWh LCOE Company owned Wind MCV Plant Midland 1.240 **PURPA** 10 years Cogeneration 3/4/2021 3/4/202 see contract Amendment 2/18/2021 LMP energy rates, PRA Good Fruit Storage, LLC Ottawa 0.179 **PURPA** see contract 10 vears Solar 9/30/2020 capacity rates 12/6/2019 **Byron Center Plant** Kent **PURPA** see contract 20 years Landfill Gas 2/4/202 6/1/2019 6.1 **PURPA** 20 vears Landfill Gas 2/4/202 6/1/2019 Coopersville Plant Ottawa see contract Grand Blanc Plant 3.8 **PURPA** Landfill Gas 2/4/202 6/1/2019 Genesee see contract 20 years 20 years Pinconning Plant Bav **PURPA** see contract Landfill Gas 2/4/202 6/1/2019 Amendment 10/29/2020 ake City Solar Missaukee **PURPA** see contract Full avoided cost 20 years Solar 9/30/2021 12/6/2019 Amendment 10/29/202 Morey Road Solar Missaukee **PURPA** see contract Full avoided cost 20 vears Solar 9/30/2021 12/6/2019 10/29/2020 Amendment **PURPA** Surrey Road Solar Clare see contract Full avoided cost 20 years Solar 9/30/2022 12/6/201 Avoided energy rates 20 years Durban Solar, LLC **PURPA** 7/23/2020 5/8/2022 Branch 12 see contract Solar PRA capacity rates Avoided energy rates, **PURPA** 20 years 7/23/2020 11/1/202 Esmarelda Solar, LLC Mason see contract Solar PRA capacity rates Avoided energy rates. Shady Solar, LLC Calhoun 10 **PURPA** see contract 20 years Solar 7/23/2020 12/15/202 PRA capacity rates Cascade Hydro Plant Kent 1.4 **PURPA** 7/23/202 1/1/2019 see contract 20 years Hydroelectric 20 years Fallasburg Hydro Plant Kent 0.85 PURPA see contract Hydroelectric 7/23/202 6/1/2019 **PURPA** 7/23/202 6/1/2019 Alverno Hydro Plant Cheboygan 1.2 see contract 20 years Hydroelectric 6/1/2019 City of Beaverton Hydro Plant Gladwin 0.5 **PURPA** see contract 20 vears Hvdroelectric 7/23/202 7/23/2020 10/13/2019 Elk Rapids Hydro Plant Antrim 0.7 **PURPA** see contract 20 vears Hvdroelectric Kent 18.2 **PURPA** 20 years 7/23/202 6/1/2019 Mass Burn Incinerator Plant see contract Incinerator Kleber Hydro Plant Cheboygan 1.2 **PURPA** see contract 20 years Hydroelectric 7/23/2020 1/1/2020

20 years

Hydroelectric

7/23/2020

1/1/2020

Bellevue Gothic Mill Plant	Eaton	0.045	PURPA	see contract		20 years	Hydroelectric		7/23/2020	6/1/2019
White's Bridge Hydro Plant	Ionia	0.817	PURPA	see contract		20 years	Hydroelectric		7/23/2020	6/1/2019
Geddes 2 Solar, LLC	Saginaw	2	PURPA	see contract	Full avoided cost	20 years	Solar	Amendment	7/9/2020 12/6/2019	10/15/2020
Bullhead Solar, LLC	Hillsdale	2	PURPA	see contract	Full avoided cost	20 years	Solar	Amendment	<u>7/9/2020</u> 12/6/2019	10/15/2020
Geddes 1 Solar, LLC	Saginaw	2	PURPA	see contract	Full avoided cost	20 years	Solar	Amendment	7/9/2020 12/6/2019	10/15/2020
Arthur Solar Farm, LLC Plant	Midland	1.827	PURPA	see contract	Avoided energy rates, PRA capacity rates	20 years	Solar		4/15/2020	1/1/2021
Golden Solar Farm, LLC Plant	Livingston	1.828	PURPA	see contract	Avoided energy rates, PRA capacity rates	20 years	Solar		4/15/2020	1/1/2021
Robert Swift Solar Farm, LLC Plant	Branch	1.828	PURPA	see contract	Avoided energy rates, PRA capacity rates	20 years	Solar		4/15/2020	1/1/2021
Byrne Solar, LLC	Genesee	5	PURPA	see contract	Avoided energy rates, PRA capacity rates	20 years	Solar		4/15/2020	7/15/2021
Aluminum Solar, LLC	Calhoun	8	PURPA	see contract	Avoided energy rates, PRA capacity rates	20 years	Solar		4/15/2020	9/1/2021
TART Solar, LLC	Grand Tranverse	8.49	PURPA	see contract	Avoided energy rates, PRA capacity rates	20 years	Solar	Amendment	6/23/2021 4/15/2020	7/1/2022
Albion Solar, LLC	Calhoun	10	PURPA	see contract	Avoided energy rates, PRA capacity rates	20 years	Solar		4/15/2020	9/15/2021
Bamboo Solar, LLC	Jackson	10	PURPA	see contract	Avoided energy rates, PRA capacity rates	20 years	Solar		4/15/2020	10/15/2021
Burns Park Solar, LLC	Genesee	10	PURPA	see contract	Avoided energy rates, PRA capacity rates	20 years	Solar		4/15/2020	10/15/2021
Congo Solar, LLC	Alcona	10	PURPA	see contract	Avoided energy rates, PRA capacity rates	20 years	Solar		4/15/2020	10/15/2021
Johnsfield Solar, LLC	Midland	10	PURPA	see contract	Avoided energy rates, PRA capacity rates	20 years	Solar		4/15/2020	8/15/2021
<u>Lightfoot Solar, LLC</u>	Oscada	10	PURPA	see contract	Avoided energy rates, PRA capacity rates	20 years	Solar		4/15/2020	10/15/2021
Rosco Solar, LLC	Genesee	10	PURPA	see contract	Avoided energy rates, PRA capacity rates	20 years	Solar		4/15/2020	9/1/2021
Surbrook Solar, LLC	Jackson	10	PURPA	see contract	Avoided energy rates, PRA capacity rates	20 years	Solar		4/15/2020	10/15/2021
Allegheny, LLC	Saginaw	10.699	PURPA	see contract	Avoided energy rates, PRA capacity rates	20 years	Solar		4/15/2020	10/1/2021
Hogan Solar, LLC	Livingston	12	PURPA	see contract	Avoided energy rates, PRA capacity rates	20 years	Solar		4/15/2020	8/15/2021
Swede Solar, LLC	Alcona	12	PURPA	see contract	Avoided energy rates, PRA capacity rates	20 years	Solar		4/15/2020	10/15/2021
Blue Elk Solar VII, LLC	Genesee	12.331	PURPA	see contract	Avoided energy rates, PRA capacity rates	20 years	Solar		4/15/2020	5/5/2023
Blue Elk Solar I, LLC	Lenawee	20	PURPA	see contract	Avoided energy rates, PRA capacity rates	20 years	Solar		4/15/2020	5/5/2023
Blue Elk Solar III, LLC	Lenawee	20	PURPA	see contract	Avoided energy rates, PRA capacity rates	20 years	Solar		4/15/2020	5/5/2023
Blue Elk Solar IV, LLC	Lenawee	20	PURPA	see contract	Avoided energy rates, PRA capacity rates	20 years	Solar		4/15/2020	5/5/2023
Beaverton Solar, LLC	Clare	20	PURPA	see contract	Avoided energy rates, PRA capacity rates	20 years	Solar		4/15/2020	8/1/2022
Cloudbreak Solar, LLC	Arenac	20	PURPA	see contract	Avoided energy rates, PRA capacity rates	20 years	Solar		4/15/2020	9/15/2021
Lyons Road Solar Farm, LLC	Shiawassee	20	PURPA	see contract	Avoided energy rates, PRA capacity rates	20 years	Solar		4/15/2020	9/1/2021
Shipsterns Solar, LLC	Calhoun	20	PURPA	see contract	Avoided energy rates, PRA capacity rates	20 years	Solar		4/15/2020	5/15/2022
Topanga Solar, LLC	Arenac	20	PURPA	see contract	Avoided energy rates, PRA capacity rates	20 years	Solar		4/15/2020	10/1/2021
Willford Solar, LLC	Gladwin	20	PURPA	see contract	Avoided energy rates, PRA capacity rates	20 years	Solar		4/15/2020	9/1/2021
Greenstone Solar, LLC	Branch	20	PURPA	see contract	Avoided energy rates, PRA capacity rates	20 years	Solar		4/15/2020	5/5/2023

Midcontinent Solar, LLC	Shiawassee	20	PURPA	see contract	Avoided energy rates, PRA capacity rates	20 years	Solar		4/15/2020	5/5/2023
		<del>                                     </del>			1	-		Amendment	1/20/2022	
Cement City Solar, LLC	Jackson	20	PURPA	see contract	Full avoided cost	20 years	Solar	Amendment	12/19/2019	7/1/2022
Letts Creek Solar, LLC	Jackson	15	PURPA	see contract	Full avoided cost	20 years	Solar	Amendment	1/20/2022	8/1/2022
Letts creek Solar, LLC	Jackson	13	FUNEA	see contract	Tuli avoided cost	20 years	Solai		12/19/2019	0/1/2022
Pullman Solar, LLC	Allegan	20	PURPA	see contract	Full avoided cost	20 years	Solar	Amendment	1/20/2022	7/1/2022
	, mogan	20	1 01 11 71	ooo oonaaca	r an average coor	20 yours	Colai		12/19/2019	77 172022
Thorn Lake Solar, LLC	Washtenaw	20	PURPA	see contract	Full avoided cost	20 years	Solar	Amendment	1/20/2022	9/15/2024
Temperance Solar, LLC	Monroe	20	PURPA	see contract	Full avoided cost	20 years	Solar		12/19/2019 12/6/2019	11/30/2020
Bingham Solar, LLC	Clinton	20	PURPA	see contract	Full avoided cost	20 years	Solar		12/6/2019	11/30/2020
Macbeth Solar, LLC	Muskegon	20	PURPA	see contract	Full avoided cost	20 years	Solar		12/6/2019	12/24/2021
Woodley Solar, LLC	Branch	0.821	PURPA	see contract	Full avoided cost	20 years	Solar		12/6/2019	12/8/2020
Stoneheart Solar, LLC	Saginaw	2	PURPA	see contract	Full avoided cost	20 years	Solar		12/6/2019	12/8/2020
Interchange Solar, LLC	Genesee	2	PURPA	see contract		20 years	Solar		12/6/2019	8/18/2020
Coldwater Solar, LLC	Genesee	2	PURPA	see contract	Full avoided cost	20 years	Solar		12/6/2019	8/3/2020
Captain Solar, LLC	Genesee	2	PURPA	see contract	Full avoided cost	20 years	Solar		12/6/2019	8/3/2020
Angola Solar, LLC	Branch	2	PURPA	see contract	Full avoided cost	20 years	Solar		12/6/2019	8/18/2020
13 Mile Solar, LLC	Calhoun	2	PURPA	see contract	Full avoided cost	20 years	Solar		12/6/2019	8/18/2020
May Shannon Solar, LLC	Genesee	2	PURPA	see contract	Full avoided cost	20 years	Solar		12/6/2019	8/3/2020
Jack Francis Solar, LLC	Genesee	2	PURPA	see contract	Full avoided cost		Solar		12/6/2019	8/3/2020
Hendershot Solar, LLC	Lenawee	2	PURPA	see contract		20 years	Solar		12/6/2019	8/18/2020
Hazel Solar, LLC	Montcalm	2	PURPA	see contract	Full avoided cost	20 years	Solar		12/6/2019	8/18/2020
Workman Road Solar	Missaukee	2	PURPA	see contract	Full avoided cost	20 years	Solar		12/6/2019	9/30/2020
	MISSAURCC			SCC CONTIACT	1 dii avoided cost	20 years		Amendment	9/9/2021	
Mackinaw City Plant	Emmet	1.8	PURPA	see contract		2 years	Wind	7 unonamone	11/14/2019	6/1/2019
Belding Plant	Ionia	0.3	PURPA	see contract		20 years	Hydroelectric		11/14/2019	1/1/2019
Crescent Wind	Hillsdale	166	REP	\$48/MWh	LCOE	Company Owned	Wind	6/1/2018	10/7/2019	2/15/2021
<u> </u>	Timodalo	100		Ψ 10/11/11	2002	company curiou	VVIIIG	0/1/2010	12/6/2019	
								Amendment	10/29/20	3/31/2022
River Fork Solar	Calhoun	100	REP	\$44.16/MWh	LCOE	20 years	Solar			- 11/30/2022
								6/1/2018	9/26/2019	5/31/2021
Rathbun Plant	Saginaw	1.6	PURPA	see contract		20 years	Landfill Gas		9/26/2019	9/26/2019
<u>LaBarge Hydro Plant</u>	Kent	0.8	PURPA	see contract		20 years	Hydroelectric		9/26/2019	9/26/2019
<u>Hillman</u>	Montmorency	16.3	PURPA	see contract		3 years	Biomass		7/2/2019	7/2/2019
<u>Lincoln Plant</u>	Alcona	18	PURPA	see contract		8 years	Biomass		4/18/2019	4/18/2019
McBain Plant	Missaukee	18	PURPA	see contract		8 years	Biomass		4/18/2019	4/18/2019
Gratiot Farms	Gratiot	150	REP	\$46/MWh	LCOE	Company Owned	Wind	7/1/2017	2/7/2019	12/1/2020
Trade Wind Energy				,						
Ada Hydroplant	Kent	1.4	PURPA	see contract		5 years	Hydroelectric		7/31/2017	7/31/2017
Cross Winds II	Tuscola	44	VGP	\$45/MWh	LCOE	Company Owned	Wind	10/2/2012	12/20/2016	12/31/2017
Cross Winds III	Tuscola	76	VGP	\$46/MWh	LCOE	Company Owned	Wind	12/1/2016	3/10/2017	12/31/2019
<u>General Electric</u>										
White Construction, Inc.										
General Electric Company										
Solar Gardens	Various	10	VGP	\$160.00/MWh	LCOE	Company Owned	Solar		3/29/2016	Starting with 4/18/2016
Suniva, Inc.						ĺ		7/31/2015		7/10/2010

SMA Solar Technology  America, LLC  J. Ranck Electric, Inc.  Mounting Systems Inc.								8/7/2015 8/24/2015 8/7/2015		
Experimental Advanced Renewable Program Phases 26-35	Various	2.2	REP	\$0.199- \$0.243/kWh	Tariffed Program	Up to 15 years	Solar	Unsolicited	<u>2/11/2016</u>	Varies
Geronimo Huron Wind, LLC (Apple Blossom)	Huron	100	REP	Less than \$45/MWh	LCOE	Up to 15 years	Wind	Unsolicited	11/19/2015	2017
Experimental Advanced Renewable Program Anaerobic Digester	Various	2.6	REP	\$86/MWh or \$76.39/MWh- 106.39/MWh	Tariffed Program	20 years	Anaerobic	Unsolicited	4/23/2015	Varies
Experimental Advanced Renewable Program Phases 16- 21	Various	1.4	REP	\$0.199-\$0.243	Tariffed Program	Up to 15 Years	Solar	Unsolicited	4/23/2015	Varies
Experimental Advanced Renewable Program Phases 10-15	Various	1.2	REP	Non-Residential \$0.199- 0.209/kWh Residential \$0.243- 0.249/kWh	Tariffed Program	Up to 15 Years	Solar	Unsolicited	<u>5/2/2014</u>	Varies
Cross Winds Barton Malow Company General Electric Company ABB Transformers	Tuscola	111	REP	\$59.00/MWh	LCOE	Company Owned	Wind	4/25/2013 10/2/2012 2/27/2013	9/10/2013 6/28/2013 9/10/2013	12/31/2014
Blissfield Wind (Beebe Wind)	Gratiot		REP	Unchanged		20 Years	Wind	Amendment	1/26/2012	12/31/2012
Heritage Garden Wind Farm L	Delta	20	REP	Unchanged		20 Years	Wind	Amendment	1/26/2012	12/31/2012
Heritage Stoney Corners Wind Farm II	Missaukee & Osceola		REP	Unchanged		20 Years	Wind	Amendment	1/26/2012	1/1/2012
Heritage Stoney Corners Wind Farm I (Phase 3)	Missaukee & Osceola	8.35	REP	\$106.20/MWh	LCOE	20 Years	Wind	Result of Amendment	1/26/2012	1/1/2012
Experimental Advanced Renewable Program	Various	0.9877	REP	Commercial \$0.375/KWh Residential \$0.525/KWh	Tariffed Program	12 Years	Solar	Unsolicited	<u>5/10/2011</u>	Varies
Lake Winds Energy Park Vestas-American Wind Technology White Construction, Inc. U-15805 edocket files # 251-256	Mason	100.8	REP	\$110.00/MWh	LCOE	Company Owned	Wind	1/15/2010 7/23/2010	12/2/2010	12/31/2012
GE Prolec Transformers, Inc.								7/27/2009		
Heritage Garden Wind Farm I	Delta	0	REP	\$106.20/MWh	LCOE	20 Years	Wind	Unsolicited	11/19/2010	1/1/2012
Heritage Stoney Corners Wind Farm II	Missaukee & Osceola	12.3	REP	\$98.50/MWh	LCOE	20 Years	Wind	Unsolicited	11/19/2010	1/1/2012
Experimental Advanced Renewable Program	Various	1	REP	Commercial \$0.45/KWh Residential \$0.65/KWh	Tariffed Program	12 Years	Solar	Unsolicited	12/21/2010	5/1/2010

Scenic View Dairy**	Allegan	0.35	REP	\$83.07/MWh	LCOE	63 Months	Anaerobic	Unsolicited	10/26/2010	7/29/2010
Blissfield Wind (Now Beebe Wind)	Gratiot	81	REP	\$100.88/MWh	LCOE	20 Years	Wind	5/7/2009	7/27/2010	12/31/2012
Harvest II Wind	Huron	59.4	REP	\$98.38/MWh	LCOE	20 Years	Wind	5/7/2009	7/27/2010	12/31/2012
Michigan Wind 2	Sanilac	90	REP	\$94.00/MWh	LCOE	20 Years	Wind	5/7/2009	7/27/2010	6/30/2012
WM Renewable Energy - Pine Tree Acres	Macomb	12.8	REP	\$98.75/MWh	LCOE	20 Years	Landfill Gas	5/7/2009	7/27/2010	6/30/2012
WM Renewable Energy - Northern Oaks Landfill	Clare	1.6	REP	\$122.39/MWh	LCOE	20 Years	Landfill Gas	1/29/2009	10/13/2009	11/11/2010
NANR – Lennon	Shiawassee	1.6	REP	\$137.27/MWh	LCOE	20 Years	Landfill Gas	1/29/2009	10/13/2009	12/31/2010
Elk Rapids Hydro Electric** 1	Antrim	0.7	REP	\$121.31/MWh	LCOE	10 Years	Hydro	1/29/2009	10/13/2009	7/11/2009
Zeeland**	Ottawa	1.6	REP	\$122.20/MWh	LCOE	7 Years	Landfill Gas	1/29/2009	10/13/2009	7/11/2009
Freemont Community Digester	Newaygo	3.1	REP	\$139.35/MWh	LCOE	20 Years	Anaerobic	1/29/2009	10/13/2009	11/11/2012
Scenic View Dairy**  Part 1 Part 2	Allegan	0.82	REP	\$138.17/MWh	LCOE	7 Years	Anaerobic	1/29/2009	10/13/2009	7/11/2009
Michigan Wind 1 Amendment	Llunan	40	REP			7 years	\\/in_d	Amendment	2/4/2021	
Michigan Wind 1	Huron	12	KEP			10 years	Wind	3/14/2005	10/18/2005	
		3,982	MW	Combined						
Canaumana Fra		695	MW	IRP						
Consumers Ene Totals	ngy	1,914	MW	PURPA	(Limited to contra	ct approvals after	January 1, 2019)			
iotais		1,242	MW	REP						
		130	MW	VGP						

# Renewable Energy Contract Summary

Prepared by Michigan Public Service Commission Staff

IRP - Integrated Resource Plan, PURPA - Public Utility Regulatory Policies Act, REP - Act 295 Renewable Energy Plan/15% Renewable Portfolio Standard, VGP-Voluntary Green Pricing Program

					Program					
Seller (Link goes to application requesting contract approval and includes the contract.)	County	Quantity MW	Contract Type	Price	Price Description	Term	Renewable Energy Type	Request for Proposal	Commission Approval (Date links to Order)	Commercial Operation Date
				DTE	E Electric					
<u>Freshwater Solar</u>	Montcalm	200	VGP	\$48-51/MWh	LCOE	Company-owned	Solar	2019	6/9/2021	12/31/2022
Whitetail Solar	Washtenaw	120	VGP	\$51-54/MWh	LCOE	Company-owned	Solar	2019	6/9/2021	12/31/2022
Calhoun County Solar	Calhoun	100	VGP	\$52.46/MWh	LCOE	25 years	Solar	2019	6/9/2021	12/31/2022
Meridian Wind Farm	Saginaw	224.9	REP	\$46-49/MWh	LCOE	Company-owned	Wind	9/1/2019	7/9/2020	Year 2022
Assembly Solar	Shiawassee	79	REP	\$47-50/MWh	LCOE	25 Years	Solar	9/1/2019	7/9/2020	Year 2022
Riverfork Solar	Calhoun	49	REP	\$49-52/MWh	LCOE	25 Years	Solar	9/1/2019	7/9/2020	12/31/2022
Isabella I Wind Farm	Isabella	197	VGP	\$43.20/MWh***	LCOE	Company Owned	Wind	5/29/2018	7/18/2019	6/1/2021
Isabella II Wind Farm	Isabella	186	VGP	\$43.20/MWh***	LCOE	Company Owned	Wind	5/29/2018	7/18/2019	6/1/2021
Fairbanks Wind Park	Delta	72.45	VGP	\$53.78/MWh***	LCOE	Company Owned	Wind	5/59/2018	7/18/2019	1/7/2022
Polaris Wind Park	Gratiot	168	REP	\$47.18/MWh***	LCOE	Company Owned "Polaris "	Wind	6/19/2017	4/12/2018	4/23/2020

Pine River Wind Energy, LLC	Gratiot & Isabella	161.3	REP	\$59.67/MWh***	LCOE	Company Owned "Pine River"	Wind	5/20/2016	12/20/2016	12/31/2018
Innovatus (DTE Solar)			VGP			Company Owned	Solar	6/24/2015	12/11/2015	10/31/2016
O'Shea Solar	Wayne	2	VGP	\$90/MWh	LCOE	Company Owned	Solar	Amendment	6/9/2021	8/2/2017
Turrill Solar	Lapeer	19.72	VGP	φοσηνιννιι	LOOL	Company Owned	Solar	Amendment	6/9/2021	5/9/2017
Demille Solar	Lapeer	28.56	VGP			"Lapeer"	Solar	Amendment	6/9/2021	5/2/2017
Pinnebog Wind General Electric Company Aristeo Construction Company	Huron	50	VGP	\$54.75/MWh	LCOE	Company Owned	Wind	2/17/2014 6/20/2014	<u>12/11/2015</u>	12/9/2016
Rudolf Libbe, Inc	Wayne	0.75	REP							
Inovateus Solar, LLC. (SolarCurrents)	Wayne	0.504	REP	\$3,741/kW	Average cost	Company Owned	Solar	9/28/2012	<u>7/8/2014</u>	4/1/2015
Big Turtle Wind Farm, LLC	Huron	20	REP	\$53/MWh	LCOE	20 Years	Wind	Unsolicited	9/24/2013	Expected 2014
Pheasant Run Wind, LLC	Huron	74.8	REP	Up to \$49.25/MWh	LCOE	20 Years	Wind	Unsolicited	5/17/2013	12/31/2014
Pheasant Run Wind II, LLC	Huron	74.8	REP	Up to \$49.25/MWh	LCOE	Company Owned "Brookfield"	Wind	Unsolicited	5/17/2013	12/31/2014
SolarCurrents Phase II	Various	2	REP	\$0.13/W \$0.02/kWh \$0.20/W \$0.03/kWh	Tariffed Program	Through 8/31/2029	Solar	Unsolicited	11/16/2012	Varies
Tuscola Wind II, LLC	Tuscola & Bay	100	REP	\$49.25/MWh***	LCOE	20 Years	Wind	5/3/2012	10/31/2012	12/31/2013
Echo Wind  General Electric Company  Barton Malow Company	Huron	110	REP	\$52.50/MWh	Staff estimate	Company Owned	Wind	10/12/2011 4/17/2012	9/11/2012	12/31/2013
Michigan Waste Energy, Inc.	Wayne	Up to 65,000 RECs/Year	REP	\$7.00/REC	REC pricing	13 Years	Incinerator	Unsolicited	12/6/2011	1991
SolarCurrents  Nova Consultants, Inc.  McNaughton-McKay Electric Company Inovateus Solar, LLC (SolarCurrents)	Various	12	REP	Up to \$48 Million Up to \$24 Million	Tariffed Program	Company Owned	Solar	2/28/2011 3/24/2011	11/10/2011	12/31/2015
Thumb Wind (McKinley, Minden, and Sigel) General Electric Company Barton Malow Company	Huron & Sanilac	110.4	REP	\$61-\$64/MWh	LCOE	Company Owned	Wind	3/9/2011 5/6/2011	<u>9/13/2011</u>	12/31/2012
Tuscola Bay Wind. LLC	Tuscola, Bay, & Saginaw	120	REP	Up to \$60.90/MWh	LCOE	20 Years	Wind	11/18/2010	8/25/2011	10/31/2012
L'Anse Warden Electric Company	Baraga	110,374 RECs	REP	\$11.98 (Average of 4 REC/ACEC Contracts)	REC pricing	Amendment Acquuiring Vintage RECs	Biomass	8/18/2009	<u>8/25/2011</u>	7/1/2010
Gratiot County Wind	Gratiot	12.8	REP	Unchanged from original contract		Company Owned	Wind	Amendment	5/10/2011	12/31/2012

Appendix E- Act 295 Contract Summary

Nova Consultants (SolarCurrents)	Various		RE	Unchanged from original contract		Company Owned	Solar	Extension	12/21/2010	12/31/2011
Blue Water Renewables - Smiths Creek Landfill	St. Clair	3.2	REP	\$99.00/MWh	LCOE	20 Years	Landfill	Unsolicited	1/20/2011	12/31/2011
Gratiot County Wind	Gratiot	110.4 89.6	REP REP	\$94.43/MWh Up to \$94.45/MWh	LCOE Staff estimate	20 Years Company Owned	Wind Wind	8/18/2009	9/14/2010	5/1/2012 3/31/2012
WM Renewable Energy - Eagle Valley Landfill	Oakland	3.2	REP	Combined average of	LCOE	20 years	Landfill	8/18/2009	8/10/2010	6/1/2011
L'Anse Warden Electric Company	Baraga	17	REP	\$98.94/MWh		20 years	Biomass	8/18/2009	8/10/2010	7/1/2010
Boyce Hydro**	Various	Firm 210,000 RECs w/addition al 112,000 RECs dependent on generation		\$7.75/ REC	REC pricing	7 Years	Hydro	12/23/2009	<u>4/27/2010</u>	3/16/2010
Nova Consultants (SolarCurrents)	Various	3	REP	Up to \$18 Million		Company Owned	Solar	11/23/2009	3/2/2010	12/31/2010
Heritage Sustainable Energy Stoney Corners Wind Farm	Missaukee & Osceola	12.2	REP	Unchanged from original contract		20 Years	Wind	Unsolicited	12/1/2009	1/1/2011
UPPCO**	Various	Firm 500,000 RECs	REP	Combined average price	REC pricing	7 Years	Hydro	12/23/2009	12/1/2009	10/1/2009
Sterling Planet**	Various	Firm 2,500,000 RECs	REP	of \$12.46/REC	REC pricing	10 Years	MISC	12/23/2009	12/1/2009	10/1/2009
Heritage Sustainable Energy Stoney Corners Wind Farm	Missaukee & Osceola	14	REP	\$116.00/MWh	LCOE	20 Years	Wind	Unsolicited	4/30/2009	12/21/2009
		2,549	MW	Combined						
DTE Electric To	otals	1,573	MW	REP						

VGP

976 MW

<sup>\*\*</sup> Pre-existing projects prior to 2008 PA 295 - The commercial operation date refers to the effective date of the contract.

\*\*\*Staff calculated levelized cost

## **Renewable Energy Contract Summary**

**Prepared by Michigan Public Service Commission Staff** 

IRP - Integrated Resource Plan, PURPA - Public Utility Regulatory Policies Act, REP - Act 295 Renewable Energy Plan/15% Renewable Portfolio Standard, VGP-Voluntary Green Pricing Program

					Program								
Seller (Link goes to application requesting contract approval and includes the contract.)	County	Quantity MW	Contract Type	Price	Price Description	Term	Renewable Energy Type	Request for Proposal	Commission Approval (Date links to Order)	Commercial Operation Date			
				Alpena Po	ower Comp	any							
Ninth Street Alpena 1.2 PURPA see contract 3 years + Hydroelectric Unsolicited 7/2/2021 12/1/1910													
Hillman Montmorency 0.25 PURPA see contract 3 years + Hydroelectric Unsolicited 7/2/2021 12/1/194													
Four Mile	Alpena	2.08	PURPA	see contract		3 years +	Hydroelectric	Unsolicited	7/2/2021	12/1/1913			
Norway Point	Alpena	4	PURPA	see contract		3 years +	Hydroelectric	Unsolicited	7/2/2021	12/1/1924			
Consumers Energy	Various	"Bulk of RECs needed to meet the RPS"	REP	Consumers Energy Company's Average Cost of RECs	, ,	20 Years	MISC	Unsolicited	9/15/2009	8/4/2009			
Eagle Creek Development Holdings, LLC	Various	"Bulk of RECs needed to meet the RPS"	REP	Redacted	REC pricing	3 Years	MISC	2021	1/20/2022	12/9/2021			
	Alpena Power Totals:	7.53 MW											
			India	ana Michig	an Power C	ompany							
South Bend Solar Project	St. Joseph County, Indiana	20 MW (3 MW MI Jurisdictio nal)	REP	\$77.58/MWh	LCOE	30 Years	Solar	Competitive Solicitation	7/23/2020	4/1/2021			
Clean Energy Solar Pilot Project (CESPP)	Various	15.7 MW (4.6 MW in MI)	REP	\$42.48/MWh	LCOE	20 Years	Solar	Competitive Solicitation	12/11/2015	10/1/2016			
Fowler Ridge Wind Farm II	Benton County, Indiana	50 MW (7.5MW for MI)	REP	Redacted		20 Years	Wind	Unsolicited	9/15/2009	2/15/2010			
Wildcat I Wind Farm, LLC	Madison and Tipton Counties, Indiana	100 MW (60MW for MI)	REP	Redacted		20 years	Wind	Competitive Solicitation	<u>8/25/2011</u>	12/31/2012			
	Indiana Michigan Totals:	75.1 MW											

Appendix E- Act 295 Contract Summary

		Upp	er Micl	nigan Ener	gy Resourc	es Corpora	tion			
Cadillac Renewable Energy. LLC	Various	REC-Only Redacted	REP	Redacted		Redacted	Biomass	Competitive Solicitation	1/23/2014	Redacted

Consumers Energy : Request for Proposals/Requests for Information/Pre-Qualifications											
Issue Date	Туре	Description	Requested Capacity	Company Owned	Applicable Technology*						
9/24/2021	RFP	Requested Proposals for a Power Purchase Agreement (Integrated Resource Plan)	250 MW	No	Solar or QF (QF up to 5 MW)**						
9/24/2021	RFP	Requested Proposals for the Installation of a Utility Owned Solar Farm (Integrated Resource Plan)	250 MW	Yes	Solar						
7/29/2020	RFP	Requested Proposals for a Power Purchase Agreement (Integrated Resource Plan)	150 MW	No	Solar or QF (QF up to 20 MW)						
7/29/2020	RFP	Requested Proposals for the Installation of a Utility Owned Solar Farm (Integrated Resource Plan)	150 MW	Yes	Solar						
9/30/2019	RFP	Requested Proposals for a Power Purchase Agreement (Integrated Resource Plan)	150 MW	No	Solar or QF (QF up to 20 MW)						
9/30/2019	RFP	Requested Proposals for the Installation of a Utility Owned Solar Farm (Integrated Resource Plan)	150 MW	Yes	Solar						
6/8/2018	RFP	Requested Proposals for a Power Purchase Agreement or the Installation of a Utility Owned Solar Farm	100 MW	Optional	Solar						
6/8/2018	RFP	Requested Proposals for the installation of a Utility Owned Wind Farm	400 MW	Yes	Wind						
6/5/2017	RFP	Requested Proposals for the Installation of a Utility Owned Solar Farm (Energy Storage Optional)	100 MW	Yes	Solar						
6/5/2017	RFP	Requested Proposals for the Installation of a Utility Owned Wind Farm (Energy Storage Optional)	100 to 450 MW	Yes	Wind						
6/3/2016	RFP	Requested Proposals for the Installation of a Utility Owned Solar Farm	50 MW	Yes	Solar						
6/3/2016	RFP	Requested Proposals for the Installation of a Utility Owned Wind Farm	50 to 200 MW	Yes	Wind						
12/1/2016	RFP	Requested bids for the Installation of a Utility Owned Wind Farm (Cross Winds II and III)	Up to 150 MW	Yes	Wind						
10/2/2012	RFP	Request for Qualifications for 150 MWs of Utility Owned Wind Turbines	Up to 150 MW	Yes	Wind						
8/7/2015	RFP	Request for Proposal for Solar String Inverters									
7/31/2015	RFP	Request for Proposal for Solar Modules									
8/7/2015	RFP	Request for Proposal for Solar Park Racking									
8/24/2015	RFP	Request for Proposal for Solar Park Construction									
	RFQ	Request for Qualifications for Solar Park Construction	Up to 10 MW	Yes	Solar						
4/25/2013	RFP	Requested bids for the Installation of a Utility Owned Wind Farm (Cross Winds)									
2/27/2013	RFP	Requested Substation Transformer Bids for Utility Owned Wind Farm (Cross Winds)									
10/2/2012	RFP	Requested bids for Utility Owned Wind Turbines (Cross Winds)	105 MW by	Yes	Wind						
May-12	RFQ	Request for Qualifications for 105 MWs of Utility Owned Wind Turbines	N/A	Yes	Wind						

<sup>\*</sup> All=Any Renewable Energy Resource defined by 2008 PA 295; REC=Renewable Energy Credit; ACEC=Advanced Cleaner Energy Credit \*\* CEREC=Capacity, Energy, and Renewable Energy Attributes

7/23/2010	RFP	Requested bids for the Installation of a Utility Owned Wind Farm			
1/15/2010	RFP	Requested bids for Utility Owned Wind Turbines			
7/27/2009	RFP	Requested Substation Transformer Bids for Utility Owned Wind Farm	100 MW by 2012	Yes	Wind
2/19/2010	RFQ	Request for Qualifications for the Installation of a 100 MW Utility Owned Wind Farm	N/A	Yes	Wind
7/14/2010	RFQ	Request for Qualifications for 100 MWs of Utility Owned Wind Turbines	N/A	Yes	Wind
5/7/2009	RFP	Requested CEREC**	100 MW by 2012 / 150 MW by 2014	No	All
1/29/2009	RFP	Requested CEREC**	17.4 MW	No	All

<sup>\*</sup> All=Any Renewable Energy Resource defined by 2008 PA 295; REC=Renewable Energy Credit; ACEC=Advanced Cleaner Energy Credit \*\* CEREC=Capacity, Energy, and Renewable Energy Attributes

	DTE Ele	ctric Company : Request for Proposals/Request	s for Information/Pre-C	Qualifications	
Issue Date	Туре	Description	Requested Capacity	Company Owned	Applicable Technology*
8/6/2021	RFP	Small Scale Solar RFP	Greater then 550 kW and lass than 25 MW each	Yes	Solar
12/9/2019	RFP	Engineering, Procurement, and Construction for DTE owned asset	225 MW	Yes	Wind
9/16/2019	RFP	All Source Renewable Energy RFP	Total capacity - TBD (Wind projects no less than 100 MW and no more than 200 MW; Solar projects no less than 25 MW and not more than 200 MW)	Both Company ownership and 3rd Party PPA	Wind, Solar
6/17/2019	RFP	Turbine Supply Acquisition (Project A)	225 MW	Yes	Wind
6/17/2019	RFP	Turbine Supply Acquisition (Project B)	150 MW	Yes	Wind
5/29/2018	RFP	Build Transfer of Wind Energy Assets Within the State of Michigan	300 MW	Yes	Wind
8/21/2018	RFP	Parking Structure Rooftop Solar + Storage EPC	1.4 MW	Yes	Solar + Storage
6/19/2017	RFP	Build Transfer of Wind Energy Assets Within the State of Michigan	150 MW	Yes	Wind
5/20/2016	RFP	Wind Ownership Option	Up to 150	Yes	Solar
6/20/2015	RFP	Up to 50 MW Solar Engineering Procurement and Construction	50 MW	Yes	Solar
6/20/2014	RFP	Requested bids for the Installation of a Utility Owned Wind Farm			
2/17/2014	RFP	Up to 100 MW of Utility Owned Wind Turbines (Pinnebog)	100 MW by 12/31/2015	Yes	Wind
2/6/2013	RFP	Phase II Solar Engineering Procurement and Construction			
9/28/2012	RFP	Phase I Solar Engineering Procurement and Construction	1.25 MW	Yes	Solar
5/3/2012	RFP	100 MW of Wind	100 MW by 12/31/2013	No	Wind
4/17/2012	RFP	EPC (Echo)	NA	Yes	Wind
12/7/2011	Auction	Requested RECs* Without the Associated Energy	2009 and 2010 Vintage	No	All
10/12/2011	RFP	110 MW of Utility Owned Wind Turbines (Echo)	110 MW by 12/31/2013	Yes	Wind
5/6/2011	RFP	EPC (Thumb)	N/A	Yes	Wind
3/24/2011	RFP	Solar Panels	12 MW	Yes	Solar
3/10/2011	RFP	Wind Ownership Option	50 MW by 12/31/2014	Yes	All
3/9/2011	RFP	109 MW of Utility Owned Wind Turbines (Thumb)	109 MW by 12/31/2012	Yes	Wind
2/28/2011	RFP	Requested bids for the Installation of Utility Owned Solar	N/A	Yes	Solar

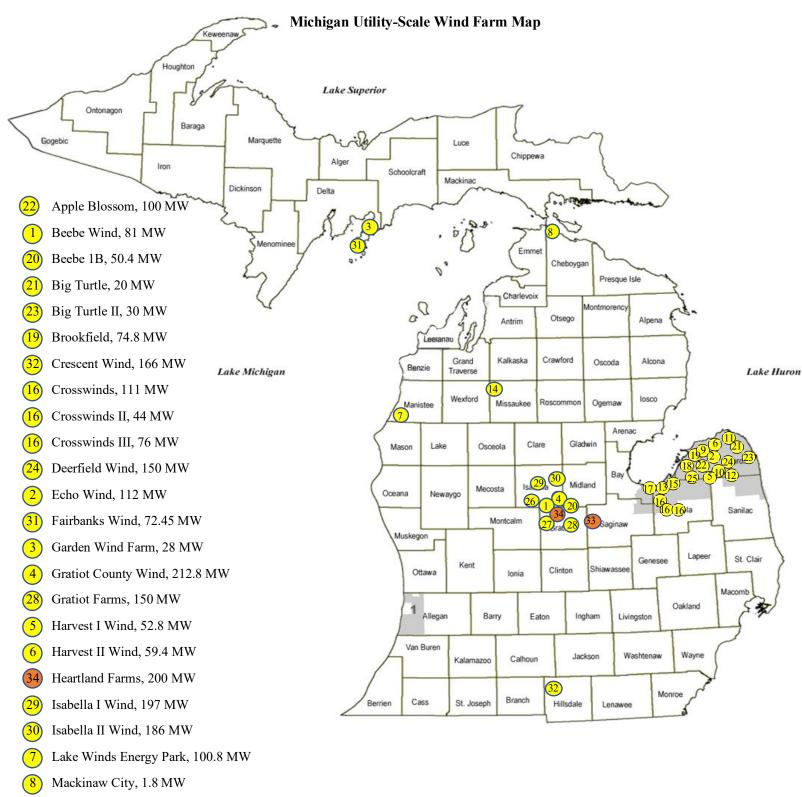
<sup>\*</sup> All=Any Renewable Energy Resource defined by 2008 PA 295; REC=Renewable Energy Credit; ACEC=Advanced Cleaner Energy Credit \*\* CEREC=Capacity, Energy, and Renewable Energy Attributes

2/10/2011	RFP	O&M Services	N/A	Yes	Wind	
11/18/2010	RFP	Requested CEREC**	245 MW by Requested CEREC** 12/31/2014 No			
7/26/2010	Pre-Q	Pre-qualification for 100-200 MW of Utility Owned Wind Turbines N/A Yes		Wind		
3/29/2010	SOI	Solicitation of Interest to Host Utility Owned Solar at the Customers Location N/A Yes		Solar		
11/23/2009	RFP	Requested bids for the Installation of Utility Owned Solar	3 MW	Yes	Solar	
10/23/2009	Pre-Q	Pre-Qualification for the Installation of 3 MW of Utility Owned Solar N/A Yes		Solar		
8/18/2009	RFP	Joint Development for Utility Owned Wind	75 MW by 12/31/2011	Yes	Wind	
8/18/2009	RFP	Requested CEREC**	106 MW by 12/31/2011	No	All	
5/22/2009	RFI	Request for Information for the Joint Development of Wind Farms	N/A	Yes	Wind	
12/23/2008	RFP	Requested RECs* and ACECs* Without the Associated Energy	250,000 RECs*/Year	No	All	

<sup>\*</sup> All=Any Renewable Energy Resource defined by 2008 PA 295; REC=Renewable Energy Credit; ACEC=Advanced Cleaner Energy Credit \*\* CEREC=Capacity, Energy, and Renewable Energy Attributes

Beache   Grafiot   81   2.4   34   Nordex   Excision & Great   Calca William   Caracter   December 2012	Appendix G Michigan Utility Scale Wind Farms*									
Beebe   Gratict   81   2.4   3.4   Nordex   Escion & Great   Canada   December 2012	Project Name	County	Capacity (MW)				Developer	Power Purchaser		
Seeden	Apple Blossom	Huron	100	3.45	29		Geronimo Energy	Consumers Energy	October 2017	
Big Turtle II Huron	Beebe	Gratiot	81	2.4	34	Nordex		Consumers Energy	December 2012	
Big Turtle II	Beebe 1B	Gratiot	50.4	2.4	21	Nordex	Exelon	Municipal Utility	December 2014	
Brookfield         Huron         7.8         1.7         44         GE Energy         NoxtEra Energy         DTE         February 2014           Crescent Wind         Hillsdale         166         2.8 & 2.3         60         GE Energy         Crescent Wind, LLC         Consumers Energy         February 2021           Cross Winds II         Tuscola         111         1.7         65         GE Energy         Consumers Energy         NA         December 2014           Cross Winds II         Tuscola         76         2.3         33         GE Energy         Consumers Energy         NA         December 2019           Deerfield Wind         Huron         150         2         72         Vestas         RES Americas         Molverine Peter Cooperative         January 2017           Echo         Huron         112         1.6         70         GE Energy         DTE         NA         September 2014           Fairbanks Wind Farm         Delta         72.45         3.0         21         Sienens Gamesa         Gickin Modini Wind         DTE         January 2017           Gratiot Farms         Gratiot Farms         Gratiot         212.8         1.6         133         GE Energy         Investigate Energy         Consumers Energy         Consume	Big Turtle	Huron	20	2.0	10	Gamesa	Heritage Sustainable Energy	DTE	December 2014	
Crescent Wind         Hillsdale         166         2.8 8.2.3         60         GE Energy         Crescent Wind, LC         Consumers Energy         February 2021           Cross Winds         Tuscola         111         1.7         6.8         GE Energy         Consumers Energy         NA         December 2014           Cross Winds II         Tuscola         44         2.3         19         GE Energy         Consumers Energy         NA         January 2018           Gross Winds III         Tuscola         76         2.3         33         GE Energy         Consumers Energy         NA         January 2019           Deerfield Wind         Huron         1150         2         72         Vestas         RES Americas         Consumers Energy         NA         September 2014           Fairbanks Wind Farm         Delta         72.45         3.0         21         Simens Gamesa         Girkh Modin Wind         DTE         January 2022           Gardiot Farms         Gratlot         212.8         1.6         133         GE Energy         Invenergy & DTE         Onsumers Energy         Consumers Energy <td>Big Turtle II</td> <td>Huron</td> <td>30</td> <td>2.0</td> <td>15</td> <td>Gamesa</td> <td>Heritage Sustainable Energy</td> <td></td> <td>December 2016</td>	Big Turtle II	Huron	30	2.0	15	Gamesa	Heritage Sustainable Energy		December 2016	
Cross Winds         Tuscola         111         1.7         65         GE Energy         Consumers Energy         N/A         December 2014           Cross Winds II         Tuscola         44         2.3         19         GE Energy         Consumers Energy         N/A         January 2018           Cross Winds III         Tuscola         76         2.3         33         GE Energy         Consumers Energy         N/A         December 2019           Deerfield Wind         Huron         190         2         72         Vestas         RES Americas         Voverine Power           Eich         Huron         191         1.6         70         GE Energy         DTE         N/A         September 2014           Fairbanks Wind Farm         Datta         2.8         2.0         1.4         Gamesa         flesh Noodid Wind         DTE         January 2072           Gratiot Farms         Gratiot         150         2         76         Tradewind Energy         Consumers Energy         December 2012           Gratiot Farms         Gratiot         150         2         76         Tradewind Energy         Consumers         December 2012           Harvest II         Huron         59.4         1.8         33	Brookfield	Huron	74.8	1.7	44	GE Energy	NextEra Energy	DTE	February 2014	
Cross Winds II         Tuscola         44         2.3         19         GE Energy         Consumers Energy         N/A         January 2018           Cross Winds III         Tuscola         76         2.3         33         GE Energy         Consumers Energy         N/A         December 2019           Deerfield Wind         Huron         150         2         72         Vestas         RES Americas         Wolverine Power           Echo         Huron         112         1.8         70         GE Energy         DTE         N/A         September 2014           Fairbanks Wind Farm         Delta         72.45         3.0         21         Siemens Gamesa         Gichi Noodin Wind         DTE         January 2017           Gratiot Farm         Detail         2.8         2.0         1.4         Games         Hurisps Sesterianis Renegy         Consumers Energy         September 2012           Gratiot Farms         Gratiot         150         2         75         Tradewind Energy         DTE         January 2018           Harvest         Huron         52.8         1.85         32         Vestas         Exelon         Consumers Energy         Consumers Energy           Harvest II         Huron         59.4         1.8<	Crescent Wind	Hillsdale	166	2.8 & 2.3	60	GE Energy	Crescent Wind, LLC	Consumers Energy	February 2021	
Cross Winds III         Tuscola         76         2.3         33         GE Energy         Consumers Energy         NIA         December 2919           Deerfield Wind         Huron         150         2         72         Vestas         RES Americas         Wolverine Power         January 2917           Echo         Huron         112         1.8         70         GE Energy         DTE         NIA         September 2014           Fairbanks Wind Farm         Dotta         72.45         3.0         21         Siemens Gamesa         Gichi Noodin Wind         DTE         January 2922           Gardin I         Delta         28         2.0         14         Gamesa         Gichi Noodin Wind         DTE         January 2022           Gratiot County         Gratiot         212.8         1.6         133         GE Energy         Invest         DTE         June 2012           Gratiot Farms         Gratiot         150         2         75         Tradewind Energy         Consumers Energy         December 2020           Harvest         Huron         52.8         1.65         32         Vestas         Exelon         Consumers Energy         2006           Heardiand Farms         Huron         52.8         1.8 <td>Cross Winds</td> <td>Tuscola</td> <td>111</td> <td>1.7</td> <td>65</td> <td>GE Energy</td> <td>Consumers Energy</td> <td>N/A</td> <td>December 2014</td>	Cross Winds	Tuscola	111	1.7	65	GE Energy	Consumers Energy	N/A	December 2014	
Decrified Wind	Cross Winds II	Tuscola	44	2.3	19	GE Energy	Consumers Energy	N/A	January 2018	
Description   Huron   190	Cross Winds III	Tuscola	76	2.3	33	GE Energy	Consumers Energy	N/A	December 2019	
Fairbanks Wind Farm Delta 72.45 3.0 21 Siemens Gamesa Gichi Noodin Wind DTE January 2022  Garden I Delta 28 2.0 14 Gamesa Wind Experiment Consumers Energy* September 2012  Gratiot County Gratiot 212.8 1.6 133 GE Energy Invenergy & DTE DTE June 2012  Gratiot Farms Gratiot 150 2 75 Tradewind Energy Consumers Energy* September 2020  Gratiot Farms Gratiot 150 2 75 Workstas Exclon Consumers Energy* December 2020  Harvest Huron 52.8 1.65 32 Vestas Exclon Consumers Energy November 2012  Heartland Farms Gratiot 200 28.2 8.25 72 GE Penergy Babella Wind, LLC DTE June 2021  Isabella I Isabella 197 2.82 70 GE Energy Babella Wind, LLC DTE June 2021  Lake Winds Mason 100.8 1.8 56 Vestas Consumers Energy November 2012  Mackinaw City Emmet 1.8 0.9 2 NEG Micron Mackinaw Power Consumers Energy 2001  McKinley Huron 14.4 1.6 9 GE Energy DTE NA November 2012  Mackinaw City Emmet 1.8 0.9 2 RE Energy DTE NA December 2022  Michigan Wind I Huron 69 1.5 46 GE Energy Exelon Consumers Energy 2001  Michigan Wind I Huron 69 1.5 46 GE Energy Exelon Consumers Energy January 2012  Minchigan Wind I Huron 74.8 1.7 44 GE Energy DTE NA December 2012  Minchigan Wind Huron 74.8 1.7 44 GE Energy DTE NA December 2013  Pleas River Wind Gratiot, Isabella 161.3 2.5 55 GE Energy DTE NA December 2013  Pleas River Wind Gratiot, Isabella 161.3 2.5 55 GE Energy DTE NA December 2013  Stoney Corners Missaukee & Saginaw 120 1.6 40 GE Energy DTE NA December 2013  Stoney Corners Missaukee & Saginaw 120 1.7 59 GE Energy DTE NA December 2015  Stoney Corners Missaukee & Saginaw 120 1.7 59 GE Energy DTE NA December 2015  Tuscola Bay Wind I Tuscola & Bay 100.3 1.7 59 GE Energy NoxtEra Energy DTE DECEMber 2015  Tuscola Many III Tuscola & Bay 100.3 1.7 59 GE Energy NoxtEra Energy DTE November 2012  Tuscola Many III Tuscola & Bay 100.3 1.7 59 GE Energy NoxtEra Energy DTE November 2012	Deerfield Wind	Huron	150	2	72	Vestas	RES Americas		January 2017	
Delta   28   2.0   14   Gamesa   Hentage Soutland-ble Energy   Consumers Energy   September 2012	Echo	Huron	112	1.6	70	GE Energy	DTE		September 2014	
Gratiot County         Gratiot         212.8         1.6         133         GE Energy         Invenergy & DTE         DTE         June 2012           Gratiot Farme         Gratiot         150         2         75         Tradewind Energy, Inc.         Consumers         December 2020           Harvest         Huron         52.8         1.65         32         Vestas         Exelon         Wolverine Power Cooperative Cooperat	Fairbanks Wind Farm	Delta	72.45	3.0	21	Siemens Gamesa	Gichi Noodin Wind	DTE	January 2022	
Gratiot Farms   Gratiot   150   2   75     Tradewind Energy,   Consumers   December 2020	Garden I	Delta	28	2.0	14	Gamesa	Heritage Sustainable Energy	Consumers Energy**	September 2012	
Harvest   Huron   S2.8   1.65   32   Vestas   Exelon   Consumers Energy   December 2020	Gratiot County	Gratiot	212.8	1.6	133	GE Energy	Invenergy & DTE	DTE	June 2012	
Harvest   Huron   52.8   1.65   32   Vestas   Exelon   Consumers Energy   November 2012	Gratiot Farms	Gratiot	150	2	75			Consumers	December 2020	
Harvest   Harvest   Harvest   Harvest   Harvest   Harvest   Gratiot   200   2.82 & 2.52   72   GE	Harvest	Huron	52.8	1.65	32	Vestas			2008	
Isabella   Isabella   Isabella   197   2.82   70   GE Energy   Isabella Wind, LLC   DTE   June 2021	Harvest II	Huron	59.4	1.8	33	Vestas	Exelon		November 2012	
Isabella   Isabella   186   2.82   66   GE Energy   Isabella Wind, LLC   DTE   June 2021	Heartland Farms	Gratiot	200	2.82 & 2.52	72	GE		Consumers Energy	December 2022	
Lake Winds         Mason         100.8         1.8         56         Vestas         Consumers Energy         N/A         November 2012           Mackinaw City         Emmet         1.8         0.9         2         NEG Micon         Mackinaw Power         Consumers Energy         2001           McKinley         Huron         14.4         1.6         9         GE Energy         DTE         N/A         December 2012           Meridian Wind Farm         Saginaw         224.9         2.82 & 3.6         77         GE Energy, Vestas         DTE         N/A         December 2012           Michigan Wind I         Huron         69         1.5         46         GE Energy         Exelon         Consumers Energy         2008           Michigan Wind II         Sanilac         30         1.8         50         Vestas         Exelon         Consumers Energy         January 2012           Minden         Sanilac         32         1.6         20         GE Energy         DTE         N/A         December 2012           Pleasant Run Wind         Huron         74.8         1.7         44         GE Energy         NextEra Energy         DTE         December 2013           Pine River Wind         Gratiot, Isabella <t< td=""><td>Isabella I</td><td>Isabella</td><td>197</td><td>2.82</td><td>70</td><td>GE Energy</td><td>Isabella Wind, LLC</td><td>DTE</td><td>June 2021</td></t<>	Isabella I	Isabella	197	2.82	70	GE Energy	Isabella Wind, LLC	DTE	June 2021	
Mackinaw City         Emmet         1.8         0.9         2         NEG Micon         Mackinaw Power         Consumers Energy         2001           McKinley         Huron         14.4         1.6         9         GE Energy         DTE         N/A         December 2012           Meridian Wind Farm         Saginaw         224.9         2.82 & 3.6         77         GE Energy, Vestas         DTE         N/A         2022           Michigan Wind I         Huron         69         1.5         46         GE Energy         Exelon         Consumers Energy         2008           Michigan Wind II         Sanilac         90         1.8         50         Vestas         Exelon         Consumers Energy         January 2012           Minden         Sanilac         32         1.6         20         GE Energy         DTE         N/A         December 2012           Pheasant Run Wind         Huron         74.8         1.7         44         GE Energy         NextEra Energy         DTE         December 2013           Pine River Wind         Gratiot, Isabella         161.3         2.5         65         GE Energy         DTE         DTE         December 2018           Pionebog         Huron         51 <td< td=""><td>Isabella II</td><td>Isabella</td><td>186</td><td>2.82</td><td>66</td><td>GE Energy</td><td>Isabella Wind, LLC</td><td>DTE</td><td>June 2021</td></td<>	Isabella II	Isabella	186	2.82	66	GE Energy	Isabella Wind, LLC	DTE	June 2021	
McKinley         Huron         14.4         1.6         9         GE Energy         DTE         N/A         December 2012           Meridian Wind Farm         Saginaw         224.9         2.82 & 3.6         77         GE Energy, Vestas         DTE         N/A         2022           Michigan Wind I         Huron         69         1.5         46         GE Energy         Exelon         Consumers Energy         2008           Michigan Wind II         Sanilac         90         1.8         50         Vestas         Exelon         Consumers Energy         January 2012           Minden         Sanilac         32         1.6         20         GE Energy         DTE         N/A         December 2012           Pheasant Run Wind         Huron         74.8         1.7         44         GE Energy         NextEra Energy         DTE         December 2013           Pinne River Wind         Gratiot, Isabella         161.3         2.5         65         GE Energy         Pine River Wind         DTE         December 2018           Pinnebog         Huron         51         1.7         30         GE Energy         DTE         DTE         December 2012           Sigel         Huron         64         1.6	Lake Winds	Mason	100.8	1.8	56	Vestas	Consumers Energy	N/A	November 2012	
Meridian Wind Farm         Saginaw         224.9         2.82 & 3.6         77         GE Energy, Vestas         DTE         N/A         2022           Michigan Wind I         Huron         69         1.5         46         GE Energy         Exelon         Consumers Energy         2008           Michigan Wind II         Sanilac         90         1.8         50         Vestas         Exelon         Consumers Energy         January 2012           Minden         Sanilac         32         1.6         20         GE Energy         DTE         N/A         December 2012           Pheasant Run Wind         Huron         74.8         1.7         44         GE Energy         NextEra Energy         DTE         December 2013           Pine River Wind         Gratiot, Isabella         161.3         2.5         65         GE Energy         Pine River Wind Energy, LLC         DTE         December 2018           Pinnebog         Huron         51         1.7         30         GE Energy         DTE         DTE         December 2016           Polaris Wind Park         Gratiot         168         2.5 & 2.3         68         GE Energy         DTE         N/A         December 2012           Stoney Corners         Missaukee & Osc	Mackinaw City	Emmet	1.8	0.9	2	NEG Micon	Mackinaw Power	Consumers Energy	2001	
Michigan Wind I	McKinley	Huron	14.4	1.6	9	GE Energy	DTE	N/A	December 2012	
Michigan Wind II	Meridian Wind Farm	Saginaw	224.9	2.82 & 3.6	77	GE Energy, Vestas	DTE	N/A	2022	
Minden	Michigan Wind I	Huron	69	1.5	46	GE Energy	Exelon	Consumers Energy	2008	
Pheasant Run Wind Huron 74.8 1.7 44 GE Energy NextEra Energy DTE December 2013  Pine River Wind Gratiot, Isabella 161.3 2.5 65 GE Energy Pine River Wind Energy, LLC DTE December 2018  Pinnebog Huron 51 1.7 30 GE Energy DTE DTE DECEMBER 2016  Polaris Wind Park Gratiot 168 2.5 & 2.3 68 GE Energy DTE DTE April 2020  Sigel Huron 64 1.6 40 GE Energy DTE N/A December 2012  Stoney Corners Missaukee & Osceola 81 2 - 2.5 29 Repower, Fuhrlander, Northern Power Systems Tuscola Bay Wind Tuscola, Bay & Saginaw 120 1.6 75 GE Energy NextEra Energy DTE December 2012  Tuscola Wind II Tuscola & Bay 100.3 1.7 59 GE Energy NextEra Energy DTE November 2013  Totals Turbines	Michigan Wind II	Sanilac	90	1.8	50	Vestas	Exelon	Consumers Energy	January 2012	
Pine River Wind Gratiot, Isabella 161.3 2.5 65 GE Energy Pine River Wind Energy, LLC DTE December 2018  Pinnebog Huron 51 1.7 30 GE Energy DTE DTE DECEMBER 2016  Polaris Wind Park Gratiot 168 2.5 & 2.3 68 GE Energy DTE DTE April 2020  Sigel Huron 64 1.6 40 GE Energy DTE N/A December 2012  Stoney Corners Missaukee & Osceola 81 2 - 2.5 29 Repower, Fuhrlander, Northern Power Systems Sustainable Energy DTE, Traverse City Light & Power  Tuscola Bay Wind Tuscola, Bay & 120 1.6 75 GE Energy NextEra Energy DTE December 2012  Tuscola Wind II Tuscola & Bay 100.3 1.7 59 GE Energy NextEra Energy DTE November 2013  Totals 3,527 MW 1,658 Turbines	Minden	Sanilac	32	1.6	20	GE Energy	DTE	N/A	December 2012	
Pine River Wind Gratiot, isabelia 161.3 2.5 65 GE Energy Energy, LLC DTE December 2018  Pinnebog Huron 51 1.7 30 GE Energy DTE DTE DECember 2016  Polaris Wind Park Gratiot 168 2.5 & 2.3 68 GE Energy DTE DTE April 2020  Sigel Huron 64 1.6 40 GE Energy DTE N/A December 2012  Stoney Corners Missaukee & Osceola 81 2 - 2.5 29 Repower, Fuhrlander, Northern Power Systems Pustainable Energy DTE, Traverse City Light & Power  Tuscola Bay Wind Tuscola, Bay & Saginaw 120 1.6 75 GE Energy NextEra Energy DTE December 2012  Tuscola Wind II Tuscola & Bay 100.3 1.7 59 GE Energy NextEra Energy DTE November 2013  Totals 1.7 Turbines	Pheasant Run Wind	Huron	74.8	1.7	44	GE Energy	NextEra Energy	DTE	December 2013	
Prinnebog Huron 51 1.7 30 GE Energy DTE DTE DECember 2016  Polaris Wind Park Gratiot 168 2.5 & 2.3 68 GE Energy DTE DTE April 2020  Sigel Huron 64 1.6 40 GE Energy DTE N/A December 2012  Stoney Corners Missaukee & 81 2 - 2.5 29 Fuhrlander, Fuhrlander, Northern Power Systems  Tuscola Bay Wind Tuscola, Bay & 120 1.6 75 GE Energy NextEra Energy DTE DECEMber 2012  Tuscola Wind II Tuscola & Bay 100.3 1.7 59 GE Energy NextEra Energy DTE November 2013  Totals 3,527 MW 1,658 Turbines	Pine River Wind	Gratiot, Isabella	161.3	2.5	65	GE Energy		DTE	December 2018	
Sigel Huron 64 1.6 40 GE Energy DTE N/A December 2012  Stoney Corners Missaukee & 81 2 - 2.5 29 Repower, Fuhrlander, Northern Power Systems  Tuscola Bay Wind Tuscola, Bay & Saginaw 120 1.6 75 GE Energy NextEra Energy DTE December 2012  Tuscola Wind II Tuscola & Bay 100.3 1.7 59 GE Energy NextEra Energy DTE November 2013  Totals 3,527 MW 1,658 Turbines	Pinnebog	Huron	51	1.7	30	GE Energy		DTE	December 2016	
Stoney Corners  Missaukee & Osceola  81 2 - 2.5 29 Repower, Fuhrlander, Northern Power Systems  Tuscola Bay Wind  Tuscola, Bay & Saginaw  120 1.6 75 GE Energy  Tuscola Wind II  Tuscola & Bay  100.3 1.7 59 GE Energy  Tuscola Wind II  Tuscola & Bay  Tuscola & Bay	Polaris Wind Park	Gratiot	168	2.5 & 2.3	68	GE Energy	DTE	DTE	April 2020	
Stoney Corners Missaukee & Osceola 81 2 - 2.5 29 Fuhrlander, Northern Power Systems Sustainable Energy DTE, Traverse City Light & Power Systems  Tuscola, Bay & Saginaw 120 1.6 75 GE Energy NextEra Energy DTE December 2012  Tuscola Wind II Tuscola & Bay 100.3 1.7 59 GE Energy NextEra Energy DTE November 2013  Totals 3,527 MW 1,658 Turbines	Sigel	Huron	64	1.6	40	GE Energy	DTE	N/A	December 2012	
Tuscola Wind II Tuscola & Bay 100.3 1.7 59 GE Energy NextEra Energy DTE November 2013  Totals 3,527 MW 1,658 Turbines	Stoney Corners	Osceola	81	2 - 2.5	29	Fuhrlander, Northern Power		DTE, Traverse City	2008 - October 2012	
Totals 3,527 MW 1,658 Turbines	Tuscola Bay Wind		120	1.6	75	GE Energy	NextEra Energy	DTE	December 2012	
$T^{*}$		Tuscola & Bay					NextEra Energy	DTE	November 2013	
Operational Totals 3,102 MW 1,581 Turbines			3,527 3,102	MW	1,658 1,581	Turbines Turbines				

<sup>\*\*</sup>Heritage may supply power and RECs from this wind farm to DTE under an "additional supply" provision in a separate contract.
\* Prepared by MPSC Staff and includes all wind farms operational, planned or under contract with an MPSC-rate-regulated electric provider. Additional wind farms are included as MPSC Staff becomes aware of the project.



- 9 McKinley, 14.4 MW
- 33 Meridian Wind, 224.9 MW
- 10 Michigan Wind I, 69 MW
- (11) Michigan Wind II, 90 MW
- 12 Minden, 32 MW
- 18 Pheasant Run Wind, 74.8 MW
- 26 Pine River Wind, 161.3 MW
- 25) Pinnebog, 51 MW

- Polaris Wind, 168 MW
- (15) Sigel, 64 MW
- 14 Stoney Corners, 81 MW
- 13 Tuscola Bay Wind, 120 MW
- (17) Tuscola Bay Wind II, 100.3 MW

Currently Operational

Under Development

3,102 MW Total Operational