Michigan Professional Licensure User System (MiPLUS)

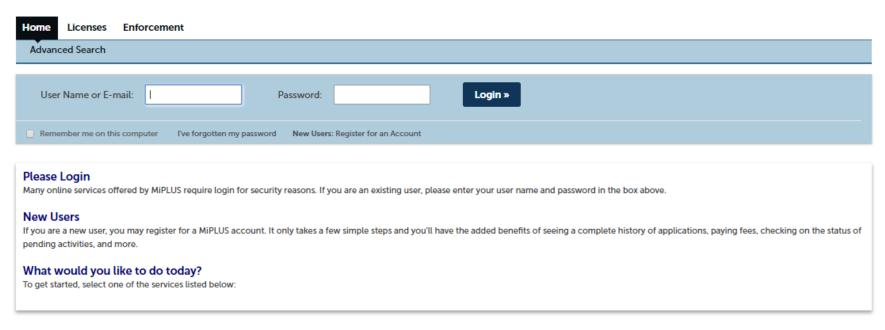
How to Renew a Professional Surveyor License in MiPLUS

September 2020



Professional Surveyor Renewal in MiPLUS

Proceed to the MiPLUS website at: www.michigan.gov/miplus. Please use the username/email and password you created.

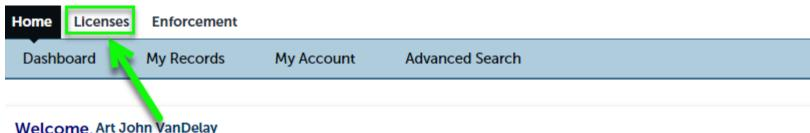






Professional Surveyor Renewal in MiPLUS

Login and click on **Licenses** at the top.

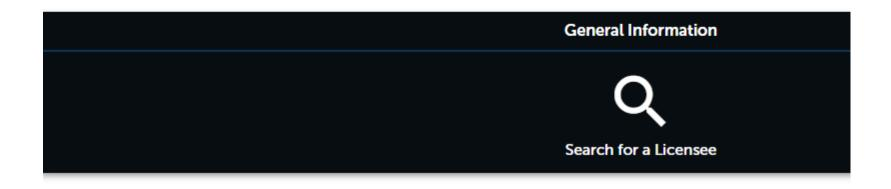


Welcome, Art John VanDelay

You are now logged in. If you have any questions regarding MiPLUS and how to link your existing license to your account, please visit our FAQ's page.

What would you like to do today?

Select one of the services listed below or if you need to renew your license click on the words "My Records" listed above.





Professional Surveyor Renewal in MiPLUS

Click on Click here to Renew License.

Note: If you have changes to your address, contact information, or name, you may submit those changes with your renewal application during the steps that follow.

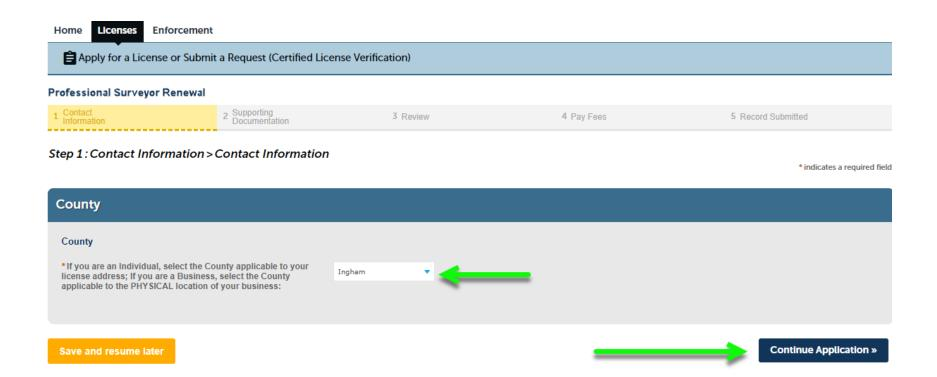
NOTE: If you would like to Renew your license follow these instructions:

- You must use a desktop or laptop computer to complete the registration and renewal process.
- Login to MiPLUS.
- Click on the "Licenses" tab.
- Find your License Number under the "Record Number" column. Click on the "Renew License" link located under the "Action" column.



Professional Surveyor Renewal in MiPLUS

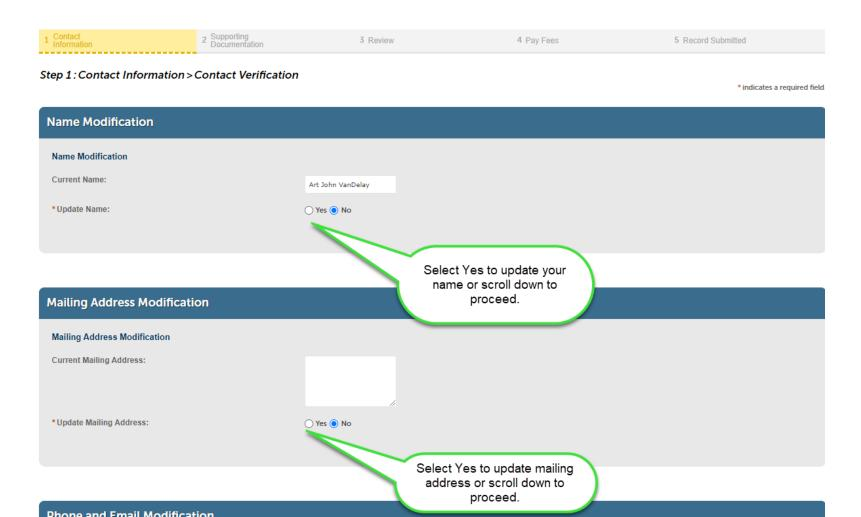
Use the drop down menu to select the Michigan county applicable to your license address and click Continue Application.





Professional Surveyor Renewal in MiPLUS

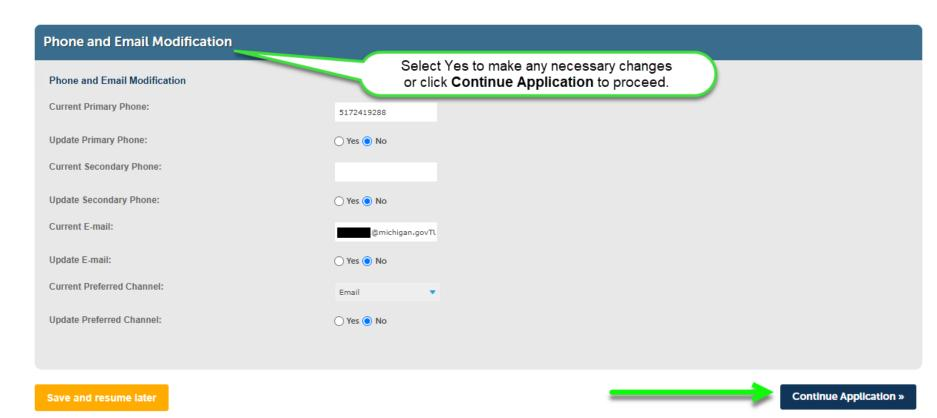
Select Yes to enter any contact information updates if needed or scroll down to proceed.





Professional Surveyor Renewal in MiPLUS

Make any needed name, address, or contact modifications, then click **Continue Application**.





Professional Surveyor Renewal in MiPLUS

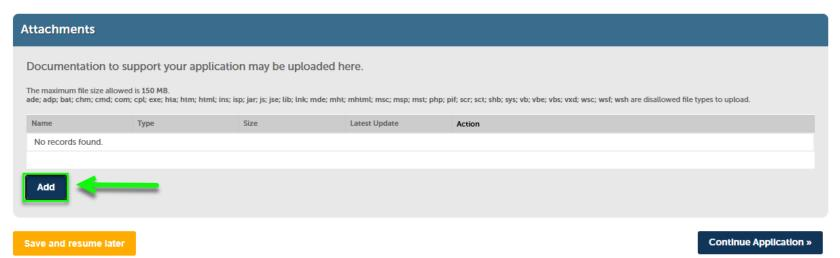
You do **NOT** need to upload continuing education documents for renewal. You must retain documentation for up to 4 years from your renewal application in the event you are selected for audit.

If you provided a name change in the previous steps, you can click **Add** to upload the required proof of legal name change as shown on the follow pages.



Step 2: Supporting Documentation > Supporting Documentation

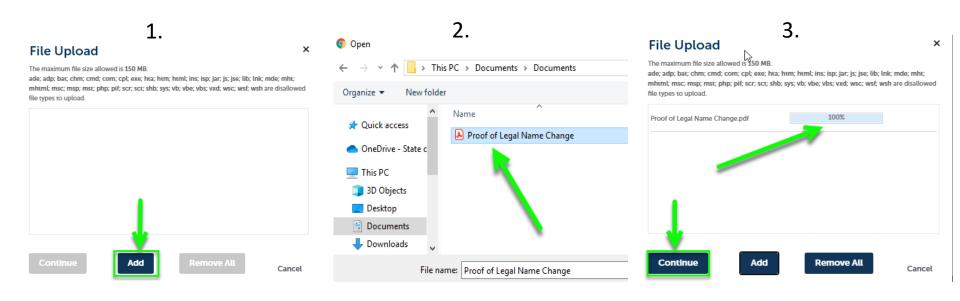
* indicates a required field.





Professional Surveyor Renewal in MiPLUS

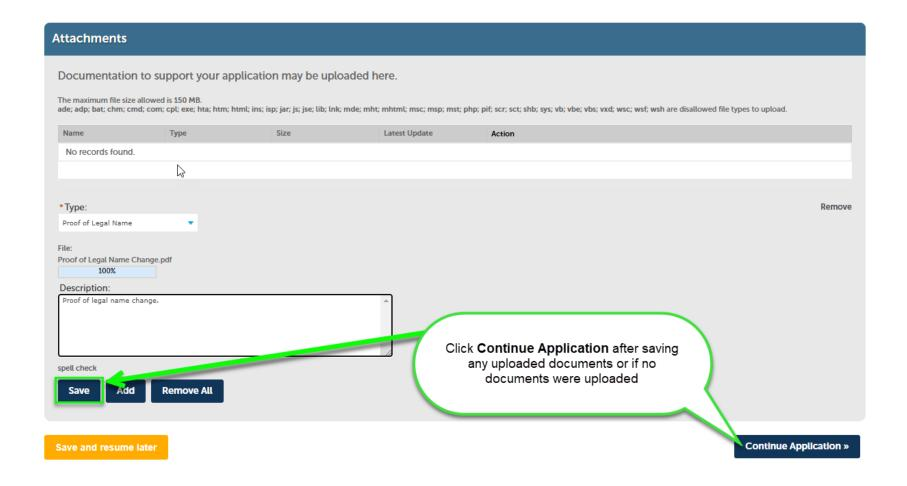
Click **Add**. Locate the file on you computer that you wish to upload. After upload is at 100%, click **Continue Application**.





Professional Surveyor Renewal in MiPLUS

Click the drop-down list to select the **Type** of document attached, enter a **Description** as applicable and click **Save**.

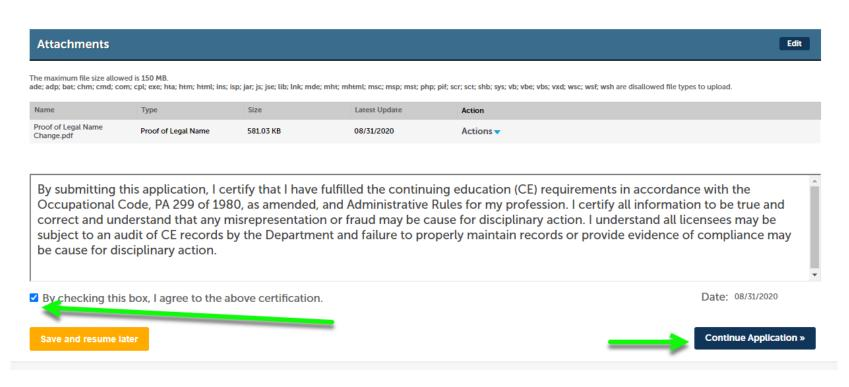




Professional Surveyor Renewal in MiPLUS

Carefully read and review the Renewal Application Certification Statement. Do NOT submit a renewal application if you have not met all of the continuing education requirements at the time of submitting the application.

Click **Continue Application** and proceed to the payment screens for payment.





Professional Surveyor Renewal in MiPLUS

Click **Continue Application** and proceed to the payment screens for payment.



Step 4: Pay Fees

Listed below are the license fees based upon the information you've entered.

The application processing fee is a one-time fee for each license type you have applied for. A license fee will be assessed for each year your license will be issued until your next renewal. A renewal fee is assessed for the complete renewal length. For eligible professionals the quantity listed for the controlled substance and/or drug control license fee may differ from your primary license, however both the primary and controlled substance and/or drug control licenses will be renewed for the same length of time.

License-Related Fees

Fees	Qty.	Amount
Professional Surveyor Renewal Fee	1	\$100.00

TOTAL FEES: \$100.00

Note: Click Continue Application to proceed to our payment processor.





Professional Surveyor Renewal in MiPLUS

Application fees may be paid using a **credit/debit card** with the **VISA**, **MasterCard or DISCOVER** symbol. Click **Next** to proceed to payment.

Payment Method

MI Professional Licensing

Welcome to the CEPAS Credit Card Processing Payment Module for MI Professional Licensing.

This process is being used as a secure means of processing online payments 24 hours a day, seven days a week.

Payment may be made using a valid Credit or Debit card (Visa, MasterCard, or Discover).

In order to make a payment, please select 'Next' below.





Professional Surveyor Renewal in MiPLUS

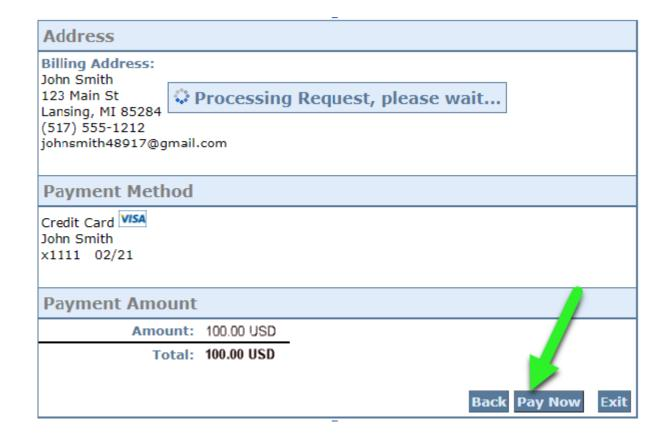
Enter the Billing Address information and Payment Method information as required. Click Next.

	*	Indicates required field	
Billing Address			
Use Business Name			
*First Name:			
М.І.:			
*Last Name:			
*Street Line 1:			
Street Line 2:			
*City:			
*State:	Select State	~	
*Zip:			
*Country:	UNITED STATES	~	
*Phone:			
*E-Mail:			
Payment Details			
*Payment Amount:	70.00 USD		
Payment Method			
*Name o *Card N *Expiratio *Card Verification Value	* Month v] 	
		Back Next Exit	



Professional Surveyor Renewal in MiPLUS

Review the the payment information entered and then click **Pay Now**.



Professional Surveyor Renewal in MiPLUS

You will now see confirmation that your renewal application was submitted successfully. After your application is reviewed and approved, you will be notified by email with your if additional information is required.

