

## Family Engagement To Support Early Literacy

Prepared for the Michigan Department of Education by the Region 8 Comprehensive Center



Photo is for illustrative purposes only. Any person depicted in the photo is a model.

# **MiFamily Engagement Video**



MDE's Family Engagement Definition and Principles

> Family engagement is a collaborative relationship between families, educators, providers, and partners to support and improve the learning, development, and health of every learner.



## The MDE Family Engagement Definition

≫A collaborative relationship between families, educators, providers, and partners to support and improve the learning, development, and health of every learner.



#### Reflections

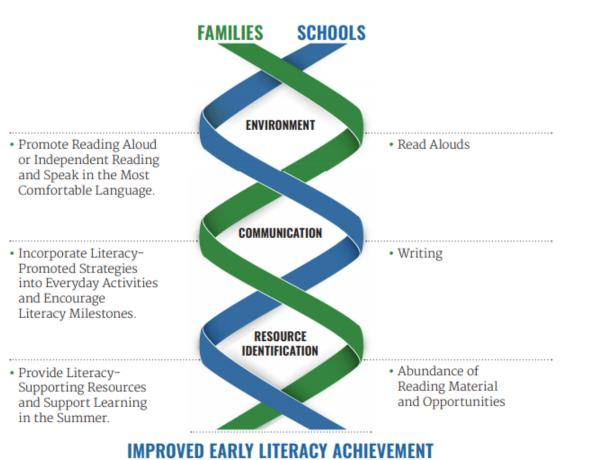
>> What changes, if any, did you make to your family engagement definition and why?

- >> How is the definition in the MI Family Engagement Framework different than traditional family involvement?
- >> What connections do you see between the MI Family Engagement Framework principles and the double helix?
- >> What might high-impact family engagement in literacy look like in early childhood programs/elementary schools?



#### Promoting PreK-Third Grade Literacy Development Through Family-School Partnerships

<u>MiFamily: Michigan's Family Engagement Framework</u> Guiding Principles — Relationships, Partnerships, Learner-driven, Tailored to All, Positive Learning Environments







Integration of Available Resources into Current Work



#### An Overview of the Resources

>> Leadership Briefs

- > Creating a School Environment to Support Family-School Literacy Partnerships
- > Develop a Communication Network Between School Staff and Families to Enhance All Children's Literacy Achievement
- > Allocate Resources for School Staff and Families to Increase Children's Literacy Achievement





Introduction

Strategies


Resources



# An Overview of the Resources

>> Teacher Briefs and Family Infographics

- > Prekindergarten and K-3
  - Read Alouds
  - Writing
  - Abundance of Reading







## **Teacher Briefs and Family Infographics**

Introduction

Why Included

Strategies

Resources

Infographics



#### **Jigsaw: Exploration of Resources**



To become acquainted with the content and structure of the resources

To discover ways the resources can be integrated into your current work





#### In small groups of six:

- » Identify a facilitator and a timekeeper.
- » Facilitators assign each person to read either a Leadership Brief or a set of PreK and K-3 resources on one Essential Practice (e.g., Read Alouds).
- Individuals read their assigned resource, complete the windowpanes, and prepare to teach others about the resource. (15 minutes).

#### Windowpanes

List three key ideas.	Describe two supporting resources.
Describe how the resource(s) adds value to both family engagement and literacy development.	List potential channels available to share the resources.



#### **Jigsaw: Exploration of Resources**





Invite individuals to share information about their resources. (5 minutes each)

Facilitators ask group members if they have any questions and if they would like to suggest additional channels for sharing the resource(s). In writing, respond to this question:

**Final reflections** 

» What did you learn about the content of the resources and ways to engage others in the resources that you want to be sure to remember?



#### **Benefits of Equitable Family-School Literacy Partnerships**



Reasons Given for Lack of Family Engagement

In your Playbook on page 20, jot down reasons typically given for the lack of family engagement, especially with historically marginalized families.



## **Barriers to Family Engagement**

≫Deficit lens

>> Hostile racial environments or cultural gaps

>> Negative school experiences

≫Time conflicts

Semication built on misinformation, assumptions, or stereotypes

>> Language barriers



# **Equitable Family Engagement**

Equitable family engagement focuses on meaningful engagement activities and systems between schools and families that do not characterize or treat specific parent groups as deficient in their level of engagement or approach to education (Day, 2013).

This includes specific practices or approaches that reflect the values of a general group of families, as well as systems that foster tailored supports, flexible engagement options, and coordination between families and schools.

Day, S. (2013). "Terms of engagement" not "hard to reach parents." *Educational Psychology in Practice, 29,* 1, 36–53.



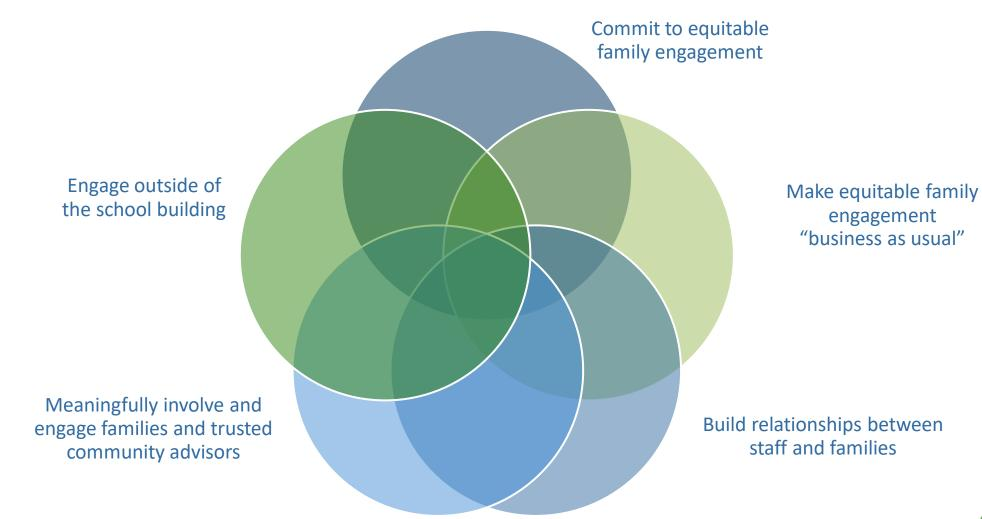
## **Equitable Family Engagement Practices**

>> Consult with cultural stakeholders in the community.

- Make materials available in all languages represented within the school community.
- >> Provide staff professional learning in culturally appropriate practices.
- ≫See families as assets to learning.
- >> Use frequent and multiple forms of communication.
- ≫Find creative solutions to conflicts of time.



## **Equitable Family Engagement**



Adopted from: National Center for Improvement of Literacy

>> A laser talk is a structured way to communicate a message succinctly focused and effective like a laser. Another name for a laser talk is an "elevator speech."

>> It is a brief, compelling message that calls another person to act.



**Effective laser talks have three key parts:** 



**The Problem**. The problem or the challenge that needs to be overcome must be painted clearly and something worthy of addressing.



**The Solution**. The solution must provide a compelling vision of the future when the challenge is overcome.



**The Request**. The request is clear, straightforward, and in the locus of control of the individual or individuals receiving the communication.



≫Example:

- > **Problem**. In California, we spend on average \$100,000 annually to incarcerate one youth.
- Solution. Right now, there are programs that are proven to reduce gang involvement that cost an average of \$250 per student per year. Having a Youth PROMISE Act would ensure that we are investing in those successful programs and replicating them all around the country. The cost savings are staggering to consider.
- > Request. That is why I am involved in the Peace Alliance. Won't you also join our grassroots effort and help save our young people?



In pairs, write your laser talk. Be ready to share it with others.

#### PROBLEM





REQUEST





#### Supporting Others in Using the Resources



FOCUS: How will you share these resources with others and support their use?





**Activity:** *Examine how you will help individuals or groups engage with the resources effectively.* 

#### >> Purpose:

To prepare to effectively share the resources widely and ensure ongoing use

#### >>Benefit:

To ensure that the resources remain useful and meaningful tools for educators and families to enhance children's literacy development



#### In whole group:

#### Find the sample template on page 23 in your materials.

What groups or individuals are you connected with?	What are the ways you communicate with them?	How will the group or individual engage with the resources?	What are potential challenges or barriers to using the resources?	What are questions the group or individual may have about the resources?	How will you respond to those challenges and questions?
Example: Head Start Programs	<ul> <li>Newsletters</li> <li>Website</li> <li>List serv</li> <li>Directors' meetings</li> <li>Weekly webinars</li> </ul>	<ul> <li>Teachers can use these in the classroom.</li> <li>Programs can share infographics with parents.</li> <li>Teachers can share infographics during conferences or family events.</li> <li>Centers can have these available in waiting areas.</li> </ul>	<ul> <li>Language differences</li> <li>Access to online versions</li> <li>Lack of paper resources to print for teachers and families</li> <li>Little or no follow-through or up-front support for teachers and families</li> </ul>	<ul> <li>How do I know if I am doing this correctly?</li> <li>Are these available in another language?</li> <li>Who should be in charge of sharing these with families?</li> <li>How do I support families once I share this with them?</li> </ul>	<ul> <li>Provide workshops for families</li> <li>Share any available translations or help translate with Google Translate or similar app</li> <li>Determine policy and procedure for use at program level</li> <li>Provide continued learning opportunities for families.</li> </ul>



# **Considerations for Effective Engagement with the Resources**

What groups or individuals are you connected with?

**Example: Head Start Programs** 

- Newsletters
- Website
- List serv
- Directors' meetings
- Weekly webinars

- Teachers can use these in the classroom.
- Programs can share infographics with parents.
- Teachers can share infographics during conferences or family events.
- Centers can have these available in waiting areas.



# **Considerations for Effective Engagement with the Resources (Continued)**

What are potential challenges or barriers to using the resources?	What are questions the group or individual may have about the resources?	How will you respond to those challenges and questions?
<ul><li>Example: Head Start Programs</li><li>Language differences</li><li>Access to online versions</li></ul>	<ul> <li>How do I know if I am doing this correctly?</li> <li>Are these available in another language?</li> </ul>	<ul> <li>Provide workshops for families</li> <li>Share any available translations or help translate with Google Translate or similar app</li> </ul>
<ul> <li>Lack of paper resources to print for teachers and families</li> <li>Little or no follow-through or up-front support for teachers and families</li> </ul>	<ul> <li>Who should be in charge of sharing these with families?</li> <li>How do I support families once I share this with them?</li> </ul>	<ul> <li>Determine policy and procedure for use at program level</li> <li>Provide continued learning opportunities for families.</li> </ul>



## In small groups or "like" pairs:

>> Complete your template using groups or individuals where your work is currently targeted.

you connected	What are the ways you communicate with them?	How will the group or individual engage with the resources?	What are potential challenges or barriers to using the resources?	individual may have about the	How will you respon to those challenges and questions?
---------------	--	---	--	----------------------------------	--



#### Whole group:

Choose one of your groups from the template and share with the whole group your considerations for effective engagement with the resources across all columns and your first action steps.





## In small groups or in "like" pairs:

>> Choose one of the individuals or groups listed in your template that you will be meeting with soon and who you are likely to share these resources with.

>> What are your first 2-3 steps you will take to support that group's use of the resources? (Use page 25 in your materials to record these.)





#### Reflection

>>How might you integrate today's ideas into pre-existing plans?

>> How are your selected group's questions, challenges, and use of resources like others'?



#### **Final Reflections**



What squares with your beliefs?



What is still circling around in your head?



What are three things you want to be sure to remember?



#### ACKNOWLEDGEMENTS

**Amy B. Colton, Ph.D.,** is the Michigan Co-Coordinator for Region 8 Comprehensive Center. Dr. Colton's background in the field of education includes roles as a classroom teacher for students with special needs, a professional learning consultant at the district and international level, a teacher-in-residence for the National Board for Professional Learning, and an author.

**Sheila Brookes, Ph.D**., is a Subject Matter Expert for the Region 8 Comprehensive Center and is a Research Analyst for AEM Corporation. Dr. Brookes has an extensive background in early childhood education, with experience as a preschool teacher, university lab school director, and university professor before joining AEM as a Research Analyst.

**Kerry Hoffman, Ph.D,** is the Indiana Co-Coordinator for Region 8 Comprehensive Center. Dr. Hoffman's diverse professional background in the field of education includes roles as classroom teacher, assistant professor, school and district administrator, state assessment consultant, and university center director prior to joining ICF as a Senior Consultant.

**Sarah Sayko, Ed.D**., is currently a Deputy Director of the National Center on Improving Literacy (NCIL) and Senior Research Associate at RMC Research Corporation. She has served as a literacy content specialist with the Center on Instruction (COI), a technical assistance provider with the National Reading Technical Assistance Center (NRTAC) and was an elementary reading coach and literacy specialist.





The contents of this document were developed under a grant from the U.S. Department of Education through the Office of Program and Grantee Support Services (PGSS) within the Office of Elementary and Secondary Education (OESE), by the Region 8 Comprehensive Center at ICF under Award #S283B190013. This contains resources that are provided for the reader's convenience. These materials may contain the views and recommendations of various subject matter experts as well as hypertext links, contact addresses, and websites to information created and maintained by other public and private organizations. The U.S. Department of Education does not control or guarantee the accuracy, relevance, timeliness, or completeness of any outside information included in these materials. The views expressed herein do not necessarily represent the positions or policies of the U.S. Department of Education. No official endorsement by the U.S. Department of Education of any product, commodity, service, enterprise, curriculum, or program of instruction mentioned in this document is intended or should be inferred.



