



## DEFINITION

Motor Vehicle Theft is the theft or attempted theft of a self-propelled vehicle that runs on land and not on rails. "Joy Riding" is included in this classification. "Carjacking" is not included within these numbers. "Carjacking" is classified as Robbery.

### ANALYSIS

#### VOLUME

The number of Motor Vehicle Theft offenses committed in Michigan for 2014 was 21,242. This is a reported decrease of 13 percent from 2013 and an 21 percent decrease since 2010.

The largest number of offenses occurred in the month of July and the least amount were committed in February.

#### RATE

The crime rate for this offense was 214 for every 100,000 persons, which is a reported decrease of 13 percent from 2013.

#### **CLEARANCES**

Law enforcement agencies cleared 1,433 incidents by an arrest or exceptional clearance out of the 20,380 incidents reported. This is a reported seven percent clearance rate, which was the same clearance rate as 2013.

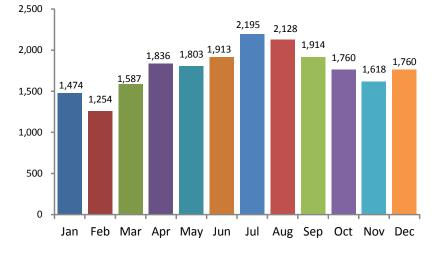
#### NATURE

In 2014, 20,519 actual vehicles were stolen and there were 1,038 attempted offenses. The FBI determines the total number of vehicles stolen by combining these two figures, which totaled 21,557 Motor Vehicle Thefts in 2014.

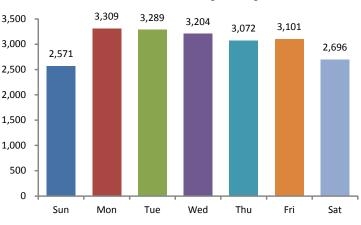
More vehicles were stolen on Mondays than any other day of the week.

Vehicle Type	#Stolen	#Recovered	Recovery Rate
Automobiles	17,016	9,679	56.9%
Buses	3	2	66.7%
Other Motor Vehicles	1,457	366	25.1%
<b>Recreational Vehicles</b>	254	70	27.6%
Trucks	1,789	1,161	64.9%
Grand Totals	20,519	11,278	55.0%

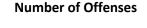
# **Offenses by Month**

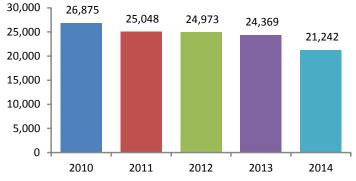


## **Offenses by Day**



# 5-Year Trend







## 2014 Motor Vehicle Theft Arrests



Arrests By Age, Sex, and Race													
	FEMALE						MALE						
	Age Group	American Indian/Alaskan Native	Asian/Pacific Islander	Black	Unknown	White	Total	American Indian/Alaskan Native	Black	nwonan	White	Total	Total
lILES	11-12	0	0	1	0	1	2	0	6	0	0	6	8
	13-14	1	0	5	0	11	17	0	26	0	17	43	60
TOTAL JUVENILES	15	0	0	3	0	8	11	2	31	1	30	64	75
TOTA	16	1	1	10	0	2	14	1	56	3	24	84	98
	Total	2	1	19	0	22	44	3	119	4	71	197	241
	17	0	0	12	0	3	15	0	59	2	32	93	108
	18	0	0	7	2	2	11	1	68	2	23	94	105
	19	0	0	9	1	2	12	0	37	2	26	65	77
	20	0	0	5	1	2	8	1	31	4	20	56	64
	21	0	0	2	0	3	5	0	37	3	19	59	64
	22	0	0	3	0	1	4	1	40	2	17	60	64
	23	0	0	3	0	8	11	0	31	1	18	50	61
	24	0	0	2	1	3	6	0	27	1	16	44	50
TOTAL ADULTS	25-29	0	0	9	1	22	32	1	67	3	67	138	170
TOTAL	30-34	0	0	10	0	10	20	0	28	2	58	88	108
	35-39	0	0	4	0	10	14	1	21	0	29	51	65
	40-44	0	0	7	0	10	17	0	26	1	40	67	84
	45-49	0	0	3	0	5	8	1	15	1	19	36	44
	50-54	0	0	2	0	2	4	0	22	3	19	44	48
	55-59	0	0	0	0	2	2	0	11	0	5	16	18
	60-64	0	0	0	0	1	1	0	10	0	4	14	15
	65 & Above	0	0	0	0	0	0	0	2	0	1	3	3
	Total	0	0	78	6	86	170	6	532	27	413	978	1,148
Gra	nd Total:	2	1	97	6	108	214	9	651	31	484	1,175	1,389