

2015 Motor Vehicle Theft



DEFINITION

Motor Vehicle Theft is the theft or attempted theft of a self-propelled vehicle that runs on land and not on rails. "Joy Riding" is included in this classification. "Carjacking" is not included within these numbers. "Carjacking" is classified as Robbery.

ANALYSIS

VOLUME

The number of Motor Vehicle Theft offenses committed in Michigan for 2015 was 15,635. This is a reported decrease of 26 percent from 2014 and a 38 percent decrease since 2011.

The largest number of offenses occurred in the month of August and the least amount were committed in February.

RATE

The crime rate for this offense was 157 for every 100,000 persons, which is a reported decrease of 27 percent from 2014.

CLEARANCES

Law enforcement agencies cleared 1,344 incidents by an arrest or exceptional clearance out of the 14,780 incidents reported. This is a reported nine percent clearance rate, which is a two percent increase compared to 2014.

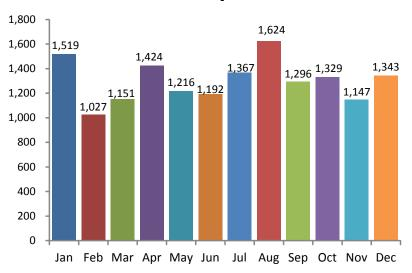
NATURE

In 2015, 15,254 actual vehicles were stolen and there were 754 attempted offenses. The FBI determines the total number of vehicles stolen by combining these two figures, which totaled 16,008 Motor Vehicle Thefts in 2015.

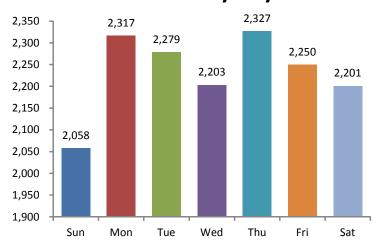
More offenses were reported on Thursdays than any other day of the week.

| Vehicle Type | # Stolen | # Recovered | Recovery Rate |
|-----------------------|----------|-------------|------------------|
| Automobiles | 12,646 | 6,098 | 48.2% |
| Buses | 8 | 5 | 62.5% |
| Other Motor Vehicles | 1,485 | 426 | 28.7% |
| Recreational Vehicles | 213 | 58 | 27.2% |
| Trucks | 902 | 448 | 49.7% |
| Grand Totals | 15,254 | 7,035 | 46.1% |

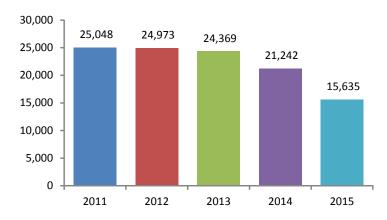
Offenses by Month



Offenses by Day



5-Year Trend Number of Offenses





2015 Motor Vehicle Theft Arrests



| | Arrests By Age, Sex, and Race | | | | | | | | | | | | |
|-----------------|-------------------------------|--------------------------------------|-------|---------|-------|-------|--------------------------------------|---------------------------|-------|---------|-------|-------|-------|
| | FEMALE | | | | | MALE | | | | | | | |
| | Age Group | American Indian/Alaskan Native | Black | Unknown | White | Total | American Indian/Alaskan Native | Asian/Pacific Islander | Black | Unknown | White | Total | Total |
| TOTAL JUVENILES | 11-12 | 0 | 1 | 0 | 1 | 2 | 0 | 0 | 4 | 1 | 2 | 7 | 9 |
| | 13-14 | 0 | 3 | 1 | 8 | 12 | 0 | 0 | 20 | 1 | 12 | 33 | 45 |
| | 15 | 0 | 8 | 0 | 9 | 17 | 0 | 1 | 22 | 3 | 18 | 44 | 61 |
| TOTA | 16 | 1 | 4 | 0 | 8 | 13 | 1 | 0 | 30 | 5 | 27 | 63 | 76 |
| | Total | 1 | 16 | 1 | 26 | 44 | 1 | 1 | 76 | 10 | 59 | 147 | 191 |
| | 17 | 0 | 3 | 0 | 6 | 9 | 0 | 0 | 49 | 2 | 20 | 71 | 80 |
| | 18 | 0 | 8 | 0 | 2 | 10 | 1 | 0 | 38 | 2 | 28 | 69 | 79 |
| | 19 | 0 | 7 | 0 | 1 | 8 | 0 | 0 | 36 | 1 | 18 | 55 | 63 |
| | 20 | 0 | 2 | 0 | 5 | 7 | 1 | 0 | 36 | 1 | 24 | 62 | 69 |
| | 21 | 0 | 8 | 0 | 3 | 11 | 0 | 0 | 25 | 0 | 13 | 38 | 49 |
| | 22 | 0 | 5 | 0 | 2 | 7 | 0 | 0 | 18 | 0 | 10 | 28 | 35 |
| | 23 | 0 | 8 | 0 | 2 | 10 | 0 | 0 | 23 | 1 | 12 | 36 | 46 |
| | 24 | 0 | 2 | 0 | 10 | 12 | 0 | 0 | 21 | 1 | 9 | 31 | 43 |
| TOTAL ADULTS | 25-29 | 0 | 9 | 0 | 24 | 33 | 1 | 0 | 81 | 3 | 55 | 140 | 173 |
| TOTAL | 30-34 | 0 | 3 | 1 | 24 | 28 | 0 | 0 | 47 | 2 | 46 | 95 | 123 |
| | 35-39 | 1 | 4 | 1 | 6 | 12 | 0 | 0 | 31 | 1 | 45 | 77 | 89 |
| | 40-44 | 0 | 6 | 0 | 6 | 12 | 0 | 0 | 17 | 3 | 22 | 42 | 54 |
| | 45-49 | 0 | 2 | 0 | 7 | 9 | 0 | 0 | 17 | 3 | 23 | 43 | 52 |
| | 50-54 | 0 | 0 | 0 | 3 | 3 | 0 | 0 | 14 | 3 | 21 | 38 | 41 |
| | 55-59 | 0 | 0 | 0 | 0 | 0 | 0 | 0 | 12 | 0 | 10 | 22 | 22 |
| | 60-64 | 0 | 0 | 0 | 1 | 1 | 0 | 0 | 4 | 1 | 3 | 8 | 9 |
| | 65 & Above | 0 | 0 | 0 | 0 | 0 | 0 | 0 | 0 | 0 | 1 | 1 | 1 |
| | Total | 1 | 67 | 2 | 102 | 172 | 3 | 0 | 469 | 24 | 360 | 856 | 1,028 |
| Gra | and Total: | 2 | 83 | 3 | 128 | 216 | 4 | 1 | 545 | 34 | 419 | 1,003 | 1,219 |

Crimes Against Property 2015 Crime in Michigan